NOTICE OF MEETING

Pursuant to A.R.S. § 38-431.02, notice is hereby given to the members of the Chino Valley Fire District Board of Directors and the general public that the **Chino Valley Fire District** will hold a meeting open to the public on **Tuesday, November 15, 2016 at 6:00 p.m**. The meeting will be held at the **Town of Prescott Valley, Library Auditorium, 7401 E. Civic Circle, Prescott Valley, Arizona**. The Board may vote to go into Executive Session on any agenda item, pursuant to A.R.S. §38-431.03(A)(3) for discussion and consultation for legal advice with the District's Attorney on matters as set forth in the agenda item. The following topics and any variables thereto, will be subject to Board consideration, discussion, approval, orother action. All items are set for possible action.

- 1. CALL TO ORDER / ROLL CALL OF BOARD MEMBERS
- 2. PLEDGE OF ALLEGIANCE

3. CALL TO THE PUBLIC

Those wishing to address the Chino Valley Fire District Board need not request permission in advance. However, we ask that you complete a Call To Public Form for the record. The Board is not permitted to discuss or take action on any item raised in the Call to the Public due to restrictions of the Open Meeting Law; however, individual Board members may be permitted to respond to criticism directed to them. Otherwise, the Board may direct the staff to review the matter or the matter may be placed on a future agenda. Individuals may be limited to speak for three (3) minutes with a total of 30 minutes allotted for Call to the Public per meeting.

4. CONSENT AGENDA

All matters listed under Consent Agenda are considered routine by the Chino ValleyFire District Board and will be enacted by one motion. There will be no separatediscussion on these items. If discussion is desired, that item will be removed from the Consent Agenda and will be considered separately for discussion and possible action.

- A. Approve Regular Session Minutes October 18, 2016
- B. Approve General Fund and Capital Reserve Financial Statements
- C. Approve Bond Debt Service Financials
- D. Approve Bond Fund, 2007 Financials
- E. Approve Bond Fund Investment Financials
- F. Transfer October Revenues from Chino Valley Fire District to Central Arizona Fire and Medical Authority in the Amount of \$921,033.94

5. NEW BUSINESS

- A. Discussion and Acceptance of Appointment Letter from Yavapai County Board of Supervisors for Chino Valley Fire District Board Members
- B. Discussion and Approval to Purchase a Type 1 Engine (Pumper) and a Type 3 Engine with Bond Funds
- 6. ADJOURNMENT



CHINO VALLEY FIRE DISTRICT FIRE BOARD REGULAR SESSION

October 18, 2016

MINUTES

1. CALL TO ORDER / ROLL CALL OF BOARD MEMBERS

Clerk Dobbs called the Chino Valley Fire District Fire Board meeting to order on Tuesday, October 18, 2016 at 6:20 p.m. at the Central Arizona Fire and Medical Authority, Station 61, 1133 W. Road 3 North, Chino Valley, Arizona.

Members Present: Board Clerk Dave Dobbs, Board Members Julie Pettit, Travis Bard

Members Absent: Board Chairperson Cyndy Ducote, Board Member Dave

McConnell,

Staff: Fire Chief Scott Freitag, Assistant Chief of Administration Dave

Tharp, Administrative Manager Susanne Dixson

Others in Attendance: Attorney Nick Cornelius (telephonically)

2. PLEDGE OF ALLEGIANCE

Clerk Dobbs led the recitation of the Pledge of Allegiance.

3. CALL TO THE PUBLIC

Clerk Dobbs opened the meeting for public comment.

There were no comments from the public.

4. PUBLIC HEARING 2012 INTERNATIONAL FIRE CODE AMENDMENTS

Clerk Dobbs opened the public hearing at 6:22 p.m. and asked for comments.

Clerk Dobbs closed the public hearing at 6:22 p.m.

5. CONSENT AGENDA

All matters listed under Consent Agenda are considered routine by the Chino Valley Fire District Board and will be enacted by one motion. There will be no separate discussion on these items. If discussion is desired, that item will be removed from the Consent Agenda and will be considered separately for discussion and possible action.

A. Approve Regular Session Minutes - September 20, 2016

B. Approve General Fund and Capital Reserve Financial Statements

- C. Approve Bond Debt Service Financials
- D. Approve Bond Fund, 2007 Financials
- E. Approve Bond Fund Investment Financials
- F. Transfer September Revenues from Chino Valley Fire District to Central Arizona Fire and Medical Authority in the Amount of \$191,231.48

Board Member Bard made a motion to approve the Consent Agenda Items A through F. Board Clerk Dobbs seconded the motion. MOTION CARRIED

AYES: Bard, Dobbs, Pettit

NAYS: None

6. NEW BUSINESS

A. Approve Resolution 2016-08 - 2012 International Fire Code (IFC) Amendment

Fire Marshal Chase explained the reason for the amendment. He indicated that per fire code, cul-de-sacs are required to have a 96" diameter; this is not consistent with what has been built in local subdivisions. He took various apparatus out to test, and they came up with a compromise of 82"(drivable surface) with posted and enforced "no parking" signs. He indicated this amendment will keep the fire code in Chino Valley consistent with Central Yavapai.

Board Member Bard made a motion to approve Resolution 2016-08 for 2012 International Fire Code amendment. Board Member Pettit seconded the motion. MOTION CARRIED

AYES: Bard, Dobbs, Pettit

NAYS: None

B. Approve Resolution 2016-09 - Single Owner Annexation - Palmer - Parcel 305-01- 001D - 25850 N. Crossfire Trail

Board Member Bard made a motion to approve Resolution 2016-09 for annexation of Palmer property, Parcel 305-01-001D, located at 25850 N. Crossfire Trail. Board Member Pettit seconded the motion. MOTION CARRIED

AYES: Bard, Dobbs, Pettit

NAYS: None

7. ADJOURNMENT

Board Member Pettit made a motion to adjourn. Board Member Bard seconded the motion. MOTION CARRIED

AYES: Bard, Dobbs, Pettit

NAYS: None

Clerk Dobbs adjourned the meeting at 6:28 p.m.

Date

Dave Dobbs, Board Clerk

Income Statement (Original Budget to Actual Comparison) For the period of 10/1/2016 Through 10/31/2016

			Current Period				Year To Dat	e	
	Account	Actual	Budget	Variance	%	Actual	Budget	Variance	%
Revenues									
Real Estate Tax	10400000000	\$805,332.77	\$0.00	\$805,332.77	0.0%	\$4,407,569.57	\$3,547,699.00	\$859,870.57	24.2%
Fire Protection Contracts	10400100000	0.00	0.00	0.00	0.0	72,944.29	0.00	72,944.29	0.0
Drake Fire Contract	10400200000	0.00	0.00	0.00	0.0	6,875.87	0.00	6,875.87	0.0
Personal Property Tax	10410000000	29,179.13	0.00	29,179.13	0.0	134,206.17	0.00	134,206.17	0.0
Fire District Assistance Tax	10420000000	86,410.89	0.00	86,410.89	0.0	412,667.37	313,900.00	98,767.37	31.5
State of AZ/Off-District Fires	10480000000	0.00	0.00	0.00	0.0	472,036.12	0.00	472,036.12	0.0
Interest Income-General Fund	10490000000	111.15	0.00	111.15	0.0	13,963.82	0.00	13,963.82	0.0
Rebates/Refunds	10500000000	0.00	0.00	0.00	0.0	11,007.55	2,000.00	9,007.55	450.4
Misc. Revenues	10510000000	0.00	0.00	0.00	0.0	8,038.41	0.00	8,038.41	0.0
CYFD JMA Expense Reimbursement	10511300000	0.00	0.00	0.00	0.0	10,000.00	0.00	10,000.00	0.0
Station 61 lease	10551000000	0.00	0.00	0.00	0.0	12,000.00	0.00	12,000.00	0.0
Station 64 Lease Revenue	10585500000	0.00	0.00	0.00	0.0	7,344.00	0.00	7,344.00	0.0
CYFD Training Center Classes	10590000000	0.00	0.00	0.00	0.0	16,625.00	0.00	16,625.00	0.0
Net Revenues		\$921,033.94	\$0.00	\$921,033.94	0.0 %	\$5,585,278.17	\$3,863,599.00	\$1,721,679.17	44.6 %
Program Expenses									
Salaries/Admin	10610010000	\$0.00	\$0.00	\$0.00	0.0%	\$160,756.10	\$0.00	\$(160,756.10)	0.0%
Salaries/Operations	10610030000	0.00	0.00	0.00	0.0	1,931,835.63	0.00	(1,931,835.63)	0.0
Special Detail / OPS	10610330000	0.00	0.00	0.00	0.0	21,936.87	0.00	(21,936.87)	0.0
Vacation/ Sick Leave Buy Back	10610530000	0.00	0.00	0.00	0.0	75,346.39	0.00	(75,346.39)	0.0
Comp Time Payout	10610630000	0.00	0.00	0.00	0.0	4.63	0.00	(4.63)	0.0
Retro O.T./Operations	10611030000	0.00	0.00	0.00	0.0	6,733.68	0.00	(6,733.68)	0.0
Overtime and Special Duty	10611048000	0.00	0.00	0.00	0.0	60.49	0.00	(60.49)	0.0
FLSA Pay	10611130000	0.00	0.00	0.00	0.0	135,482.40	0.00	(135,482.40)	0.0
Shift O.T./Admin	10611210000	0.00	0.00	0.00	0.0	168.83	0.00	(168.83)	0.0
Shift O.T./Operations	10611230000	0.00	0.00	0.00	0.0	92,871.07	0.00	(92,871.07)	0.0
Off District Wildland Fires	10611431000	0.00	0.00	0.00	0.0	225,480.45	0.00	(225,480.45)	0.0
Training Captain OT	10611535000	0.00	0.00	0.00	0.0	135.87	0.00	(135.87)	0.0
ASRS Retirement	10612910000	0.00	0.00	0.00	0.0	7,204.95	0.00	(7,204.95)	0.0
PSPRS Retirement	10613030000	0.00	0.00	0.00	0.0	416,031.08	0.00	(416,031.08)	0.0
Fire Chief 401(A)	10613210000	0.00	0.00	0.00	0.0	21,134.76	0.00	(21,134.76)	0.0
State Comp Insurance/Admin	10615010000	0.00	0.00	0.00	0.0	206.81	0.00	(206.81)	0.0
Worker's Comp Insurance	10615030000	0.00	0.00	0.00	0.0	63,939.89	0.00	(63,939.89)	0.0
Unemployment Insurance/Admin	10617010000	0.00	0.00	0.00	0.0	2,634.98	0.00	(2,634.98)	0.0
Unemployment Insurance/OPS	10617030000	0.00	0.00	0.00	0.0	5,825.07	0.00	(5,825.07)	0.0
Social Security Exp/Admin	10618010000	0.00	0.00	0.00	0.0	11,284.34	0.00	(11,284.34)	0.0
Medicare / Admin	10618110000	0.00	0.00	0.00	0.0	422.60	0.00	(422.60)	0.0

Income Statement (Original Budget to Actual Comparison) For the period of 10/1/2016 Through 10/31/2016

			Current Period				Year To Dat	е	
	Account	Actual	Budget	Variance	%	Actual	Budget	Variance	%
Medicare / OPS	10618130000	0.00	0.00	0.00	0.0	34,567.75	0.00	(34,567.75)	0.0
Post Employment Health Plan	10618530000	0.00	0.00	0.00	0.0	25,462.42	0.00	(25,462.42)	0.0
Medical Insurance./Admin	10619010000	0.00	0.00	0.00	0.0	12,439.96	0.00	(12,439.96)	0.0
Medical Insurance/OPS	10619030000	0.00	0.00	0.00	0.0	160,862.77	0.00	(160,862.77)	0.0
Health Insurance Assistance/Admin	10619110000	0.00	0.00	0.00	0.0	1,576.47	0.00	(1,576.47)	0.0
Health Insurance Assistance/OPS	10619130000	0.00	0.00	0.00	0.0	55,660.97	0.00	(55,660.97)	0.0
PEHP - Admin	10619210000	0.00	0.00	0.00	0.0	(17,211.08)	0.00	17,211.08	0.0
PEHP -OPS	10619230000	0.00	0.00	0.00	0.0	17,153.91	0.00	(17,153.91)	0.0
Dental Insurance/Admin	10619510000	0.00	0.00	0.00	0.0	2,866.23	0.00	(2,866.23)	0.0
Dental Insurance/OPS	10619530000	0.00	0.00	0.00	0.0	26,158.53	0.00	(26,158.53)	0.0
Vision Insurance - OPS	10619630000	0.00	0.00	0.00	0.0	(10.86)	0.00	10.86	0.0
Life Insurance/Admin	10619810000	0.00	0.00	0.00	0.0	457.60	0.00	(457.60)	0.0
Life Insurance/OPS	10619830000	0.00	0.00	0.00	0.0	5,877.30	0.00	(5,877.30)	0.0
Employee Assistance Program	10642030000	0.00	0.00	0.00	0.0	197.20	0.00	(197.20)	0.0
Fire Authority Funding	10670010000	191,231.48	0.00	(191,231.48)	0.0	252,132.21	3,850,599.00	3,598,466.79	93.5
Total Program Expenses		\$191,231.48	\$0.00	\$(191,231.48)	0.0 %	\$3,757,688.27	\$3,850,599.00	\$92,910.73	2.4 %
Fund Raising Expenses									
In House Dupl & Prtg / Admin	10620510000	\$0.00	\$0.00	\$0.00	0.0%	\$2,959.51	\$0.00	\$(2,959.51)	0.0%
Fuel (Diesel & Gas)	10622048000	0.00	0.00	0.00	0.0	32,226.95	0.00	(32,226.95)	0.0
Janitorial / Warehouse	10627249000	0.00	0.00	0.00	0.0	2,466.05	0.00	(2,466.05)	0.0
Training Group Expenses	10629635000	0.00	0.00	0.00	0.0	1,050.47	0.00	(1,050.47)	0.0
Audit & Accounting	10640010000	0.00	0.00	0.00	0.0	13,784.67	2,000.00	(11,784.67)	(589.2)
Other Prof Services/Admin	10640510000	0.00	0.00	0.00	0.0	8,717.00	21,000.00	12,283.00	58.5
Other Professional services-Fire Marshal	10640520000	0.00	0.00	0.00	0.0	90,000.00	0.00	(90,000.00)	0.0
Other Prof Services/Ops	10640530000	0.00	0.00	0.00	0.0	1,189.00	0.00	(1,189.00)	0.0
Other Prof Services/FMC	10640543000	0.00	0.00	0.00	0.0	2,110.25	0.00	(2,110.25)	0.0
Other Prof Services/Flt Maint	10640548000	0.00	0.00	0.00	0.0	(770.00)	0.00	770.00	0.0
IT Services/Communications	10640641000	0.00	0.00	0.00	0.0	13,377.09	0.00	(13,377.09)	0.0
Legal Services - Routine	10641010000	0.00	0.00	0.00	0.0	10,371.09	5,000.00	(5,371.09)	(107.4)
Legal Services-Non Routine	10641010600	0.00	0.00	0.00	0.0	5,332.00	0.00	(5,332.00)	0.0
Employee Health / Exams/Ops	10641510000	0.00	0.00	0.00	0.0	385.00	0.00	(385.00)	0.0
Employee Health / Exams/Ops	10641530000	0.00	0.00	0.00	0.0	15,533.00	0.00	(15,533.00)	0.0
Employee Assistance Program	10642010000	0.00	0.00	0.00	0.0	986.00	0.00	(986.00)	0.0
Dispatch Services/Ops	10642530000	0.00	0.00	0.00	0.0	82,084.54	0.00	(82,084.54)	0.0
Communications/Admin	10643010000	0.00	0.00	0.00	0.0	15,413.86	0.00	(15,413.86)	0.0
Fire Board Expenses	10644110000	0.00	0.00	0.00	0.0	424.97	1,000.00	575.03	57.5
Outside Vehicle Repairs	10645048000	0.00	0.00	0.00	0.0	43,229.09	0.00	(43,229.09)	0.0

Income Statement (Original Budget to Actual Comparison) For the period of 10/1/2016 Through 10/31/2016

			Current Period				Year To Date	е	
	Account	Actual	Budget	Variance	%	Actual	Budget	Variance	%
Newspaper Advertising	10647010000	0.00	0.00	0.00	0.0	368.18	0.00	(368.18)	0.0
Insurance	10650010000	0.00	0.00	0.00	0.0	28,926.00	0.00	(28,926.00)	0.0
Cable TV	10650830000	0.00	0.00	0.00	0.0	4,883.67	0.00	(4,883.67)	0.0
Electricity - Admin	10651010000	0.00	0.00	0.00	0.0	3,307.31	0.00	(3,307.31)	0.0
Electricity - Apparatus Building	10651030000	0.00	0.00	0.00	0.0	676.22	0.00	(676.22)	0.0
Electricity - Station 61	10651030061	0.00	0.00	0.00	0.0	5,923.63	0.00	(5,923.63)	0.0
Electricity - Station 62	10651030062	0.00	0.00	0.00	0.0	6,666.14	0.00	(6,666.14)	0.0
Electricity - Station 63	10651030063	0.00	0.00	0.00	0.0	8,140.27	0.00	(8,140.27)	0.0
Sanitation Charges- Admin Building	10651210000	0.00	0.00	0.00	0.0	1,080.00	0.00	(1,080.00)	0.0
Sanitation Charge - Apparatus Building	10651230000	0.00	0.00	0.00	0.0	900.00	0.00	(900.00)	0.0
Natural Gas - Admin Building	10652010000	0.00	0.00	0.00	0.0	515.27	0.00	(515.27)	0.0
Natural Gas -Station 61 Storage	10652030001	0.00	0.00	0.00	0.0	496.68	0.00	(496.68)	0.0
Natural Gas - Station 61	10652030061	0.00	0.00	0.00	0.0	2,289.36	0.00	(2,289.36)	0.0
Natural Gas - Station 62	10652030062	0.00	0.00	0.00	0.0	1,536.91	0.00	(1,536.91)	0.0
Propane - Apparatus Building	10653030000	0.00	0.00	0.00	0.0	273.11	0.00	(273.11)	0.0
Propane - Station 62	10653030062	0.00	0.00	0.00	0.0	1,388.87	0.00	(1,388.87)	0.0
Propane - Station 63	10653030063	0.00	0.00	0.00	0.0	5,882.97	0.00	(5,882.97)	0.0
Water - Station 62	10654030062	0.00	0.00	0.00	0.0	2,811.65	0.00	(2,811.65)	0.0
Personnel Contractors/Consultants	10658835000	0.00	0.00	0.00	0.0	200.00	0.00	(200.00)	0.0
Training & Travel/Admin	10659010000	0.00	0.00	0.00	0.0	3,151.13	0.00	(3,151.13)	0.0
Training & Travel/CRMD	10659020000	0.00	0.00	0.00	0.0	162.00	0.00	(162.00)	0.0
Training & Travel/OPS	10659030000	0.00	0.00	0.00	0.0	1,041.09	0.00	(1,041.09)	0.0
Training & Travel / Special Ops Personne	10659035030	0.00	0.00	0.00	0.0	576.00	0.00	(576.00)	0.0
ALS Recertifications/ALS CEU's	10659235000	0.00	0.00	0.00	0.0	384.00	0.00	(384.00)	0.0
Awards	10659510000	0.00	0.00	0.00	0.0	812.99	0.00	(812.99)	0.0
Training & Travel/Training Center	10659535000	0.00	0.00	0.00	0.0	288.00	0.00	(288.00)	0.0
Dues / Admin	10660010000	0.00	0.00	0.00	0.0	2,333.08	0.00	(2,333.08)	0.0
Misc/Admin	10661010000	0.00	0.00	0.00	0.0	6,901.38	0.00	(6,901.38)	0.0
Misc/Operations	10661030000	0.00	0.00	0.00	0.0	577.30	0.00	(577.30)	0.0
Misc/Operations	10661030492	0.00	0.00	0.00	0.0	43.55	0.00	(43.55)	0.0
Contingency Expense - Current	10780130000	0.00	0.00	0.00	0.0	0.00	20,000.00	20,000.00	100.0
Total Fund Raising Expenses		\$0.00	\$0.00	\$0.00	0.0 %	\$433,407.30	\$49,000.00	\$(384,407.30)	(784.5)%
Donated Services & Materials									
Office Supplies / Admin	10620010000	\$0.00	\$0.00	\$0.00	0.0%	\$1,461.86	\$0.00	\$(1,461.86)	0.0%
Computer Supplies & Equipment / Communic	10620141000	0.00	0.00	0.00	0.0	16,487.78	0.00	(16,487.78)	0.0
Medical Supplies	10621530000	0.00	0.00	0.00	0.0	6,829.67	0.00	(6,829.67)	0.0
Medical Equipment Replacement	10621730000	0.00	0.00	0.00	0.0	40.57	0.00	(40.57)	0.0
• • •								• ,	

Income Statement (Original Budget to Actual Comparison) For the period of 10/1/2016 Through 10/31/2016

			Current Period				Year To Da	te	
	Account	Actual	Budget	Variance	%	Actual	Budget	Variance	%
Oil & Lubr. (Routine)	10622148000	0.00	0.00	0.00	0.0	6,438.85	0.00	(6,438.85)	0.0
Uniforms/Admin	10623010000	0.00	0.00	0.00	0.0	(605.52)	0.00	605.52	0.0
Uniforms/CRMD	10623020000	0.00	0.00	0.00	0.0	191.65	0.00	(191.65)	0.0
Uniforms/Operations	10623030000	0.00	0.00	0.00	0.0	20,149.80	0.00	(20,149.80)	0.0
Protective Clothing	10623130000	0.00	0.00	0.00	0.0	6,528.63	0.00	(6,528.63)	0.0
Operations Supplies	10624030000	0.00	0.00	0.00	0.0	21.00	0.00	(21.00)	0.0
Supplies / Fleet Maintenance	10624248000	0.00	0.00	0.00	0.0	183.29	0.00	(183.29)	0.0
Reference Materials	10624320000	0.00	0.00	0.00	0.0	600.00	0.00	(600.00)	0.0
Vehicle Maint (Routine)	10625048000	0.00	0.00	0.00	0.0	27,642.90	0.00	(27,642.90)	0.0
FF Equipment Maintenance	10626048000	0.00	0.00	0.00	0.0	1,027.09	0.00	(1,027.09)	0.0
SCBA Supplies & Maint	10626348000	0.00	0.00	0.00	0.0	9,067.71	0.00	(9,067.71)	0.0
Tire Replacement	10626548000	0.00	0.00	0.00	0.0	15,558.16	0.00	(15,558.16)	0.0
Building Mtnc Supples - All Stations	10627043000	0.00	0.00	0.00	0.0	190.56	0.00	(190.56)	0.0
Building Maint Supplies / Admin	10627043010	0.00	0.00	0.00	0.0	6,748.13	0.00	(6,748.13)	0.0
Building Maint Supplies - Station 61	10627043061	0.00	0.00	0.00	0.0	6,908.60	0.00	(6,908.60)	0.0
Building Maint Supplies - Station 62	10627043062	0.00	0.00	0.00	0.0	2,284.53	0.00	(2,284.53)	0.0
Building Maint Supplies - Station 63	10627043063	0.00	0.00	0.00	0.0	5,204.15	0.00	(5,204.15)	0.0
Furniture & Fixture Replacement	10627143000	0.00	0.00	0.00	0.0	6,115.37	0.00	(6,115.37)	0.0
Station Supplies-All Stations	10627349000	0.00	0.00	0.00	0.0	1,086.93	0.00	(1,086.93)	0.0
Radio/Pager Maintenance	10628041000	0.00	0.00	0.00	0.0	2,892.07	0.00	(2,892.07)	0.0
Firefighter Equipment Replacement	10628930000	0.00	0.00	0.00	0.0	3,699.26	0.00	(3,699.26)	0.0
Exercise Equipment - Ops	10629730000	0.00	0.00	0.00	0.0	892.90	0.00	(892.90)	0.0
Postage/Admin	10643510000	0.00	0.00	0.00	0.0	13.92	0.00	(13.92)	0.0
Off District Expenses	10644231000	0.00	0.00	0.00	0.0	7,713.94	0.00	(7,713.94)	0.0
In-House Duplication & Printing	10649010000	0.00	0.00	0.00	0.0	232.89	0.00	(232.89)	0.0
Outside Duplicating	10649030000	0.00	0.00	0.00	0.0	232.96	0.00	(232.96)	0.0
Total Donated Services & Materials		\$0.00	\$0.00	\$0.00	0.0 %	\$155,839.65	\$0.00	\$(155,839.65)	0.0 %
General & Administrative Expenses									
Capital Outlay-Equipment Non Inventory	10774110000	\$0.00	\$0.00	\$0.00	0.0%	\$5,248.00	\$0.00	\$(5,248.00)	0.0%
Total General & Administrative Expense	nses	\$0.00	\$0.00	\$0.00	0.0 %	\$5,248.00	\$0.00	\$(5,248.00)	0.0 %
Total Expenses	_	\$191,231.48	_	\$(191,231.48)	-	\$4,352,183.22	\$3,899,599.00	\$(452,584.22)	(11.6)%
Net Income (Loss)	_	\$729,802.46	\$0.00	\$729,802.46	0.0%	\$1,233,094.95	\$(36,000.00)	\$1,269,094.95	3525.3%

Balance Sheet As of 10/31/2016

Assets

	Assets	
Current Assets		
Cash with Yavapai County	\$1,560,984.71	
Payroll Cash Account	10,283.52	
Petty Cash	11.60	
Taxes Receivable	156,050.41	
Accounts Receivable	13,855.88	
Other Receivables	38,082.41	
Retiree/Insurance Receivable	2,132.25	
Capital Reserve Fund	2,576,517.78	
Bond Fund Warrants	91,791.10	
Bond Debt Service	352,924.36	
Cash Held with Fiscal Agent	350,223.82	
Bond Fund Account	(20,487.90)	
Bond Fund Investment	1,400,000.00	
Taxes Receivable	21,045.30	
Total Current Assets		\$6,553,415.24
Property, Plant & Equipment		
Capital Outlay-Comm IT Network Upgrades	\$101,419.65	
Total Property, Plant & Equipment		101,419.65
Total Assets	_	\$6,654,834.89
Lial	bilities and Net Assets	
Current Liabilities		
Accrued Payroll Expenses	\$138,659.44	
PSPRS Payable	(0.15)	
ASRS Payable	(357.38)	
ASRS Company	(0.10)	
State Retirement Service Purchase 1	0.49	
Fire Chief Retirement Payable	(0.24)	
FICA Company	(0.12)	
Medicare Payable	0.06	
Union Dues Payable	(0.50)	
PEHP Payable	(0.01)	
Medical Insurance Payable	5,826.42	
Medical Insurance Company	0.07	
Dental Insurance Payable	(1,001.78)	
Dental Insuranace Company	(0.12)	
Vision Insurance Payable	972.20	
HSA Payable	74.27	
Deferred Compensation (Prop Tax)	96,727.61	
Tax Levy Withheld	188.93	
Deferred Revenue - Prop Tax	10,986.54	

Net Assets

Total Current Liabilities

Total Liabilities

Fund Balance	\$1,904,165.22
Fund Balance - Capital Reserve	989,197.85
Fund Balance	500,241.60
Fund Balance Restr. Capital Reserve	113,236.99

\$252,075.63

\$252,075.63

11/9/16 11:50:56 AM

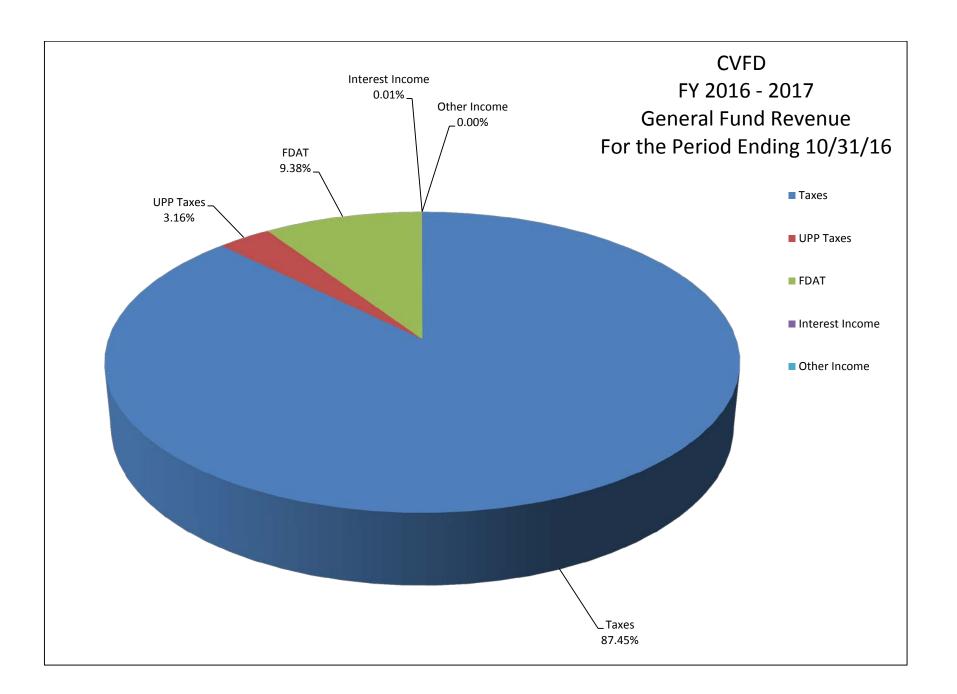
Chino Valley Fire District

Balance Sheet As of 10/31/2016

Current Year Net Assets 2,895,917.60

 Total Net Assets
 6,402,759.26

 Total Liabilities and Net Assets
 \$6,654,834.89

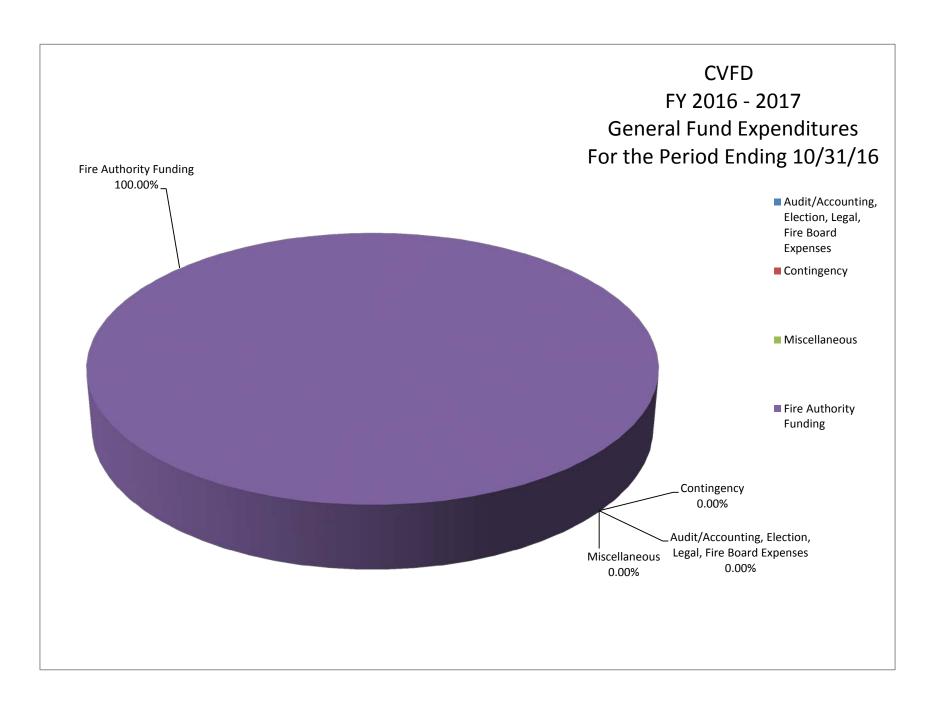


CHINO VALLEY FIRE DISTRICT

REVENUE

	Current			YTD	
	Mont	h Revenue		Budget	
Taxes	\$	805,333	\$	3,547,699	87.46
UPP Taxes	\$	29,179	\$	-	3.16
FDAT	\$	86,411	\$	313,900	9.38
Interest Income	\$	111	\$	-	0.01
Other Income	\$	-	\$	2,000	0.00
	\$	921,034	\$	3,863,599	100.01

P:\Administration - Chino Valley\Finance\Financials\FYE 06-30-17\Revenue and Expense Graphs\FY 16-17\Rev Exp Graphs 2016-10-31\Rev Data



CHINO VALLEY FIRE DISTRICT

EXPENSES

	Cı	Current Month Actual		YTD Budget	
Audit/Accounting, Election, Legal, Fire Board Expenses Contingency Miscellaneous Fire Authority Funding	\$ \$ \$	- - - 191,231	\$ \$ \$ \$	29,000 20,000 - 3,850,599	- - - 100.00
	\$	191,231	\$	3,899,599	100

P:\Administration - Chino Valley\Finance\Financials\FYE 06-30-17\Revenue and Expense Graphs\FY 16-17\Rev Exp Graphs 2016-10-31\Exp Data

Chino Valley Fire District General Fund Tax Collection Information

	FY 15-16	FY 16-17
Total Levy	\$3,481,052	\$3,547,699
Month	Collected	Collected
July	\$32,572	\$62,014
%	0.936%	1.7489
% To Date	0.9357%	1.7480%
August	\$26,909	\$18,803
%	0.773%	0.530%
% To Date	1.7087%	2.2780%
September	\$296,716	\$182,315
%	8.524%	5.139%
% To Date	10.2324%	7.4170%
October	\$1,237,993	\$834,512
%	35.564%	23.523%
% To Date	45.7962%	30.9396%
November	\$289,817	\$(
%	8.326%	0.000%
% To Date	54.1218%	30.93969
December	\$220,662	\$0
%	6.3389%	0.0000%
% To Date	60.4607%	30.93969
January	\$76,744	\$0
%	2.2046%	0.0000%
% To Date	62.6653%	30.9396%
February	\$87,184	\$0
%	2.5045%	0.0000%
% To Date	65.1698%	30.9396%
March	\$124,511	\$0
%	3.5768%	0.0000%
% To Date	68.7467%	30.93969
April	\$910,876	\$0
%	26.1667%	0.0000%
% To Date	94.9134%	30.9396%
May	\$125,156	\$(
%	3.5954%	0.0000%
% To Date	98.5087%	30.9396%
June	\$66,848	\$0
%	1.9203%	0.0000%
% To Date	100.4290%	30.9396%
TOTALS	\$3,495,987	\$1,097,643
Delinquency	-0.4290%	69.0604%

P:\Administration - Chino Valley\Finance\Check Reconciliations\TAX_COLL

Chino Valley Fire District FDAT Collection Information

	FY 15-16	FY 16-17
Total Levy	\$313,900	\$313,900
Month	Collected	Collected
July	\$2,501	\$6,266
%	0.797%	1.996%
% To Date	0.7966%	1.9962%
August	\$1,456	\$661
%	0.464%	0.211%
% To Date	1.2606%	2.2067%
September	\$26,332	\$8,777
%	8.389%	2.796%
% To Date	9.6492%	5.0029%
October	\$97,909	\$8,777
%	31.191%	2.796%
% To Date	40.8405%	7.7990%
November	\$43,410	\$0
%	13.8292%	0.0000%
% To Date	54.6697%	7.7990%
December	\$20,201	\$0
%	6.4354%	0.0000%
% To Date	61.1052%	7.7990%
January	\$10,565	\$0
%	3.3658%	0.0000%
% To Date	64.4710%	7.7990%
February	\$7,946	\$0
%	2.531%	0.000%
% To Date	67.0024%	7.7990%
March	\$12,018	\$0
%	3.8286%	0.0000%
% To Date	70.8310%	7.7990%
April	\$35,416	\$0
%	11.2825%	0.0000%
% To Date	82.1134%	7.7990%
May	\$51,376	\$0
%	16.3671%	0.0000%
% To Date	98.4805%	7.7990%
June	\$6,266	\$0
%	1.9962%	0.0000%
% To Date	100.4767%	7.7990%
TOTALS	\$315,396	\$24,481
Delinquency	-0.4767%	92.2010%

100.0000% 100.0000%

P:\Administration - Chino Valley\Finance\Check Reconciliations\TAX_COLL



2016 - 2017 Cash Flow by Month: November Board Meeting

١		Actual					Pro	ojected				
L	July	Aug.	Sept.	Oct.	Nov.	Dec.	Jan.	Feb.	March	April	May	June
Revenues:											·	
Taxes	62,014	18,803	182,315	834,512	295,642	295,642	295,642	295,642	295,642	295,642	295,642	295,642
FDAT	6,266	661	8,777	86,411	26,158	26,158	26,158	26,158	26,158	26,158	26,158	26,158
Interest Income	2,432	117	140	111	-	-	-	-	-	-	-	-
Other Income	2,530	-	-	-	3,167	3,167	3,167	3,167	3,167	3,167	3,167	3,167
RevenueTotals:	73,242	19,581	191,231	921,034	324,967	324,967	324,967	324,967	324,967	324,967	324,967	324,967
Expenditures:												
Audit/Acct., Election, Legal, Fire Board Exp	-	-	-	-	2,417	2,417	2,417	2,417	2,417	2,417	2,417	2,417
Contingency	-	-	-	-	1,667	1,667	1,667	1,667	1,667	1,667	1,667	1,667
Fire Authority Funding	-	34,468	26,433	191,231	320,883	320,883	320,883	320,883	320,883	320,883	320,883	320,883
Miscellaneous	-	6,852	357	-	-	-	-	-	-	-	-	-
ExpenditureTotals:	-	41,320	26,791	191,231	324,967	324,967	324,967	324,967	324,967	324,967	324,967	324,967
Monthly Net Cash	73242	(21,739)	164,441	729,802	-	-	-	-	-	-	-	-
Cumulative Net Cash	73,242.00	51,503	215,944	945,746	945,746	945,746	945,746	945,746	945,746	945,746	945,746	945,746
Cash Balance	73,242.00	51,503	215,944	945,746	945,746	945,746	945,746	945,746	945,746	945,746	945,746	945,746
Capital Reserve \$0.00	-	-	-	-	-	-	-	-	-	-	-	-

Graphs, and Cash Flow Projections in compliance with ARS §48-805, 807:

CVFD General Fund

CVFD Capital Reserve Fund

CVFD Bond Debt Service

CVFD Bond Fund, 2007

CVFD Bond Fund Investment

Fire Board Chairperson

Date

Fire Board Clerk

The Chino Valley Fire District Board of Directors have reviewed and approved the following monthly financial documents to include Income Statements, Balance Sheets, and Bank Reconciliations with supporting documents, Revenue and Expenditure

Date

Bank Reconciliation Summary

BANK CONTROL ID: GEN - GENERAL FUND	DESC: GENERAL FUND	ACCOUNT NO: 0000000000000000
Beginning Balance:	10/01/16	\$833,010.57
Deposits and Credits:		\$921,033.94
Checks and Charges:		(\$191,231.48)
Adjustments:		\$0.00
Ending Balance Per Reconciliation:		\$1,562,813.03
Ending Balance Per Bank Statement:	10/31/16	\$1,562,813.03
* Outstanding Deposits and Credits:	10/31/16	\$0.00
* Outstanding Checks and Charges:	10/31/16	(\$2,028.32)
Ending Book Balance:	10/31/16	\$1,560,784.71

^{*} Outstanding amounts are all outstanding credits and charges dated prior or equal to the Reconciliation date.

BR Checks and Charges Cleared

GEN	General Fund	O	General Fund		000000000000000
Date	Document	Description	Module	Company	Amount
10/31/16	Cash With YavCty	Fire Authority Funding	GL	CHINOV	\$191,231.48
			TOTAL CHECKS AND	TOTAL CHECKS AND CHARGES CLEARED:	

BR Checks and Charges Outstanding

GEN	General Fund	Ge		000000000000000	
Date	Document	Description	Module	Company	Amount
03/25/15	023151	AZ General/Ace Hardware	AP	CHINOV	\$42.32
03/25/15	023181	Yavapai County Assessor's Offi	AP	CHINOV	\$25.00
04/16/15	001000	Boyle, Pecharich, Cline & Whit	AP	CHINOV	\$1,888.00
07/29/15	023471	Bolt Internet, Inc.	AP	CHINOV	\$73.00
			TOTAL CHECKS AND CH	\$2,028.32	

BR Deposits and Credits Cleared

GEN	General Fund	Ge	neral Fund	000000000000000	
Date	Document	Description	Module	Company	Amount
10/31/16	Tax Revenue	Tax and Interest Revenue	GL	CHINOV	\$921,033.94
			TOTAL DEPOSITS AN	D CREDITS CLEARED:	\$921,033.94

11/9/16 11:47:45 AM Chino Valley Fire District Page: 1

BR Deposits and Credits Outstanding

For the Bank Statement ending:

Date Document Description Module Company Amount

TOTAL DEPOSITS AND CREDITS OUTSTANDING:

Bank Reconciliation Register

Document Number	Date	BR Status	Void?	Description	Date Cleared	Amount
MODULE: JOURNAL ENT	RIES FROM GEN	ERAL LEDGER	l			
BANK CONTROL ID: BDS	- YAVAPAI COUNTY	TREASURER				
BDS - Cash	10/31/16	Marked	No	BDS - Tax and Interest Revenue	11/09/16	\$98,727.32
					SUB TOTAL FOR BANK:	\$98,727.32
BANK CONTROL ID: GEN	- GENERAL FUND					
Cash With YavCty	10/31/16	Marked	No	Fire Authority Funding	11/09/16	\$191,231.48
Tax Revenue	10/31/16	Marked	No	Tax and Interest Revenue	11/09/16	\$921,033.94
					SUB TOTAL FOR BANK:	\$1,112,265.42
					TOTAL FOR MODULE:	\$1,210,992.74

11/9/16 11:48:35 AM

Chino Valley Fire District

Page: 1

BR Adjustments Report

For the Bank Statement ending:

 Date
 Document
 Description
 GL Account
 Offset Amt
 Adj. Amt

DOCUMENT:

ADJUSTMENT DOCUMENT " TOTAL:

TOTAL FOR ALL ADJUSTMENTS:

11/02/16 11:32:37	Yava	apai County Treasu Monthly Statement	rer			TR046DSR C00216
* Account Number: 6-65540-0000 Chi	no Valley Fire Dist (GF *******	Date Ra	nge: 10/01/2016 ******	to 10/31/2016	Page: 5
Begin Balance: Income : LOC Advance . : Expense : LOC Payments : Cash Balance :	(Period) 833,010.57 921,033.94 .00 191,231.4800 1,562,813.03	(Y-T-D) 651,351.02 1,173,166.15 .00 261,704.14- .00 1,562,813.03	LOC : Out : End :	.00 .00 1,562,813.03	Coll: Adj:	5,550,529.71 995,578.96 228.24 2,555,178.99
Transaction Summary By Source Source Description	9	Beginning Balance	:	833,010.57 Monthly	651,351.0 Yearl	
20061		Ending Balance	 s:	1.10 .00 .00 .00 .00 .00 .00 .00	4.4 11.9 16.2 3.3 41.0 67.6 31.2 125.2 1,727.6 241.7 48.6 4,734.6 46,703.8 35,436.9 960,141.9 28,667.1 97,271.7 421.1 998.9 18.4 9,571.9 252,132.2	26 11 66 12 13 14 15 16 17 19 17 17 19 19 19 19 19 19 19 19 19 19 19 19 19
Real Estate Taxes	# 805,332,77					
Real Estate Taxes UPPTOXES FDAT Interest Total	\$ 29,179.13 \$ 86,410.89 \$ 111.15		TR	anster Out	\$ 191, 231.	18

11/02/16 Yavapai County Treasurer TR046DSR 11:32:37 Monthly Statement C00216

11:32:	31		Dist GF Date Range: 10/01/2016 to 10/31/2016 Page:	3
* Acco	unt Numb	er: 6-65540-0000 Chino Valley Fire	Dist GF Date Range: 10/01/2016 to 10/31/2016 Page:]
*****	******	*************	************	****
			Paris Palares 022 010 F	~
TRA	NSAC	TIONS	Begin Balance: 833,010.5	/
Date	Source	Description	Notes Debits/Credit:	s
			•	
10/03	20151	2015 HDD Torog	TAY DIGTRIPTON 0004383 30 6	1
	20151	2015 UPP Taxes	TAX DISTRIBUTION 0004303 30.0	<u> </u>
10/03	20152	2015 RE Taxes	TAX DISTRIBUTION 0004383 39.7	_
10/03	20162	2016 RE Taxes	TAX DISTRIBUTION 0004383 7,601.30	5
10/03	37150	FDAT Distributions	DISTRIBUTE FIRE DISTRICT ASSI 1000013954 9,119.1	1
10/04	20152	2015 DE Tayor	TAY DISTRIBUTION 0004384 52 96	6
	20152	2015 RE TAXES	may promprehimmon 0004204 145124	ć
10/04	20161	2016 OPP Taxes	1AX DISTRIBUTION 0004364 1,451.30	0
10/04	20162	2016 RE Taxes	TAX DISTRIBUTION 0004384 54,499.40	6
10/04	37150	FDAT Distributions	DISTRIBUTE FIRE DISTRICT ASSI 1000013957 1,005.70	0
10/05	20152	2015 RE Taxes	TAX DISTRIBUTION 0004385 280.99	5
10/05	20161	2015 RD 10x05	TAY DISTRIBUTION 0004385 1 605 60	6
10/05	20161	2016 UPP Taxes	TAX DISTRIBUTION 0004304 1,003.00	4
10/05	20162	2016 RE Taxes	TAX DISTRIBUTION 0004384 299.74	4
10/05	20162	2016 RE Taxes	TAX DISTRIBUTION 0004385 28,795.29	9
10/05	37150	FDAT Distributions	DISTRIBUTE FIRE DISTRICT ASSI 1000013960 3.877.1	4
10/06	20141	2014 HDD Tayor	TAY DISTRIBUTION 0004386 3 7	9
10/06	20141	2014 UPP TAXES	TAY DISTRIBUTION 0004306 3.7.	2
10/06	20151	2015 UPP Taxes	TAX DISTRIBUTION 0004386 3.8	9
10/06	20152	2015 RE Taxes	TAX DISTRIBUTION 0004386 25.00	8
10/06	20161	2016 UPP Taxes	TAX DISTRIBUTION 0004386 2,272.09	5
10/06	20162	2016 RE Taxes	TAX DISTRIBUTION 0004386 39.118.60	6
10/00	20102	EDAE Dietwikutiens	DISTRIBUTE FIDE DISTRICT ASST 1000013962 2 724 0	2
10/06	37150	FDAI DISCILDUCIONS	DISTRIBUTE FIRE DISTRICT ASSI 10001303 3,724.7.	<u>-</u>
10/07	20152	2015 RE Taxes	TAX DISTRIBUTION 0004387 98.5	<u>′</u>
10/07	20161	2016 UPP Taxes	TAX DISTRIBUTION 0004387 1,571.1	5
10/07	20162	2016 RE Taxes	TAX DISTRIBUTION 0004387 40.508.90	0
10/07	37150	FDAT Distributions	DISTRIBUTE FIRE DISTRICT ASST 1000013966 5 460 30	n
10/07	3/130	2015 DE Marra	TAY DICTRIBUTION 0004300 0F 34	ñ
10/10	20152	2015 RE Taxes	TAX DISTRIBUTION 0004366 95.20	J
10/10	20161	2016 UPP Taxes	TAX DISTRIBUTION 0004388 1,679.20	8
10/10	20162	2016 RE Taxes	TAX DISTRIBUTION 0004388 26,903.90	6
10/10	37150	FDAT Distributions	DISTRIBUTE FIRE DISTRICT ASSI 1000013969 3.838.6	3
10/11	20151	2015 TIDD Tayer	TAY DISTRIBUTION 0004389 39 0	4
	20151	2013 OFF TAXES	TAY DISTRIBUTION 0004300 330330	è
10/11	20152	2015 RE Taxes	TAA DISTRIBUTION 0004369 3,363.30	o n
10/11	20161	2016 UPP Taxes	TAX DISTRIBUTION 0004389 1,213.1.	3
10/11	20162	2016 RE Taxes	TAX DISTRIBUTION 0004389 29,133.20	0
10/11	37150	FDAT Distributions	DISTRIBUTE FIRE DISTRICT ASSI 1000013972 3.285.8	7
10/12	20061	2006 HDD Tayer	TAY DISTRIBUTION 0004390 1 10	'n
10/12	20001	2000 OFF TAXES	TAN DISTRIBUTION 0004300 1.1	1
10/12	20142	2014 RE Taxes	TAX DISTRIBUTION 0004390 2.2.	<u> </u>
10/12	20152	2015 RE Taxes	TAX DISTRIBUTION 0004390 136.69	5
10/12	20161	2016 UPP Taxes	TAX DISTRIBUTION 0004390 660.6	4
10/12	20162	2016 RE Taxes	TAX DISTRIBUTION 0004390 14 634 90	O
10/12	27157	EDAT Distributions	DICTRIBUTE DIDE DICTRICT RECT 100001307E 2 617 11	Ē
10/12	37150	FDAI DISCFIDUCIONS	DISTRIBUTE FIRE DISTRICT ASSI 10000137/5 3,617.1	4
10/13	20152	2015 RE Taxes	TAX DISTRIBUTION 0004391 267.50	4
10/13	20161	Description 2015 UPP Taxes 2016 RE Taxes 2016 RE Taxes 2016 UPP Taxes 2016 RE Taxes 2016 UPP Taxes 2016 RE Taxes 2015 UPP Taxes 2015 RE Taxes 2015 UPP Taxes 2015 RE Taxes 2016 RE Taxes	Notes	1

Credit Page Totals:

.00

Debit Page Totals:

293,990.10

Page End Totals: 1,127,000.67

11/02/16 Yavapai County Treasurer TR046DSR 11:32:37 Monthly Statement C00216

-								
*	Account Number:	6-65540-0000	Chino Valley Fire Dist GF	Date Range: 10/0	1/2016	to 10/31/2016	Page:	2
-	************	**********		************	*****	***********	********	4 * 4

TRA	NSAC	TIONS			
Date		Description 2016 RE Taxes FDAT Distributions 2016 RE Taxes FDAT Distributions 2015 UPP Taxes 2015 UPP Taxes 2016 UPP Taxes 2016 UPP Taxes 2016 RE Taxes 2016 RE Taxes 2016 RE Taxes 2016 RE Taxes 2016 UPP Taxes 2016 RE Taxes 2016 UPP Taxes 2016 RE Taxes 2016 RE Taxes 2016 UPP Taxes 2016 RE Taxes 2016 UPP Taxes 2016 UPP Taxes 2016 UPP Taxes 2016 UPP Taxes 2016 RE Taxes FDAT Distributions 2015 RE Taxes FDAT Distributions 2015 RE Taxes 2016 UPP Taxes 2016 RE Taxes 2016 UPP Taxes 2016 RE Taxes 2016 UPP Taxes 2016 RE Taxes 2016 RE Taxes 2016 RE Taxes FDAT Distributions 2015 RE Taxes 2016 RE Taxes 2016 RE Taxes FDAT Distributions 2015 RE Taxes FDAT Distributions Transfer out 2015 RE Taxes FDAT Distributions	TAX DISTRIBUTION DISTRIBUTE FIRE DISTRICT ASSI TAX DISTRIBUTION TAX DISTRIBUTION DISTRIBUTE FIRE DISTRICT ASSI TAX DISTRIBUTION DISTRIBUTE FIRE DISTRICT ASSI TAX DISTRIBUTION TAX DISTRIBUTION TAX DISTRIBUTION DISTRIBUTE FIRE DISTRICT ASSI TAX DISTRIBUTION TAX DISTRIBUTION TAX DISTRIBUTION TAX DISTRIBUTION DISTRIBUTE FIRE DISTRICT ASSI TAX DISTRIBUTION		Debits/Credits
10/13	20162	2016 RE Taxes	TAX DISTRIBUTION	0004391	48.333.56
10/13	37150	FDAT Distributions	DISTRIBUTE FIRE DISTRICT ASSI	1000013978	1,179.81
10/14	20161	2016 UPP Taxes	TAX DISTRIBUTION	0004392	89.27
10/14	20162	2016 RE Taxes	TAX DISTRIBUTION	0004392	6,714.47
10/14	37150	FDAT Distributions	DISTRIBUTE FIRE DISTRICT ASSI	1000013981	5,789.55
10/17	20151	2015 UPP Taxes	TAX DISTRIBUTION	0004393	2.41
10/17	20152	2015 RE Taxes	TAX DISTRIBUTION	0004393	54.81
10/17	20161	2016 UPP Taxes	TAX DISTRIBUTION	0004393	1,843.40
10/17	20162	2016 RE Taxes	TAX DISTRIBUTION	0004393	43,586.81
10/17	37150	FDAT Distributions	DISTRIBUTE FIRE DISTRICT ASSI	1000013984	846.67
10/18	20152	2015 RE Taxes	TAX DISTRIBUTION	0004394	46.54
10/18	20161	2016 UPP Taxes	TAX DISTRIBUTION	0004394	2,219.88
10/18	20162	2016 RE Taxes	TAX DISTRIBUTION	0004394	32,451.55
10/18	37150	FDAT Distributions	DISTRIBUTE FIRE DISTRICT ASSI	1000013987	3,627.90
10/19	20152	2015 RE Taxes	TAX DISTRIBUTION	0004395	447.39
10/19	20161	2016 UPP Taxes	TAX DISTRIBUTION	0004395	2,407.63
10/19	20162	2016 RE Taxes	TAX DISTRIBUTION	0004395	50,480.63
10/19	37150	FDAT Distributions	DISTRIBUTE FIRE DISTRICT ASSI	1000013990	3,349.94
10/20	20152	2015 RE Taxes	TAX DISTRIBUTION	0004396	98.30
10/20	20161	2016 UPP Taxes	TAX DISTRIBUTION	0004396	763.04
10/20	20162	2016 RE Taxes	TAX DISTRIBUTION	0004396	147,332.65
10/20	37150	FDAT Distributions	DISTRIBUTE FIRE DISTRICT ASSI	1000013993	5,332.63
10/21	20152	2015 RE Taxes	TAX DISTRIBUTION	0004397	63.53
10/21	20161	2016 UPP Taxes	TAX DISTRIBUTION	0004397	270.75
10/21	20162	2016 RE Taxes	TAX DISTRIBUTION	0004397	12,755.38
10/21	37150	FDAT Distributions	DISTRIBUTE FIRE DISTRICT ASSI	1000013996	11,410.92
10/24	20121	2012 UPP Taxes	TAX DISTRIBUTION	0004398	3.72
10/24	20152	2015 RE Taxes	TAX DISTRIBUTION	0004398	118.00
10/24	20161	2016 UPP Taxes	TAX DISTRIBUTION	0004398	711.01
10/24	20162	2016 RE Taxes	TAX DISTRIBUTION	0004398	31,256.62
10/24	37150	FDAT Distributions	DISTRIBUTE FIRE DISTRICT ASSI	1000013999	1,186.21
10/25	20152	2015 RE Taxes	TAX DISTRIBUTION	0004399	100.39
10/25	20161	2016 UPP Taxes	TAX DISTRIBUTION	0004399	1,292.13
10/25	20162	2016 RE Taxes	TAX DISTRIBUTION	10004399	25,526.85
10/25	37150	FDAT Distributions	DISTRIBUTE FIRE DISTRICT ASSI	1000014002	4,046.91
10/25	91702	Transfer out	CENTRAL AZ FIRE & MED AUTH EM	T00/T88	191,231.48-
10/26	20152	2015 RE Taxes	TAA DISTRIBUTION	0004400	246.26
10/26	20161	2016 UPP Taxes	TAX DISTRIBUTION	0004400	2,651.28
10/26	20162	2016 RE Taxes	TAA DISTKIBUTIUN	100001400	54,356./5
10/26	37150	FDAT Distributions	DISTRIBUTE FIRE DISTRICT ASSI	1000014005	3,127.83

Debit Page Totals: 191,231.48- Credit Page Totals: 798,155.48 Page End Totals: 1,439,934.57

	11/02/16 Yavapai County Treasurer 11:32:37 Monthly Statement							
* Acco	unt Numb	er: 6-65540-0000 Chino Valley Fire Dist	GF Date Range: 10/01/201	6 to 10/31/2016 Page:				
	NSAC	TIONS Description	Notes	Debits/Credits				
10/27 10/27 10/27 10/28 10/28 10/28 10/28 10/28 10/28 10/28 10/31 10/31 10/31	20161 20162 20162 37150 20152 20161 20162 37150 38109 20152 20161 20162 37150	2016 UPP Taxes 2016 RE Taxes 2016 RE Taxes FDAT Distributions 2015 RE Taxes 2016 UPP Taxes 2016 RE Taxes FDAT Distributions Interest on Investments St Treas Interest on Investments St Treas 2015 RE Taxes 2016 UPP Taxes 2016 UPP Taxes 2016 RE Taxes FDAT Distributions	TAX DISTRIBUTION TAX DISTRIBUTION TAX DISTRIBUTION DISTRIBUTE FIRE DISTRICT ASSI TAX DISTRIBUTION TAX DISTRIBUTION TAX DISTRIBUTION DISTRIBUTE FIRE DISTRICT ASSI INVESTMENT INTEREST INVESTMENT INTEREST TAX DISTRIBUTION TAX DISTRIBUTION TAX DISTRIBUTION TAX DISTRIBUTION TAX DISTRIBUTION DISTRIBUTE FIRE DISTRICT ASSI	0004402 163.45 0004402 1,180.55 0004402 63,564.82 1000014011 1,211.14 1000014013 8.86 1000014014 102.29 0004403 499.93 0004403 388.80 0004403 25,235.61				

Ending Debit Totals: 191,231.48- Ending Credit Totals: 921,033.94

Ending Balance:

1,562,813.03

		. 						
22/02/20						TR046DSR C00216		
* Account Number: ***********	6-65540-0000	Chino Valley E	Fire Dist GF	******	Date Range: 10/ *******	01/2016 to 10)/31/2016 *******	Page: 4
Account Fund S	Stat Payee			Warrant	Amount	Issue Date	Date	Voucher
Status Subtotal Fund Subtotal	* • • • • • • • • • • • • • • • • • • •		.00					
Total Paid Warrants Total Outstanding. Total Void Warrants Total Registered .	I I	2	.00 727.71 .00 .00					

GL Trial Balance Worksheet

For The Period of 10/1/2016 through 10/31/2016

Balances

Account	Description	Beginning	Debits	Credits	Ending	Adjustments
10.1100.0.0.000	Cash with Yavapai County	\$831,182.25	\$921,033.94	\$191,231.48	\$1,560,984.71	
	тот.	ALS: \$831,182.25	\$921,033.94	\$191,231.48	\$1,560,984.71	

^{*} Inactive accounts are marked and appear in grey.

Income Statement

(Original Budget to Actual Comparison) For the period of 10/1/2016 Through 10/31/2016

Fund: (40) Bond Service Fund

			Current Period				Year To Date		
	Account	Actual	Budget	Variance	%	Actual	Budget	Variance	%
Revenues									
Bond Fund Revenue	40402000000	\$0.00	\$0.00	\$0.00	0.0 %	\$1,479,633.61	\$0.00	\$1,479,633.61	0.0 %
Real Estate Tax	40420000002	94,587.43	0.00	94,587.43	0.0	549,283.57	0.00	549,283.57	0.0
Personal Tax Revenue	40420500000	3,425.78	0.00	3,425.78	0.0	16,623.39	0,00	16,623.39	0.0
Net Revenues		\$98,013.21	\$0.00	\$98,013.21	0.0 %	\$2,045,540.57	\$0.00	\$2,045,540.57	0.0 %
Fund Raising Expenses									
BDS - Bank Agent Fees	40640500000	\$0.00	\$0.00	\$0,00	0.0 %	\$840.00	\$0.00	\$(840.00)	0.0 %
Total Fund Raising Expenses	_	\$0.00	\$0.00	\$0.00	0.0 %	\$840.00	\$0.00	\$(840.00)	0.0 %
Total Expenses						\$840.00		\$(840.00)	
Income (Loss) from Operation	ons	\$98,013.21	\$0.00	\$98,013.21	0.0 %	\$2,044,700.57	\$0.00	\$2,044,700.57	0.0 %
Other Income (Expense)									
Bond Debt Service Interest Revenue	40430000000	\$714.11	\$0.00	\$714.11	0.0 %	\$4,840.33	\$0.00	\$4,840.33	0.0 %
ADOT & Fish and Game In-Lieu	40435000002	0.00	0.00	0.00	0.0	0.42	0.00	0.42	0.0
Bond Debt Service Principle Payment	40600000000	0.00	0.00	0.00	0.0	(270,000.00)	0.00	(270,000.00)	0.0
Bond Debt Service Interest Expense	40610000000	0,00	0.00	0.00	0.0	(108,388.26)	0.00	(108,388.26)	0.0
Capital Outlay - Other	40707500000	(8,330.41)	0.00	(8,330.41)	0.0	(8,330.41)	0,00	(8,330.41)	0.0
Total Other Income (Expense)	_	\$(7,616.30)	\$0.00	\$(7,616.30)	0.0 %	\$(381,877.92)	\$0.00	\$(381,877.92)	0.0 %
Net Income (Loss)		\$90,396.91	\$0.00	\$90,396.91	0.0 %	\$1,662,822.65	\$0.00	\$1,662,822.65	0.0 %

11/9/16 11:38:27 AM

Chino Valley Fire District Balance Sheet As of 10/31/2016

Fund: (40) Bond Service Fund

Assets

Current Assets		
Bond Fund Account	\$(20,487.90)	
Bond Fund Warrants	91,791.10	
Bond Debt Service	352,924.36	
Cash Held with Fiscal Agent	350,223.82	
Taxes Receivable	21,045.30	
Bond Fund Investment	1,400,000.00	
Total Current Assets		\$2,195,496,68
Total Assets		\$2,195,496.68
	Liabilities and Net Assets	
Current Liabilities		
Deferred Revenue - Prop Tax	\$10,986.54	
Total Current Liabilities		\$10,986.54
Total Liabilities		\$10,986,54
Not Appate		
Net Assets Fund Balance	\$500,241.60	
Fund Balance Restr. Capital Reserve	•	
Current Year Net Assets	113,236,99	
Total Net Assets	1,662,822,65	
		2,276,301,24
Total Liabilities and Net Assets		\$2,287,287.78

Bank Reconciliation Summary

BANK CONTROL ID: BDS - YAVAPAI COUNTY TREAS	SURER	DESC: BOND DEBT SERVICE	ACCOUNT NO: 6-65640-7000
Beginning Balance:	10/01/16		\$254,197.04
Deposits and Credits:			\$98,727.32
Checks and Charges:			\$0.00
Adjustments:			\$0.00
Ending Balance Per Reconciliation:			\$352,924.36
Ending Balance Per Bank Statement:	10/31/16		\$352,924.36
* Outstanding Deposits and Credits:	10/31/16		\$0.00
* Outstanding Checks and Charges:	10/31/16		\$0.00
Ending Book Balance:	10/31/16		\$352,924.36

^{*} Outstanding amounts are all outstanding credits and charges dated prior or equal to the Reconciliation date.

Chino Valley Fire District BR Checks and Charges Cleared

For the Bank Statement ending:

Date Document Description Module Company Amount

TOTAL CHECKS AND CHARGES CLEARED:

Page: 1

Chino Valley Fire District BR Checks and Charges Outstanding

For the Bank Statement ending:

Date	Document	Description	 Module	Company	Amount

TOTAL CHECKS AND CHARGES OUTSTANDING:

Chino Valley Fire District

BR Deposits and Credits Cleared

For the Bank Statement ending: 10/31/16

BDS Yavapai County Treasurer Bond		nd Debt Service	6-65640-7000		
Date 10/31/16	Document BDS - Cash	Description BDS - Tax and Interest Revenue	Module GL	Company	Amount \$98,727.32
			TOTAL DEPOSITS AND C	REDITS CLEARED:	\$98,727.32

11/9/16 11:36:04 AM

Chino Valley Fire District BR Deposits and Credits Outstanding

For the Bank Statement ending:

Page:	1
-------	---

Date Document Description Module Company Amount

TOTAL DEPOSITS AND CREDITS OUTSTANDING:

Chino Valley Fire District
Bank Reconciliation Register

Page: 1

Document Number	Date	BR Status	Void?	Description	Date Cleared	Amount
MODULE: JOURNAL EN	ITRIES FROM	GENERAL L	EDGER			
BANK CONTROL ID: BD	S - YAVAPAI CO	UNTY TREASU	RER			
BDS - Cash	10/31/16	Marked	No	BDS - Tax and Interest Revenue	11/09/16	\$98,727,32
					SUB TOTAL FOR BANK:	\$98,727.32
					TOTAL FOR MODULE:	\$98,727.32

11/9/16 11:36;46 AM

Chino Valley Fire District BR Adjustments Report For the Bank Statement ending:

Page 1

Date Document Description GL Account Offset Amt Adj. Amt

DOCUMENT:

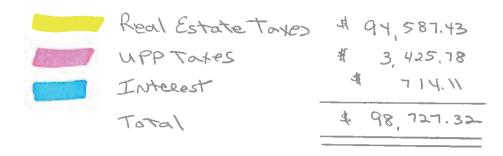
ADJUSTMENT DOCUMENT " TOTAL:

TOTAL FOR ALL ADJUSTMENTS:

Chino Valley Fire District GL Account Ledger - Detail By Period 10/1/2016 through 10/31/2016

Batch	Journal	Entry #	Date	Job	Document	Description	Debits	Credits	Balance
40.1105.0	0.0.000		BOND D	EBT SERVICE					\$254,197.04
1844	GJ	141565	10/31/16	i	BDS - Cash	BDS - Tax and Interest Revenue	98,727.32		352,924.36
						BOND DEBT SERVICE TOTALS:	\$98,727.32	\$0.00	\$352,924.36
						TOTAL OF LEDGER:	\$98,727.32	\$0.00	\$352,924.36

Expense	11/02/16 11:32:37		Yavapai County Treasu Monthly Statement			TR046 C0021	
Begin Balance: 1254,197.04 227,144.87 Income	* Account Number: 6-65640-7000	Chino Valley Fire	Dist BDS ********	Date Range: 10/	01/2016 to 10/	/31/2016 Page:	****
Source Description Monthly Yearly 20091 2009 UPP Taxes .00 1.51 20101 2010 UPP Taxes .00 1.74 20102 2010 RE Taxes .00 .36 20111 2011 UPP Taxes .00 4.91 20112 2011 RE Taxes .00 .48 20121 2012 UPP Taxes .00 2.98 20131 2013 UPP Taxes .00 16.65 20132 2013 RE Taxes .00 229.48 20141 2014 UPP Taxes .51 32.28 20142 2014 RE Taxes .95 598.47 20152 2015 UPP Taxes .95 598.47 20152 2015 RE Taxes .786.11 5,904.08 20161 2016 UPP Taxes .93,801.03 112,703.08 38108 Interest on Investments ICM .00 94.99	Income : LOC Advance . : Expense : LOC Payments :	254,197.04 98,727.32 .00	227,144.87 126,199.49 .00 420.00-	Out :	.00 Col	ll: 116,862.9 j: 26.7	0 9
20132 2013 RE Taxes 20141 2014 UPP Taxes 20142 2014 RE Taxes 20151 2015 UPP Taxes 20152 2015 RE Taxes 20161 2016 UPP Taxes 20162 2016 RE Taxes 20162 2016 RE Taxes 20162 2016 RE Taxes 20163 3,415.33 4,159.82 20164 RE Taxes 20165 2016 RE Taxes 20166 RE Taxes 20167 2016 RE Taxes 20168 20169 93,801.03 112,703.08 38108 Interest on Investments ICM	Source Description 20091 2009 UPP Taxes 20101 2010 UPP Taxes 20102 2010 RE Taxes 20111 2011 UPP Taxes 20112 2011 RE Taxes 20121 2012 UPP Taxes 20121 2012 UPP Taxes 20122 2012 RE Taxes		Beginning Balance		.00 .00 .00 .00 .00 .00	Yearly 1.51 1.74 .36 4.91 .48 6.43 2.98	
38109 Interest on Investments St Treas 714.11 2,861.31 38120 Interest on Transwestern Loan .00 46.16 92185 Paying Agent Fees .00 420.00-	20132 2013 RE Taxes 20141 2014 UPP Taxes 20142 2014 RE Taxes 20151 2015 UPP Taxes 20152 2015 RE Taxes 20161 2016 UPP Taxes 20162 2016 RE Taxes 38108 Interest on Investments 38109 Interest on Investments 38109 Interest on Transwester	St Treas		78 3,41 93,80	.00 .51 .29 9.59 6.11 5.33 1.03 .00 4.11 .00	229.48- 32.28 6.28- 598.47 5,904.08 4,159.82 12,703.08 94.99 2,861.31 46.16 420.00-	



11/02/16	Yavapai County Treasurer	TR046DSR
11:32:37	Monthly Statement	C00216

11:32:	37			Monthly Statem	ent		C00216
* Acco	ount Numb	per: 6-65640-7000	Chino Valley Fire Di		Date Range:	10/01/2016 to 10/31/	2016 Page:
		TIONS	.00 Cr			- : - 2	
Date	Source	Description		Not€	es		Debits/Credits
10/03	20151	2015 UPP Taxes		TAX	DISTRIBUTION	0004383	3.87
10/03	20152	2015 RE Taxes		TAX	DISTRIBUTION	0004383	5.02
10/03	20162	2016 RE Taxes		TAX	DISTRIBUTION	0004383	892.22
10/04 10/04	20152 20161	2015 RE Taxes 2016 UPP Taxes		TAX	DISTRIBUTION	0004384	170 36
10/04	20161	2016 OFF Taxes 2016 RE Taxes		TAA TAA	DISTRIBUTION	0004384	6 397 27
10/05	20152	2015 RE Taxes		TAX	DISTRIBUTION	0004385	35.51
10/05	20161	2016 UPP Taxes		TAX	DISTRIBUTION	0004385	188.46
10/05	20162	2016 RE Taxes		TAX	DISTRIBUTION	0004384	35.19
10/05	20162	2016 RE Taxes		TAX	DISTRIBUTION	0004385	3,380.04
10/06	20141	2014 UPP Taxes		XAT	DISTRIBUTION	0004386	.51
10/06	20151	2015 UPP Taxes		TAX	DISTRIBUTION	0004386	.49
10/06	20152	2015 RE Taxes		TAX	DISTRIBUTION	0004386	3.17
10/06	20161	2016 UPP Taxes		TAX	DISTRIBUTION	0004386	266.71
10/06	20162	2016 RE Taxes		TAX	DISTRIBUTION	0004386	4,591.82
10/07 10/07	20152 20161	2015 RE Taxes 2016 UPP Taxes		TAX	DISTRIBUTION	0004387	12.40
10/07	20162	2016 OFF TAXES		TAX	DISTRIBUTION	0004387	4 - 755 - 07
10/10	20152	2015 RE Taxes		TAX	DISTRIBUTION	0004388	12.03
10/10	20161	2016 UPP Taxes		XAT	DISTRIBUTION	0004388	197.12
10/10	20162	2016 RE Taxes		TAX	DISTRIBUTION	0004388	3,158.05
10/11	20151	2015 UPP Taxes		TAX	DISTRIBUTION	0004389	4.93
10/11	20152	2015 RE Taxes		TAX	DISTRIBUTION	0004389	427.69
10/11	20161	2016 UPP Taxes		TAX	DISTRIBUTION	0004389	142.43
10/11	20162	2016 RE Taxes		TAX	DISTRIBUTION	0004389	3,419.72
10/12	20142	2014 RE Taxes		TAX	DISTRIBUTION	0004390	17 20
10/12 10/12	20152 20161	2015 RE Taxes 2016 UPP Taxes		TAX	DISTRIBUTION	0004330	17.20 77.55
10/12	20161	2016 RE Taxes		TAX	DISTRIBUTION	0004330	1 717 86
10/13	20152	2015 RE Taxes		TAX	DISTRIBUTION	0004391	33.82
10/13	20161	2016 UPP Taxes		TAX	DISTRIBUTION	0004391	428.64
10/13	20162	2016 RE Taxes		TAX	DISTRIBUTION	0004391	5,673.11
10/14	20161	2016 UPP Taxes		TAX	DISTRIBUTION	0004392	10.48
10/14	20162	2016 RE Taxes		TAX	DISTRIBUTION	0004392	788.14
10/17	20151	2015 UPP Taxes		TAX	DISTRIBUTION	0004393	.30
10/17	20152	2015 RE Taxes	⊕	TAX	DISTRIBUTION	0004393	6.93
10/17	20161	2016 UPP Taxes		TAX	DISTRIBUTION	0004393	216.42
10/17	20162	2016 RE Taxes		TAX	DISTRIBUTION	0004393	5,116.32
10/18 10/18	20152 20161	2015 RE Taxes 2016 UPP Taxes		TAX	DISTRIBUTION	0004394	25.88 250 59
10/10	20101	ZULU UEF TAXES		IAX	DIGITION	0002334	200.39
		Debit Page Totals:	.00 Cr	edit Page Totals:	42,644.85	0004383 0004383 0004384 0004384 0004385 0004385 0004385 0004386 0004386 0004386 0004386 0004388 0004388 0004388 0004388 0004388 0004388 0004388 0004389 0004389 0004389 0004390 0004391 0004391 0004391 0004392 0004393 0004393 0004393 0004393 0004393 0004393 0004393 0004393 0004393 0004393	296,841.89

11/02/16	Yavapai County Treasurer	TR046DSR
11:32:37	Monthly Statement	C00216

* Acco	unt Numb	er: 6-65640-7000 Chino Valley Fire Dist BDS	Date Range: 10/01/201	6 to 10/31/	2016 Page:
тга	NSAC	TIONS			
			Notes		Debits/Credits
10/18	20162	Description 2016 RE Taxes 2015 RE Taxes 2016 UPP Taxes 2016 RE Taxes 2016 RE Taxes 2016 UPP Taxes 2016 RE Taxes 2016 UPP Taxes 2016 RE Taxes 2016 Taxes 2016 RE Taxes 2016 RE Taxes 2016 Taxes 2016 RE Taxes 2016 Taxes 2016 RE Taxes	TAX DISTRIBUTION	0004394	3,809.26 56.56 282.62 5,925.49 12.43 89.57 17,294.13 8.03 31.79 1,497.23 .35 14.92 83.47 3,668.93 12.69
10/19	20152	2015 RE Taxes	TAX DISTRIBUTION	0004395	56.56
10/19	20161	2016 UPP Taxes	TAX DISTRIBUTION	0004395	282.62
10/19	20162	2016 RE Taxes	TAX DISTRIBUTION	0004395	5,925.49
10/20	20152	2015 RE Taxes	TAX DISTRIBUTION	0004396	12.43
10/20	20161	2016 UPP Taxes	TAX DISTRIBUTION	0004396	89.57
10/20	20162	2016 RE Taxes	TAX DISTRIBUTION	0004396	17,294.13
10/21	20152	2015 RE Taxes	TAX DISTRIBUTION	0004397	8.03
10/21	20161	2016 UPP Taxes	TAX DISTRIBUTION	0004397	31.79
10/21	20162	2016 RE Taxes	TAX DISTRIBUTION	0004397	1,497.23
10/24	20121	2012 UPP Taxes	TAX DISTRIBUTION	0004398	. 35
10/24	20152	2015 RE Taxes	TAX DISTRIBUTION	0004398	14.92
10/24	20161	2016 UPP Taxes	TAX DISTRIBUTION	0004398	83.47
10/24	20162	2016 RE Taxes	TAX DISTRIBUTION	0004398	3,668.93
10/25	20152	2015 RE Taxes	TAX DISTRIBUTION	0004399	12.69
10/25	20161	2016 UPP Taxes	TAX DISTRIBUTION	0004399	12.69 151.69 2,996.38 31.13 311.25 6,150.70
10/25	20162	2016 RE Taxes	TAX DISTRIBUTION	0004399	2,996.38
10/26	20152	2015 RE Taxes	TAX DISTRIBUTION	0004400	31.13
10/26	20161	2016 UPP Taxes	TAX DISTRIBUTION	0004400	311.25
10/26	20162	2016 RE Taxes	TAX DISTRIBUTION	0004400	6,150.70
10/27	20161	2016 UPP Taxes	TAX DISTRIBUTION	0004401	137.55
10/27	20162	2016 RE Taxes	TAX DISTRIBUTION	0004400	26.88
10/27	20162	2016 RE Taxes	TAX DISTRIBUTION	0004401	2,083.50
10/28	20152	2015 RE Taxes	TAX DISTRIBUTION	0004402	20.66
10/28	20161	2016 UPP Taxes	TAX DISTRIBUTION CO TREASURER / LGIP INT ON IN	0004402	138.60
10/28	20162	2016 RE Taxes	TAX DISTRIBUTION	0004402	7,461.29
10/28	38109	Interest on Investments St Treas	CO TREASURER / LGIP INT ON IN	0042281	438.55
10/28	38109	Interest on Investments St Treas	INVESTMENT INTEREST	1000014013	1.02
10/28	38109	Interest on Investments St Treas	INVESTMENT INTEREST	1000014013	17.95
10/28	38109	Interest on Investments St Treas	INVESTMENT INTEREST	1000014013	3.01
10/28	38109	Interest on Investments St Treas	INVESTMENT INTEREST	1000014014	11.78
10/28	38109	Interest on Investments St Treas	INVESTMENT INTEREST	1000014014	207.03
10/28	38109	Interest on Investments St Treas	INVESTMENT INTEREST	1000014014	34.77
10/31	20152	2015 RE Taxes	TAX DISTRIBUTION	0004403	63.20
10/31	20161	2016 UPP Taxes	TAX DISTRIBUTION	0004403	45.63
10/31	20162	2016 RE Taxes	INVESTMENT INTEREST TAX DISTRIBUTION TAX DISTRIBUTION TAX DISTRIBUTION	0004403	2,962.43
					•

.00 Ending Credit Totals: 98,727.32

Ending Balance:

352,924.36

Ending Debit Totals:

11/02/16 Yavapai County Treasurer Solution of Monthly Statement County Treasurer Solution County Treasurer C							
* Account Number: 6-65640	-7000 Chino Valley Fire Dis	t BDS	Date Range: 10,	/01/2016 to 10/	31/2016	Page: 2	
Account Fund Stat Pay	ee	Warrant	Amount	Issue Date	Date	Voucher	
Status Subtotal : Fund Subtotal :		.00					
Total Paid Warrants: Total Outstanding.: Total Void Warrants: Total Registered .:		.00 .00 .00 .00					

Chino Valley Fire District

GL Trial Balance Worksheet

For The Period of 10/1/2016 through 10/31/2016

Balances

Account	Description		Beginning	Debits	Credits	Ending	Adjustments
40.1105.0.0.000	Bond Debt Service		\$254,197.04	\$98,727.32	\$0.00	\$352,924.36	
		TOTALS:	\$254,197.04	\$98,727.32	\$0.00	\$352,924.36	

^{*} Inactive accounts are marked and appear in grey.

11/02/16 11:32:37	У	avapai County Treasu Monthly Statement				TR046DSR C00216
* Account Number: 6-656	40-0000 Chino Valley Fire Dis	t Bond Fund	Date Ran	ge: 10/01/2016	to 10/31/201	6 Page: 3
Begin Balance: Income : LOC Advance .: Expense : LOC Payments : Cash Balance :	(Period) 79,633.61 .00 .00 8,330.4100 71,303.20	(Y-T-D) 171,424.71 .00 .00 .00 100,121.51- .00 71,303.20	LOC : Out : End :	.00 .00 71,303.20	Levy: Coll: Adj : Out :	180,489.34 70,873.98 .00 109,615.36
Transaction Summary By S Source Description	cource	Beginning Balance	:	79,633.61 Monthly	171,424. Year	
91032 Warrants Redeeme	d	Ending Balance	 :s:	8,330.41- 71,303.20	100,121.	

11/02/16 11:32:37				Yav	rapai Cou Monthly	nty Treasurer Statement			TR046DSR C00216
* Accoun	nt Number:	6-65640-0000	Chino Valley	Fire Dist	Bond Fun	d Date	Range: 10/0	1/2016 to 10/31/	2016 Page: 1 *******
	SACT Source De	I O N S scription				Notes		Begin Balance:	79,633.61 Debits/Credits
10/27 9	01032 Wa	rrants Redeemed				PAID WARRANTS	5	1000014010	8,330.41-
	Endin	g Debit Totals:	8,330.	41- Endir	g Credit	Totals:	.00	Ending Balance:	71,303.20

11/02/16 Yavapai County Treasurer 11:32:37 Monthly Statement							
* Account Number: 6-6	5640-0000 Chino Valley	Fire Dist Bond Fu	ind ******	Date Range: 10/	01/2016 to	10/31/2016 *****	Page: 2
Account Fund Stat	. Payee		Warrant	Amount	Issue Date	Date	Voucher
6-65640-0000 656 PAID Status Subtotal : Fund Subtotal :	1 1	8,330.41 8,330.41	00000299	8,330.41	10/07/2016	10/27/2016	
Total Paid Warrants: Total Outstanding.: Total Void Warrants: Total Registered .:	1	8,330.41 .00 .00 .00					

11/02/16 11:32:37	Ye	nvapai County Treasur Monthly Statement	er			TR046DSR C00216
* Account Number: 6-65640-	5000 Chino Valley Fire Dist	Bond Invest Fund	Date R:	ange: 10/01/2016	to 10/31/201	6 Page: 3
Begin Balance: Income : LOC Advance .: Expense: LOC Payments : Cash Balance :	(Period) 1,400,000.00 .00 .00 .00 .00 .00 1,400,000.00	(Y-T-D) 1,400,000.00 .00 .00 .00 .00 .00 1,400,000.00	LOC : Out : End :	.00	Levy: Coll: Adj : Out :	180,489.34 70,873.98 .00 109,615.36
Transaction Summary By Source Source Description		Beginning Balance:		1,400,000.00 Monthly	1,400,000. Year	
		Ending Balances	-	1,400,000.00	1,400,000.	00

Ending Debit Totals: .00 Ending Credit Totals: .00 Ending Balance: 1,400,000.00

11/02/16 11:32:37	Yavapai County Treasurer Monthly Statement		TR046DSR C00216
* Account Number: 6-65640-5000 Chino Valley Fire	Dist Bond Invest Fund Da	te Range: 10/01/2016 to 10/3	1/2016 Page: 2
Account Fund Stat Payee	Warrant	Amount Issue Date	Date Voucher
Status Subtotal : Fund Subtotal :	.00		
Total Paid Warrants: Total Outstanding.: Total Void Warrants: Total Registered .:	.00 .00 .00		

11/9/16 12:06:40 PM

Chino Valley Fire District GL Account Ledger - Detail By Period 10/1/2016 through 10/31/2016

Pag	e:	1

Batch	Journal	Entry #	Date	Job	Document	Description		Debits	Credits	Balance
40.1251.0	0.00,000		BOND F	UND INVEST	MENT					\$1,400,000.00
							BOND FUND INVESTMENT TOTALS:	\$0.00	\$0.00	\$1,400,000.00
							TOTAL OF LEDGER:	\$0.00	\$0.00	\$1,400,000.00

YAVAPAI COUNTY BOARD OF SUPERVISORS



1015 FAIR STREET
PRESCOTT, ARIZONA 86305
PHONE: (928) 771-3200
FAX: (928) 771-3257
TDD: (928) 771-3530
www.yavapai.us

Kim Kapin
Clerk of the Board/ Special Districts Coordinator
Kim.kapin@yavapai.us



TO: Chino Valley Fire District

FROM: Kim Kapin, Clerk of the Board

DATE: September 16, 2016

RE: Cancellation of Election

Pursuant to your request, and in compliance with A.R.S. §16-410, the Yavapai County Board of Supervisors cancelled the election for three Board Members of the Chino Valley Fire District at the September 7, 2016 Board of Supervisors Meeting, and appointed Todd League, Richard Mayday and Julie Pettit to the Chino Valley Fire District Board.

Enclosed, please find the Certificates of Election for the above mentioned Board Members, along with an Oath of Office Form for each Member. Please read and complete both sides of the Oath of Office Form and return it to our office upon completion.

Thank you.

To reach County Offices toll-free from the following areas, call:

TO: Fire Board FROM: Chief Freitag DATE: November 8, 2016

SUBJECT: DISCUSSION AND APPROVAL TO PURCHASE A TYPE 1 ENGINE

(PUMPER) AND A TYPE 3 ENGINE WITH BOND FUNDS

Based on the CAFMA Capital Acquisition / Replacement Schedule which includes both Chino Valley and Central Yavapai Fire District fleets, we are scheduled to replace one Type 1 engine and one Type 3 engine. The following are the changes to the fleet with this purchase:

PUMPER:

- (2017 NEW Pumper) Frontline status station to be determined
- VEH# 676 (2004 HME 4x4 Pumper) moved from Frontline to surplus
- VEH# 661 (1993 Central States Pumper) moved from reserve (out of service) to surplus at a future date to be determined and approved by the Fire Board

TYPE 3:

- (2017 NEW 4X4 Type 3) Frontline Type 3 at Battalion 6
- VEH# 675 (2004 HME 4X4 Type 3) moved from Frontline to surplus at a future date to be determined and approved by the Fire Board

For large purchasing needs we have used a formal bid process or cooperative purchasing such as GSA or US Communities. Houston-Galveston Area Council (H-GAC) makes co-op purchasing available for specialty items such as fire apparatus.

In the past when purchasing new engines we utilized the H-GAC process to secure pricing. This process not only guaranteed us a very competitive low priced bid, it saved us a substantial amount of time. We have once again used this process to secure proposals. Please see below for a brief description of H-GAC.

H-GAC (Houston-Galveston Area Council) has offered cooperative purchasing since 1973 and specializes in high ticket, capitol-intensive products and services that require technical, detailed specifications and extensive skills to evaluate bids and proposal responses. This cooperative purchasing is overseen by a board of 35 members elected from the 13 counties residing in the H-GAC region. Attached is a list of towns, cities and fire departments throughout Arizona that are presently using this system. Locally, the town of Prescott Valley and the City of Prescott have used this system. In more recent years fire apparatus was added to the H-GAC process. When used, this process takes the competitive bid process out of our hands, saving us time and money and it guarantees us lowest bid pricing on our specification. Overall price is lower because it is based on the anticipated purchasing of many agencies throughout the year. This is similar to how the GSA and US-communities pricing schedule works.

The Planning and Logistics Division along with administrative staff would like authorization to purchase one (1) Type 3 pumper and one (1) Type 3 engine utilizing the H-GAC process. The proposals and pricing will be forwarded when available.

Agencies utilizing HGAC in Arizona:

Arizona Bridge to Independent Living - ABIL Phoenix Arizona Tribal Community Financial Institution (AZ) Phoenix CHEERS, Inc. (AZ) Phoenix City of Apache Junction (AZ) **Apache Junction** Avondale City of Avondale (AZ) City of Casa Grande (AZ) Casa Grande City of Chandler (AZ) Chandler City of Coolidge (AZ) Coolidge City of Cottonwood (AZ) Cottonwood City of Douglas (AZ) Douglas City of El Mirage (AZ) El Mirage City of Glendale (AZ) Glendale City of Goodyear (AZ) Goodyear City of Maricopa (AZ) Maricopa City of Nogales (AZ) **Nogales** City of Page (AZ) Page City of Peoria (AZ) Peoria Phoenix City of Phoenix (AZ) Prescott City of Prescott (AZ) City of Safford (AZ) Stafford San Luis City of San Luis (AZ) City of Scottsdale(AZ) Scottsdale Sedona City of Sedona (AZ) City of Show Low (AZ) Show Low City of Sierra Vista (AZ) Sierra Vista City of Somerton (AZ) Somerton City of Surprise (AZ) Surprise City of Tempe (AZ) Tempe City of Tolleson (AZ) Tolleson City of Yuma (AZ) Yuma County of Cochise (AZ) Bisbee Daisy Mountain Fire District (AZ) Phoenix

Diocesan Council for the Society of St. Vincent De Paul of

Phoenix

Phoenix (AZ)

Fountain Hills Sanitary District (AZ)

Fountain Hills

Habitat for Humanity Central Arizona (AZ)

Peoria
Housing Our Communities, Inc. (AZ)

Mesa

Lake Havasu City (AZ)

Lake Havasu

Metro Water District (AZ)

Mohave County (AZ)

Native American Connections Inc. (AZ)

Northwest Fire District (AZ)

Pima County (AZ)

Tucson

Tucson

Pinal Gila Community Child Services, Inc. (AZ)

S.T.A.R.-Stand Together and Recover Centers, Inc.(AZ)

Phoenix

Santa Cruz County (AZ)

Nogales

Sedona Fire District (AZ)

Sedona

SMMHC, Inc Apache Junction

Southwest Indigenous Woman's Coalition (AZ)

Mesa

Sun City West Fire District (AZ)

Sun City West
Sun Lakes Fire District (AZ)

Sun Lakes
Sunsites-Pearce Volunteer Fire Department (AZ)

The Griffin Foundation School District (AZ)

Town of Oro Valley (AZ)

Sun City West
Sun Lakes
Pearce
Tucson
Tucson
Oro Valley

Town of Payson (AZ)

Town of Queen Creek (AZ)

Town of Wickenburg (AZ)

Payson

Queen Creek

Wickenburg

Town of Buckeye (AZ)

Town of Cave Creek (AZ)

Town of Florence (AZ)

Town of Gilbert (AZ)

Town of Guadalupe (AZ)

Buckeye

Cave Creek

Florence

Gilbert

Guadalupe

Town of Paradise Valley (AZ)

Town of Prescott Valley (AZ)

Paradise Valley

Prescott Valley

Marana

Town of Sahuarita (AZ)

Town of Wellton (AZ)

Tucson Airport Authority (AZ)

Sahuarita

Wellton

Tucson

Yuma County (AZ)

Town of Marana (AZ)

Suggested motion: Approve the purchase of one 2017 Pumper in the amount of	
\$ plus applicable taxes and one 2017 4X4 Type 3 in the amount of \$	
plus applicable taxes from H-GAC utilizing 2016 1.5 million bond issuance.	

If you have any questions, please call Assistant Chief of Administration Tharp or myself at 772-7711.