#### NOTICE OF MEETING

Pursuant to A.R.S. § 38-431.02, notice is hereby given to the members of the **Central Arizona Fire and Medical Authority** Board of Directors and the general public that the Central Arizona Fire and Medical Authority will hold a meeting open to the public on **Tuesday**, **March 21**, **2017 at 6:00 p.m. The meeting will be held at the Central Regional Training Academy, 9601 E. Valley Road, Classroom 1, Prescott Valley, Arizona.** The Board may vote to go into Executive Session on any agenda item, pursuant to A.R.S. §38-431.03(A)(3) for discussion and consultation for legal advice with Authority's Attorney on matters as set forth in the agenda item. The following topics and any variables thereto, will be subject to Board consideration, discussion, approval, or other action. All items are set for possible action.

#### **AGENDA**

- 1. CALL TO ORDER / ROLL CALL OF BOARD MEMBERS
- 2. PLEDGE OF ALLEGIANCE
- 3. PRESENTATIONS
  - A. Prescott Valley Town Council Report
  - B. Board Members' Reports

#### 4. CALL TO THE PUBLIC

Those wishing to address the Central Arizona Fire and Medical Authority Board need not request permission in advance. However, we ask that you complete a Call To Public Form for the record. The Board is not permitted to discuss or take action on any item raised in the Call to the Public due to restrictions of the Open Meeting Law; however, individual Board members may be permitted to respond to criticism directed to them. Otherwise, the Board may direct the staff to review the matter or the matter may be placed on a future agenda. Individuals may be limited to speak for three (3) minutes with a total of 30 minutes allotted for Call to the Public per meeting.

#### CONSENT AGENDA

All matters listed under consent agenda are considered to be routine by the Central Arizona Fire and Medical Authority Board and will be enacted by one motion. There will be no separate discussion on these items. If discussion is desired, that item will be removed from the consent agenda and will be considered separately for discussion and possible action.

- A. Approve Regular Session Minutes February 21, 2017
- B. Approve General Fund Financial Statements
- C. Approve Fire Protection Agreements: Buchan, Shackleford, Wendlandt

#### CORRESPONDENCE

- A. Letters from the Public
- B. Monthly Division Reports from the Fire Chief and staff in regard to current activities of the Fire Authority and the status and progress relating thereto

#### 7. NEW BUSINESS

- A. Approve Amended Policy 223 Captain Promotional / Probationary
- B. Discuss Budget Progress

#### 8. VOTE TO GO INTO EXECUTIVE SESSION

- A. Legal Advice Pursuant to A.R.S. §38-431.03(A)(3) Re: Items of Concern Raised by Board Member ViciLee Jacobs
- B. Legal Advice Pursuant to A.R.S. §38-431.03(A)(3) Regarding Formal Complaint Submitted by Chief Freitag
- C. Legal Advice Pursuant to A.R.S. §38-431.03(A)(3) Re: Grant of Fire Lane Easement and Notice of Abandonment of Easement Re: Summers/ Inscription Canyon

#### 9. NEW BUSINESS CONTINUED

- A. Discussion and Possible Action Related to Concerns Raised by Board Member ViciLee Jacobs
- B. Discussion and Possible Action Related to Formal Complaint Submitted by Chief Freitag
- C. Discussion and Possible Action Regarding Grant of Fire Lane Easement and Notice of Abandonment of Easement Re: Summers/ Inscription Canyon
- 10. ADJOURNMENT



#### **MINUTES**

## Central Arizona Fire and Medical Authority Central Arizona Fire and Medical Authority Board of Directors Regular Session

Tuesday, February 21, 2017, 5:30 pm - 7:00 pm Central Arizona Fire and Medical - Station 61 - 1133 W Road 3 North - Chino Valley In Attendance:

Darlene Packard; Dave Dobbs; Dave Tharp; Jeff Wasowicz; Julie Pettit; Laura Mowrer; Matt Zurcher; Nicolas Cornelius; Scott A Freitag; Susanne Dixson

#### **NOTICE OF MEETING**

Pursuant to A.R.S. § 38-431.02, notice is hereby given to the members of the Central Arizona Fire and Medical Authority Board of Directors and the general public that the Central Arizona Fire and Medical Authority will hold a meeting open to the public on Tuesday, February 21, 2017 at 5:30 p.m. The meeting will be held at the Central Arizona Fire and Medical Authority - Station 61 - 1133 W Road 3 N - Chino Valley, Arizona. The Board may vote to go into Executive Session on any agenda item, pursuant to A.R.S. §38-431.03(A)(3) for discussion and consultation for legal advice with Authority's Attorney on matters as set forth in the agenda item. The following topics and any variables thereto, will be subject to Board consideration, discussion, approval, or other action. All items are set for possible action.

#### 1. CALL TO ORDER / ROLL CALL OF BOARD MEMBERS

Board Chair Pettit called the Central Arizona Fire and Medical Authority (CAFMA) Board of Director's meeting to order on Tuesday, February 21, 2017 at 6:14 p.m.

#### 2. PLEDGE OF ALLEGIANCE

Board Member Zurcher led the Pledge of Allegiance.

#### 3. PRESENTATIONS

#### A. Prescott Valley Town Council Report

Prescott Valley Town Councilman Marty Grossman provided information regarding Prescott Valley building activities, and he mentioned that the Town library will be renovated due to water leaks.

#### B. Alarm Summary 2016

Chief Bliss provided the 2016 Alarm Summary. Chino Valley and Central Yavapai Fire Districts' call volumes for 2014 and 2015 have been combined for comparison and CAFMA was created in 2016. There is a 2:1 ratio for CAFMA responding into the City of Prescott, which is expected; Prescott covers some areas for CAFMA that would be very difficult for CAFMA to respond to.

Chief Bliss explained that medical calls are broken out by Chino Valley (1,573), Central Yavapai (1,723), and Prescott Valley (3,453) in order to determine the call volume within the Town of Prescott Valley as they have a high call volume. We respond to about 27 calls per day. The station response reliability percentages indicate when additional staffing may be required. Engine 50 assists in covering Engine 54's area when they are on calls. This may explain the lower reliability percentage for Engine 50.

Chief Bliss explained that Williamson Valley Fire District responds to Talking Rock to assist us. We did not respond to any of their calls. We assisted Mayer with mutual aid, and we had 36 employees respond to off-District fires.

We are meeting our response time goals of 90% or better; we may review and lower the response time goals. Response times are from dispatch receiving the call to the first engine arriving. The average response times is 6:01 minutes for suburban areas and 8:14 minutes in rural areas. Board Member Dobbs clarified that the response times were from the time of dispatch receiving the call to the time at scene.

#### 4. CALL TO THE PUBLIC

Those wishing to address the Central Arizona Fire and Medical Board need not request permission in advance. However, we ask that you complete a Call To Public Form for the record. The Board is not permitted to discuss or take action on any item raised in the Call to the Public due to restrictions of the Open Meeting Law; however, individual Board members may be permitted to respond to criticism directed to them. Otherwise, the Board may direct the staff to review the matter or the matter may be placed on a future agenda. Individuals may be limited to speak for three (3) minutes with a total of 30 minutes allotted for Call to the Public per meeting.

Board Chair Pettit opened the meeting for public comments.

There were no comments.

The Board addressed Item 7.B. *Discussion and Action Related to Director Assignments* out of order due to a failure to notice the item was agendized later in the meeting.

#### 5. CONSENT AGENDA

All matters listed under consent agenda are considered to be routine by the Central Arizona Fire and Medical Authority Board and will be enacted by one motion. There will be no separate discussion on these items. If discussion is desired, that item will be removed from the consent agenda and will be considered separately for discussion and possible action.

- A. Approve Regular Session Minutes January 17, 2017
- B. Approve General Fund Financial Statements

This item was removed from the Consent Agenda for discussion.

Chief Freitag provided additional information regarding the General Fund financial statements and explained that we have experienced an excessive number of injuries recently. There have also been a lot of members on Family Medical Leave (FMLA). We have used all of the funds in the overtime account. He explained that there is usually an amount that is rolled over into the next year; this will not occur this year. We will have to ask the Board to utilize contingency funds for personnel costs to get through the end of the year. We are hoping that the funds we are able to save on the general expenditures will balance out.

Chief Freitag explained that Chief Polacek has had Operations on a soft spending freeze since September. We implemented a soft spending freeze Agency wide last week and will be in a hard spending freeze as of March 1. If it is a need, we can buy it; we won't be spending funds on wants. We are making cuts where we can, but we do not want to surprise the Board when we start budget talks.

Motion to approve Item B.

Move: Matt Zurcher Second: Darlene Packard Status: Passed

Yes: Dave Dobbs, Darlene Packard, Julie Pettit, Jeff Wasowicz, Matt Zurcher

- C. Approve Fire Protection Agreements Purdin, Swank
- D. Approve Affiliation Agreement and Addendum with Wizard Education for Paramedic Training
- E. Approve Resolution 2017-01 Fee Schedule

Item B was removed for discussion.

#### Motion to approve Consent Agenda items A, C, D, and E.

Move: Darlene Packard Second: Matt Zurcher Status: Passed

Yes: Dave Dobbs, Darlene Packard, Julie Pettit, Jeff Wasowicz, Matt Zurcher

#### CORRESPONDENCE

A. Letters from the Public

Board Chair Pettit explained her appreciation for Battalion Chief Cox when Chino Valley had 4" of snow last month and a school bus full of students was coming back from Buckeye. Battalion Chief Cox was contacted due to the bad weather and extra traffic with the parents traveling to the school to pick up their children. Chief Cox stayed connected with the bus driver and was a focal point of contact as it was almost midnight when they arrived in Chino. Thank you to Chief Cox and the crews for assisting in keeping parents from worrying about their children.

B. Monthly Division Reports from the Fire Chief and staff in regard to current activities of the Fire Authority and the status and progress relating thereto

Chief Freitag stated that the Prescott Regional Communications Center (PRCC) experienced a catastrophic outage on Sunday, and that he had emailed Board Members the summary of what caused the problem. The Center did not have power, and this was the third outage in a couple years. He explained that a 911 center should never experience a catastrophic failure of all systems. He will contact the Prescott City Manager and Chief Black. This is a safety issue as they cannot dispatch fire from police radios. CAFMA has a backup console at the Training Center and it will tone out the stations. PRCC has not been willing to use this system. The problem would have been more significant if their Battalion Chief was on a call. Their procedures this time were a little better; the last time they did not have phone numbers or street indexes. The outage did not impact the outcome, but this is not okay.

Chief Freitag spoke with a few chiefs and with his own emergency service experience - when there have been emergencies, the calls are re-routed - no one has ever seen a dispatch center go dark. PRCC has been down twice in less than 12 weeks. Our Technical Services personnel have pointed out that their backup system was not a proper system for years. An external audit of their infrastructure needs to be conducted.

Attorney Cornelius stated that the current agreement is on his desk for review. PRCC had previously requested (last review - 5 yrs ago) that the agreement be executed and then the parties can work out their concerns. The documents is outdated and states that the final resolution will be made by the City Manager. There is also language in

document related to a liability claim stating that all parties will share in expenses for resolution. Attorney Cornelius believes this is not legal for public agencies to spend public funds on items in which they are not liable. He suggests that this be discussed in more detail when properly agendized.

Chief Freitag stated that according to the agreement if a resident files suit for an issue that occurred during an outage, we would be responsible for costs of defending the suit.

Attorney Cornelius stated the agreement has expired; there are renewal provisions.

Chief Freitag explained that all partners are trying to find a solution.

Attorney Cornelius mentioned that when meetings were held with the previous City Manager, PRCC was the City's responsibility and they would have final decision. We made an attempt to followup for resolution; however, there was no progress made. (after the agreement was signed)

Chief Tharp mentioned that APEHP is trying to transition to a larger risk pool for health insurance which has about 12,000 members to reduce costs. He is also working on a risk pool for workers' compensation; this year we have paid 375,000 in premiums, however our costs have exceeded \$399,000 with 5 more months remaining. The League of Cities and Towns and school districts use workers' compensation risk pools.

Chief Freitag thanked Chief Tharp for being the driving force for this change.

Chief Freitag mentioned that Fire Marshal Chase is working with a local hotel owner to check all smoke alarms to make sure they are operational after there was a fire and someone was injured.

Clerk Packard stated that she was doing a ride-a-long with Fire Prevention that day. The hotel was built in 1966 and had many issues to be addressed.

Chief Polacek explained that PRCC had three paychecks in January and since our bill is related to their expenditures, our invoice reflected the additional costs. He stated that PRCC will notify us in the future prior to the bill being mailed if there are significant increases. He also discussed the system failure that occurred in December; this outage was a little different. They have a plan in place, but nothing has been done to resolve the problem. This time the backup generator did not work due to a blown fuse.

On the topic of the overtime budget, Chief Polacek stated that he has never seen so many people off; this year we've had as many as 11 off in one month, where in some previous years, we've had only 7 off in the whole year. We have restricted some spending and hope to see spending reduced; since September, we have not spent a lot for Operations. We do still need to purchase some capital items, but are working to contain spending.

Chief Polacek explained engine move-ups. Engine companies are moved out of their area in order to assist when other engines run their calls. We have designated areas where we move engines for coverage including the City of Prescott. Within the last year, we were able to save a life by having an engine moved up. We are trying to provide the best coverage.

Chief Polacek explained that we have out of district responses including contracts or aid agreements with other agencies. We have an agreement with State Forestry and will

respond when they call us. There was a fire on Orme Road which is State land caused by people shooting. Typically we get reimbursed for calls when services are required over a day. This was a call covered under the mutual aid; therefore, we do not get reimbursed. We also can't bill for protecting our District.

Chief Bliss informed that Board that staff has been reviewing the budget, capital expenditures, and the annual report. He explained that it is difficult to find similar agencies for comparison to determine if we are doing a good job. We are working with the Arizona Division of State Forestry and other agencies to improve data collection on a national level with NFPA.

Training Chief Feddema stated that there was a paramedic refresher class last week; a tactical casualty care class this week which includes police and fire for active shooter situations; next week there is a National Fire Academy class. We were able to do the refresher class due to the creation of CAFMA as Chino Valley had the ability to provide that training. We were able to subsidize the cost by offering it to people outside of CAFMA; 15 CAFMA members and 18 individuals from outside the agency attended. The Firefighter Academy graduation is tomorrow, February 22 at 4:00 p.m., and there is a propane car prop demo at 1:00 p.m. The prop was built in-house with the partnership of Barrett Propane at a savings of about \$40,000.

#### 7. NEW BUSINESS

- A. Discussion Related to Prescott Regional Communication Center (PRCC) Tours
  Chief Freitag will schedule tours of PRCC for interested Board Members.
- B. Discussion and Action Related to Director Assignments

This item was discussed after Call to Public.

Board Chair Pettit asked Board Members to assist in the following areas:
Board Member Zurcher - liaison for attorney's fees and FOIA requests.
Board Member Dobbs - liaison for wage / benefits and labor relations to be there as a resource, not overstepping boundaries;
Board Member Wasowicz - liaison for PRCC to be actively engaging to assist;

Board Chair Pettit asked that Directors' Report be added under Presentations on future agendas.

#### C. Budget Update

Chief Tharp covered this item during the Division Reports discussion.

D. Discussion Regarding Public Records Requests

Chief Tharp mentioned that the cost for Joy Collura's request is undetermined; however, there is a bill for \$3,800 from Merit Technologies to retrieve the requested emails. Chief Bliss stated that there are about 1,400 emails being reviewed, and we have never had to respond to this type of request. The majority of the emails do not pertain to Yarnell Incident; however, they have the word Yarnell in them for other reasons. There will probably be about 100 emails that will need to be reviewed by legal counsel.

Attorney Cornelius mentioned that there is a discussion at the State Legislature level regarding abuse of public records requests.

Currently, we can only recoup the cost of copying; we can recoup more funds if the request is for commercial purposes.

It was confirmed that Ms. Collura, being a member of the public, has a right to request documents that we have; we are not required to produce documents that we do not already have.

E. Approve Intergovernmental Agreement with Yavapai County Community Health Services for Storage of Medical Supplies and Equipment

Chief Bliss explained that the Yavapai County Health Dept would like use the warehouse to store their supplies in case of an emergency. Some changes needed to be made to the agreement due to statutory requirements.

Approve Intergovernmental Agreement with Yavapai County Community Health Services for storage of medical supplies and equipment.

Move: Dave Dobbs Second: Matt Zurcher Status: Passed

Yes: Dave Dobbs, Darlene Packard, Julie Pettit, Jeff Wasowicz, Matt Zurcher

F. Approve Request for Proposal (RFP) for Contractors for the Administration Building Remodel

Chief Freitag asked for Board Approval to distribute this RFP for contracts for the administration building. He stated that the plans are at the Town of Prescott Valley and have been reviewed by Fire Prevention.

Approve publishing the request for proposal for contractors for the Administration building remodel.

Move: Matt Zurcher Second: Darlene Packard Status: Passed

Yes: Dave Dobbs, Darlene Packard, Julie Pettit, Jeff Wasowicz, Matt Zurcher

G. Approve Master Intergovernmental Agreement (IGA) for Fire Apparatus Maintenance and Repairs

Chief Bliss stated that this is the standard agreement that we use for providing fleet maintenance service to outside agencies.

Approve the master intergovernmental agreement for Fire Apparatus Maintenance and Repairs.

Move: Darlene Packard Second: Jeff Wasowicz Status: Passed

Yes: Dave Dobbs, Darlene Packard, Julie Pettit, Jeff Wasowicz, Matt Zurcher

8. ADJOURNMENT

Motion to adjourn at 7:39 p.m.

Move: Jeff Wasowicz Second: Matt Zurcher Status: Passed

Yes: Dave Dobbs, Darlene Packard, Julie Pettit, Jeff Wasowicz, Matt Zurcher

| Board Clerk | Date |
|-------------|------|

## SAMPLE AGREEMENT Central Arizona Fire and Medical Authority

#### FIRE PROTECTION SERVICES AGREEMENT

This Fire Protection Agreement is made effective **«F12»**, between the Central Arizona Fire and Medical Authority, a political subdivision of the State of Arizona, hereinafter referred to as "AGENCY" and **«F2» «F3»and «F4»**, hereinafter referred to as the "Applicant." The property under consideration is described as:

Street Address: «F9»

Mailing Address: **«F6»**, **«F7»** Contact Phone Number: **«F5»** 

Yavapai County Assessor's Parcel Number: «F8»

IT IS THEREFORE MUTUALLY UNDERSTOOD AND AGREED AS FOLLOWS:

- 1) <u>Purpose</u>. AGENCY shall provide fire protection and limited emergency medical services under the terms of this Agreement.
- 2) <u>Duration and Renewal</u>. The effective term of this Agreement shall be from **«F12»** through **June 30, 2017.** The provisions of this Agreement shall renew automatically on July 1 of each year for consecutive one-year terms, unless either party pursues termination of the Agreement pursuant to Paragraph 11.
- 3) <u>Services Provided</u>. Fire Suppression, Emergency Rescue, and limited Emergency Medical Services (collectively "Emergency Services") will be provided under this Agreement. Unless the Incident Commander (senior AGENCY Officer present) requests additional help, AGENCY shall provide a standard response as determined by AGENCY dispatch protocols on each emergency call from the Applicant, subject to conditions below.

It is intended that the Emergency Services provided under this Agreement shall be made available to the individuals residing at the property described in the Preamble above (the "Property") or invitees of said residents (collectively, "Service Recipients") in conjunction with the above-referenced Property irrespective of whether the Property is owner-occupied or leased. While the Applicant shall be responsible for all fees assessed under this Agreement, AGENCY also reserves the right to invoice any actual Service Recipient for the services provided under this Agreement, according to the fee schedule adopted by AGENCY, as amended from time to time. Said billing shall be in addition to the service fee charged under this Agreement.

In providing services under this Agreement, AGENCY reserves the right to involve such other jurisdictions and EMS or suppression service providers as it deems necessary, consistent with its then current protocol. No assurances are made as to whether, or to what extent, any such third party providers will respond. Applicant and

Service Recipients may be responsible for any additional charges assessed by such other service providers.

Applicant herein acknowledges that AGENCY alone will determine its response to any given incident and that AGENCY alone will determine the number of units and personnel responding to such incident. Applicant further acknowledges that such response is subject to, among others and without limitation, any unforeseen circumstance, a major fire, other accidents, conflicting concurrent calls, reduction in force, road closure, poor road conditions, acts of God, or other situations in which there is a shortage of manpower or equipment. Applicant understands that the response time will likely be extended beyond that which might be regularly expected elsewhere within the jurisdictional boundaries of AGENCY by reason of the distance to and isolation of the Applicant's Property, the limited manpower available, access limitations, road conditions, and the other calls within AGENCY that may take priority, and Applicant hereby consents to the same. In addition, Applicant acknowledges and agrees that AGENCY's response and effectiveness may be limited by a lack of adequate water supply.

Applicant acknowledges and agrees that AGENCY may, in its sole discretion, give priority to other emergency calls either within AGENCY's jurisdictional boundaries or outside AGENCY boundaries, potentially causing a delay in response time. Further, Applicant acknowledges and agrees that AGENCY may, in conjunction with any call to the Property, respond with insufficient equipment or manpower on occasion, either by reason of limited manpower, equipment availability, resource allocation, or by reason of the limited information having been made available to AGENCY in conjunction with the determination of the appropriate response.

Applicant hereby acknowledges that no assurances are given or warranties made as to the response time or service level that will be offered, and agrees to hold the AGENCY harmless from and indemnify AGENCY for any and all damages which might be incurred by Applicant, Service Recipient, to Applicant's Property or to any third party's property or person, including that of any Service Recipient, by reason of extended response times, reduced equipment or manpower response, the decision to involve other service providers, failure to involve other jurisdictions or service providers, AGENCY's decision to allocate resources elsewhere either inside or outside of AGENCY's jurisdictional boundaries, the allocation of manpower or equipment, or other operational decisions which might result in delay or additional loss of life or property.

Further, Applicant acknowledges and agrees that AGENCY shall not be liable for the negligent act or omission of any third party service provider. Applicant also agrees that AGENCY is under no obligation to transport any Service Recipient. Applicant acknowledges that AGENCY does not hold a Certificate of Necessity and does NOT provide ambulance or non-emergency transport services, and that transport services are typically provided through a third party. Applicant, Service Recipient, or both, shall be solely responsible for any and all expenses associated with any transport services utilized by either.

- Applicant's emergency calls in a manner consistent with then-current agency protocol, subject to the terms and conditions set forth in this Agreement. Applicant hereby acknowledges that response times are subject to variations due to existing weather conditions, road conditions, travel distance, traffic conditions, property identification, conflicting responses, equipment and manpower availability or allocation, and access to Applicant's Property. Applicant acknowledges that because of the substantial distance involved, the minimum response time likely to be experienced by Applicant may exceed that of other recipients within the jurisdictional boundaries of AGENCY, and that no assurances are given by the AGENCY as to what ISO rating might apply to the Applicant's Property.
- 5) <u>Routing Information</u>. Applicant agrees that it shall provide AGENCY with current routing information to Applicant's Property in a form acceptable to AGENCY Fire Chief, and will endeavor to inform all occupants of subject Property of the proper procedures to follow in case of fire.
- 6) Access. Applicant hereby specifically acknowledges that standard access roads sufficient to allow AGENCY fire equipment to reach the scenes of emergency calls are a significant factor in AGENCY's ability to respond to emergency calls within a reasonable and expeditious time. If access roadways are not maintained by other public service agencies, the responsibility of providing and maintaining adequate access rests solely with Applicant. Applicant hereby agrees to hold AGENCY harmless from and to fully indemnify AGENCY for any liability or damages arising from any delay which might occur by reason of limited, inadequate or poorly maintained access, inadequate address or access description, or failure of Applicant or the Property to comply with applicable fire codes, building codes, zoning codes or recommendations or requirements made by any agency or AGENCY.

Applicant hereby grants to AGENCY the right of ingress and egress and to enter upon Applicant's Property for purposes of conducting inspections to determine accessibility, and to observe any other matters which may affect AGENCY's ability to provide services under this Agreement. Nothing herein shall be construed as requiring AGENCY to make any such inspection, or to require that AGENCY report to the Property owner in regard to any accessibility issues.

7) Compensation; Calculation; Payment. As consideration for AGENCY's provision of Emergency Services under this Agreement, Applicant shall pay to AGENCY a sum (the "Service Fee") equal to the amount which would be paid if the Applicant's Property was located in and taxable by the respective fire district (either the Central Yavapai Fire District or the Chino Valley Fire District) which would otherwise contract to provide such services to Applicant at that fire district's then current tax rate, any applicable bond debt servicing rates, plus an administrative fee equal to \$50.00 as modified from time to time. The Service Fee shall be owed to AGENCY by Applicant even if there is no current county tax assessed on the Property: by reason of the fact that the property is considered to be non-taxable; because no net assessed value has been established; or for any other reason. In that event, for the purpose of calculating

the Service Fee to be paid by the Applicant, 10% of the full cash value as indicated by the county assessor's office may be used as the assessed value, or if the full cash value is not available, the value of the property shall be established by way of appraisal conducted by a duly-licensed real estate appraiser provided by and solely at the cost of Applicant.

If the property is appraised, the assessed value will be 10% of the appraisal. The then current fire district tax rate shall be applied to said property value, plus any then-applicable bond debt service rates and an administrative fee equal to \$50.00. If for some reason the current assessed value information is unavailable, then the Service Fee under this contract, as renewed, will be equal to the Service Fee charged for the immediately preceding service year, plus 10%, until such time as the current property value information becomes available, at which time the fee for the then-current year shall be recalculated and an adjustment to the Service Fee made.

Payment shall be due when this Agreement is signed; alternatively, payment arrangements may be approved in the sole discretion of AGENCY for quarterly payments with the first payment being due and payable simultaneous with the execution of this Agreement and thereafter on the first day of each subsequent quarter. Any payment not received within 30 days of the due date will be considered in default and may result in the termination of this Agreement. For the initial term of the Agreement, the parties agree that the fee shall be \$«F17», but that such fee may be prorated (based on 12 months).

In the event of termination of this Agreement due to non-payment by Applicant of the agreed Service Fee within 30 days of due date, Applicant must reapply for Emergency Services pursuant to a new Agreement. In such event, the only option for payment under such new Agreement shall be for payment of all monies due in full at the time of execution of the new Agreement; other payment arrangements will only be considered upon renewal of the Agreement after completion of the initial term of the new Agreement.

The Service Fee paid to AGENCY by Applicant pursuant to this Agreement shall be considered earned by AGENCY when paid, and shall not be conditioned upon or modified by reason of the number of responses made by AGENCY to the Applicant's property during the term of this Agreement. While Applicant shall be responsible for all Service Fees assessed under this Agreement, AGENCY also reserves the right to invoice any actual Service Recipients for the services provided under this Agreement according to the then-current fee schedule adopted by AGENCY, as amended from time to time. Said invoice shall be in addition to any Service Fee due under the terms of this Agreement.

8) <u>Insurance</u>. Applicant shall provide AGENCY with a current certificate of liability and hazard insurance, together with the name and address of insurance agent, name of insurance company providing coverage, and insurance policy number.

- 9) Waiver and Disclaimer of Liability. Applicant agrees that AGENCY shall not be liable for any consequential damages to Applicant or any Service Recipient, including but not limited to any lost income or profits suffered by Applicant or any Service Recipient. In consideration of AGENCY's agreement to provide services under the terms of this Agreement, Applicant agrees to hold AGENCY harmless and hereby releases AGENCY from and indemnifies AGENCY for any and all claims, demands, liability and causes of action that may arise as a result of AGENCY providing the services described herein. Applicant specifically agrees to hold AGENCY harmless from, in addition to the foregoing, any claims, demands, liability or causes of action which might arise out of AGENCY's inability to provide, or any delay or limits in providing services, due in whole or in part to the conditions spelled out in Sections 3, 4, 5, and 6 of this Agreement.
- 10) <u>No Third-Party Beneficiaries.</u> This Agreement will be for the benefit of the parties named herein only and shall not be construed as having been entered into for the benefit of any third party.
- 11) <u>No Warranties.</u> Nothing herein shall be construed as a warranty by AGENCY against damages, whether to real property or personal property, which may result by way of fire, injury to a person, by accident or any other emergency occurring on Applicant's Property.
- 12) <u>Limitation of Damages.</u> In the event of breach or non-performance by AGENCY, Applicant's sole remedy shall be limited to the termination of this Agreement and refund of any unearned fees for that current contract year, the parties hereto having agreed that said fees are a reasonable amount of damages. This limitation of damages shall bind, without limitation, Service Recipients, family members, legal representatives, assigns and successors in interest of the Applicant. The waiver, hold harmless and indemnification provisions of this Agreement are for the benefit of AGENCY and shall survive the termination of this Agreement.
- 13) <u>Termination</u>. Either party may terminate this Agreement by thirty (30) days' written notice of termination delivered to the other party at these addresses:

#### For AGENCY:

Central Arizona Fire and Medical Authority 8555 E Yavapai Rd Prescott Valley, AZ 86314

#### For Applicant:

«F2» «F3»

«F4»

«F6»

«F7»

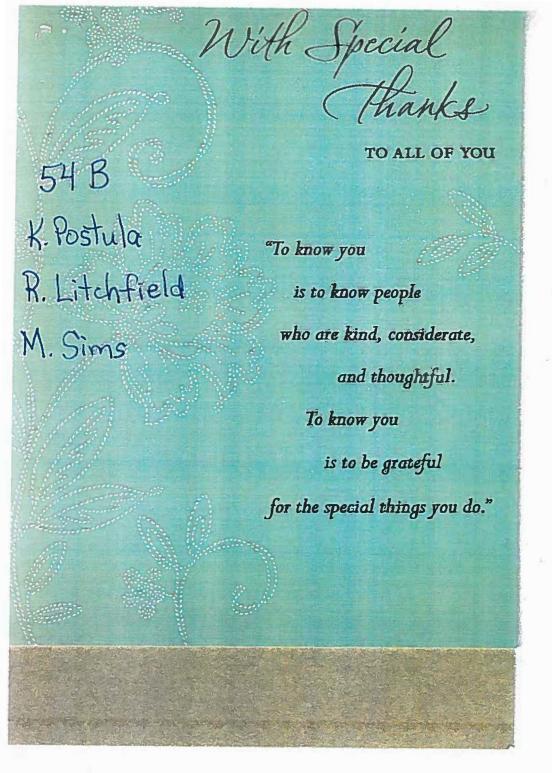
In the event of termination of this Agreement after the Applicant has paid the required payment due for that term, AGENCY shall return funds to the Applicant prorated on a per day basis for the period after the date of termination.

In the event Applicant sells the subject property or otherwise disposes of the same, this Agreement will terminate immediately upon notification from the Applicant of same; provided, however, that the indemnification requirements imposed on Applicant under this Agreement for incidents occurring during the term of this Agreement shall survive the termination hereof. Nothing herein shall prevent AGENCY from negotiating a new emergency services Agreement with the new owner of the subject property.

- 14) <u>Cancellation Due to Conflict.</u> AGENCY may cancel this Agreement pursuant to the mandates of A.R.S. §38-511.
- 15) <u>Severability</u>. If any provision of this Agreement shall be held to be unconstitutional, invalid, or unenforceable, it shall be deemed severable; however, the remainder of the Agreement shall not be affected and shall remain in full force and effect.
- 16) <u>Fire Code Compliance</u>. Applicant hereby specifically acknowledges that all operations and activities, as well as new construction, and remodel of structures when applicable, will be in compliance with AGENCY's adopted Fire Code.

The undersigned warrants to AGENCY that the Applicant has the power to enter into this Agreement and that all necessary acts have been taken to enter into this Agreement.

| APPLICANT       |          | CENTRAL ARIZONA I<br>AUTHORITY | FIRE & MEDICAL |
|-----------------|----------|--------------------------------|----------------|
| By<br>«F2» «F3» | <br>Date | Board Chair                    | Date           |
|                 |          | ATTEST:                        |                |
| By<br>«F4»      | <br>Date | Board Clerk                    | Date           |



Wanted to thank the both of you for helping me on a very tough time in my life you both were so hind and I appreciate the both of you tremendously.

Mike,
I didn't get to meet you but my
blusband did.
You made sure my house was picked
up and you moved my bathroom, locked
up and you moved my bathroom, locked
up and you moved my bathroom, locked
thing you did.
Hur are all amazing I wish
there was more I can do but would
like to just say thank you!

For everything you've done...

for being the special people

that you are...

thank you so very much.



Dear Doug, Sam and Mike

A TIP OF THE HAT TO YOU!

Just a note of thanks for all you time and efforts.

Everyone who attended the Everyone who attended the CPRIAED training were really pleased and impressed with your skells, knowledge and your skells, knowledge and professionalism. Thank you so much. Warm Regards, much. Warm Regards,

From: <u>Susanne Dixson</u>

To: <u>Jason Nolan; David Edwards; Christopher Pena</u>
Cc: <u>Cougan Carothers; Laura Mowrer; Jeff Polacek</u>

Subject: Thank you from resident

Date: Wednesday, February 22, 2017 4:51:33 PM

I received a call from Richard Fine this afternoon, he wanted to pass on a huge "thank you" to the crew at 59 today for helping him when his car broke down in front of their station. He said the guys were very helpful, polite, and friendly. He said they went above and beyond by helping him with phone calls for a tow truck, waiting with him for the tow truck to arrive, and even looking under the hood to see if they could fix the problem for him. He was extremely grateful for their help and kindness.

Susanne Dixson Administrative Manager Central Arizona Fire and Medical Authority From: Kris Kazian

**Date:** February 22, 2017 at 11:42:35 PM MST

To: Jeremiah King

Cc: Scott Freitag, Jeremy Lilly

Subject: Thank you

#### Commander King,

I wanted to say thank you for being at our walkout for Fleet Supervisor George Guiterrez today. You did an outstanding job (as always) and you assured that we were able to say thank you to one of our folks who has worked hard in Sedona and around the state for the past 22 years. I thought your comments about taking a class from George a long time ago (2001 maybe) was pretty cool!

Thank you to Chief Freitag as well for allowing you to attend on duty.

We continue to work to bring both sides of the hill together at things like this, the easier it is to look at our potential in the future on so many other levels.

If I can ever do anything for you- please let me know.

Kris Kazian Fire Chief



#### FIRE PAL PROGRAM

#### **Teacher Evaluation**

| Dear 7         | Teacher:   |                                 |                   |                 |                 |  |  |  |
|----------------|--|---------------------------------|-------------------|-----------------|-----------------|--|--|--|
| and lif        | fe safety. You we need so  | u can help u                    | s by evaluatir    | ng our program  | m so that we l  | to promote fire<br>know the areas<br>Please evaluate |  |  |
|                | •  | Email: tfrawl                   | ey@cazfire.or     | 2-4957          |                 | DelRio   |  |  |
| DATE           | 2/22/17 F  | IRE PAL:                        | colf TEAC         | HER: Kal        | Eldredge G      | RADE:  |  |  |
| Please<br>Done | e evaluate the   | e program with                  | 1 1 indicating    | 'Needs Impro    | vement" and 5   | indicating "Well                                     |  |  |
| 1.             | The information given to your students during the Fire Pal lesson was valuable |                                 |                   |                 |                 |  |  |  |
|                | 1  | 2                               | 3                 | 4               | <b>5</b>        |  |  |  |
| 2.             |  | h this progran<br>es. How did v |                   | oung children   | to apply fire a | nd life safety to                                    |  |  |
|                | 1  | 2                               | <u> </u>          | 4               | <b></b> 5       |  |  |  |
| 3.             | . The students enjoyed and related to their Fire Pal.                          |                                 |                   |                 |                 |  |  |  |
|                | 1  | 2                               | 3                 | 4               | 5               |  |  |  |
| 4.             | The Fire Pal was well prepared for his lessons.                                |                                 |                   |                 |                 |  |  |  |
|                | 1  | 2                               | 3                 | 4               | <b>5</b>        |  |  |  |
| 5.             | The handout  | ts adequately                   | reflected the l   | essons for the  | day.            |  |  |  |
|                | 1  | 2                               | 3                 | 4               | 5               |  |  |  |
| We ar          | e grateful for   | your support a                  | and participation | on in this impo | ortant endeavo  | г.   |  |  |
| RECC           | CHEAT  | Jak!                            | OGRAM IMPI        | ROVEMENT/0      | COMMENTS        |  |  |  |

Dear Fire men here are somethings that I leared today I leared that you should feel the door knob, and not the door litself. And that you should ke should remember a holiday to replace your batteries.



Dear Firemen,

I'm so happy that you came to our school.

It was a treat for us. Thank you for teaching us new things. Like teaching as about

Smoke Detectors and how they work. And teaching about touching the door know to see if it is too hot.

Frome: Shaniece

I hank you for coming in our class and teaching us different things if there is a fire. The most valuable thing I learned was if you feel the door knob, and if it's hot don't open the door. Dylan

Page 159 of 198







### **Daisy Mountain Fire Department**

515 E. Carefree Hwy., PMB 385 Phoenix, AZ 85085
Office (623) 465-7400 Fax (623) 465-7632 www.DaisyMountainFire.org

February 9, 2017

Central Arizona Fire District Fire Chief Scott Freitag 8555 E. Yavapai Prescott Valley, AZ 86314

Dear Fire Chief Scott Freitag,

On behalf of everyone at the Daisy Mountain Fire Department, we want to thank you for your support and contributions during the days following the death of our Firefighter/Paramedic Luke Jones. This tragedy effected our department deeply and you were instrumental in holding us up, both individually and as an organization, so that we could take the steps necessary to plan a memorial befitting the memory of Luke.

We are deeply touched and humbled by the personal sacrifices you made of both time and energy with no regards to repayment or what you would get out of it. Your service to us has been an inspiration and was often the only thing keeping us afloat.

We will not forget the many ways in which you showed up for us and will always hold you in high regard for your actions, words, thoughts and prayers.

With Our Deepest and most Sincere Gratitude,

Mark Nichols

Fire Chief

**Daisy Mountain Fire Department** 



#### A Donate Life Organization



February 21, 2017

Life Line Ambulance/AMR 1099 W Iron Springs Rd Prescott, AZ 86305

Re: Case #51020

Attn: Joshua Jensen, Jacob Sturgeon, and Elizabeth Wilson

Central Yavapai Fire Department 8555 E Yavapai Rd Prescott Valley, AZ 86314

Attn: Responding Crewmembers

#### Dear Valued First Responders:

On the afternoon of August 2, 2016, you were dispatched to residence in response to a 30-year old male who had been found unresponsive on the bathroom floor by his mother. According to his mother, she had spoken with him approximately 20 minutes prior to finding him unconscious. When Central Yavapai Fire Department arrived, the patient's mother was performing chest compressions with guidance from dispatch. There was a large stack of fentanyl patches in the bathroom.

Fire Department first responders took over chest compressions and placed an OPA. Upon EMS arrival, an IO was secured and Narcan was administered, with no effect. The patient was intubated, ventilated with BVM, and defibrillated. He was then transported to Yavapai Regional Medical Center West where his care was assumed by the staff of the Emergency Department.

Because of your efforts and those of the hospital staff to save his life, his family was comforted in the knowledge that every effort to help their loved one had been made. And when, ultimately, his life could not be saved, his family made the generous decision to share life with others through organ donation. We would now like to share with you how this donor continues to make a difference for others, even upon his death.

A 60-year old husband and father-of-one from Arizona was the thankful recipient of the left kidney transplant. This man, who enjoys boating and spending time with his family, had been suffering from end-stage renal disease caused by diabetes, and he was placed on the waiting list for a kidney transplant in March of 2015. This gift of life has spared him from the continued need for dialysis, and he and his family are very grateful.

The gift of the right kidney transplant was received by a 55-year old woman in Arizona. This happily married mother-of-one had been afflicted with inflammation of the kidneys, which led to end-stage renal disease. She was therefore added to the transplant waiting list in July of 2016. Thanks to this gift of life, she too has been spared from the need for dialysis, and she can now return to some of her favorite pastimes such as playing golf and bowling. As she enjoys the second chance at life she has been given, she will always remember how the kindness of strangers made it possible.

Finally, a 67-year old man in Arizona is alive today thanks to having been giving the gift of the liver transplant. This married father-of-two had been suffering from liver failure and a transplant offered him his only hope for survival. He had been waiting for this crucial transplant since January of 2016, and he and his loved ones are as thankful as they are relieved that he received this vital gift in time. Of course, they realize that this precious gift comes to them from a place of amazing and loving kindness, and they are humbled by this donor family's thoughtful generosity during their time of grief.

It is always so important for us to stop and express gratitude for all those who are part of the care that is extended to patients and their families. Thank you for continuing to actively support this patient early on in the process. Because you did not decelerate care and treated this patient, he was able to give the gift of life. We are often the voices of those who cannot survive without a transplant; thank you for making those voices be heard!

As you may know, Donor Network of Arizona is the federally designated not-for-profit organization responsible for donation in the state of Arizona. In our work, we often speak of the amazing wave effect of generosity that flows from one individual to wash over the lives of countless others. You have become part of that tremendous wave. We thank you and your crew for all your efforts and for the essential work you do in our community.

Sincerely,

President, CEO





#### St. Luke's Episcopal Church

2000 Shepherds Lane - Prescott, AZ 86301

Rev. Pierre-Henry Buisson, Rector Phone (928) 778-4499 - Fax (928) 778-4699

www.stlukesprecott.org info@sleep.org FB

Control of delivering week.

The Rector, Clergy, Professional Staff, Parish Members And *Don't Spend Christmas Alone* guests,

#### Thank you

For been a part of making this community outreach event A happy and memorable occasion for many

We ask our Lord for a special blessing for you and yours!




Don't Spent Christmas Alone – 2016
St. Luke's Gift to the Community

Event Chairwoman: Angeles Ramos Zarate

dsca1225@gmail.com

(480) 319-2614



Central Yavapai Fire,

Thank you for coming to read for the students at Lake Valley.

Our students enjoyed listening to you read and loved to ask questions. We appreciate.

You taking time to spend with Us.

Thanks again,

Lake Valley Staff and Students



# REPORTED TO THE CENTRAL ARIZONA FIRE AND MEDICAL AUTHORITY BOARD OF DIRECTORS

## **Chief's Report**By Fire Chief Freitag

We have been monitoring several pieces of legislation this session that impact us. As you are aware, there was success in killing one bill that could have cost the agency upwards of \$4 million. The other bill we have been in direct opposition to is \$1329. This bill is related to reduction in fire flow requirements and continues to move forward. Unfortunately, Arizona Fire District Association (AFDA) made several missteps on this one that allowed it to get started and now we may be stuck with a bad piece of legislation. AFDA, Arizona Fire Marshals Association, and the County Supervisors Association have entered their position on the bill as neutral. Probably one of the most concerning parts of the bill is the addition of a third level of appeal at the city, town and county level. What this means is that state law will now give final authority on appeal to governmental entities that have no responsibility for the Fire Life Safety Codes. For those entities that choose to override the code, they accept the liability. It passed out of the Senate and is in the House. We will continue to monitor.

Labor and management met in our monthly meeting. We provided the Labor Executive Board with the numbers Chief Bliss put together for use in their board presentation related to their wage and benefit requests. It is the staff's belief that a workable plan does exist to begin dealing with wage scale concerns.

We are holding our pre-bid meeting with contractors for the new administration building on Thursday, March  $16^{\rm th}$  from 2:00 pm -4:00 pm. I'm on vacation with my parents, but will drag my dad along to attend the meeting.

Chief Bliss, the Union E-Board and Attorney Cornelius met with Directors Jacobs and Wasowicz on March 8<sup>th</sup>. The intent of the meeting was to answer the concerns Director Jacobs has expressed during the board meetings over several months regarding the financial relationship between Central Yavapai Fire District (CYFD), Chino Valley Fire District (CVFD) and Central Arizona Fire and Medical Authority (CAFMA) as well as a concern about a loss of autonomy. I invited Director Wasowicz to the meeting as I thought it would be good for him to hear the explanation for himself as he continues to learn about the Authority. It is my understanding from the union that they were in attendance at the request of Director Jacobs.

Attorney Cornelius spoke to Director Jacobs on Tuesday, March 7<sup>th</sup>. It is my understanding that Mr. Cornelius did discuss the legality of our financial relationships as part of their conversation. I believe during our March 8<sup>th</sup> meeting, as well as on the 7<sup>th</sup>, it was made clear that there are no legal issues with the financial relationship established between the agencies. Our Intergovernmental Agreement (IGA) and accounts have been vetted by our legal counsel, the county attorney, several assistant attorney generals as well as others. Based on their findings in concert with relevant statute no legal issues exist related to the finances of CAFMA. Additionally, I think we laid out a very clear case that both CYFD and CVFD have maintained a level of autonomy regarding the budgets. Ideological differences may still exist. Several other topics of concern to Director Jacobs were discussed after Director Wasowicz left.



# REPORTED TO THE CENTRAL ARIZONA FIRE AND MEDICAL AUTHORITY BOARD OF DIRECTORS

A recent article posted to the Citizens Tax Committee Web-site entitled "Facts Unveiled with the Central Yavapai Fire District Eliminating the Reserve Firefighter Program" contains a number of factual inaccuracies and can be interpreted as Chief Tharp has mishandled the plan. We will review timelines and Chief Tharp's notes as well as activities related to the pension plan. However, below are a couple of statements along with the correct information.

<u>CTC Statement:</u> During questioning about the reserve firefighter fund, it was disclosed that CYFD could not eliminate the fund because the fund administrator authorization to access the fund had left the USA.

Fact: The person who established and managed the fund for years retired and moved out of country. Our reserve pension fund was one of the accounts he managed that required his signature for changes to the plan. Because of the dissolution of the reserve firefighter program, which meant no additional funds would be added, we needed to make changes. Outside professional legal counsel specializing in the development of plans was retained to assist in making by-law and plan changes. The reserve pension fund can be eliminated by a vote of the reserve pension board. However, the board sought input from the reserve pensioners who did not want to see the fund dissolved at this time. Given their input, the board opted to restructure the plan, by-laws and make-up of the board. Had the fund been dissolved, each pensioner would have received a lump sum payment plus interest for more than they contributed to the system from funds in the system only.

<u>CTC Statement</u>: Due to complications encountered to transfer funds, the reserve firefighter retirees are currently being paid their retirement checks from the CAFMA Capitol Reserves.

<u>Fact:</u> Pensioners have <u>never</u> been paid from CAFMA funds. All pensioners are being paid directly from the reserve pension fund which is established and operating as it should. There was a one-time loan made from the CYFD general fund of \$25,000 to bridge a short term gap while the signature issue was addressed; CYFD has an obligation to ensure the retirees are paid. The \$25,000 was transferred back to the general fund before CAFMA began operations. Again <u>NO</u> pensioners are being paid from either CYFD or CAFMA funds, they are being paid by the reserve pension system.

We have pulled the tape and listened to the audio in which Chief Tharp clearly articulates all of this at the board meeting on January 17, 2017. In addition, we will be going through the archives and pulling minutes/recordings from other CYFD board meetings in which the reserve pension was discussed or contained in Chief Tharp's board reports.

The article does include reference to investigations related to former Assistant Chief Mary Dalton. There was an investigation into some concerns with the reserve pension that was resolved in 2013. Four separate investigations were conducted: one by an outside special counsel, one by YCSO, one by PVPD and one by the County Attorney's office. The cost to the agency for legal fees related to the investigations was approximately \$17,000 to \$20,000 in total (the dollar amount in question related to Ms. Dalton was approximately \$10,000). None of the investigations found criminal wrong doing and were closed. They did find that 1099's should



# REPORTED TO THE CENTRAL ARIZONA FIRE AND MEDICAL AUTHORITY BOARD OF DIRECTORS

have been issued. The 1099's were subsequently issued and any outstanding monies owed the IRS were paid. At this point there has been  $\underline{\mathbf{no}}$  new evidence presented that indicates anything different from the original investigations.



# REPORTED TO THE CENTRAL ARIZONA FIRE AND MEDICAL AUTHORITY BOARD OF DIRECTORS

## **Administration**By Assistant Chief Tharp

As was reported at the last Central Yavapai Fire District (CYFD) and Chino Valley Fire District (CVFD) Board Meeting budget updates, the Net Assessed Valuations or NAV was very favorable. For CYFD, the NAV increase was 6.68% and the CVFD was 4.45%. In our projections for this next fiscal year, we anticipated a 4% and 2.5% increase in NAV respectively. While the favorable NAV may seem like a sudden windfall of good fortune, there are some pros and cons to this situation.

First, as projected, the CVFD tax rate will still remain at \$3.25 to hedge its overall tax collections to pay for the Public Safety Personnel Retirement System (PSPRS) increase, operational increases, and slowly bring up the revenues to eventually replace the reduction in personnel prior to the initiation of Central Arizona Fire and Medical Authority (CAFMA). The CYFD tax rate was expected to increase 4 cents above the 4% increase in NAV. Essentially, the increase in NAV of 6.68% took care of the 4% plus the increase in the tax rate to net the same funds necessary to pay for the PSPRS increase and operational increases. If not for the staggering PSPRS increase to employer contribution rates, there would be wiggle room for not only operational increases, but to address other programs and budgets that had been reduced in the past few years. Bottom line, taxes collected will increase, which we need to temper with a plan to reduce them in the future.

Second, in basic economics, you should budget for "base revenue" and not plan ongoing expenses to be covered by "discretionary" revenue. For an example, if you make \$40,000 a year in normal base pay, you should budget your expenses (utilities, house payment, etc.) on that revenue. If you make an additional \$5,000 for wildland assignments, you should not run out and purchase an ongoing expense (say a car payment) based on the additional \$5,000 revenue for this year. In speaking with the County Assessor's Office, the "discretionary" NAV or increase due to new construction and remodeling was \$11,045,483 for the two Districts...or just over 1.6% in NAV increase. While the assessor stated that there would be positive growth next year as well, they would not plan on as much of an increase unless there is a new subdivision or significant commercial development. There are developments in the works, but we will really need to be cognizant of when they start and what the value may add to our "base revenue".

Third, in meeting with the assessor's office, it was also determined, due to implementing a pictometry program over the past two years, there were additions, classification changes, and other assessment valuations that came on the rolls this tax year (2017) that were overlooked or "estimated" in prior years. This program will aid the assessor in identifying and being able to assess changes to properties faster in the future (versus physically driving around to see if property is being changed). But again, some of the significant NAV increase was due to this effective valuation tool.

And finally, the assessor was clear the future "base" NAV (due to Proposition 117) on existing property should be about 4.6% for CYFD and 2.6% for the CVFD. The new construction should be closer to an additional 1% per year unless there is significant development. One thing that the

# FIRE

#### **DIVISION REPORTS**

# REPORTED TO THE CENTRAL ARIZONA FIRE AND MEDICAL AUTHORITY BOARD OF DIRECTORS

assessor noted, that we really don't consider, is a significant number of vacant parcels in both districts. In Maricopa County, where he recently came from, he knows of fire and school districts that have only a handful of vacant parcels and must rely on NAV increases and remodel/reclassifications only. We have a lot to look forward to in this area, but we must be fiscally smart and not overextend our expenses beyond our increase in revenue.



# REPORTED TO THE CENTRAL ARIZONA FIRE AND MEDICAL AUTHORITY BOARD OF DIRECTORS

## Fire Prevention By Fire Marshal Chase

#### **Construction:**

- A tech review was attended at the Town of Chino Valley for a development called the Villas at JC Ranch. This will be multi-family units developed by Joe Cordivano.
- We are working with a commercial realtor on a building in Chino Valley off of Highway 89 that they want to turn into a pre-school. It's a non-sprinkled building that must meet fire code requirements.
- The cultivation site located at 10282 E. Valley Road in Prescott Valley is moving along. Four large greenhouses will be installed soon.
- Plans for an RV park off Perkinsville Road at Camino Del Sol are being discussed at the Town of Chino Valley.
- Plans for Talking Glass Apartments have been approved. This will be 214 apartments in several two and three story buildings being built behind the old Albertsons grocery store in Prescott Valley.
- Three new metal buildings under 5,000 sf will be built in Chino Valley for a door and window business and a granite shop.
- Native Grill and Wings located at 5533 E. Highway 69 in the Prescott Valley Crossroads is under construction.
- A large project in Chino Valley is being looked at for park models, an RV park, a community park, multi-family apartments, and an assisted living facility/nursing home to the east of Days Inn.
- Bingham Tractor Supply at 10123 E. Highway 69 is under construction.
- An initial project review was attended for a new 10,800 sf gym at Acorn Montessori School on Long Look Drive in Prescott Valley.
- An initial project review for a 4,850 sf warehouse at Builders First Choice on 2<sup>nd</sup> Street in Prescott Valley was attended.
- Yavapai College on Panther Path in Prescott Valley is adding a 20,000 sf two story addition to their existing building.
- A developer in Chino Valley is looking at building an apartment or duplex complex on Center Street.

#### **General:**

- Assistant Fire Marshal Smith gave a talk on the fire safety to residents living in the Viewpoint Senior Community.
- Fire Inspector Dowdy attended a plans examiner class in Tempe where he received fire plans review training.
- February 23<sup>rd</sup> Assistant Fire Marshal Smith and I attended the Arizona Fire Marshal Association meeting in Tempe. Several items were discussed including SB1329.
- The Forest Service is working on a thinning project along the east side of Walker Road between Lynx Creek Ruins and Big bug Mesa Road. They are using heavy equipment to thin trees on 574 acres within the Prescott National Forest.



# REPORTED TO THE CENTRAL ARIZONA FIRE AND MEDICAL AUTHORITY BOARD OF DIRECTORS

- On February 21<sup>st</sup> the fire prevention crew attended the Yavapai County Fire Investigation Task Force meeting in Camp Verde. Training on fire investigations and report writing was given to the group by a Yavapai County Attorney.
- Assistant Fire Marshal Smith and I have been delivering training to the Battalion 6 engine crews. Thank you to Battalion Chiefs Phillip Cox, Mat Mayhall, and Cody Rose for their assistance in getting the crews together to get this accomplished. We will soon be delivering this training to Battalion 3 crews.
- On February 8<sup>th</sup> I attended the Prayer Breakfast at the Prescott Resort. This was a great event with Willie Mays Aikens as the guest speaker, and he did a fantastic job. Thank you to Board Member Julie Pettit for this opportunity.
- Fire Inspector Dowdy has been working with B&W Fire to build a fire sprinkler and fire alarm prop at Central Arizona Regional Training Academy (CARTA) that will be used for engine company training. B&W Fire and their respective parts supplier have been supplying all of the necessary parts to accomplish this.
- February 16<sup>th</sup> Chief Freitag and I spoke at a meeting held for the Williamson Valley Organization. We talked about wildfire defensible space and items relating to CAFMA.
- February 21st I attended the Dewey-Humboldt Town Council meeting where I gave the CAFMA 4th quarter presentation to the Mayor and Council.

#### **Events attended by CAFMA:**

- February 2 B Shift Station 53 Tour for Glassford Hill Middle School special needs classes.
- February 2 Viewpoint Senior Apartments Assistant Fire Marshal Smith spoke to residents about fire and life safety features of their building.
- February 6 E51 A Shift taught Know Your Firefighter, Stop, Drop and Roll and Escape Plans to K-1st grade classes at Skyview School.
- February 22 A Shift Station 59 tour for a group of preschoolers 2-6 years of age.
- February 27 Many Authority members participated in Read Across America

#### **Upcoming Events:**

- April 13 & 14 Annual Basin Drill
- April 22 Special Olympics at Bradshaw Mountain High School
- April 22 Wildfire Expo downtown Prescott (10 am 3 pm)
- April 23 Firefighter Angel Pancake Breakfast at CARTA and Station 61 (8 am -12 pm)
- May 6 Prescott Valley Team Up to Clean Up
- May 11-14 Prescott Valley Days
- May 13 Prescott Valley Days Parade (10 am)
- May 13 Salute to Heroes Stair Climb at the Prescott Valley Event Center (11 am -2 pm)
- May 20 Firefighter Angel Car Show (1 pm -5 pm) and Gear Up After Party (5 pm -11pm) both are in Stoneridge



#### **DIVISION REPORTS**

## REPORTED TO THE CENTRAL ARIZONA FIRE AND MEDICAL AUTHORITY BOARD OF DIRECTORS

# Fire Prevention Activities 189 Business Inspections 16 Construction Inspections / Reviews 11 Alarm / Sprinkler Testing and Plan Reviews 3 Fire Investigations 83 School Programs / Public Talks 4 Preconstruction Meetings / Plan Reviews 3 Defensible Space Assessments

#### **DIVISION REPORTS**



## REPORTED TO THE CENTRAL ARIZONA FIRE AND MEDICAL AUTHORITY BOARD OF DIRECTORS

## **Operations**By Assistant Chief Polacek

We received a call from a citizen who wanted to pass on a huge thank you to Station 59 crews for helping him when his car broke down in front of the fire station. He said the guys were very helpful, polite, and friendly. He stated they went above and beyond by helping him with phone calls for a tow truck, waiting with him for the tow truck to arrive, and even looking under the hood to see if they could fix the problem for him. He was extremely grateful for their help and kindness.

The Central Arizona Fire and Medical Authority continue to make improvements to our emergency medical service by keeping up with advancements in care and equipment. We recently adopted and trained our personnel on Humoral IO's and IGEL Supraglottic Airway Management. These are both tools to aid us on emergency medical calls by gaining interestial access to provide fluids, administer medications, and utilizing the IJEL to secure an airway quicker.

Engineer Mike McFadden has been on light duty with a knee injury. During this time he has taken the opportunity to meet with all the crews to deliver training on the cyanokits. We are carrying the kits on the battalion chief vehicles, and on the Haz Mat truck. The cyanokits are used to treat people who have smoke inhalation from a structure fire. The smoke from a structure fire contains cyanide, and these kits provide the medications to reverse the effects of cyanide poisoning from smoke inhalation. The medications have saved lives of people who have gone into cardiac arrest from smoke inhalation from a structure fire. Having the kits on our battalion chief's vehicles will allow us to provide care in the field to combat the effects of cyanide poisoning from smoke inhalation in public or a downed firefighter.

We have received approval to use these devises and medications from our medical direction, and it allows us to provide better patient care to our citizens.

We continue to provide emergency medical training to both our personnel as well as people from around the community. We provide paramedic recertification training for our personnel as well as other agencies. Some of the classes recently taught by our personnel were CPR for 25 citizens of the community, Basic Life Support (BLS) refresher for 33 students, Advanced Life Support (ALS) refresher for 33 students, and Pediatric Advanced Life Support (PALS) refresher FOR 33 students.

We continue to receive requests from schools around the area to have our firefighters come into the classrooms and help educate the children. Our firefighters volunteered to teach fire safety classes to the kindergarten, 3<sup>rd</sup>, and 4<sup>th</sup> grades at Skyview School. This school is in Prescott and does not have a program; however, this school does have several kids from within our CAFMA district that attend the school. On-duty and off-duty personnel assisted with the Read Across America program reading books to elementary school students

# ETRAL ARIEO 1

#### **DIVISION REPORTS**

## REPORTED TO THE CENTRAL ARIZONA FIRE AND MEDICAL AUTHORITY BOARD OF DIRECTORS

Members from CAFMA assisted with a mountain rescue on Granite Mountain. A hiker fell approximately 20 feet and was stuck between rocks and could not move. Technical Rescue Technicians from Prescott Fire Department and CAFMA assisted in rescuing the injured hiker who was airlifted to a level one trauma center.

With the above average precipitation, our technical rescue technicians and engine companies have been attending refresher switch water rescue training. Personnel have been attending training on the Verde River in order to keep their skills current.

We continue to work with Prescott Regional Communications Center (PRCC) in moving forward with the new CAD system as well as meeting with Lieutenant Perlak to work on resolving issues that occur with PRCC. Things seem to be working well with the new director, and we continue to build relationships and work together to resolve issues.

#### **DIVISION REPORTS**



## REPORTED TO THE CENTRAL ARIZONA FIRE AND MEDICAL AUTHORITY BOARD OF DIRECTORS

#### Planning and Logistics By Assistant Chief Bliss

Work continues as normal in all areas of the Logistics and Planning sections. Items of note include some storm related damage to the Mt. Francis and Spruce communication sites as a result of a significant APS problem. Technical Services replaced a number of fuses that blew and are looking into related repairs to other equipment.

Fleet Maintenance is very busy operating with one mechanic short. Fleet Services Manager Scaife is working with HR to begin a hiring process to fill the position in July.

I would like to follow up on last month's report which contained information about the increases in NAV seen by both Districts. Chief Tharp detailed his meeting with the County Assessor's office well in his report and based on the information he received, we have been working to revise the long term budget projections. This has resulted in a better revenue picture, but the expense side continues to be challenging. The most important point to keep in mind is that dealing with a lot of 'unknowns' seems to be the norm for now. Overall, the outlook is good and we will continue to look for cost saving opportunities such as the insurance pools that Chief Tharp has been pursuing.

#### **DIVISION REPORTS**



## REPORTED TO THE CENTRAL ARIZONA FIRE AND MEDICAL AUTHORITY BOARD OF DIRECTORS

## **Training**By Training Chief Feddema

The graduation of the 17-01 Firefighter Academy on February 22<sup>nd</sup> went very well and was the conclusion of a very successful six week academy. I would like to express my appreciation to all of the CAFMA personnel that made it a successful academy. I would also like to highlight the two lead instructors for the academy: Captain Dustin Parra and Engineer Eric Merrill. They both dedicated a great deal of time and did an excellent job training the three firefighters as well as instilling in them the core values of the organization. Captain Joe Kelley, the Training Captain at CARTA, did a great job organizing the academy and ensuring it was successful. With his retirement approaching, I am happy to announce that Captain Dustin Parra will be his successor. Following the application period, I had the opportunity to interview Captain Parra with Chief Freitag and Mayer Fire Chief Kriwer. While I hate to lose Captain Kelley, I look forward to working with Captain Parra.

February 22<sup>nd</sup> was a busy day as we also hosted a presentation for the families of the three firefighters who were in the academy. Prior to the graduation, we invited the families to watch the firefighters perform a drill where they attacked a vehicle fire. This Firefighter Academy was the first to use the prop that was built by the CARTA staff in partnership with Barrett Propane. Last year we received a quote of \$40,000 from a supplier for a similar prop. With the help of Barrett Propane, we built the vehicle fire prop for around \$4,500. We invited Dave Barrett and his staff who helped in the project to watch the demonstration as well. They were very pleased with the performance of the prop and it provided a successful conclusion to the project.

With the wildland fire season approaching, March/April will focus on preparations. Our quarterly training will focus on a coordinated attack on wildland fires with CAFMA and PFD crews. The Arizona Wildfire Academy, which is hosted annually at the Embry Riddle Aeronautical University, will also be held in March with many CAFMA employees attending. This is an excellent opportunity to attend courses that are usually difficult to find. CAFMA also plays a significant role in the organization and success of the Wildfire Academy.

We are continuing to work on a variety of other projects and courses for 2017. I attended the National Fire Academy six-day off campus course taught at CARTA on February 27<sup>th</sup> – March 4<sup>th</sup>. Several CAFMA training officers attended the course as well, and it provided an opportunity to network and a reminder on the important role the training division has in an organization. We have the opportunity to impact the culture and preparation of CAFMA, a responsibility that we take very seriously.

# EIRAL ARIZO

#### **DIVISION REPORTS**

## REPORTED TO THE CENTRAL ARIZONA FIRE AND MEDICAL AUTHORITY BOARD OF DIRECTORS

#### **Response Report**

#### By GIS | Records Management Specialist Freeman

| Land Area: 248 sq. miles Population | n: 86,865 | Fire Station | ns: 10 Staf | fed Stations    |       |
|-------------------------------------|-----------|--------------|-------------|-----------------|-------|
| Responses in District               |           | U            | Init Respon | ises            |       |
| TOTAL FIRE INCIDENTS                | 5         |              | In District | Total           |       |
| STRUCTURE FIRE                      | 0         | E50          | 98          | 100             |       |
| STRUCTURE FIRE; CONFINED            | 1         | E51          | 24          | 115             |       |
| MOBILE HOME/PORTABLE BLDG           | 0         | E53          | 165         | 166             |       |
| VEHICLE FIRE                        | 1         | E54          | 93          | 94              |       |
| BRUSH/GRASS/WILDLAND FIRE           | 2         | E57          | 32          | 35              |       |
| OTHER/TRASH FIRE                    | 0         | E58          | 114         | 115             |       |
| Fire is 0.63% of call volume        |           | E59          | 76          | 81              |       |
| TOTAL EMS                           | 563       | E61          | 87          | 87              |       |
| EMS is 70.82% of call volume        |           | E62          | 75          | 75              |       |
| OVERPRESSURE                        | 0         | E63          | 42          | 42              |       |
| HAZMAT                              | 6         | T50          | 3           | 3               |       |
| SERVICE                             | 125       | В3           | 15          | 17              |       |
| GOOD INTENT                         | 78        | В6           | 7           | 7               |       |
| FALSE ALARM/OTHER                   | 18        |              |             |                 |       |
| Other is 28.55% of call volume      |           | Cal          | l Volume at | PRCC            |       |
| TOTAL # OF CALLS                    | 795       |              | MONTH       | YTD             |       |
|                                     |           | PFD          | 583         | 1,300           |       |
| Residential Fire Loss               | \$0       | CAFMA        | 795         | 1,768           |       |
| Commercial Fire Loss                | \$0       | GCFD         | 16          | 25              |       |
| Vehicle Fire Loss                   | \$2,000   | OD           | 3           | 5               |       |
|                                     |           | WKFD         | 0           | 3               |       |
| Calls in Town of Chino Valley       | 62        |              |             |                 |       |
| Calls in Town of Prescott Valley    | 419       | <u>Top</u>   | 5 Call Typ  | es              |       |
| Calls in Town of Dewey-Humboldt     | 34        | 522          | EMS         |                 |       |
| Calls in rest of District           | 280       | 73           | Public Se   | rvice Assistand | ce    |
| Calls out of District               | 1         | 51           | Cancelled   | l en Route      |       |
|                                     |           | 40           | Assist Inv  | alid            |       |
| Average total # of calls per day    | 28.39     | 23           | Vehicle A   | ccident No Inju | ıries |
| Average fire calls per day          | 0.18      |              |             |                 |       |
| Average EMS calls per day           | 20.11     | Mov          | e Ups by    | Station _       |       |
| Average all other calls per day     | 8.11      |              | 50: 58      | 57: 2           |       |
|                                     |           |              | 51: 22      | 61: 2           |       |
| Aid Given to Prescott               | 92        |              | 53: 14      | 62: 1           |       |
| Aid Received from Prescott          | 51        |              | 54: 1       | 63: 8           |       |
| Mutual Aid Given                    | 1         |              | 58: 1       |                 |       |
| Mutual Aid Received                 | 0         |              | 59: 2       | TOTAL: 154      |       |



#### **DIVISION REPORTS**

# REPORTED TO THE CENTRAL ARIZONA FIRE AND MEDICAL AUTHORITY BOARD OF DIRECTORS

#### **Requests for Public Records**

| Date     | Requesto       | Requestor's Name |                      | e Incident   |             |         |             |
|----------|----------------|------------------|----------------------|--------------|-------------|---------|-------------|
| Received | First          | Last             | Record Type          | Number       | Disposition | Fee     | Completed   |
| 10/31/16 | Joy            | Collura          | PUBLIC RECORD        | NA           |             | Unknown | In Progress |
| 02/03/17 | Rachel Vogel   |                  | PUBLIC RECORD        | N/A          | IN PROGRESS |         |             |
|          | American Trans | sparency, requ   | est for employee cor | mpensation ( | CYFD 2016)  |         |             |
| 02/22/17 | Donor Network  | of Arizona       | EMS                  | 17-3063      | FAXED       | 0.00    | 02/27/17    |
| 02/27/17 | Christina      | Ross             | EMS                  | 17-1042      | PICKED UP   | 20.00   | 03/01/17    |
|          |                |                  |                      |              |             |         |             |

Income Statement

(Original Budget to Actual Comparison)
For the period of 2/1/2017 Through 2/28/2017

|   | Current Period Year To Date |              |        |               |       | nte             |                 |                  |         |
|---|-----------------------------|--------------|--------|---------------|-------|-----------------|-----------------|------------------|---------|
|   | Account                     | Actual       | Budget | Variance      | %     | Actual          | Budget          | Variance         | %       |
| Revenues                                | _                           |              |        |               |       |                 |                 |                  |         |
| CVFD Funding Requirement                | 10310000000                 | \$101,909.13 | \$0.00 | \$101,909.13  | 0.0%  | \$2,471,053.02  | \$3,850,599.00  | \$(1,379,545.98) | (35.8)% |
| CYFD Funding Requirement                | 10320000000                 | 384,430.29   | 0.00   | 384,430.29    | 0.0   | 9,191,118.67    | 14,449,633.00   | (5,258,514.33)   | (36.4)  |
| Fire Protection Contracts               | 10400100000                 | 1,940.19     | 0.00   | 1,940.19      | 0.0   | 105,747.82      | 124,000.00      | (18,252.18)      | (14.7)  |
| Walker VFD Maintenance                  | 10431500000                 | 0.00         | 0.00   | 0.00          | 0.0   | 7,815.38        | 8,000.00        | (184.62)         | (2.3)   |
| Mayer Maintenance                       | 10432500000                 | 3,896.38     | 0.00   | 3,896.38      | 0.0   | 18,881.90       | 5,000.00        | 13,881.90        | 277.6   |
| Clarkdale Maintenance                   | 10435200000                 | 0.00         | 0.00   | 0.00          | 0.0   | 0.00            | 3,000.00        | (3,000.00)       | (100.0) |
| Camp Verde Maintenance                  | 10436000000                 | 0.00         | 0.00   | 0.00          | 0.0   | 3,255.88        | 1,000.00        | 2,255.88         | 225.6   |
| Montezuma Rimrock Maintenance           | 10436500000                 | 0.00         | 0.00   | 0.00          | 0.0   | 0.00            | 1,000.00        | (1,000.00)       | (100.0) |
| US Forest Service Maintenance           | 10437500000                 | 1,147.50     | 0.00   | 1,147.50      | 0.0   | 1,894.76        | 1,000.00        | 894.76           | 89.5    |
| Rosenbauer/Central States Maintenance   | 10438500000                 | 0.00         | 0.00   | 0.00          | 0.0   | 5,188.04        | 3,000.00        | 2,188.04         | 72.9    |
| Crown King Maintenance                  | 10439500000                 | 0.00         | 0.00   | 0.00          | 0.0   | 0.00            | 500.00          | (500.00)         | (100.0) |
| Plan Review Fees                        | 10440000000                 | 550.00       | 0.00   | 550.00        | 0.0   | 7,498.48        | 4,500.00        | 2,998.48         | 66.6    |
| Care Home Inspection Fees               | 10441500000                 | 0.00         | 0.00   | 0.00          | 0.0   | 0.00            | 500.00          | (500.00)         | (100.0) |
| Special Events Fees                     | 10442000000                 | 0.00         | 0.00   | 0.00          | 0.0   | 700.00          | 17,500.00       | (16,800.00)      | (96.0)  |
| Prevention Permits                      | 10442500000                 | 0.00         | 0.00   | 0.00          | 0.0   | 100.00          | 200.00          | (100.00)         | (50.0)  |
| Inspection Fees                         | 10443000000                 | 0.00         | 0.00   | 0.00          | 0.0   | 0.00            | 1,000.00        | (1,000.00)       | (100.0) |
| Groom Creek Maintenance                 | 10460000000                 | 0.00         | 0.00   | 0.00          | 0.0   | 0.00            | 500.00          | (500.00)         | (100.0) |
| Williamson Valley Maintenance           | 10464000000                 | 0.00         | 0.00   | 0.00          | 0.0   | 0.00            | 750.00          | (750.00)         | (100.0) |
| Other Warranty Work                     | 10470000000                 | 0.00         | 0.00   | 0.00          | 0.0   | 5,390.89        | 1,000.00        | 4,390.89         | 439.1   |
| Cell Tower Lease Revenue                | 10477500000                 | 0.00         | 0.00   | 0.00          | 0.0   | 9,457.54        | 0.00            | 9,457.54         | 0.0     |
| State of AZ/Off-District Fires          | 10480000000                 | 0.00         | 0.00   | 0.00          | 0.0   | 514,549.26      | 50,000.00       | 464,549.26       | 929.1   |
| Interest Income-General Fund            | 10490000000                 | 1,959.15     | 0.00   | 1,959.15      | 0.0   | 8,240.87        | 21,000.00       | (12,759.13)      | (60.8)  |
| Misc. Revenues                          | 10510000000                 | 289.75       | 0.00   | 289.75        | 0.0   | 58,589.83       | 10,900.00       | 47,689.83        | 437.5   |
| PAWUIC/ Defensible Space Reimbursements | 10512531000                 | 0.00         | 0.00   | 0.00          | 0.0   | 5,489.15        | 24,000.00       | (18,510.85)      | (77.1)  |
| Tech Services Contracting Revenue       | 10514041000                 | 7,782.84     | 0.00   | 7,782.84      | 0.0   | 66,910.02       | 125,000.00      | (58,089.98)      | (46.5)  |
| Supplies for Outside Agency Work        | 10514141000                 | 0.00         | 0.00   | 0.00          | 0.0   | 79.43           | 10,000.00       | (9,920.57)       | (99.2)  |
| Rebates/Refunds                         | 10535000000                 | 0.00         | 0.00   | 0.00          | 0.0   | 2,803.20        | 0.00            | 2,803.20         | 0.0     |
| Donations                               | 10540000000                 | 0.00         | 0.00   | 0.00          | 0.0   | 1,509.75        | 500.00          | 1,009.75         | 202.0   |
| Babysitting Classes                     | 10560000000                 | 0.00         | 0.00   | 0.00          | 0.0   | 0.00            | 600.00          | (600.00)         | (100.0) |
| Warehouse Purchasing Group              | 10570000000                 | 28,286.87    | 0.00   | 28,286.87     | 0.0   | 200,307.72      | 50,000.00       | 150,307.72       | 300.6   |
| Station 64 and 61 Lease Revenue         | 10585500000                 | 47.82        | 0.00   | 47.82         | 0.0   | 51,665.34       | 31,200.00       | 20,465.34        | 65.6    |
| CARTA Classes                           | 10590000000                 | 1,350.00     | 0.00   | 1,350.00      | 0.0   | 2,905.00        | 15,000.00       | (12,095.00)      | (80.6)  |
| CPR/EMS classes                         | 10590500000                 | 755.00       | 0.00   | 755.00        | 0.0   | 7,650.00        | 24,000.00       | (16,350.00)      | (68.1)  |
| Net Revenues                            |                             | \$534,344.92 | \$0.00 | \$534,344.92  | 0.0 % | \$12,748,801.95 | \$18,834,882.00 | \$(6,086,080.05) | (32.3)% |
| Personnel Expenses                      |                             |              |        |               |       |                 |                 |                  |         |
| Salaries/Admin                          | 10610010000                 | \$62,811.94  | \$0.00 | \$(62,811.94) | 0.0%  | \$555,683.29    | \$808,867.00    | \$253,183.71     | 31.3%   |

Income Statement

(Original Budget to Actual Comparison)
For the period of 2/1/2017 Through 2/28/2017

|  | Current Period Year To Date |            |        |              |     | te           |              |              |        |
|--|-----------------------------|------------|--------|--------------|-----|--------------|--------------|--------------|--------|
|  | Account                     | Actual     | Budget | Variance     | %   | Actual       | Budget       | Variance     | %      |
| Salaries/Prevention                      | 10610020000                 | 21,872.98  | 0.00   | (21,872.98)  | 0.0 | 193,834.57   | 279,600.00   | 85,765.43    | 30.7   |
| Salaries/Operations                      | 10610030000                 | 521,378.13 | 0.00   | (521,378.13) | 0.0 | 4,808,483.40 | 6,977,333.00 | 2,168,849.60 | 31.1   |
| Salaries/Training                        | 10610035000                 | 13,787.88  | 0.00   | (13,787.88)  | 0.0 | 136,573.37   | 211,269.00   | 74,695.63    | 35.4   |
| Salaries/Communications                  | 10610041000                 | 22,742.40  | 0.00   | (22,742.40)  | 0.0 | 205,225.28   | 296,549.00   | 91,323.72    | 30.8   |
| Salaries/Facilities Maintenance          | 10610043000                 | 5,793.60   | 0.00   | (5,793.60)   | 0.0 | 52,000.00    | 75,386.00    | 23,386.00    | 31.0   |
| Salaries/Fleet Maint                     | 10610048000                 | 22,264.00  | 0.00   | (22,264.00)  | 0.0 | 219,231.04   | 323,869.00   | 104,637.96   | 32.3   |
| Salaries/Warehouse                       | 10610049000                 | 5,124.80   | 0.00   | (5,124.80)   | 0.0 | 45,249.60    | 76,371.00    | 31,121.40    | 40.8   |
| CEO/ Fire Chief                          | 10610110000                 | 11,301.16  | 0.00   | (11,301.16)  | 0.0 | 101,710.44   | 148,915.00   | 47,204.56    | 31.7   |
| Salaries/Reserve                         | 10610132000                 | 0.00       | 0.00   | 0.00         | 0.0 | 0.00         | 5,000.00     | 5,000.00     | 100.0  |
| Special Detail/Fire Pals                 | 10610320400                 | 962.50     | 0.00   | (962.50)     | 0.0 | 5,816.75     | 12,600.00    | 6,783.25     | 53.8   |
| Special Detail/ Babysitting Classes      | 10610320402                 | 0.00       | 0.00   | 0.00         | 0.0 | 0.00         | 250.00       | 250.00       | 100.0  |
| Special Detail/CRMD/Spec Ev Assign Pay   | 10610320403                 | 0.00       | 0.00   | 0.00         | 0.0 | 4,662.50     | 6,500.00     | 1,837.50     | 28.3   |
| Special Detail/ Fire Investigator Traine | 10610320404                 | 0.00       | 0.00   | 0.00         | 0.0 | 0.00         | 1,000.00     | 1,000.00     | 100.0  |
| Spec Det/Ops CPR Prgrm Int/Ext           | 10610330425                 | 200.00     | 0.00   | (200.00)     | 0.0 | 5,680.86     | 5,000.00     | (680.86)     | (13.6) |
| Telestaff Maintenance                    | 10610330426                 | 0.00       | 0.00   | 0.00         | 0.0 | 0.00         | 2,000.00     | 2,000.00     | 100.0  |
| Spec Det/Ops Emplyee HIth Immuniz Prgrm  | 10610330431                 | 0.00       | 0.00   | 0.00         | 0.0 | 300.00       | 1,400.00     | 1,100.00     | 78.6   |
| Spec Det/Ops CISD Program Shift Peers    | 10610330435                 | 0.00       | 0.00   | 0.00         | 0.0 | 62.50        | 500.00       | 437.50       | 87.5   |
| Spec Det/Ops/Tower Work                  | 10610330439                 | 0.00       | 0.00   | 0.00         | 0.0 | 0.00         | 6,500.00     | 6,500.00     | 100.0  |
| Spec Det/Ops Haz Mat Program             | 10610330440                 | 0.00       | 0.00   | 0.00         | 0.0 | 0.00         | 625.00       | 625.00       | 100.0  |
| Spec Det/Ops Hose Program                | 10610330441                 | 0.00       | 0.00   | 0.00         | 0.0 | 250.00       | 500.00       | 250.00       | 50.0   |
| Spec Det/Ops SCBA Program                | 10610330442                 | 170.75     | 0.00   | (170.75)     | 0.0 | 1,114.50     | 6,500.00     | 5,385.50     | 82.9   |
| Spec Det/Ops Recruit Academy             | 10610330447                 | 4,325.00   | 0.00   | (4,325.00)   | 0.0 | 12,812.50    | 8,700.00     | (4,112.50)   | (47.3) |
| Spec Det/Ops Promo Testing               | 10610330449                 | 0.00       | 0.00   | 0.00         | 0.0 | 6,055.93     | 8,250.00     | 2,194.07     | 26.6   |
| Spec Det/ Ops Misc.                      | 10610330452                 | 312.50     | 0.00   | (312.50)     | 0.0 | 4,143.75     | 8,000.00     | 3,856.25     | 48.2   |
| Spec Duty Training                       | 10610335476                 | 0.00       | 0.00   | 0.00         | 0.0 | 350.00       | 2,600.00     | 2,250.00     | 86.5   |
| Spec Det/Trng Instr CARTA                | 10610335479                 | 412.50     | 0.00   | (412.50)     | 0.0 | 3,794.42     | 5,000.00     | 1,205.58     | 24.1   |
| Spec Det/ In House EMS Training          | 10610335482                 | 4,262.50   | 0.00   | (4,262.50)   | 0.0 | 9,825.00     | 30,400.00    | 20,575.00    | 67.7   |
| Spec Det/Tower Rescue/Instructor         | 10610335483                 | 0.00       | 0.00   | 0.00         | 0.0 | 0.00         | 1,000.00     | 1,000.00     | 100.0  |
| Spec Det/ Warehouse                      | 10610349451                 | 637.50     | 0.00   | (637.50)     | 0.0 | 1,150.00     | 11,500.00    | 10,350.00    | 90.0   |
| Acting Pay - Prevention                  | 10610420000                 | 0.00       | 0.00   | 0.00         | 0.0 | 57.00        | 500.00       | 443.00       | 88.6   |
| Acting Pay - Ops                         | 10610430000                 | 2,628.00   | 0.00   | (2,628.00)   | 0.0 | 28,128.13    | 26,000.00    | (2,128.13)   | (8.2)  |
| Acting Pay - Fleet Maintenace            | 10610448000                 | 0.00       | 0.00   | 0.00         | 0.0 | 0.00         | 400.00       | 400.00       | 100.0  |
| Vacation/ Sick Leave Buy Back            | 10610530000                 | 0.00       | 0.00   | 0.00         | 0.0 | 21,522.59    | 300,000.00   | 278,477.41   | 92.8   |
| O.T. Salaries/Admin                      | 10611010000                 | 174.30     | 0.00   | (174.30)     | 0.0 | 8,278.90     | 6,500.00     | (1,778.90)   | (27.4) |
| O.T. Salaries/ Prevention                | 10611020000                 | 788.71     | 0.00   | (788.71)     | 0.0 | 5,174.01     | 15,000.00    | 9,825.99     | 65.5   |
| Recall O.T./Operations                   | 10611030000                 | 577.84     | 0.00   | (577.84)     | 0.0 | 20,920.65    | 45,000.00    | 24,079.35    | 53.5   |
| SWAT Response / Coverage                 | 10611030250                 | 197.64     | 0.00   | (197.64)     | 0.0 | 7.40         | 9,000.00     | 8,992.60     | 99.9   |
| O.T. Salaries/CARTA                      | 10611035000                 | 0.00       | 0.00   | 0.00         | 0.0 | 1,248.94     | 2,828.00     | 1,579.06     | 55.8   |

Income Statement

(Original Budget to Actual Comparison)
For the period of 2/1/2017 Through 2/28/2017

|  | Current Period |            |        |              | Year To Date |              |              |              |          |
|--|----------------|------------|--------|--------------|--------------|--------------|--------------|--------------|----------|
|  | Account        | Actual     | Budget | Variance     | %            | Actual       | Budget       | Variance     | %        |
| O.T. Salaries/Tech Sevices               | 10611041000    | 74.25      | 0.00   | (74.25)      | 0.0          | 31,582.54    | 15,000.00    | (16,582.54)  | (110.6)  |
| O.T. Salaries/Communications-YCSO        | 10611041561    | 0.00       | 0.00   | 0.00         | 0.0          | (1,367.18)   | 0.00         | 1,367.18     | 0.0      |
| O.T. Salaries/Facilities Maintenance     | 10611043000    | 0.00       | 0.00   | 0.00         | 0.0          | 217.26       | 3,240.00     | 3,022.74     | 93.3     |
| O.T. Salaries/ Fleet Maintenance         | 10611048000    | 426.39     | 0.00   | (426.39)     | 0.0          | 4,435.90     | 0.00         | (4,435.90)   | 0.0      |
| O.T. Salaries/Warehouse                  | 10611049000    | 1,093.02   | 0.00   | (1,093.02)   | 0.0          | 7,501.59     | 15,000.00    | 7,498.41     | 50.0     |
| FLSA Pay                                 | 10611130000    | 36,060.89  | 0.00   | (36,060.89)  | 0.0          | 333,424.20   | 521,650.00   | 188,225.80   | 36.1     |
| Shift OT Sal/Ops/Rte Shft Cov(AD,SL,FMLA | 10611230200    | 56,799.14  | 0.00   | (56,799.14)  | 0.0          | 430,117.54   | 371,000.00   | (59,117.54)  | (15.9)   |
| Off District Wildland Fires              | 10611431000    | 0.00       | 0.00   | 0.00         | 0.0          | 452,738.45   | 20,000.00    | (432,738.45) | (2163.7) |
| Training Captain OT                      | 10611535300    | 5,595.64   | 0.00   | (5,595.64)   | 0.0          | 22,295.50    | 29,200.00    | 6,904.50     | 23.6     |
| Trng Cov/Special Duty Pay                | 10611535304    | 0.00       | 0.00   | 0.00         | 0.0          | 919.76       | 4,950.00     | 4,030.24     | 81.4     |
| Trng Cov/EVOC Driver Training Inst Pay   | 10611535307    | 0.00       | 0.00   | 0.00         | 0.0          | 150.00       | 2,500.00     | 2,350.00     | 94.0     |
| Trng Cov/Swift Water Training Officers   | 10611535380    | 0.00       | 0.00   | 0.00         | 0.0          | 0.00         | 2,500.00     | 2,500.00     | 100.0    |
| Trng Cov/Engine Co Training Coverage     | 10611835326    | 0.00       | 0.00   | 0.00         | 0.0          | 305.24       | 12,600.00    | 12,294.76    | 97.6     |
| Trng Cov/OT Eng Co Trng Coverage         | 10611835330    | 0.00       | 0.00   | 0.00         | 0.0          | 56.85        | 26,500.00    | 26,443.15    | 99.8     |
| Trng Cov/ OT Special Ops Training        | 10611835336    | 0.00       | 0.00   | 0.00         | 0.0          | 82.74        | 3,000.00     | 2,917.26     | 97.2     |
| Trng Cov/Paramedic Upgrade Training      | 10611835337    | 4,055.71   | 0.00   | (4,055.71)   | 0.0          | 4,055.71     | 10,000.00    | 5,944.29     | 59.4     |
| Trng Cov/ OT TRT/ HAZ MAT Training       | 10611835338    | 0.00       | 0.00   | 0.00         | 0.0          | 0.00         | 12,000.00    | 12,000.00    | 100.0    |
| ASRS Retirement/Admin                    | 10612910000    | 5,018.61   | 0.00   | (5,018.61)   | 0.0          | 42,679.53    | 64,405.00    | 21,725.47    | 33.7     |
| ASRS Retirement/Prevention               | 10612920000    | 1,577.50   | 0.00   | (1,577.50)   | 0.0          | 13,314.87    | 20,602.00    | 7,287.13     | 35.4     |
| ASRS Retirement/Training                 | 10612935000    | 0.00       | 0.00   | 0.00         | 0.0          | 1,792.10     | 3,777.00     | 1,984.90     | 52.6     |
| ASRS Retirement/Tech Services            | 10612941000    | 2,619.35   | 0.00   | (2,619.35)   | 0.0          | 26,427.65    | 35,735.00    | 9,307.35     | 26.0     |
| ASRS Retirement/Facilities Maintenance   | 10612943000    | 665.12     | 0.00   | (665.12)     | 0.0          | 4,825.88     | 9,018.00     | 4,192.12     | 46.5     |
| ASRS Retirement/Fleet Maint              | 10612948000    | 1,096.56   | 0.00   | (1,096.56)   | 0.0          | 12,206.45    | 18,656.00    | 6,449.55     | 34.6     |
| ASRS Retirement/Warehouse                | 10612949000    | 713.81     | 0.00   | (713.81)     | 0.0          | 5,813.33     | 10,480.00    | 4,666.67     | 44.5     |
| PSPRS/Admin                              | 10613010000    | 2,690.87   | 0.00   | (2,690.87)   | 0.0          | 24,190.95    | 36,820.00    | 12,629.05    | 34.3     |
| PSPRS/Prevention                         | 10613020000    | 2,693.53   | 0.00   | (2,693.53)   | 0.0          | 24,236.93    | 36,089.00    | 11,852.07    | 32.8     |
| PSPRS Operations                         | 10613030000    | 182,528.35 | 0.00   | (182,528.35) | 0.0          | 1,725,119.60 | 2,438,281.00 | 713,161.40   | 29.2     |
| PSPRS/ CARTA                             | 10613035000    | 2,051.70   | 0.00   | (2,051.70)   | 0.0          | 18,284.23    | 27,577.00    | 9,292.77     | 33.7     |
| PSPRS/ Fleet Maint                       | 10613048000    | 2,201.65   | 0.00   | (2,201.65)   | 0.0          | 19,681.06    | 38,137.00    | 18,455.94    | 48.4     |
| 401A/Admin                               | 10613210000    | 1,078.34   | 0.00   | (1,078.34)   | 0.0          | 12,355.80    | 14,134.00    | 1,778.20     | 12.6     |
| 401A Retirement / Ops                    | 10613230000    | 9,226.61   | 0.00   | (9,226.61)   | 0.0          | 96,925.23    | 116,041.00   | 19,115.77    | 16.5     |
| 401A / Training                          | 10613235000    | 1,209.18   | 0.00   | (1,209.18)   | 0.0          | 11,239.13    | 24,328.00    | 13,088.87    | 53.8     |
| 401A/ Fire Chief                         | 10613310000    | 2,039.86   | 0.00   | (2,039.86)   | 0.0          | 18,358.74    | 26,879.00    | 8,520.26     | 31.7     |
| Reserve Pension                          | 10614032000    | 0.00       | 0.00   | 0.00         | 0.0          | 0.00         | 500.00       | 500.00       | 100.0    |
| Worker's Comp Insurance/Admin            | 10615010000    | 0.00       | 0.00   | 0.00         | 0.0          | 17,486.57    | 21,044.00    | 3,557.43     | 16.9     |
| Worker's Comp/Prevention                 | 10615020000    | 0.00       | 0.00   | 0.00         | 0.0          | 5,128.30     | 15,426.00    | 10,297.70    | 66.8     |
| Worker's Comp / Ops                      | 10615030000    | 0.00       | 0.00   | 0.00         | 0.0          | 333,455.08   | 397,812.00   | 64,356.92    | 16.2     |
| Worker's Comp/Reserves                   | 10615032000    | 0.00       | 0.00   | 0.00         | 0.0          | 0.00         | 1,223.00     | 1,223.00     | 100.0    |
|  |                |            |        |              |              |              |              |              |          |

Income Statement

(Original Budget to Actual Comparison)
For the period of 2/1/2017 Through 2/28/2017

|                                     |             | Current Period |        |             |     | Year To Date |            |            |        |  |
|-------------------------------------|-------------|----------------|--------|-------------|-----|--------------|------------|------------|--------|--|
|                                     | Account     | Actual         | Budget | Variance    | %   | Actual       | Budget     | Variance   | %      |  |
| Worker's Comp/Training              | 10615035000 | 0.00           | 0.00   | 0.00        | 0.0 | 8,075.96     | 10,469.00  | 2,393.04   | 22.9   |  |
| Worker's Comp/Comm                  | 10615041000 | 0.00           | 0.00   | 0.00        | 0.0 | 7,798.59     | 15,235.00  | 7,436.41   | 48.8   |  |
| Worker's Comp/Facilities            | 10615043000 | 0.00           | 0.00   | 0.00        | 0.0 | 1,717.52     | 3,845.00   | 2,127.48   | 55.3   |  |
| Worker's Comp/Maint                 | 10615048000 | 0.00           | 0.00   | 0.00        | 0.0 | 4,935.32     | 16,138.00  | 11,202.68  | 69.4   |  |
| Worker's Comp/Warehouse             | 10615049000 | 0.00           | 0.00   | 0.00        | 0.0 | 1,540.60     | 4,468.00   | 2,927.40   | 65.5   |  |
| Worker's Comp/Volunteers            | 10615110000 | 0.00           | 0.00   | 0.00        | 0.0 | 102.65       | 101.00     | (1.65)     | (1.6)  |  |
| Worker's Comp Wages Reimbursement   | 10616500000 | (4,688.56)     | 0.00   | 4,688.56    | 0.0 | (2,135.76)   | 0.00       | 2,135.76   | 0.0    |  |
| Unemployment Insurance/Admin        | 10617010000 | 144.57         | 0.00   | (144.57)    | 0.0 | 1,589.77     | 972.00     | (617.77)   | (63.6) |  |
| Unemployment/Prevention             | 10617020000 | 15.85          | 0.00   | (15.85)     | 0.0 | 390.57       | 374.00     | (16.57)    | (4.4)  |  |
| Unemployment Insurance/Ops          | 10617030000 | 314.04         | 0.00   | (314.04)    | 0.0 | 13,271.55    | 7,774.00   | (5,497.55) | (70.7) |  |
| Unemployment/Reserves               | 10617032000 | 0.00           | 0.00   | 0.00        | 0.0 | 0.00         | 827.00     | 827.00     | 100.0  |  |
| Unemployment / Training             | 10617035000 | 0.00           | 0.00   | 0.00        | 0.0 | 239.84       | 224.00     | (15.84)    | (7.1)  |  |
| Unemployment/Communications         | 10617041000 | 12.75          | 0.00   | (12.75)     | 0.0 | 389.84       | 299.00     | (90.84)    | (30.4) |  |
| Unemployment/Facilities             | 10617043000 | 0.00           | 0.00   | 0.00        | 0.0 | 97.33        | 75.00      | (22.33)    | (29.8) |  |
| Unemployment/Maint                  | 10617048000 | 4.43           | 0.00   | (4.43)      | 0.0 | 295.67       | 449.00     | 153.33     | 34.1   |  |
| Unemployment/Warehouse              | 10617049000 | 0.00           | 0.00   | 0.00        | 0.0 | 97.08        | 75.00      | (22.08)    | (29.4) |  |
| 401A-ASRS/Admin                     | 10618010000 | 3,069.58       | 0.00   | (3,069.58)  | 0.0 | 27,500.67    | 44,046.00  | 16,545.33  | 37.6   |  |
| 401A-ASRS/Prevention                | 10618020000 | 851.97         | 0.00   | (851.97)    | 0.0 | 7,608.77     | 10,516.00  | 2,907.23   | 27.6   |  |
| 401A-ASRS/Training                  | 10618035000 | 0.00           | 0.00   | 0.00        | 0.0 | 1,044.23     | 2,217.00   | 1,172.77   | 52.9   |  |
| 401A-ASRS/Communication             | 10618041000 | 1,414.64       | 0.00   | (1,414.64)  | 0.0 | 15,151.43    | 19,616.00  | 4,464.57   | 22.8   |  |
| 401A-ASRS/Facilities Maint          | 10618043000 | 0.00           | 0.00   | 0.00        | 0.0 | 0.00         | 4,875.00   | 4,875.00   | 100.0  |  |
| 401A-ASRS/ Maint                    | 10618048000 | 592.22         | 0.00   | (592.22)    | 0.0 | 6,592.42     | 10,217.00  | 3,624.58   | 35.5   |  |
| 401A-ASRS/ Warehouse                | 10618049000 | 385.51         | 0.00   | (385.51)    | 0.0 | 3,294.61     | 5,665.00   | 2,370.39   | 41.8   |  |
| Medicare / Admin                    | 10618110000 | 1,045.87       | 0.00   | (1,045.87)  | 0.0 | 9,756.65     | 13,982.00  | 4,225.35   | 30.2   |  |
| Medicare Exp/Prevention             | 10618120000 | 312.26         | 0.00   | (312.26)    | 0.0 | 2,767.38     | 4,574.00   | 1,806.62   | 39.5   |  |
| Medicare / OPS                      | 10618130000 | 8,920.98       | 0.00   | (8,920.98)  | 0.0 | 85,417.72    | 122,673.00 | 37,255.28  | 30.4   |  |
| Medicare Exp/CARTA                  | 10618135000 | 192.62         | 0.00   | (192.62)    | 0.0 | 2,135.18     | 3,104.00   | 968.82     | 31.2   |  |
| Medicare Exp/Communications         | 10618141000 | 307.10         | 0.00   | (307.10)    | 0.0 | 3,369.86     | 4,617.00   | 1,247.14   | 27.0   |  |
| Medicare Exp/Facilities Maintenance | 10618143000 | 84.00          | 0.00   | (84.00)     | 0.0 | 757.10       | 1,140.00   | 382.90     | 33.6   |  |
| Medicare Exp/Maint                  | 10618148000 | 317.08         | 0.00   | (317.08)    | 0.0 | 3,193.56     | 4,785.00   | 1,591.44   | 33.3   |  |
| Medicare Exp/Warehouse              | 10618149000 | 90.15          | 0.00   | (90.15)     | 0.0 | 770.51       | 1,325.00   | 554.49     | 41.8   |  |
| Post Employment Health Plan         | 10618530000 | 8,125.51       | 0.00   | (8,125.51)  | 0.0 | 77,353.54    | 90,942.00  | 13,588.46  | 14.9   |  |
| Medical Insurance./Admin            | 10619010000 | 2,436.04       | 0.00   | (2,436.04)  | 0.0 | 19,421.18    | 102,648.00 | 83,226.82  | 81.1   |  |
| Medical Insurance/Prevention        | 10619020000 | 684.00         | 0.00   | (684.00)    | 0.0 | 20,033.59    | 39,480.00  | 19,446.41  | 49.3   |  |
| Medical Insurance/OPS               | 10619030000 | 20,110.44      | 0.00   | (20,110.44) | 0.0 | 531,813.52   | 821,184.00 | 289,370.48 | 35.2   |  |
| Medical Insurance/Training          | 10619035000 | 412.62         | 0.00   | (412.62)    | 0.0 | 13,433.35    | 23,688.00  | 10,254.65  | 43.3   |  |
| Medical Insurance/Comm              | 10619041000 | 876.02         | 0.00   | (876.02)    | 0.0 | 20,155.66    | 31,584.00  | 11,428.34  | 36.2   |  |
| Medical Insurance/Facilities        | 10619043000 | 0.00           | 0.00   | 0.00        | 0.0 | 4,961.16     | 7,896.00   | 2,934.84   | 37.2   |  |
|                                     |             |                |        |             |     |              |            |            |        |  |

#### Income Statement

### (Original Budget to Actual Comparison) For the period of 2/1/2017 Through 2/28/2017

|  |               |                | Current Period |                         |       | Year To Date    |                 |                        |         |
|--|---------------|----------------|----------------|-------------------------|-------|-----------------|-----------------|------------------------|---------|
|  | Account       | Actual         | Budget         | Variance                | %     | Actual          | Budget          | Variance               | %       |
| Medical Insurance/Maint                  | 10619048000   | 825.24         | 0.00           | (825.24)                | 0.0   | 24,634.16       | 47,376.00       | 22,741.84              | 48.0    |
| Medical Insurance/Warehouse              | 10619049000   | 180.92         | 0.00           | (180.92)                | 0.0   | 5,025.44        | 7,896.00        | 2,870.56               | 36.4    |
| Medical Insurance Assistance/OPS         | 10619130000   | 7,315.10       | 0.00           | (7,315.10)              | 0.0   | 65,582.01       | 117,821.00      | 52,238.99              | 44.3    |
| Total Personnel Expenses                 |               | \$1,078,595.66 | \$0.00         | \$(1,078,595.66)        | 0.0 % | \$11,149,565.08 | \$15,738,508.00 | \$4,588,942.92         | 29.2 %  |
| iotal reisonnel Expenses                 |               | \$1,070,595.66 | φυ.υυ          | <b>\$(1,076,595.66)</b> | 0.0 % | \$11,149,565.06 | \$15,730,500.00 | \$4,500,542.5 <b>2</b> | 29.2 70 |
| Supply Expenses                          |               |                |                |                         |       |                 |                 |                        |         |
| Office Supplies / Admin                  | 10620010000   | \$(20.00)      | \$0.00         | \$20.00                 | 0.0%  | \$(100.00)      | \$500.00        | \$600.00               | 120.0%  |
| Office Supplies / Tech Services          | 10620041000   | 0.00           | 0.00           | 0.00                    | 0.0   | 155.85          | 500.00          | 344.15                 | 68.8    |
| Office Supplies                          | 10620049000   | 466.46         | 0.00           | (466.46)                | 0.0   | 3,422.16        | 12,500.00       | 9,077.84               | 72.6    |
| Computer Supplies & Software / Training  | 10620135000   | 0.00           | 0.00           | 0.00                    | 0.0   | 11,475.00       | 17,200.00       | 5,725.00               | 33.3    |
| Computer Supplies & Equipment / Communic | 10620141000   | 14,956.07      | 0.00           | (14,956.07)             | 0.0   | 105,375.27      | 160,769.00      | 55,393.73              | 34.5    |
| In House Dupl & Prtg                     | 10620510000   | 522.19         | 0.00           | (522.19)                | 0.0   | 5,526.62        | 17,500.00       | 11,973.38              | 68.4    |
| In-House Dupl & Prtg/ Prevention         | 10620520000   | 137.14         | 0.00           | (137.14)                | 0.0   | 2,172.42        | 2,300.00        | 127.58                 | 5.5     |
| In House Dupl & Prtg/ Warehouse          | 10620549000   | 1,758.68       | 0.00           | (1,758.68)              | 0.0   | 12,548.82       | 9,250.00        | (3,298.82)             | (35.7)  |
| District Fire Corps Program              | 10621010000   | 0.00           | 0.00           | 0.00                    | 0.0   | 40.00           | 500.00          | 460.00                 | 92.0    |
| District Mapping Program                 | 10621141000   | 0.00           | 0.00           | 0.00                    | 0.0   | 716.38          | 6,200.00        | 5,483.62               | 88.4    |
| Employee Health & Wellness Supplies      | 10621230000   | 0.00           | 0.00           | 0.00                    | 0.0   | 0.00            | 157.00          | 157.00                 | 100.0   |
| Medical Supplies                         | 10621530000   | 3,441.03       | 0.00           | (3,441.03)              | 0.0   | 46,523.99       | 84,500.00       | 37,976.01              | 44.9    |
| CPR Supplies & Books                     | 10621630000   | 3,054.40       | 0.00           | (3,054.40)              | 0.0   | 7,043.18        | 8,100.00        | 1,056.82               | 13.0    |
| Medical Equipment Replacement            | 10621730000   | 1,624.54       | 0.00           | (1,624.54)              | 0.0   | 11,427.58       | 11,000.00       | (427.58)               | (3.9)   |
| Fuel (Diesel & Gas)                      | 10622048000   | 2,436.07       | 0.00           | (2,436.07)              | 0.0   | 95,076.85       | 235,000.00      | 139,923.15             | 59.5    |
| Oil & Lubr. (Routine)                    | 10622148000   | 590.53         | 0.00           | (590.53)                | 0.0   | 5,385.68        | 16,000.00       | 10,614.32              | 66.3    |
| Uniforms/Admin                           | 10623010000   | 0.00           | 0.00           | 0.00                    | 0.0   | 10.12           | 0.00            | (10.12)                | 0.0     |
| Uniforms-Freitag, Scott                  | 10623010100   | 0.00           | 0.00           | 0.00                    | 0.0   | 296.89          | 450.00          | 153.11                 | 34.0    |
| Uniforms-Tharp, Dave                     | 10623010101   | 0.00           | 0.00           | 0.00                    | 0.0   | 0.00            | 450.00          | 450.00                 | 100.0   |
| Uniforms - Mowrer, Laura                 | 10623010102   | 0.00           | 0.00           | 0.00                    | 0.0   | 38.98           | 125.00          | 86.02                  | 68.8    |
| Uniforms - Frawley, Teresa               | 10623010103   | 0.00           | 0.00           | 0.00                    | 0.0   | 97.41           | 125.00          | 27.59                  | 22.1    |
| Uniforms - Butler, Karen                 | 10623010104   | 0.00           | 0.00           | 0.00                    | 0.0   | 0.00            | 125.00          | 125.00                 | 100.0   |
| Uniforms-Brookins, Patty                 | 10623010105   | 0.00           | 0.00           | 0.00                    | 0.0   | 0.00            | 125.00          | 125.00                 | 100.0   |
| Uniforms - DeJoria, Dana                 | 10623010106   | 0.00           | 0.00           | 0.00                    | 0.0   | 35.23           | 125.00          | 89.77                  | 71.8    |
| Uniforms - Spingola, Debbie              | 10623010107   | 0.00           | 0.00           | 0.00                    | 0.0   | 0.00            | 125.00          | 125.00                 | 100.0   |
| Uniforms - Dixon, Susanne                | 10623010109   | 0.00           | 0.00           | 0.00                    | 0.0   | 85.86           | 125.00          | 39.14                  | 31.3    |
| Uniforms - Skinner, Rhonda               | 10623010110   | 0.00           | 0.00           | 0.00                    | 0.0   | 73.19           | 125.00          | 51.81                  | 41.4    |
| Uniforms - Bliss, Scott                  | 10623010111   | (29.31)        | 0.00           | 29.31                   | 0.0   | 450.00          | 450.00          | 0.00                   | 0.0     |
| Uniforms - Viscardi, Karen               | 10623010112   | 0.00           | 0.00           | 0.00                    | 0.0   | 81.97           | 125.00          | 43.03                  | 34.4    |
| Uniforms - Carter, Jasmine               | 10623010113   | 0.00           | 0.00           | 0.00                    | 0.0   | 0.00            | 125.00          | 125.00                 | 100.0   |
| Uniforms - Burch, Kylee                  | 10623010114   | 0.00           | 0.00           | 0.00                    | 0.0   | 109.96          | 0.00            | (109.96)               | 0.0     |
| Uniforms - Mason, Belinda                | 10623010115   | 0.00           | 0.00           | 0.00                    | 0.0   | 74.21           | 0.00            | (74.21)                | 0.0     |
|  | . 30200 . 0 0 | 0.00           | 0.00           | 0.00                    | 0.0   |                 | 0.00            | (= 1)                  | 3.3     |

Income Statement

(Original Budget to Actual Comparison)
For the period of 2/1/2017 Through 2/28/2017

|                              | Current Period Year To Date |          |        |          |     |           |           |            |        |
|------------------------------|-----------------------------|----------|--------|----------|-----|-----------|-----------|------------|--------|
|                              | Account                     | Actual   | Budget | Variance | %   | Actual    | Budget    | Variance   | %      |
| Uniforms/Prevention          | 10623020000                 | 0.00     | 0.00   | 0.00     | 0.0 | 12.00     | 0.00      | (12.00)    | 0.0    |
| Uniforms-Chase, Rick         | 10623020100                 | 0.00     | 0.00   | 0.00     | 0.0 | 388.35    | 450.00    | 61.65      | 13.7   |
| Uniforms-Smith, Andie        | 10623020101                 | 0.00     | 0.00   | 0.00     | 0.0 | 320.84    | 450.00    | 129.16     | 28.7   |
| Uniforms-Ayars, Mandy        | 10623020103                 | 0.00     | 0.00   | 0.00     | 0.0 | 357.74    | 450.00    | 92.26      | 20.5   |
| Uniforms - Dowdy, Chuck      | 10623020106                 | 0.00     | 0.00   | 0.00     | 0.0 | 426.44    | 450.00    | 23.56      | 5.2    |
| Uniforms/Operations          | 10623030000                 | 36.06    | 0.00   | (36.06)  | 0.0 | 24,318.05 | 14,780.00 | (9,538.05) | (64.5) |
| Uniforms-Polacek, Jeff       | 10623030100                 | 0.00     | 0.00   | 0.00     | 0.0 | 37.90     | 450.00    | 412.10     | 91.6   |
| Uniforms-Davis, Brad         | 10623030102                 | 0.00     | 0.00   | 0.00     | 0.0 | 371.86    | 450.00    | 78.14      | 17.4   |
| Uniforms-Carothers, Cougan   | 10623030103                 | 0.00     | 0.00   | 0.00     | 0.0 | 272.89    | 450.00    | 177.11     | 39.4   |
| Uniforms-Abel, Todd          | 10623030104                 | 0.00     | 0.00   | 0.00     | 0.0 | 238.32    | 450.00    | 211.68     | 47.0   |
| Uniforms-Burch, Brian        | 10623030105                 | 0.00     | 0.00   | 0.00     | 0.0 | 314.27    | 450.00    | 135.73     | 30.2   |
| Uniforms-Cole, Brian         | 10623030106                 | 0.00     | 0.00   | 0.00     | 0.0 | 364.67    | 450.00    | 85.33      | 19.0   |
| Uniforms-Duplessis, Rob      | 10623030107                 | (16.68)  | 0.00   | 16.68    | 0.0 | 450.00    | 450.00    | 0.00       | 0.0    |
| Uniforms-Fields, Brody       | 10623030108                 | 0.00     | 0.00   | 0.00     | 0.0 | 301.30    | 450.00    | 148.70     | 33.0   |
| Uniforms-Lys, Damian         | 10623030110                 | 0.00     | 0.00   | 0.00     | 0.0 | 387.84    | 450.00    | 62.16      | 13.8   |
| Uniforms-Mauldin, Mark       | 10623030111                 | (102.67) | 0.00   | 102.67   | 0.0 | 450.00    | 450.00    | 0.00       | 0.0    |
| Uniforms-McConnell, Dave     | 10623030112                 | 0.00     | 0.00   | 0.00     | 0.0 | 433.36    | 450.00    | 16.64      | 3.7    |
| Uniforms-McKinnon, Alex      | 10623030113                 | 0.00     | 0.00   | 0.00     | 0.0 | 10.00     | 450.00    | 440.00     | 97.8   |
| Uniforms-Niemynsi, Doug      | 10623030115                 | 0.00     | 0.00   | 0.00     | 0.0 | 207.96    | 450.00    | 242.04     | 53.8   |
| Uniforms-Olson, Rick         | 10623030116                 | 0.00     | 0.00   | 0.00     | 0.0 | 0.00      | 450.00    | 450.00     | 100.0  |
| Uniforms-Pederson, Zach      | 10623030117                 | 0.00     | 0.00   | 0.00     | 0.0 | 261.57    | 450.00    | 188.43     | 41.9   |
| Uniforms-Prange, Ross        | 10623030118                 | 0.00     | 0.00   | 0.00     | 0.0 | 210.66    | 450.00    | 239.34     | 53.2   |
| Uniforms-Smith, Travis       | 10623030119                 | 0.00     | 0.00   | 0.00     | 0.0 | 273.38    | 450.00    | 176.62     | 39.2   |
| Uniforms-Stooks, Craig       | 10623030120                 | 0.00     | 0.00   | 0.00     | 0.0 | 151.78    | 450.00    | 298.22     | 66.3   |
| Uniforms-Valadez, Arrmando   | 10623030121                 | 0.00     | 0.00   | 0.00     | 0.0 | 383.06    | 450.00    | 66.94      | 14.9   |
| Uniforms-Baker, Mark         | 10623030123                 | 0.00     | 0.00   | 0.00     | 0.0 | 309.96    | 450.00    | 140.04     | 31.1   |
| Uniforms-Beaudette, Lee      | 10623030124                 | 0.00     | 0.00   | 0.00     | 0.0 | 0.00      | 450.00    | 450.00     | 100.0  |
| Uniforms-Brown, Dennis       | 10623030125                 | 0.00     | 0.00   | 0.00     | 0.0 | 439.50    | 450.00    | 10.50      | 2.3    |
| Uniforms-Bushman, James      | 10623030126                 | 0.00     | 0.00   | 0.00     | 0.0 | 323.18    | 450.00    | 126.82     | 28.2   |
| Uniforms-Curry, Robert       | 10623030127                 | (30.28)  | 0.00   | 30.28    | 0.0 | 450.00    | 450.00    | 0.00       | 0.0    |
| Uniforms-Dale, Jack          | 10623030128                 | 0.00     | 0.00   | 0.00     | 0.0 | 163.46    | 450.00    | 286.54     | 63.7   |
| Uniforms-Edwards, David      | 10623030129                 | 0.00     | 0.00   | 0.00     | 0.0 | 0.00      | 450.00    | 450.00     | 100.0  |
| Uniforms-Fields, Zach        | 10623030130                 | 0.00     | 0.00   | 0.00     | 0.0 | 271.35    | 450.00    | 178.65     | 39.7   |
| Uniforms-Fournier, Nick      | 10623030131                 | 0.00     | 0.00   | 0.00     | 0.0 | 139.12    | 450.00    | 310.88     | 69.1   |
| Uniforms-Hlavack, Evan       | 10623030132                 | 0.00     | 0.00   | 0.00     | 0.0 | 200.36    | 450.00    | 249.64     | 55.5   |
| Uniforms-Huddleston, Michael | 10623030133                 | 0.00     | 0.00   | 0.00     | 0.0 | 257.66    | 450.00    | 192.34     | 42.7   |
| Uniforms-Horstman, Stephen   | 10623030134                 | 0.00     | 0.00   | 0.00     | 0.0 | 225.84    | 450.00    | 224.16     | 49.8   |
| Uniforms-King, Jeremiah      | 10623030135                 | 0.00     | 0.00   | 0.00     | 0.0 | 384.90    | 450.00    | 65.10      | 14.5   |

Income Statement

(Original Budget to Actual Comparison)
For the period of 2/1/2017 Through 2/28/2017

|                           | Current Period |         |        | Year To Date |     |        |        |          |       |
|---------------------------|----------------|---------|--------|--------------|-----|--------|--------|----------|-------|
|                           | Account        | Actual  | Budget | Variance     | %   | Actual | Budget | Variance | %     |
| Uniforms-Kuykendall, Jeff | 10623030136    | 0.00    | 0.00   | 0.00         | 0.0 | 304.13 | 450.00 | 145.87   | 32.4  |
| Uniforms-Litchfield, Ron  | 10623030137    | (39.60) | 0.00   | 39.60        | 0.0 | 450.00 | 450.00 | 0.00     | 0.0   |
| Uniforms-McFadden, Mike   | 10623030138    | 0.00    | 0.00   | 0.00         | 0.0 | 245.83 | 450.00 | 204.17   | 45.4  |
| Uniforms-Nolan, Jason     | 10623030139    | 0.00    | 0.00   | 0.00         | 0.0 | 407.84 | 450.00 | 42.16    | 9.4   |
| Uniforms-Parra, Dustin    | 10623030140    | (45.68) | 0.00   | 45.68        | 0.0 | 450.00 | 450.00 | 0.00     | 0.0   |
| Uniforms-Pruitt, Rob      | 10623030142    | 0.00    | 0.00   | 0.00         | 0.0 | 279.30 | 450.00 | 170.70   | 37.9  |
| Uniforms-Seets, JW        | 10623030143    | 0.00    | 0.00   | 0.00         | 0.0 | 377.26 | 450.00 | 72.74    | 16.2  |
| Uniforms-Tucker, Mike     | 10623030144    | 0.00    | 0.00   | 0.00         | 0.0 | 192.39 | 450.00 | 257.61   | 57.2  |
| Uniforms-Aspa, Ryan       | 10623030145    | 0.00    | 0.00   | 0.00         | 0.0 | 283.33 | 450.00 | 166.67   | 37.0  |
| Uniforms-Barmum, Josh     | 10623030146    | 0.00    | 0.00   | 0.00         | 0.0 | 371.12 | 450.00 | 78.88    | 17.5  |
| Uniforms-Beard, Jared     | 10623030147    | 0.00    | 0.00   | 0.00         | 0.0 | 177.52 | 450.00 | 272.48   | 60.6  |
| Uniforms-Blum, Rodney     | 10623030148    | 0.00    | 0.00   | 0.00         | 0.0 | 167.46 | 450.00 | 282.54   | 62.8  |
| Uniforms-Corbiere, Aaron  | 10623030149    | 0.00    | 0.00   | 0.00         | 0.0 | 380.43 | 450.00 | 69.57    | 15.5  |
| Uniforms-Cruz, Steve      | 10623030150    | 0.00    | 0.00   | 0.00         | 0.0 | 311.04 | 450.00 | 138.96   | 30.9  |
| Uniforms-Cunningham, Cody | 10623030151    | 0.00    | 0.00   | 0.00         | 0.0 | 352.63 | 450.00 | 97.37    | 21.6  |
| Uniforms-Dibble, Gordon   | 10623030152    | 0.00    | 0.00   | 0.00         | 0.0 | 390.81 | 450.00 | 59.19    | 13.2  |
| Uniforms-Eckle, Kellan    | 10623030153    | 0.00    | 0.00   | 0.00         | 0.0 | 303.04 | 450.00 | 146.96   | 32.7  |
| Uniforms-Ferris, Ryan     | 10623030154    | 0.00    | 0.00   | 0.00         | 0.0 | 292.50 | 450.00 | 157.50   | 35.0  |
| Uniforms-Kirk, Jason      | 10623030155    | 0.00    | 0.00   | 0.00         | 0.0 | 305.50 | 450.00 | 144.50   | 32.1  |
| Uniforms-Kontz, Mike      | 10623030156    | 0.00    | 0.00   | 0.00         | 0.0 | 263.80 | 450.00 | 186.20   | 41.4  |
| Uniforms-Loperman, Keith  | 10623030157    | 0.00    | 0.00   | 0.00         | 0.0 | 260.63 | 450.00 | 189.37   | 42.1  |
| Uniforms-Mazon, Josh      | 10623030158    | 0.00    | 0.00   | 0.00         | 0.0 | 0.00   | 450.00 | 450.00   | 100.0 |
| Uniforms-Mazzella, Marc   | 10623030159    | 0.00    | 0.00   | 0.00         | 0.0 | 330.69 | 450.00 | 119.31   | 26.5  |
| Uniforms-McFadden, Matt   | 10623030160    | 0.00    | 0.00   | 0.00         | 0.0 | 197.76 | 450.00 | 252.24   | 56.1  |
| Uniforms-Croft, Adam      | 10623030161    | 0.00    | 0.00   | 0.00         | 0.0 | 254.77 | 450.00 | 195.23   | 43.4  |
| Uniforms-Pacheco, Michael | 10623030163    | 0.00    | 0.00   | 0.00         | 0.0 | 368.68 | 450.00 | 81.32    | 18.1  |
| Uniforms-Parra, Payton    | 10623030164    | 0.00    | 0.00   | 0.00         | 0.0 | 296.23 | 450.00 | 153.77   | 34.2  |
| Uniforms-Pena, Chris      | 10623030165    | 0.00    | 0.00   | 0.00         | 0.0 | 371.02 | 450.00 | 78.98    | 17.6  |
| Uniforms-Poliakon, Brett  | 10623030166    | 0.00    | 0.00   | 0.00         | 0.0 | 297.09 | 450.00 | 152.91   | 34.0  |
| Uniforms-Postula, Justin  | 10623030167    | 0.00    | 0.00   | 0.00         | 0.0 | 212.96 | 450.00 | 237.04   | 52.7  |
| Uniforms-Postula, Karl    | 10623030168    | 0.00    | 0.00   | 0.00         | 0.0 | 338.23 | 450.00 | 111.77   | 24.8  |
| Uniforms-Reyes, Adam      | 10623030169    | 0.00    | 0.00   | 0.00         | 0.0 | 267.35 | 450.00 | 182.65   | 40.6  |
| Uniforms-Russell, Dillion | 10623030170    | 0.00    | 0.00   | 0.00         | 0.0 | 300.49 | 450.00 | 149.51   | 33.2  |
| Uniforms-Ryan, Keith      | 10623030171    | 0.00    | 0.00   | 0.00         | 0.0 | 0.00   | 450.00 | 450.00   | 100.0 |
| Uniforms-Sheldon, Wes     | 10623030172    | 0.00    | 0.00   | 0.00         | 0.0 | 128.68 | 450.00 | 321.32   | 71.4  |
| Uniforms-Sims, Mike       | 10623030173    | 0.00    | 0.00   | 0.00         | 0.0 | 350.77 | 450.00 | 99.23    | 22.1  |
| Uniforms-Wittenberg, Dave | 10623030174    | 0.00    | 0.00   | 0.00         | 0.0 | 301.89 | 450.00 | 148.11   | 32.9  |
| Uniforms-Jones, Shaun     | 10623030175    | 0.00    | 0.00   | 0.00         | 0.0 | 286.72 | 450.00 | 163.28   | 36.3  |

Income Statement

(Original Budget to Actual Comparison)
For the period of 2/1/2017 Through 2/28/2017

|                                | Current Period |         |        | Year To Date |     |        |        |          |        |
|--------------------------------|----------------|---------|--------|--------------|-----|--------|--------|----------|--------|
|                                | Account        | Actual  | Budget | Variance     | %   | Actual | Budget | Variance | %      |
| Uniforms-Ducote-Perkins, Shane | 10623030176    | 0.00    | 0.00   | 0.00         | 0.0 | 316.10 | 450.00 | 133.90   | 29.8   |
| Uniforms-Wagner, Adam          | 10623030177    | 0.00    | 0.00   | 0.00         | 0.0 | 310.19 | 450.00 | 139.81   | 31.1   |
| Uniforms-Butler, Jason         | 10623030179    | 0.00    | 0.00   | 0.00         | 0.0 | 332.94 | 450.00 | 117.06   | 26.0   |
| Uniforms-Turner, Kenny         | 10623030181    | 0.00    | 0.00   | 0.00         | 0.0 | 276.04 | 450.00 | 173.96   | 38.7   |
| Uniforms-Trask, Ryan           | 10623030182    | 0.00    | 0.00   | 0.00         | 0.0 | 230.21 | 450.00 | 219.79   | 48.8   |
| Uniforms-Runo, Kyle            | 10623030183    | 0.00    | 0.00   | 0.00         | 0.0 | 386.02 | 450.00 | 63.98    | 14.2   |
| Uniforms-Brunk, Jake           | 10623030184    | 0.00    | 0.00   | 0.00         | 0.0 | 349.78 | 450.00 | 100.22   | 22.3   |
| Uniforms-Mayhall, Matt         | 10623030186    | 0.00    | 0.00   | 0.00         | 0.0 | 260.21 | 450.00 | 189.79   | 42.2   |
| Uniforms-Cox, Phillip          | 10623030187    | 0.00    | 0.00   | 0.00         | 0.0 | 383.97 | 450.00 | 66.03    | 14.7   |
| Uniforms- Apolinar, Jon        | 10623030188    | 0.00    | 0.00   | 0.00         | 0.0 | 238.83 | 450.00 | 211.17   | 46.9   |
| Uniforms-Buchanan, Ben         | 10623030189    | 0.00    | 0.00   | 0.00         | 0.0 | 441.34 | 450.00 | 8.66     | 1.9    |
| Uniforms-Bulter, Scott         | 10623030190    | 0.00    | 0.00   | 0.00         | 0.0 | 448.20 | 450.00 | 1.80     | 0.4    |
| Uniforms-Buntin, Darrell       | 10623030191    | 0.00    | 0.00   | 0.00         | 0.0 | 278.56 | 450.00 | 171.44   | 38.1   |
| Uniforms-Copenhaver, Doug      | 10623030192    | 0.00    | 0.00   | 0.00         | 0.0 | 246.92 | 450.00 | 203.08   | 45.1   |
| Uniforms-Dalton, Bryan         | 10623030193    | 0.00    | 0.00   | 0.00         | 0.0 | 397.59 | 450.00 | 52.41    | 11.6   |
| Uniforms-Davidson, Glenn       | 10623030194    | 0.00    | 0.00   | 0.00         | 0.0 | 61.53  | 450.00 | 388.47   | 86.3   |
| Uniforms-Douglas, Ren          | 10623030195    | 0.00    | 0.00   | 0.00         | 0.0 | 402.39 | 450.00 | 47.61    | 10.6   |
| Uniforms-Gallman, Timothy      | 10623030196    | 0.00    | 0.00   | 0.00         | 0.0 | 261.81 | 450.00 | 188.19   | 41.8   |
| Uniforms-Ginn, Eric            | 10623030197    | 0.00    | 0.00   | 0.00         | 0.0 | 507.60 | 450.00 | (57.60)  | (12.8) |
| Uniforms-Gnagey, Dan           | 10623030198    | 0.00    | 0.00   | 0.00         | 0.0 | 352.31 | 450.00 | 97.69    | 21.7   |
| Uniforms-Green, Nathan         | 10623030199    | 0.00    | 0.00   | 0.00         | 0.0 | 411.91 | 450.00 | 38.09    | 8.5    |
| Uniforms-Guzzo, Nick           | 10623030200    | 0.00    | 0.00   | 0.00         | 0.0 | 296.30 | 450.00 | 153.70   | 34.2   |
| Uniforms-Ingrao, Jory          | 10623030201    | 0.00    | 0.00   | 0.00         | 0.0 | 210.87 | 450.00 | 239.13   | 53.1   |
| Uniforms-Jacobson, Terry       | 10623030202    | 0.00    | 0.00   | 0.00         | 0.0 | 265.16 | 450.00 | 184.84   | 41.1   |
| Uniforms-Johnson, David        | 10623030203    | (34.63) | 0.00   | 34.63        | 0.0 | 450.00 | 450.00 | 0.00     | 0.0    |
| Uniforms-Lynch, Peter          | 10623030204    | 0.00    | 0.00   | 0.00         | 0.0 | 360.80 | 450.00 | 89.20    | 19.8   |
| Uniforms-Merrill, Eric         | 10623030205    | 0.00    | 0.00   | 0.00         | 0.0 | 436.16 | 450.00 | 13.84    | 3.1    |
| Uniforms-Muniz, Tom Jr.        | 10623030206    | 0.00    | 0.00   | 0.00         | 0.0 | 420.98 | 450.00 | 29.02    | 6.4    |
| Uniforms-Nelson, Mike          | 10623030207    | 0.00    | 0.00   | 0.00         | 0.0 | 186.31 | 450.00 | 263.69   | 58.6   |
| Uniforms-Ramirez, Sam          | 10623030208    | 0.00    | 0.00   | 0.00         | 0.0 | 161.41 | 450.00 | 288.59   | 64.1   |
| Uniforms-Rendl, Bob            | 10623030209    | 0.00    | 0.00   | 0.00         | 0.0 | 247.93 | 450.00 | 202.07   | 44.9   |
| Uniforms-Roberts, Jerry        | 10623030210    | 0.00    | 0.00   | 0.00         | 0.0 | 403.71 | 450.00 | 46.29    | 10.3   |
| Uniforms-Roche, Ben            | 10623030211    | 0.00    | 0.00   | 0.00         | 0.0 | 0.00   | 450.00 | 450.00   | 100.0  |
| Uniforms-Rose, Cody            | 10623030212    | 0.00    | 0.00   | 0.00         | 0.0 | 442.92 | 450.00 | 7.08     | 1.6    |
| Uniforms-Schuster, Alan        | 10623030213    | 0.00    | 0.00   | 0.00         | 0.0 | 291.49 | 450.00 | 158.51   | 35.2   |
| Uniforms-Snyder, Tim           | 10623030214    | 0.00    | 0.00   | 0.00         | 0.0 | 0.00   | 450.00 | 450.00   | 100.0  |
| Uniforms-Stewart, Jeff         | 10623030215    | 0.00    | 0.00   | 0.00         | 0.0 | 324.50 | 450.00 | 125.50   | 27.9   |
| Uniforms-Tarver, Shawn         | 10623030216    | 0.00    | 0.00   | 0.00         | 0.0 | 489.41 | 450.00 | (39.41)  | (8.8)  |

Income Statement

(Original Budget to Actual Comparison)
For the period of 2/1/2017 Through 2/28/2017

|  | Current Period |           |        |             |     | Year To Date |            |              |         |
|--|----------------|-----------|--------|-------------|-----|--------------|------------|--------------|---------|
|  | Account        | Actual    | Budget | Variance    | %   | Actual       | Budget     | Variance     | %       |
| Uniforms- Zazueta, Rob                 | 10623030217    | 0.00      | 0.00   | 0.00        | 0.0 | 371.25       | 450.00     | 78.75        | 17.5    |
| Uniforms-McCarty Dan                   | 10623030218    | 0.00      | 0.00   | 0.00        | 0.0 | 280.02       | 450.00     | 169.98       | 37.8    |
| Unforms-Rafters, Cody                  | 10623030221    | 0.00      | 0.00   | 0.00        | 0.0 | 44.99        | 0.00       | (44.99)      | 0.0     |
| Uniforms-Weiland, Kayleen              | 10623030222    | 0.00      | 0.00   | 0.00        | 0.0 | 95.35        | 0.00       | (95.35)      | 0.0     |
| Uniforms/Operations - Honor Guard      | 10623030540    | 0.00      | 0.00   | 0.00        | 0.0 | 2,899.78     | 4,000.00   | 1,100.22     | 27.5    |
| Uniforms / Reserves                    | 10623032000    | 0.00      | 0.00   | 0.00        | 0.0 | 0.00         | 2,000.00   | 2,000.00     | 100.0   |
| Uniforms-Trujillo, Erik                | 10623032118    | 0.00      | 0.00   | 0.00        | 0.0 | 135.12       | 0.00       | (135.12)     | 0.0     |
| Uniforms - Training                    | 10623035000    | 0.00      | 0.00   | 0.00        | 0.0 | 1,080.18     | 750.00     | (330.18)     | (44.0)  |
| Uniforms-Kelley, Joe                   | 10623035101    | 0.00      | 0.00   | 0.00        | 0.0 | 336.68       | 450.00     | 113.32       | 25.2    |
| Uniforms - Feddema, John               | 10623035103    | 0.00      | 0.00   | 0.00        | 0.0 | 318.52       | 450.00     | 131.48       | 29.2    |
| Uniforms - Rocha, Edgar                | 10623035104    | 0.00      | 0.00   | 0.00        | 0.0 | 408.10       | 450.00     | 41.90        | 9.3     |
| Uniforms-Ogden, James                  | 10623041100    | 0.00      | 0.00   | 0.00        | 0.0 | 143.98       | 0.00       | (143.98)     | 0.0     |
| Uniforms-Frazier, Tony                 | 10623041101    | 0.00      | 0.00   | 0.00        | 0.0 | 392.70       | 0.00       | (392.70)     | 0.0     |
| Uniforms-Legge, David                  | 10623041102    | 0.00      | 0.00   | 0.00        | 0.0 | 369.84       | 0.00       | (369.84)     | 0.0     |
| Uniforms-Freeman, Michael              | 10623041103    | 0.00      | 0.00   | 0.00        | 0.0 | 250.37       | 0.00       | (250.37)     | 0.0     |
| Uniforms-Muniz, Tom                    | 10623043100    | 0.00      | 0.00   | 0.00        | 0.0 | 347.92       | 450.00     | 102.08       | 22.7    |
| Uniforms-Scaife, Domenic               | 10623048100    | 0.00      | 0.00   | 0.00        | 0.0 | 244.10       | 450.00     | 205.90       | 45.8    |
| Uniforms-Reyes, Charlie                | 10623048101    | 0.00      | 0.00   | 0.00        | 0.0 | 345.82       | 450.00     | 104.18       | 23.2    |
| Uniforms-Beck, David                   | 10623048102    | 0.00      | 0.00   | 0.00        | 0.0 | 46.05        | 450.00     | 403.95       | 89.8    |
| Uniforms-Kohler, Travis                | 10623048105    | 0.00      | 0.00   | 0.00        | 0.0 | 407.33       | 450.00     | 42.67        | 9.5     |
| Uniforms-Hatcher, Perry                | 10623048106    | 0.00      | 0.00   | 0.00        | 0.0 | 321.15       | 450.00     | 128.85       | 28.6    |
| Uniforms - Trujillo, Erik              | 10623049101    | 0.00      | 0.00   | 0.00        | 0.0 | 10.83        | 450.00     | 439.17       | 97.6    |
| Protective Clothing                    | 10623130000    | 754.37    | 0.00   | (754.37)    | 0.0 | 61,462.83    | 115,210.00 | 53,747.17    | 46.7    |
| Library Reference Materials / Admin    | 10624010000    | 0.00      | 0.00   | 0.00        | 0.0 | 0.00         | 2,949.00   | 2,949.00     | 100.0   |
| Operations Supplies/Routine            | 10624030000    | 321.04    | 0.00   | (321.04)    | 0.0 | 830.51       | 3,050.00   | 2,219.49     | 72.8    |
| Library Reference Materials/Tr Ctr     | 10624035000    | 0.00      | 0.00   | 0.00        | 0.0 | 399.80       | 6,450.00   | 6,050.20     | 93.8    |
| Communications Supplies / Routine      | 10624041000    | 0.00      | 0.00   | 0.00        | 0.0 | 137.91       | 1,000.00   | 862.09       | 86.2    |
| Facilities Maint Supplies/Routine      | 10624043000    | 0.00      | 0.00   | 0.00        | 0.0 | 60.57        | 530.00     | 469.43       | 88.6    |
| Supplies/Prevention                    | 10624220000    | 793.72    | 0.00   | (793.72)    | 0.0 | 882.73       | 1,840.00   | 957.27       | 52.0    |
| Supplies / Fleet Maintenance           | 10624248000    | 102.38    | 0.00   | (102.38)    | 0.0 | 3,141.40     | 7,400.00   | 4,258.60     | 57.5    |
| Supplies / Warehouse                   | 10624249000    | 585.29    | 0.00   | (585.29)    | 0.0 | 585.29       | 6,000.00   | 5,414.71     | 90.2    |
| Library Reference Materials/Prevention | 10624320000    | 1,345.50  | 0.00   | (1,345.50)  | 0.0 | 2,030.06     | 1,910.00   | (120.06)     | (6.3)   |
| Pub Ed/School Ed/Prevention            | 10624520000    | 0.00      | 0.00   | 0.00        | 0.0 | 9,286.40     | 12,015.00  | 2,728.60     | 22.7    |
| Public Education/EMS                   | 10624530000    | 0.00      | 0.00   | 0.00        | 0.0 | 0.00         | 2,500.00   | 2,500.00     | 100.0   |
| Supplies-Warehouse Purchasing Group    | 10624549000    | 15,942.95 | 0.00   | (15,942.95) | 0.0 | 185,129.01   | 50,000.00  | (135,129.01) | (270.3) |
| Urban Interface/Brush Removal          | 10624920000    | 0.00      | 0.00   | 0.00        | 0.0 | 450.00       | 0.00       | (450.00)     | 0.0     |
| Chipper Grant                          | 10624920010    | 450.00    | 0.00   | (450.00)    | 0.0 | 9,514.15     | 30,000.00  | 20,485.85    | 68.3    |
| Vehicle Maint (Routine)                | 10625048000    | 10,475.27 | 0.00   | (10,475.27) | 0.0 | 50,478.99    | 100,000.00 | 49,521.01    | 49.5    |
|  |                |           |        |             |     |              |            |              |         |

Income Statement

(Original Budget to Actual Comparison)
For the period of 2/1/2017 Through 2/28/2017

|   | Current Period |          |        |            | Year To Date |            |           |            |        |
|---|----------------|----------|--------|------------|--------------|------------|-----------|------------|--------|
|   | Account        | Actual   | Budget | Variance   | %            | Actual     | Budget    | Variance   | %      |
| Vehicle Maint (Special Prjcts)          | 10625148000    | 78.70    | 0.00   | (78.70)    | 0.0          | 3,038.27   | 6,500.00  | 3,461.73   | 53.3   |
| FF Equipment Maintenance                | 10626048000    | 962.10   | 0.00   | (962.10)   | 0.0          | 4,908.47   | 19,150.00 | 14,241.53  | 74.4   |
| SCBA Supplies & Maint                   | 10626348000    | 0.00     | 0.00   | 0.00       | 0.0          | 5,118.94   | 22,400.00 | 17,281.06  | 77.1   |
| Tire Replacement                        | 10626548000    | 1,838.89 | 0.00   | (1,838.89) | 0.0          | 19,557.58  | 40,000.00 | 20,442.42  | 51.1   |
| Tire Repair                             | 10626648000    | 0.00     | 0.00   | 0.00       | 0.0          | 220.16     | 1,500.00  | 1,279.84   | 85.3   |
| Building Mtnc Supples - All Stations    | 10627043000    | 0.00     | 0.00   | 0.00       | 0.0          | 4,666.45   | 0.00      | (4,666.45) | 0.0    |
| Building Maint Supplies                 | 10627043001    | 342.67   | 0.00   | (342.67)   | 0.0          | 9,711.68   | 20,000.00 | 10,288.32  | 51.4   |
| Building Maint Supplies/Prevention      | 10627043002    | 0.00     | 0.00   | 0.00       | 0.0          | 575.00     | 2,000.00  | 1,425.00   | 71.3   |
| Building Maint Supplies/ Sta 61 Admin   | 10627043003    | 0.00     | 0.00   | 0.00       | 0.0          | 0.00       | 2,000.00  | 2,000.00   | 100.0  |
| Building Maint Supplies/CARTA           | 10627043035    | 573.00   | 0.00   | (573.00)   | 0.0          | 14,495.55  | 13,500.00 | (995.55)   | (7.4)  |
| Building Maint Supplies/Comm Building   | 10627043041    | 0.00     | 0.00   | 0.00       | 0.0          | 4,317.25   | 4,000.00  | (317.25)   | (7.9)  |
| Building Maint Supplies/Maint Facility  | 10627043048    | 165.00   | 0.00   | (165.00)   | 0.0          | 3,893.24   | 4,000.00  | 106.76     | 2.7    |
| Building Maint Supplies/Warehouse       | 10627043049    | 0.00     | 0.00   | 0.00       | 0.0          | 851.99     | 5,000.00  | 4,148.01   | 83.0   |
| Building Maint Supplies/Sta 50          | 10627043050    | 450.00   | 0.00   | (450.00)   | 0.0          | 1,936.65   | 3,600.00  | 1,663.35   | 46.2   |
| Building Maint Supplies/Sta 51          | 10627043051    | 1,865.00 | 0.00   | (1,865.00) | 0.0          | 5,423.08   | 5,600.00  | 176.92     | 3.2    |
| Building Maint Supplies/Sta 52          | 10627043052    | 1,618.41 | 0.00   | (1,618.41) | 0.0          | 1,818.41   | 2,000.00  | 181.59     | 9.1    |
| Building Maint Supplies/Sta 53          | 10627043053    | 0.00     | 0.00   | 0.00       | 0.0          | 5,825.37   | 3,600.00  | (2,225.37) | (61.8) |
| Building Maint Supplies/Sta 54          | 10627043054    | 194.29   | 0.00   | (194.29)   | 0.0          | 2,395.66   | 3,000.00  | 604.34     | 20.1   |
| Building Maint Supplies/Sta 56          | 10627043056    | 1,420.00 | 0.00   | (1,420.00) | 0.0          | 1,442.11   | 2,000.00  | 557.89     | 27.9   |
| Building Maint Supplies/Sta 57          | 10627043057    | 237.64   | 0.00   | (237.64)   | 0.0          | 2,031.36   | 3,500.00  | 1,468.64   | 42.0   |
| Building Maint Supplies/Sta 58          | 10627043058    | 54.43    | 0.00   | (54.43)    | 0.0          | 1,835.15   | 3,000.00  | 1,164.85   | 38.8   |
| Building Maint Supplies/Sta 59          | 10627043059    | 66.22    | 0.00   | (66.22)    | 0.0          | 2,898.75   | 3,000.00  | 101.25     | 3.4    |
| Building Maint Supplies - Station 61    | 10627043061    | 91.97    | 0.00   | (91.97)    | 0.0          | 2,525.67   | 7,000.00  | 4,474.33   | 63.9   |
| Building Maint Supplies - Station 62    | 10627043062    | 1.17     | 0.00   | (1.17)     | 0.0          | 3,678.62   | 5,000.00  | 1,321.38   | 26.4   |
| Building Maint Supplies - Station 63    | 10627043063    | 85.44    | 0.00   | (85.44)    | 0.0          | 1,338.25   | 4,000.00  | 2,661.75   | 66.5   |
| Building Maint Supplies - Station 64    | 10627043064    | 0.00     | 0.00   | 0.00       | 0.0          | 0.00       | 2,000.00  | 2,000.00   | 100.0  |
| Building Maint Supplies- Large Projects | 10627043100    | 8,408.74 | 0.00   | (8,408.74) | 0.0          | 51,067.89  | 94,500.00 | 43,432.11  | 46.0   |
| Furniture & Fixture Replacement         | 10627143000    | 2,227.99 | 0.00   | (2,227.99) | 0.0          | 5,494.33   | 29,200.00 | 23,705.67  | 81.2   |
| Furniture & Fixtures / Warehouse        | 10627149000    | 293.55   | 0.00   | (293.55)   | 0.0          | 1,323.00   | 1,500.00  | 177.00     | 11.8   |
| Janitorial / All Stations               | 10627249000    | 1,794.92 | 0.00   | (1,794.92) | 0.0          | 17,414.94  | 27,500.00 | 10,085.06  | 36.7   |
| Station Supplies-All Stations           | 10627349000    | 364.27   | 0.00   | (364.27)   | 0.0          | 2,474.82   | 5,500.00  | 3,025.18   | 55.0   |
| Site / Equip Maint Supplies / Comm      | 10627441000    | 26.58    | 0.00   | (26.58)    | 0.0          | 6,313.90   | 24,000.00 | 17,686.10  | 73.7   |
| Radio/Pager Maintenance                 | 10628041000    | 1,116.34 | 0.00   | (1,116.34) | 0.0          | 5,745.90   | 90,000.00 | 84,254.10  | 93.6   |
| Radio/Pager Maint - Radio Sup - YCSO    | 10628041561    | 0.00     | 0.00   | 0.00       | 0.0          | (1,370.70) | 2,000.00  | 3,370.70   | 168.5  |
| Supplies for Outside Agency Work        | 10628141000    | 0.00     | 0.00   | 0.00       | 0.0          | 1,769.48   | 10,000.00 | 8,230.52   | 82.3   |
| Batteries / Communications              | 10628841000    | 0.00     | 0.00   | 0.00       | 0.0          | 0.00       | 150.00    | 150.00     | 100.0  |
| Batteries/ All Stations                 | 10628849000    | 0.00     | 0.00   | 0.00       | 0.0          | 1,166.96   | 3,170.00  | 2,003.04   | 63.2   |
| Firefighter Equipment Replacement       | 10628930000    | 801.56   | 0.00   | (801.56)   | 0.0          | 24,738.88  | 37,550.00 | 12,811.12  | 34.1   |

Income Statement

(Original Budget to Actual Comparison)
For the period of 2/1/2017 Through 2/28/2017

|  |             |             | Current Period |               |       | Year To Da   |                | ate          |         |
|--|-------------|-------------|----------------|---------------|-------|--------------|----------------|--------------|---------|
|  | Account     | Actual      | Budget         | Variance      | %     | Actual       | Budget         | Variance     | %       |
| Firefighting Equipment New Purchases   | 10629030000 | 0.00        | 0.00           | 0.00          | 0.0   | 1,094.35     | 10,000.00      | 8,905.65     | 89.1    |
| Haz-Mat Equipment                      | 10629130000 | 142.54      | 0.00           | (142.54)      | 0.0   | 4,414.86     | 7,500.00       | 3,085.14     | 41.1    |
| Comm/Radio Technician Equipment        | 10629241000 | 0.00        | 0.00           | 0.00          | 0.0   | 261.85       | 6,750.00       | 6,488.15     | 96.1    |
| Technical Rescue Equipment             | 10629330000 | 43.30       | 0.00           | (43.30)       | 0.0   | 43.30        | 14,000.00      | 13,956.70    | 99.7    |
| Wildland Equipment Replacement         | 10629530000 | 2,961.22    | 0.00           | (2,961.22)    | 0.0   | 3,410.65     | 5,000.00       | 1,589.35     | 31.8    |
| CARTA Equipment/ Prop Supplies         | 10629635000 | 50.69       | 0.00           | (50.69)       | 0.0   | 10,233.92    | 32,000.00      | 21,766.08    | 68.0    |
| Rentals                                | 10629643000 | 0.00        | 0.00           | 0.00          | 0.0   | 0.00         | 500.00         | 500.00       | 100.0   |
| Exercise Equipment - Ops               | 10629730000 | 0.00        | 0.00           | 0.00          | 0.0   | 6,187.23     | 6,500.00       | 312.77       | 4.8     |
| Small Tools/Facilities Maintenance     | 10630043000 | 0.00        | 0.00           | 0.00          | 0.0   | 468.17       | 530.00         | 61.83        | 11.7    |
| Small Tools / Maintenance              | 10630048000 | 77.16       | 0.00           | (77.16)       | 0.0   | 3,529.52     | 5,000.00       | 1,470.48     | 29.4    |
| Small Tools / Warehouse                | 10630049000 | 0.00        | 0.00           | 0.00          | 0.0   | 264.50       | 900.00         | 635.50       | 70.6    |
| Safety Equip & Supplies/Warehouse      | 10631049000 | 0.00        | 0.00           | 0.00          | 0.0   | 72.06        | 750.00         | 677.94       | 90.4    |
| Total Supply Expenses                  |             | \$87,828.63 | \$0.00         | \$(87,828.63) | 0.0 % | \$948,868.68 | \$1,604,610.00 | \$655,741.32 | 40.9 %  |
| Service Expenses                       |             |             |                |               |       |              |                |              |         |
| Audit & Accounting                     | 10640010000 | \$1,820.00  | \$0.00         | \$(1,820.00)  | 0.0%  | \$9,800.00   | \$20,000.00    | \$10,200.00  | 51.0%   |
| Other Prof Services/Admin              | 10640510000 | 0.00        | 0.00           | 0.00          | 0.0   | 2,641.50     | 7,570.00       | 4,928.50     | 65.1    |
| Other Prof Services/Ops                | 10640530000 | 238.04      | 0.00           | (238.04)      | 0.0   | 23,980.77    | 37,951.00      | 13,970.23    | 36.8    |
| Other Prof Services/Comm               | 10640541000 | 0.00        | 0.00           | 0.00          | 0.0   | 34,287.23    | 129,500.00     | 95,212.77    | 73.5    |
| Other Prof Services/Facilities         | 10640543000 | 504.00      | 0.00           | (504.00)      | 0.0   | 8,657.70     | 8,750.00       | 92.30        | 1.1     |
| Other Prof Services/ Warehouse         | 10640549000 | 0.00        | 0.00           | 0.00          | 0.0   | 0.00         | 3,000.00       | 3,000.00     | 100.0   |
| Legal Services - Routine               | 10641010000 | 1,988.43    | 0.00           | (1,988.43)    | 0.0   | 25,362.36    | 70,000.00      | 44,637.64    | 63.8    |
| Legal Services-Non Routine             | 10641010600 | 0.00        | 0.00           | 0.00          | 0.0   | 9,176.81     | 7,500.00       | (1,676.81)   | (22.4)  |
| Employee Health / Exams/Ops            | 10641530000 | 334.00      | 0.00           | (334.00)      | 0.0   | 20,423.88    | 46,670.00      | 26,246.12    | 56.2    |
| Employee Assistance Program            | 10642010000 | 0.00        | 0.00           | 0.00          | 0.0   | 208.80       | 9,200.00       | 8,991.20     | 97.7    |
| Dispatch Services/Ops                  | 10642530000 | 34,047.07   | 0.00           | (34,047.07)   | 0.0   | 272,193.03   | 434,506.00     | 162,312.97   | 37.4    |
| Communications/Admin                   | 10643010000 | 6,151.91    | 0.00           | (6,151.91)    | 0.0   | 59,684.46    | 86,105.00      | 26,420.54    | 30.7    |
| Postage/Admin                          | 10643510000 | 0.00        | 0.00           | 0.00          | 0.0   | 433.89       | 6,000.00       | 5,566.11     | 92.8    |
| Shipping / Warehouse                   | 10643549000 | 14.03       | 0.00           | (14.03)       | 0.0   | 610.96       | 1,750.00       | 1,139.04     | 65.1    |
| Fire Board Expenses                    | 10644110000 | (488.70)    | 0.00           | 488.70        | 0.0   | 87.82        | 250.00         | 162.18       | 64.9    |
| Off District Expenses                  | 10644231000 | 0.00        | 0.00           | 0.00          | 0.0   | 49,427.58    | 20,000.00      | (29,427.58)  | (147.1) |
| Newspaper Advertising                  | 10647010000 | 0.00        | 0.00           | 0.00          | 0.0   | 494.83       | 5,000.00       | 4,505.17     | 90.1    |
| Outside Duplication & Printing / Admin | 10649010000 | 0.00        | 0.00           | 0.00          | 0.0   | 2,093.20     | 1,750.00       | (343.20)     | (19.6)  |
| Outside Dupl & Printing/Prevention     | 10649020000 | 234.32      | 0.00           | (234.32)      | 0.0   | 929.69       | 1,400.00       | 470.31       | 33.6    |
| Outside Dupl & Printing/Ops            | 10649030000 | 0.00        | 0.00           | 0.00          | 0.0   | 986.23       | 2,550.00       | 1,563.77     | 61.3    |
| Insurance                              | 10650010000 | 0.00        | 0.00           | 0.00          | 0.0   | 113,241.00   | 122,951.00     | 9,710.00     | 7.9     |
| Cable TV                               | 10650830000 | 95.00       | 0.00           | (95.00)       | 0.0   | 1,628.30     | 1,575.00       | (53.30)      | (3.4)   |
| Electricity - Admin                    | 10651010000 | 488.84      | 0.00           | (488.84)      | 0.0   | 4,233.44     | 4,800.00       | 566.56       | 11.8    |

Income Statement

(Original Budget to Actual Comparison)
For the period of 2/1/2017 Through 2/28/2017

|  |             |          | Current Period |            |     |           | Year To Date |           |       |
|--|-------------|----------|----------------|------------|-----|-----------|--------------|-----------|-------|
|  | Account     | Actual   | Budget         | Variance   | %   | Actual    | Budget       | Variance  | %     |
| Electric/Prevention                      | 10651020000 | 0.00     | 0.00           | 0.00       | 0.0 | 498.05    | 0.00         | (498.05)  | 0.0   |
| Electricity - OPS                        | 10651030000 | 6,541.29 | 0.00           | (6,541.29) | 0.0 | 67,558.65 | 101,673.00   | 34,114.35 | 33.6  |
| Electric/CARTA                           | 10651035000 | 2,675.25 | 0.00           | (2,675.25) | 0.0 | 18,398.55 | 20,000.00    | 1,601.45  | 8.0   |
| Electric/Communications                  | 10651041000 | 2,546.62 | 0.00           | (2,546.62) | 0.0 | 19,154.30 | 25,000.00    | 5,845.70  | 23.4  |
| Electric/Maintenance                     | 10651048000 | 779.34   | 0.00           | (779.34)   | 0.0 | 9,149.19  | 12,500.00    | 3,350.81  | 26.8  |
| Electric/Warehouse                       | 10651049000 | 281.27   | 0.00           | (281.27)   | 0.0 | 1,449.07  | 5,000.00     | 3,550.93  | 71.0  |
| Sanitation Charges- Admin Building       | 10651210000 | 0.00     | 0.00           | 0.00       | 0.0 | 641.92    | 0.00         | (641.92)  | 0.0   |
| Sanitation Charge - Health/Medical Waste | 10651230000 | 140.00   | 0.00           | (140.00)   | 0.0 | 300.73    | 1,000.00     | 699.27    | 69.9  |
| Sanitation Charges - Station 50          | 10651230050 | 0.00     | 0.00           | 0.00       | 0.0 | 282.40    | 450.00       | 167.60    | 37.2  |
| Sanitation Charges - Station 51          | 10651230051 | 0.00     | 0.00           | 0.00       | 0.0 | 0.00      | 500.00       | 500.00    | 100.0 |
| Sanitation Charges - Station 53          | 10651230053 | 0.00     | 0.00           | 0.00       | 0.0 | 547.23    | 850.00       | 302.77    | 35.6  |
| Sanitation Charges - Station 54          | 10651230054 | 0.00     | 0.00           | 0.00       | 0.0 | 282.40    | 450.00       | 167.60    | 37.2  |
| Sanitation Charges - Station 57          | 10651230057 | 0.00     | 0.00           | 0.00       | 0.0 | 282.40    | 450.00       | 167.60    | 37.2  |
| Sanitation Charges - Station 58          | 10651230058 | 0.00     | 0.00           | 0.00       | 0.0 | 433.02    | 450.00       | 16.98     | 3.8   |
| Sanitation Charges - Station 59          | 10651230059 | 0.00     | 0.00           | 0.00       | 0.0 | 95.85     | 450.00       | 354.15    | 78.7  |
| Sanitation Charges - Station 61          | 10651230061 | 60.00    | 0.00           | (60.00)    | 0.0 | 540.00    | 720.00       | 180.00    | 25.0  |
| Sanitation Charges - Station 62          | 10651230062 | 60.00    | 0.00           | (60.00)    | 0.0 | 540.00    | 720.00       | 180.00    | 25.0  |
| Sanitation Charges - Station 63          | 10651230063 | 60.00    | 0.00           | (60.00)    | 0.0 | 540.00    | 720.00       | 180.00    | 25.0  |
| Sanitation/CARTA                         | 10651235000 | 0.00     | 0.00           | 0.00       | 0.0 | 964.88    | 1,500.00     | 535.12    | 35.7  |
| Sanitation/ Fleet Maintenance            | 10651248000 | 0.00     | 0.00           | 0.00       | 0.0 | 0.00      | 1,000.00     | 1,000.00  | 100.0 |
| Natural Gas - Admin Building             | 10652010000 | 0.00     | 0.00           | 0.00       | 0.0 | 924.76    | 0.00         | (924.76)  | 0.0   |
| Natural Gas - Station 50                 | 10652030050 | 303.63   | 0.00           | (303.63)   | 0.0 | 956.99    | 2,250.00     | 1,293.01  | 57.5  |
| Natural Gas - Station 51                 | 10652030051 | 462.02   | 0.00           | (462.02)   | 0.0 | 1,643.40  | 3,000.00     | 1,356.60  | 45.2  |
| Natural Gas - Station 53                 | 10652030053 | 0.00     | 0.00           | 0.00       | 0.0 | 853.25    | 2,150.00     | 1,296.75  | 60.3  |
| Natural Gas - Station 58                 | 10652030058 | 0.00     | 0.00           | 0.00       | 0.0 | 773.33    | 2,250.00     | 1,476.67  | 65.6  |
| Natural Gas - Station 59                 | 10652030059 | 311.43   | 0.00           | (311.43)   | 0.0 | 1,118.98  | 2,000.00     | 881.02    | 44.1  |
| Natural Gas - Station 61                 | 10652030061 | 683.41   | 0.00           | (683.41)   | 0.0 | 1,911.94  | 2,950.00     | 1,038.06  | 35.2  |
| Natural Gas - Station 62                 | 10652030062 | 396.52   | 0.00           | (396.52)   | 0.0 | 950.32    | 2,300.00     | 1,349.68  | 58.7  |
| Natural Gas/Fleet Maintenance            | 10652048000 | 439.75   | 0.00           | (439.75)   | 0.0 | 1,573.25  | 3,250.00     | 1,676.75  | 51.6  |
| Propane - Station 52                     | 10653030052 | 0.00     | 0.00           | 0.00       | 0.0 | 0.00      | 350.00       | 350.00    | 100.0 |
| Propane - Stations 54                    | 10653030054 | 0.00     | 0.00           | 0.00       | 0.0 | 0.00      | 1,250.00     | 1,250.00  | 100.0 |
| Propane - Station 56                     | 10653030056 | 0.00     | 0.00           | 0.00       | 0.0 | 0.00      | 125.00       | 125.00    | 100.0 |
| Propane - Station 57                     | 10653030057 | 0.00     | 0.00           | 0.00       | 0.0 | 0.00      | 500.00       | 500.00    | 100.0 |
| Propane - Station 63                     | 10653030063 | 0.00     | 0.00           | 0.00       | 0.0 | 0.00      | 8,500.00     | 8,500.00  | 100.0 |
| Propane - CARTA                          | 10653035000 | 0.00     | 0.00           | 0.00       | 0.0 | 0.00      | 7,000.00     | 7,000.00  | 100.0 |
| Propane - Communications                 | 10653041000 | 0.00     | 0.00           | 0.00       | 0.0 | 0.00      | 7,500.00     | 7,500.00  | 100.0 |
| Propane - Warehouse                      | 10653049000 | 0.00     | 0.00           | 0.00       | 0.0 | 0.00      | 7,500.00     | 7,500.00  | 100.0 |
| Pest Control                             | 10653543000 | 0.00     | 0.00           | 0.00       | 0.0 | 2,637.00  | 3,750.00     | 1,113.00  | 29.7  |

Income Statement

(Original Budget to Actual Comparison)
For the period of 2/1/2017 Through 2/28/2017

|  |             |          | Current Period |            |     |           | Year To Date |             |         |
|--|-------------|----------|----------------|------------|-----|-----------|--------------|-------------|---------|
|  | Account     | Actual   | Budget         | Variance   | %   | Actual    | Budget       | Variance    | %       |
| Water / Admin                            | 10654010000 | 61.68    | 0.00           | (61.68)    | 0.0 | 502.37    | 0.00         | (502.37)    | 0.0     |
| Water - Station 50                       | 10654030050 | 134.02   | 0.00           | (134.02)   | 0.0 | 1,056.10  | 1,400.00     | 343.90      | 24.6    |
| Water - Station 51                       | 10654030051 | 143.14   | 0.00           | (143.14)   | 0.0 | 1,128.10  | 1,300.00     | 171.90      | 13.2    |
| Water - Station 52                       | 10654030052 | 200.00   | 0.00           | (200.00)   | 0.0 | 1,050.00  | 1,890.00     | 840.00      | 44.4    |
| Water - Station 53                       | 10654030053 | 127.43   | 0.00           | (127.43)   | 0.0 | 1,766.94  | 4,000.00     | 2,233.06    | 55.8    |
| Water - Station 58                       | 10654030058 | 100.38   | 0.00           | (100.38)   | 0.0 | 819.13    | 1,250.00     | 430.87      | 34.5    |
| Water - Station 59                       | 10654030059 | 77.72    | 0.00           | (77.72)    | 0.0 | 828.06    | 1,250.00     | 421.94      | 33.8    |
| Water - Station 62                       | 10654030062 | 138.77   | 0.00           | (138.77)   | 0.0 | 887.89    | 1,600.00     | 712.11      | 44.5    |
| Water/CARTA                              | 10654035000 | 332.18   | 0.00           | (332.18)   | 0.0 | 4,247.90  | 6,250.00     | 2,002.10    | 32.0    |
| Water/Fleet Maintenance                  | 10654048000 | 0.00     | 0.00           | 0.00       | 0.0 | 1,697.71  | 2,000.00     | 302.29      | 15.1    |
| Hydrant Maintenance                      | 10655130000 | 0.00     | 0.00           | 0.00       | 0.0 | 841.30    | 3,000.00     | 2,158.70    | 72.0    |
| Repair & Maint Equip/Admin               | 10658010000 | 579.44   | 0.00           | (579.44)   | 0.0 | 579.44    | 250.00       | (329.44)    | (131.8) |
| Outside Repair Equip/ Prevention         | 10658020000 | 0.00     | 0.00           | 0.00       | 0.0 | 521.50    | 500.00       | (21.50)     | (4.3)   |
| Outside Repair Equip/Ops                 | 10658030000 | 6,447.48 | 0.00           | (6,447.48) | 0.0 | 13,200.75 | 21,177.00    | 7,976.25    | 37.7    |
| Outside Repair Equip/ CARTA              | 10658035000 | 0.00     | 0.00           | 0.00       | 0.0 | 0.00      | 2,000.00     | 2,000.00    | 100.0   |
| Outside Repair Equip/Fac Maint           | 10658043000 | 0.00     | 0.00           | 0.00       | 0.0 | 257.89    | 2,700.00     | 2,442.11    | 90.4    |
| Outside Repair/Veh Maint Equip           | 10658048000 | 5,997.27 | 0.00           | (5,997.27) | 0.0 | 35,726.90 | 11,500.00    | (24,226.90) | (210.7) |
| EMS Training                             | 10658735000 | 3,178.00 | 0.00           | (3,178.00) | 0.0 | 7,331.27  | 3,110.00     | (4,221.27)  | (135.7) |
| CYFD Training Center Classes             | 10658835000 | 1,785.95 | 0.00           | (1,785.95) | 0.0 | 3,801.94  | 7,700.00     | 3,898.06    | 50.6    |
| Training & Travel/Admin                  | 10659010000 | 207.52   | 0.00           | (207.52)   | 0.0 | 8,828.18  | 14,300.00    | 5,471.82    | 38.3    |
| Training & Travel/Prevention             | 10659020000 | 537.82   | 0.00           | (537.82)   | 0.0 | 5,067.53  | 9,605.00     | 4,537.47    | 47.2    |
| Training & Travel/OPS                    | 10659030000 | 3,165.47 | 0.00           | (3,165.47) | 0.0 | 12,900.04 | 53,605.00    | 40,704.96   | 75.9    |
| Training & Travel/CARTA                  | 10659035000 | 1,214.42 | 0.00           | (1,214.42) | 0.0 | 9,204.42  | 33,900.00    | 24,695.58   | 72.8    |
| Training & Travel/Communications         | 10659041000 | 100.97   | 0.00           | (100.97)   | 0.0 | 275.97    | 6,500.00     | 6,224.03    | 95.8    |
| Travel & Training / Fleet Maintenance    | 10659048000 | 76.00    | 0.00           | (76.00)    | 0.0 | 971.71    | 4,000.00     | 3,028.29    | 75.7    |
| Travel & Training / Warehouse            | 10659049000 | 0.00     | 0.00           | 0.00       | 0.0 | 0.00      | 750.00       | 750.00      | 100.0   |
| Books & Subscriptions / Training Center/ | 10659135035 | 0.00     | 0.00           | 0.00       | 0.0 | 50.00     | 1,050.00     | 1,000.00    | 95.2    |
| ACLS Upgrade                             | 10659335000 | 1,540.00 | 0.00           | (1,540.00) | 0.0 | 2,830.00  | 21,930.00    | 19,100.00   | 87.1    |
| Awards / Admin                           | 10659510000 | 0.00     | 0.00           | 0.00       | 0.0 | 0.00      | 5,000.00     | 5,000.00    | 100.0   |
| Awards / Ops                             | 10659530000 | 36.53    | 0.00           | (36.53)    | 0.0 | 9,711.43  | 6,375.00     | (3,336.43)  | (52.3)  |
| College - Upper & Lower Division         | 10659535000 | 0.00     | 0.00           | 0.00       | 0.0 | 307.20    | 13,500.00    | 13,192.80   | 97.7    |
| Dues / Admin                             | 10660010000 | 1,379.00 | 0.00           | (1,379.00) | 0.0 | 6,004.81  | 8,055.00     | 2,050.19    | 25.5    |
| Dues/Prevention                          | 10660020000 | 0.00     | 0.00           | 0.00       | 0.0 | 3,079.00  | 1,690.00     | (1,389.00)  | (82.2)  |
| Dues/Operations                          | 10660030000 | 170.00   | 0.00           | (170.00)   | 0.0 | 370.00    | 4,400.00     | 4,030.00    | 91.6    |
| Dues/CARTA                               | 10660035000 | 0.00     | 0.00           | 0.00       | 0.0 | 1,145.00  | 1,635.00     | 490.00      | 30.0    |
| Dues/Warehouse                           | 10660049000 | 49.13    | 0.00           | (49.13)    | 0.0 | 49.13     | 50.00        | 0.87        | 1.7     |
| Misc/Admin                               | 10661010000 | 96.34    | 0.00           | (96.34)    | 0.0 | 4,541.83  | 2,000.00     | (2,541.83)  | (127.1) |
| Misc/Prevention                          | 10661020000 | 0.00     | 0.00           | 0.00       | 0.0 | 135.00    | 665.00       | 530.00      | 79.7    |

Income Statement

(Original Budget to Actual Comparison)
For the period of 2/1/2017 Through 2/28/2017

|   |             |                | Current Perio | od               |       |                 | Year To Da       | te             |         |
|---|-------------|----------------|---------------|------------------|-------|-----------------|------------------|----------------|---------|
|   | Account     | Actual         | Budget        | Variance         | %     | Actual          | Budget           | Variance       | %       |
| Misc/Operations                         | 10661030000 | 1,067.06       | 0.00          | (1,067.06)       | 0.0   | 3,571.87        | 0.00             | (3,571.87)     | 0.0     |
| Misc/Operations - Routine               | 10661030490 | 0.00           | 0.00          | 0.00             | 0.0   | 0.00            | 2,250.00         | 2,250.00       | 100.0   |
| Misc/Operations - Fire Rehab            | 10661030491 | 0.00           | 0.00          | 0.00             | 0.0   | 863.33          | 2,250.00         | 1,386.67       | 61.6    |
| Misc/Operations                         | 10661030492 | 0.00           | 0.00          | 0.00             | 0.0   | 61.00           | 550.00           | 489.00         | 88.9    |
| Misc/Promotional Testing                | 10661030494 | 0.00           | 0.00          | 0.00             | 0.0   | 301.12          | 2,000.00         | 1,698.88       | 84.9    |
| Misc/Captain Promotional Testing        | 10661030496 | 0.00           | 0.00          | 0.00             | 0.0   | 1,452.82        | 1,200.00         | (252.82)       | (21.1)  |
| Misc/Firefighter Recruitment Supplies   | 10661030498 | 0.00           | 0.00          | 0.00             | 0.0   | 0.00            | 200.00           | 200.00         | 100.0   |
| Contract Services / Comm & IT           | 10663041000 | 2,400.00       | 0.00          | (2,400.00)       | 0.0   | 6,908.62        | 8,400.00         | 1,491.38       | 17.8    |
| Total Service Expenses                  |             | \$92,511.19    | \$0.00        | \$(92,511.19)    | 0.0 % | \$930,460.54    | \$1,537,573.00   | \$607,112.46   | 39.5 %  |
| Capital Expenses                        |             |                |               |                  |       |                 |                  |                |         |
| Capital Outlay/ Admin.                  | 10772010000 | \$83.32        | \$0.00        | \$(83.32)        | 0.0%  | \$294,350.67    | \$1,700,000.00   | \$1,405,649.33 | 82.7%   |
| Capital Outlay/Vehicles/OPS             | 10773030000 | 0.00           | 0.00          | 0.00             | 0.0   | 5,303.07        | 2,037,765.00     | 2,032,461.93   | 99.7    |
| Capital Outlay/ Vehicles/ CARTA         | 10773035000 | 0.00           | 0.00          | 0.00             | 0.0   | 0.00            | 25,000.00        | 25,000.00      | 100.0   |
| Capital Outlay - Vehicles/OPS - Non Cap | 10773130000 | 0.00           | 0.00          | 0.00             | 0.0   | (131.95)        | 30,000.00        | 30,131.95      | 100.4   |
| Capital Outlay/ Equip/ OPS              | 10774030000 | 0.00           | 0.00          | 0.00             | 0.0   | 36,515.69       | 92,262.00        | 55,746.31      | 60.4    |
| Capital Outlay - Comm/IT                | 10775041000 | 0.00           | 0.00          | 0.00             | 0.0   | 18,858.27       | 270,000.00       | 251,141.73     | 93.0    |
| Total Capital Expenses                  | _           | \$83.32        | \$0.00        | \$(83.32)        | 0.0 % | \$354,895.75    | \$4,155,027.00   | \$3,800,131.25 | 91.5 %  |
| Total Expenses                          |             | \$1,259,018.80 |               | \$(1,259,018.80) | _     | \$13,383,790.05 | \$23,035,718.00  | \$9,651,927.95 | 41.9%   |
| Income (Loss) from Operations           |             | \$(724,673.88) | \$0.00        | \$(724,673.88)   | 0.0%  | \$(634,988.10)  | \$(4,200,836.00) | \$3,565,847.90 | 84.9%   |
| Contingency                             |             |                |               |                  |       |                 |                  |                |         |
| Interest Income-Cap Rsv Fund            | 10490100000 | \$530.15       | \$0.00        | \$530.15         | 0.0%  | \$8,208.44      | \$0.00           | \$8,208.44     | 0.0%    |
| Funded Contingency/Admin                | 10780010000 | 0.00           | 0.00          | 0.00             | 0.0   | 0.00            | (84,205.00)      | 84,205.00      | 100.0   |
| Funded Contingency/Prevention           | 10780020000 | 0.00           | 0.00          | 0.00             | 0.0   | 0.00            | (25,312.00)      | 25,312.00      | 100.0   |
| Funded Contingency/OPS                  | 10780030000 | 0.00           | 0.00          | 0.00             | 0.0   | 0.00            | (687,232.00)     | 687,232.00     | 100.0   |
| Funded Contingency/Training             | 10780035000 | 0.00           | 0.00          | 0.00             | 0.0   | 0.00            | (24,340.00)      | 24,340.00      | 100.0   |
| Funded Contingency/Tech Serv            | 10780041000 | 0.00           | 0.00          | 0.00             | 0.0   | 0.00            | (44,845.00)      | 44,845.00      | 100.0   |
| Funded Contingency/Facilities           | 10780043000 | 0.00           | 0.00          | 0.00             | 0.0   | 0.00            | (17,209.00)      | 17,209.00      | 100.0   |
| Funded Contingency/Fleet Main           | 10780048000 | 0.00           | 0.00          | 0.00             | 0.0   | 0.00            | (47,474.00)      | 47,474.00      | 100.0   |
| Funded Contingency/Warehouse            | 10780049000 | 0.00           | 0.00          | 0.00             | 0.0   | 0.00            | (13,418.00)      | 13,418.00      | 100.0   |
| Total Contingency                       |             | \$530.15       | \$0.00        | \$530.15         | 0.0 % | \$8,208.44      | \$(944,035.00)   | \$952,243.44   | 100.9 % |
| Net Income (Loss)                       | _           | \$(724,143.73) | \$0.00        | \$(724,143.73)   | 0.0%  | \$(626,779.66)  | \$(5,144,871.00) | \$4,518,091.34 | 87.8%   |

**Total Liabilities and Net Assets** 

#### **CAFMA-Central Arizona Fire and Medical**

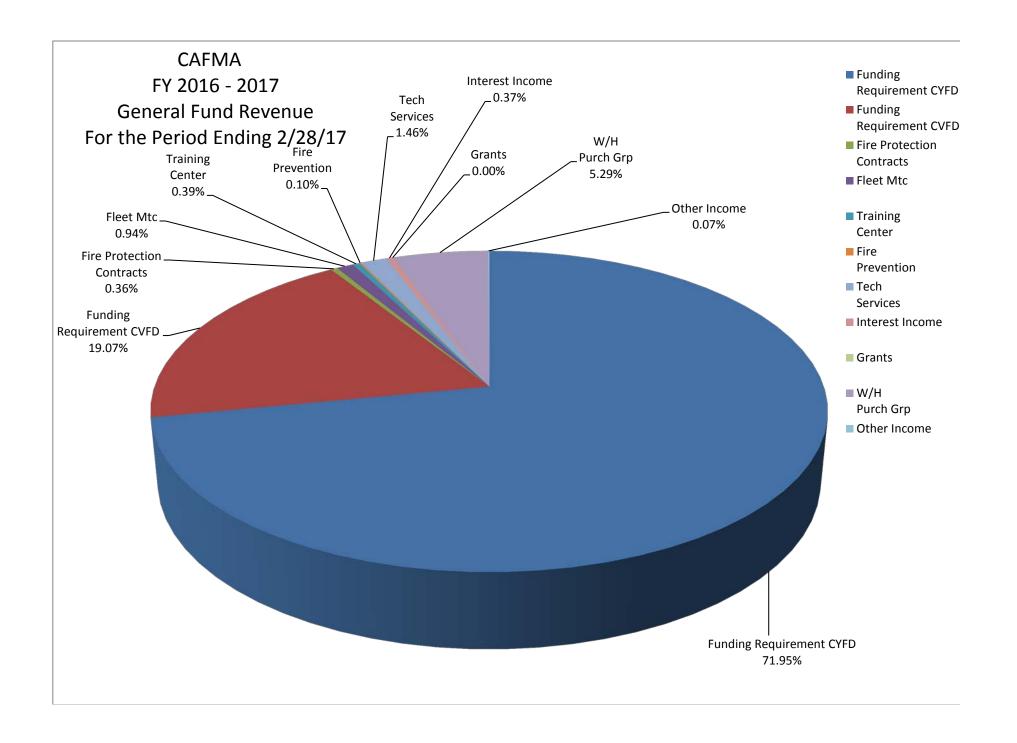
Balance Sheet As of 2/28/2017

Fund: (10) General Fund

#### **Assets**

\$8,484,183.87

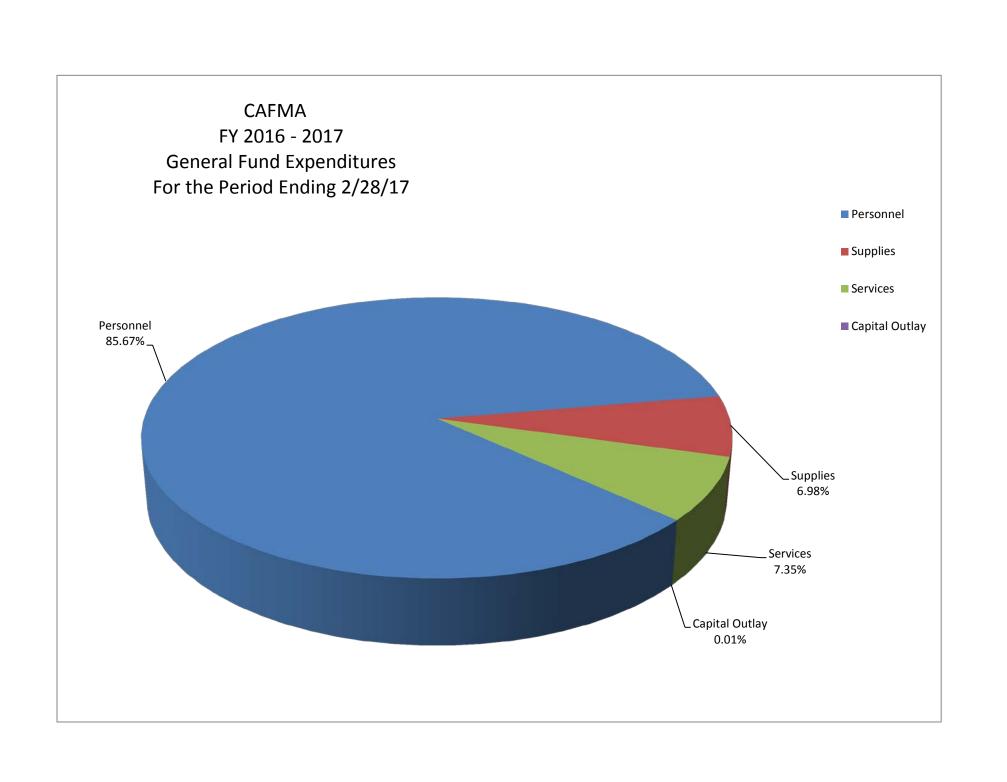
| Current Assets               |                            |                |
|------------------------------|----------------------------|----------------|
| Cash with Yavapai County     | \$6,665,013.10             |                |
| Capital Reserve Fund         | 2,093,423.57               |                |
| Accounts Receivable          | (327,748.14)               |                |
| Misc. Receivables            | (7,311.75)                 |                |
| Retiree/Insurance Receivable | 60,807.09                  |                |
| Total Current Assets         |                            | \$8,484,183.87 |
| Total Assets                 |                            | \$8,484,183.87 |
|                              | Liabilities and Net Assets |                |
| Current Liabilities          |                            |                |
| Accrued Payroll Expenses     | \$7,208.54                 |                |
| Credit Card Payable          | (8,301.41)                 |                |
| PSPRS Payable                | (0.01)                     |                |
| ASRS Payable                 | (0.10)                     |                |
| Medical Insurance Withheld   | 20,473.51                  |                |
| Dental Insurance Withheld    | 5,742.76                   |                |
| Vision Insurance Withheld    | 625.11                     |                |
| Total Current Liabilities    |                            | \$25,748.40    |
| Total Liabilities            | _                          | \$25,748.40    |
| Net Assets                   |                            |                |
| Fund Balance                 | \$9,085,215.13             |                |
| Current Year Net Assets      | (626,779.66)               |                |
| Total Net Assets             |                            | 8,458,435.47   |



#### **CENTRAL ARIZONA FIRE AND MEDICAL AUTHORITY**

#### REVENUE

|                     |     | Current    | YTD |            |       |
|---------------------|-----|------------|-----|------------|-------|
|                     | Mor | th Revenue |     | Budget     |       |
| Funding Requirement |     |            |     |            |       |
| CYFD                | \$  | 384,430    | \$  | 14,449,633 | 71.94 |
| Funding             |     |            |     |            |       |
| Requirement CVFD    | \$  | 101,909    | \$  | 3,850,599  | 19.07 |
| Fire Protection     |     |            |     |            |       |
| Contracts           | \$  | 1,940      | \$  | 124,000    | 0.36  |
| Fleet Mtc           | \$  | 5,044      | \$  | 24,750     | 0.94  |
| Training            |     |            |     |            |       |
| Center              | \$  | 2,105      | \$  | 39,000     | 0.39  |
| Fire                |     |            |     |            |       |
| Prevention          | \$  | 550        | \$  | 48,300     | 0.10  |
| Tech                |     |            |     |            |       |
| Services            | \$  | 7,783      | \$  | 135,000    | 1.46  |
| Interest Income     | \$  | 1,959      | \$  | 21,000     | 0.37  |
| Grants              | \$  | -          | \$  | -          | 0.00  |
| W/H                 | ·   |            |     |            |       |
| Purch Grp           | \$  | 28,287     | \$  | 50,000     | 5.29  |
| Other Income        | \$  | 338        | \$  | 92,600     | 0.07  |
|                     | \$  | 534,345    | \$  | 18,834,882 | 99.99 |



#### **CENTRAL ARIZONA FIRE AND MEDICAL AUTHORITY**

#### EXPENSES

|   | Cı             | Current Month<br>Actual             |             | YTD Budget  |                               |
|---|----------------|-------------------------------------|-------------|---|-------------------------------|
| Personnel<br>Supplies<br>Services<br>Capital Outlay | \$<br>\$<br>\$ | 1,078,596<br>87,829<br>92,511<br>83 | \$ \$ \$ \$ | 15,738,508<br>1,604,610<br>1,537,573<br>4,155,027 | 85.67<br>6.98<br>7.35<br>0.01 |
|   | \$             | 1,259,019                           | \$          | 23,035,718  | 100                           |



2016 - 2017 Cash Flow by Month: March Board Meeting

|  |             |             |             | Acti        | ual       |           |           |           | Projected |           |           |           |
|--|-------------|-------------|-------------|-------------|-----------|-----------|-----------|-----------|-----------|-----------|-----------|-----------|
|  | July        | Aug.        | Sept.       | Oct.        | Nov.      | Dec.      | Jan.      | Feb.      | March     | April     | May       | June      |
| Revenues:                              |             |             |             |             |           |           |           |           |           |           |           |           |
| CYFD/CVFD Funding<br>Requirements      | -           | 149,788     | 82,103      | 989,975     | 4,597,363 | 4,172,513 | 1,184,089 | 486,339   | 1,525,019 | 1,525,019 | 1,525,019 | 1,525,019 |
| Fire ProtectionContracts               | 12,799      | 35,086      | 44,510      | 5,773       | 4,307     | 712       | 773       | 1,940     | 10,333    | 10,333    | 10,333    | 10,333    |
| Fee for Service                        | 1,838       | 12,258      | 44,541      | 29,573      | 8,792     | 16,368    | 26,595    | 15,482    | 20,587    | 20,587    | 20,587    | 20,587    |
| Interest Income                        | -           | 555         | 375         | 326         | 217       | 1,849     | 2,960     | 1,959     | 1,750     | 1,750     | 1,750     | 1,750     |
| Grants                                 | -           | -           | -           | -           | 5,039     | -         | -         | -         | -         | -         | -         | -         |
| Misc. Non Levy                         | 56,852      | 26,000      | 66,149      | 190,534     | 349,358   | 16,473    | 77,837    | 28,625    | 330,426   | 330,426   | 330,426   | 330,426   |
| RevenueTotals:                         | 71,489      | 223,688     | 237,678     | 1,216,181   | 4,965,076 | 4,207,916 | 1,292,254 | 534,345   | 1,888,115 | 1,888,115 | 1,888,115 | 1,888,115 |
|  |             |             |             |             |           |           |           |           |           |           |           |           |
| Expenditures:                          |             |             |             |             |           |           |           |           |           |           |           |           |
| Personnel Costs                        | 1,530,164   | 1,774,832   | 1,447,444   | 1,162,012   | 1,162,256 | 1,177,088 | 1,817,172 | 1,078,596 | 1,311,542 | 1,311,542 | 1,311,542 | 1,311,542 |
| Supplies/ Consum.                      | 50,829      | 174,848     | 124,897     | 102,932     | 111,252   | 150,959   | 145,322   | 87,829    | 133,718   | 133,718   | 133,718   | 133,718   |
| Utilites                               | 22,674      | 26,935      | 17,095      | 14,364      | 17,906    | 18,317    | 18,970    | 17,640    | 21,448    | 21,448    | 21,448    | 21,448    |
| Misc. Service Expenses                 | 30,599      | 212,698     | 114,066     | 63,367      | 334,661   | (131,255) | 77,466    | 74,871    | 106,683   | 106,683   | 106,683   | 106,683   |
| Capital Expenses                       | -           | 290,829     | 16,928      | 9,019       | 3,479     | 24,191    | 6,225     | 83        | 346,252   | 346,252   | 346,252   | 346,252   |
| ExpenditureTotals:                     | 1,634,266   | 2,480,143   | 1,720,431   | 1,351,694   | 1,629,554 | 1,239,300 | 2,065,155 | 1,259,019 | 1,919,643 | 1,919,643 | 1,919,643 | 1,919,643 |
| Monthly Net Cash                       | (1,562,777) | (2,256,455) | (1,482,754) | (135,513)   | 3,335,522 | 2,968,616 | (772,901) | (724,674) | (31,528)  | (31,528)  | (31,528)  | (31,528)  |
| Cumulative Net Cash                    | (219,418)   | (2,475,873) | (3,958,627) | (4,094,140) | (758,618) | 2,209,999 | 1,437,098 | 712,424   | 680,896   | 649,368   | 617,840   | 586,312   |
| Cash Balance<br>(\$1.3 M carryover)    | 1,343,359   | (913,096)   | (2,395,850) | (2,531,363) | 804,159   | 3,772,776 | 2,999,875 | 2,275,201 |           |           |           |           |
| Capital Reserve<br>\$2,093,423.77 Bal. | 5,085,215   | 3,086,116   | 3,087,053   | 2,087,549   | 2,088,036 | 2,090,305 | 2,092,893 | 2,093,424 |           |           |           |           |

approved the following financial documents to include Income Statements, Balance Sheets, and Bank Reconciliations with supporting documents, Revenue and Expenditure Graphs, and Cash Flow Projections in compliance with A.R.S. § 48-805, 807.

CAFMA General Fund

Fire Board Chairperson Date

Fire Board Clerk

Date

The Central Arizona Fire and Medical Authority Board of Directors have reviewed and

## CENTRAL ARIZONA FIRE AND MEDICAL AUTHORITY CHECK RECONCILIATION FEBRUARY, 2017

| Reconciliation:  |                |                        | Bank Statement Balance:   |          |              |
|--|----------------|------------------------|---|----------|--------------|
| Beginning Balance:   | \$             | 7,339,541.57           | Balance Per Bank;   | \$       | 6,895,293.96 |
| Deposits:  | \$             | 71,935.87              | Outstanding Checks:   | \$       | (230,280.86  |
| Transfers:   | \$             |                        | Outstanding Deposits:   | \$       | -            |
| Outstanding Payroll:   |                |                        | Voided Checks From Prior Months:  | \$       |              |
| Disbursements:   | \$             | (1,232,803.76)         | Outstanding Payroll:  | \$       | -            |
| Errors Made By County Treasurer:   | \$             | 9.5                    |   |          |              |
| Transfer from CVFD & CYFD  | \$             | 486,339.42             |   |          |              |
| Ending Balance:  | \$             | 6,665,013.10           | Ending Balance:   | \$       | 6,665,013.10 |
| Difference Between Balances:   | \$             |                        | G/L Ending Balance:   | \$       | 6,665,013.10 |
|  |                |                        |   | s        | •            |
|  |                |                        |   | S        | 6,665,013.10 |
| Deposits Per Bank Statement:   | 9              |                        | Bank Reconciliation Register:   | •        | 1 000 000 7/ |
| Transfer In From Capital Reserve:  | \$             |                        | Checks From Accounts Payable:   | \$       | 1,232,803.76 |
| Fire District Deposits:  | \$             | 69,976.72              | Adjustment For Payroll Check:   |          |              |
|  |                |                        |   |          |              |
| Interest Income:   | \$             | 1,959.15               |   |          |              |
| Interest Income:<br>Transfer In From CVFD:   | \$<br>\$       | 1,959.15<br>101,909.13 | Total Checks:   | \$       | 1,232,803.76 |
|  |                | 3-3                    | Total Checks:   | \$       | 1,232,803.76 |
| Transfer In From CVFD:   | \$             | 101,909.13             | Total Checks:   | \$       | 1,232,803.76 |
| Transfer In From CVFD:<br>Transfer In From CYFD:                                   | \$             | 101,909.13             | Total Checks:  Deposits From Accounts Receivable:   | \$       | 1,232,803.76 |
| Transfer In From CVFD: Transfer In From CYFD: Error Corrected By County Treasurer: | \$<br>\$<br>\$ | 101,909.13             |   | \$       |              |
| Transfer In From CVFD: Transfer In From CYFD: Error Corrected By County Treasurer: | \$<br>\$<br>\$ | 101,909.13             | Deposits From Accounts Receivable:  |          | 69,976.72    |
| Transfer In From CVFD: Transfer In From CYFD: Error Corrected By County Treasurer: | \$<br>\$<br>\$ | 101,909.13             | Deposits From Accounts Receivable:<br>Journal Entries From General Ledger:  | \$       | 69,976.72    |
| Transfer In From CVFD: Transfer In From CYFD: Error Corrected By County Treasurer: | \$<br>\$<br>\$ | 101,909.13             | Deposits From Accounts Receivable: Journal Entries From General Ledger: Error Made by County Treasurer:                                 | \$<br>\$ | 69,976.72    |
| Transfer In From CVFD: Transfer In From CYFD: Error Corrected By County Treasurer: | \$<br>\$<br>\$ | 101,909.13             | Deposits From Accounts Receivable: Journal Entries From General Ledger: Error Made by County Treasurer: Error Made by County Treasurer: | \$<br>\$ | 69,976.72    |

Reconciliation Approved By:

Scott Freitag, Fire Chief

Reconciliation Reviewed By:

David Tharp, Assistant Chief of Administration

Reconciliation Prepared By:

Debbie Spingola, Finance Manager

#### Bank Reconciliation Summary

| BANK CONTROL ID: CAFMA - GENERAL FUND | DESC: GENERAL FUND | ACCOUNT NO: 1100 |
|---------------------------------------|--------------------|------------------|
| Beginning Balance:                    | 02/01/17           | \$7,758,245.59   |
| Deposits and Credits:                 |                    | \$558,275.29     |
| Checks and Charges:                   |                    | (\$1,421,226.92) |
| Adjustments:                          |                    | \$0.00           |
| Ending Balance Per Reconciliation:    |                    | \$6,895,293.96   |
| Ending Balance Per Bank Statement:    | 02/28/17           | \$6,895,293.96   |
| * Outstanding Deposits and Credits:   | 02/28/17           | \$0.00           |
| * Outstanding Checks and Charges:     | 02/28/17           | (\$230,280.86)   |
| Ending Book Balance:                  | 02/28/17           | \$6,665,013.10   |
|                                       |                    |                  |

#### BR Checks and Charges Cleared

| CAFMA                | General Fund         | General Fu                               | nd       |                | 1100                      |
|----------------------|----------------------|--|----------|----------------|---------------------------|
| Date                 | Document             | Description                              | Module   | Company        | Amount                    |
| 12/06/16             | 70001779             | Signs & Shapes Int'l                     | AP       | CAFMA          | \$564.00                  |
| 12/29/16             | 70001918             | Arizona Fire District Associat           | AP       | CAFMA          | \$2,030.00                |
| 01/12/17             | 70001992             | Application Data Systems, Inc            | AP       | CAFMA          | \$6,200.00                |
| 01/12/17             | 70002000             | AZ Center for Fire Svc Excel             | AP       | CAFMA          | \$300.00                  |
| 01/12/17             | 70002025             | Gases 101                                | AP       | CAFMA          | \$2,814.00                |
| 01/30/17             | 70002055             | AZ General/Ace Hardware                  | AP       | CAFMA          | \$3.17                    |
| 01/30/17             | 70002056             | Active911, Inc.                          | AP       | CAFMA          | \$399.50                  |
| 01/30/17             | 70002057             | Adult Center of Prescott                 | AP       | CAFMA          | \$700.00                  |
| 01/30/17             | 70002058             | Little England LLC                       | AP       | CAFMA          | \$115.93                  |
| 01/30/17             | 70002059             | American Express, Inc.                   | AP       | CAFMA          | \$2,052.51                |
| 01/30/17             | 70002061             | Anderson Asphalt Svcs&Contract           | AP       | CAFMA          | \$200.00                  |
| 01/30/17             | 70002062             | APEHP                                    | AP       | CAFMA          | \$109,084.00              |
| 01/30/17             | 70002064             | APS                                      | AP       | CAFMA          | \$10,308.82               |
| 01/30/17             | 70002066             | Arrow International, Inc.                | AP       | CAFMA          | \$1,179.27                |
| 01/30/17             | 70002067             | Avesis Insurance Company                 | AP       | CAFMA          | \$1,207.19                |
| 01/30/17             | 70002068             | Bennett Oil                              | AP       | CAFMA          | \$679.21                  |
| 01/30/17             | 70002069             | Best Pick Disposal, Inc                  | AP       | CAFMA          | \$473.65                  |
| 01/30/17             | 70002070             | Truman Duncan                            | AP       | CAFMA          | \$90.00                   |
| 01/30/17<br>01/30/17 | 70002071<br>70002074 | Bound Tree Medical LLC                   | AP<br>AP | CAFMA<br>CAFMA | \$15,319.39<br>\$1,528.11 |
| 01/30/17             | 70002074             | B & W Fire Security Systems              | AP<br>AP | CAFMA          | \$1,526.11<br>\$580.88    |
| 01/30/17             | 70002075             | CenturyLink<br>CenturyLink               | AP<br>AP | CAFMA          | \$360.66<br>\$1,015.23    |
| 01/30/17             | 70002077             | CenturyLink                              | AP       | CAFMA          | \$7.47                    |
| 01/30/17             | 70002077             | City of Prescott                         | AP       | CAFMA          | \$41,926.51               |
| 01/30/17             | 70002083             | City of Prescott                         | AP       | CAFMA          | \$328.62                  |
| 01/30/17             | 70002084             | Cummins Rocky Mountain LLC               | AP       | CAFMA          | \$593.34                  |
| 01/30/17             | 70002085             | Curtis Tools for Heroes                  | AP       | CAFMA          | \$1,414.84                |
| 01/30/17             | 70002086             | Daniel's Menswear                        | AP       | CAFMA          | \$1,293.00                |
| 01/30/17             | 70002087             | DES - Unemployement Tax                  | AP       | CAFMA          | \$63.35                   |
| 01/30/17             | 70002088             | Dish Network                             | AP       | CAFMA          | \$103.04                  |
| 01/30/17             | 70002089             | Entenmann-Rovin Co.                      | AP       | CAFMA          | \$988.00                  |
| 01/30/17             | 70002090             | IK, LLC                                  | AP       | CAFMA          | \$392.98                  |
| 01/30/17             | 70002091             | Freightliner of AZ, LLC                  | AP       | CAFMA          | \$446.61                  |
| 01/30/17             | 70002092             | Galpin Ford, Inc.                        | AP       | CAFMA          | \$602.50                  |
| 01/30/17             | 70002093             | W.W. Grainger, Inc.                      | AP       | CAFMA          | \$231.98                  |
| 01/30/17             | 70002094             | Granite Basin Roofing, Inc               | AP       | CAFMA          | \$28,871.20               |
| 01/30/17             | 70002095             | Healthcare Medical Waste Svcs            | AP       | CAFMA          | \$52.91                   |
| 01/30/17             | 70002096             | Hillyard-Flagstaff                       | AP       | CAFMA          | \$192.54                  |
| 01/30/17             | 70002097             | Interstate Batteries                     | AP       | CAFMA          | \$272.88                  |
| 01/30/17             | 70002098             | LASSILA LIQUID WASTE DISPOSAL,           | AP       | CAFMA          | \$708.00                  |
| 01/30/17             | 70002099             | Melcher Printing, Inc.                   | AP       | CAFMA          | \$27.30                   |
| 01/30/17<br>01/30/17 | 70002100             | Municipal Emergency Svcs Inc             | AP       | CAFMA          | \$515.00                  |
| 01/30/17             | 70002101             | Med-Tech Resource Inc<br>NAPA Auto Parts | AP<br>AP | CAFMA<br>CAFMA | \$2,338.03<br>\$111.78    |
| 01/30/17             | 70002102<br>70002103 | Prescott Winlectric Co.                  | AP<br>AP | CAFMA          | \$385.23                  |
| 01/30/17             | 70002103             | Provantage                               | AP       | CAFMA          | \$303.23<br>\$118.47      |
| 01/30/17             | 70002105             | Prescott Steel & Welding                 | AP       | CAFMA          | \$148.06                  |
| 01/30/17             | 70002106             | Public Safety Personnel Retire           | AP       | CAFMA          | \$132,181.01              |
| 01/30/17             | 70002107             | Prescott Valley Ace Hardware             | AP       | CAFMA          | \$9.42                    |
| 01/30/17             | 70002108             | PV Economic Development Found            | AP       | CAFMA          | \$50.00                   |
| 01/30/17             | 70002109             | Sams Club                                | AP       | CAFMA          | \$20,910.15               |
| 01/30/17             | 70002110             | Sharp Business Systems                   | AP       | CAFMA          | \$35.78                   |
| 01/30/17             | 70002111             | Signs Plus                               | AP       | CAFMA          | \$426.78                  |
| 01/30/17             | 70002112             | Besonson Tools LLC                       | AP       | CAFMA          | \$102.93                  |
| 01/30/17             | 70002113             | Spartan Motors, Inc.                     | AP       | CAFMA          | \$49.91                   |
| 01/30/17             | 70002114             | Staples Contract & Commerc.Inc           | AP       | CAFMA          | \$4,695.73                |
| 01/30/17             | 70002116             | Standard Insurance Group                 | AP       | CAFMA          | \$1,325.40                |
| 01/30/17             | 70002117             | SymbolArts, LLC                          | AP       | CAFMA          | \$93.60                   |
| 01/30/17             | 70002118             | Tessco, Inc.                             | AP       | CAFMA          | \$93.56                   |
| 01/30/17             | 70002119             | Town of Prescott Valley                  | AP       | CAFMA          | \$678.35                  |
| 01/30/17             | 70002120             | Unisource Energy Services                | AP       | CAFMA          | \$1,342.05                |
| 01/30/17             | 70002122             | United Disposal, Inc                     | AP       | CAFMA          | \$180.00                  |

#### BR Checks and Charges Cleared

| CAFMA    | General Fund | General Fund                   |        |         | 1100         |
|----------|--------------|--------------------------------|--------|---------|--------------|
| Date     | Document     | Description                    | Module | Company | Amount       |
| 01/30/17 | 70002123     | University Termite & Pest Cont | AP     | CAFMA   | \$500.00     |
| 01/30/17 | 70002124     | Verizon Wireless               | AP     | CAFMA   | \$2,951.42   |
| 01/30/17 | 70002125     | US Bank Voyager Fleet Systems  | AP     | CAFMA   | \$8,279.10   |
| 01/30/17 | 70002126     | Witmer Public Safety           | AP     | CAFMA   | \$5,220.00   |
| 01/30/17 | 70002127     | Yavapai Fleet & Industrial War | AP     | CAFMA   | \$315.33     |
| 01/30/17 | 70002128     | Zebrascapes LLC                | AP     | CAFMA   | \$285.00     |
| 02/01/17 | 70001779     | Signs & Shapes Int'l           | AP     | CAFMA   | (\$564.00)   |
| 02/01/17 | 70001918     | Arizona Fire District Associat | AP     | CAFMA   | (\$2,030.00) |
| 02/06/17 | 70002056     | Active911, Inc.                | AP     | CAFMA   | (\$399.50)   |
| 02/13/17 | 70002129     | A-1 Bulk Water Delivery Sv Inc | AP     | CAFMA   | \$200.00     |
| 02/13/17 | 70002130     | A2Z Home Center, LLC           | AP     | CAFMA   | \$85.44      |
| 02/13/17 | 70002131     | Able Saw, LLC                  | AP     | CAFMA   | \$33.11      |
| 02/13/17 | 70002132     | AZ General/Ace Hardware        | AP     | CAFMA   | \$127.13     |
| 02/13/17 | 70002133     | Little England LLC             | AP     | CAFMA   | \$83.32      |
| 02/13/17 | 70002134     | American Fence Co, Inc         | AP     | CAFMA   | \$241.66     |
| 02/13/17 | 70002135     | APS                            | AP     | CAFMA   | \$3,307.26   |
| 02/13/17 | 70002137     | Arizona Department of Revenue  | AP     | CAFMA   | \$1,008.99   |
| 02/13/17 | 70002138     | Arizona Fire District Associat | AP     | CAFMA   | \$2,030.00   |
| 02/13/17 | 70002139     | Arrow International, Inc.      | AP     | CAFMA   | \$1,180.39   |
| 02/13/17 | 70002140     | Arizona State Land Dept.       | AP     | CAFMA   | \$2,400.00   |
| 02/13/17 | 70002141     | Bennett Oil                    | AP     | CAFMA   | \$2,102.76   |
| 02/13/17 | 70002142     | Bound Tree Medical LLC         | AP     | CAFMA   | \$11,375.58  |
| 02/13/17 | 70002144     | B & W Fire Security Systems    | AP     | CAFMA   | \$504.00     |
| 02/13/17 | 70002145     | Cable One Business             | AP     | CAFMA   | \$177.36     |
| 02/13/17 | 70002146     | Cable One Business             | AP     | CAFMA   | \$26.10      |
| 02/13/17 | 70002147     | CareScape, Inc                 | AP     | CAFMA   | \$385.00     |
| 02/13/17 | 70002148     | CenturyLink                    | AP     | CAFMA   | \$943.36     |
| 02/13/17 | 70002149     | Chase Bank                     | AP     | CAFMA   | \$386,544.43 |
| 02/13/17 | 70002151     | City of Prescott               | AP     | CAFMA   | \$138.77     |
| 02/13/17 | 70002152     | Cummins Rocky Mountain LLC     | AP     | CAFMA   | \$3,965.82   |
| 02/13/17 | 70002154     | Curtis Tools for Heroes        | AP     | CAFMA   | \$399.76     |
| 02/13/17 | 70002155     | CYMA Systems, Inc.             | AP     | CAFMA   | \$4,939.15   |
| 02/13/17 | 70002156     | Dish Network                   | AP     | CAFMA   | \$5.00       |
| 02/13/17 | 70002157     | FASTENAL                       | AP     | CAFMA   | \$15.93      |
| 02/13/17 | 70002158     | Freightliner of AZ, LLC        | AP     | CAFMA   | \$422.48     |
| 02/13/17 | 70002159     | Galpin Ford, Inc.              | AP     | CAFMA   | \$151.23     |
| 02/13/17 | 70002160     | Globalstar                     | AP     | CAFMA   | \$103.75     |
| 02/13/17 | 70002161     | Granite Basin Roofing, Inc     | AP     | CAFMA   | \$636.83     |
| 02/13/17 | 70002162     | Hillyard-Flagstaff             | AP     | CAFMA   | \$498.81     |
| 02/13/17 | 70002163     | Interstate Batteries           | AP     | CAFMA   | \$214.55     |
| 02/13/17 | 70002164     | Kendhammer and Partners, LLP   | AP     | CAFMA   | \$1,988.43   |
| 02/13/17 | 70002165     | Life Line Ambulance Service    | AP     | CAFMA   | \$1,404.00   |
| 02/13/17 | 70002166     | Matheson Tri-Gas, Inc.         | AP     | CAFMA   | \$221.34     |
| 02/13/17 | 70002167     | Melcher Printing, Inc.         | AP     | CAFMA   | \$234.32     |
| 02/13/17 | 70002168     | Mitchell Repair Info. Comp LLC | AP     | CAFMA   | \$356.23     |
| 02/13/17 | 70002169     | NAPA Auto Parts                | AP     | CAFMA   | \$958.42     |
| 02/13/17 | 70002171     | National Fire Codes            | AP     | CAFMA   | \$1,345.50   |
| 02/13/17 | 70002172     | Henning, Jeff                  | AP     | CAFMA   | \$450.00     |
| 02/13/17 | 70002173     | O'Reilly Auto Parts            | AP     | CAFMA   | \$215.09     |
| 02/13/17 | 70002174     | SLG Enterprises, LLC           | AP     | CAFMA   | \$915.00     |
| 02/13/17 | 70002175     | Public Safety Personnel Retire | AP     | CAFMA   | \$133,398.64 |
| 02/13/17 | 70002176     | Prescott Valley Ace Hardware   | AP     | CAFMA   | \$71.33      |
| 02/13/17 | 70002178     | PV Economic Development Found  | AP     | CAFMA   | \$1,000.00   |
| 02/13/17 | 70002179     | R and R Auto and Truck Parts   | AP     | CAFMA   | \$13.09      |
| 02/13/17 | 70002180     | SC Audit & Accounting Solution | AP     | CAFMA   | \$1,820.00   |
| 02/13/17 | 70002181     | Signs & Shapes Int'l           | AP     | CAFMA   | \$564.00     |
| 02/13/17 | 70002182     | Besonson Tools LLC             | AP     | CAFMA   | \$46.05      |
| 02/13/17 | 70002183     | Spartan Motors, Inc.           | AP     | CAFMA   | \$82.45      |
| 02/13/17 | 70002184     | SPE Systems, Inc               | AP     | CAFMA   | \$1,280.00   |
| 02/13/17 | 70002185     | Staples Contract & Commerc.Inc | AP     | CAFMA   | \$731.08     |
| 02/13/17 | 70002186     | Sunstate Equipment Co          | AP     | CAFMA   | \$1,838.89   |
| 02/13/17 | 70002187     | Tessco, Inc.                   | AP     | CAFMA   | \$557.20     |

#### BR Checks and Charges Cleared

| CAFMA    | General Fund | General Fund                   |                                   |         | 1100           |
|----------|--------------|--------------------------------|-----------------------------------|---------|----------------|
| Date     | Document     | Description                    | Module                            | Company | Amount         |
| 02/13/17 | 70002188     | Town of Prescott Valley        | AP                                | CAFMA   | \$195.70       |
| 02/13/17 | 70002189     | Tri-City Towing, Inc           | AP                                | CAFMA   | \$2,300.00     |
| 02/13/17 | 70002190     | Universal Background Screening | AP                                | CAFMA   | \$60.00        |
| 02/13/17 | 70002191     | Unisource Energy Services      | AP                                | CAFMA   | \$2,285.33     |
| 02/13/17 | 70002192     | Vern Lewis Welding Supply Inc  | AP                                | CAFMA   | \$8.18         |
| 02/13/17 | 70002193     | Verizon Wireless               | AP                                | CAFMA   | \$3,661.33     |
| 02/13/17 | 70002194     | Western Shelter Systems        | AP                                | CAFMA   | \$168.31       |
| 02/13/17 | 70002195     | W.W.WILLIAMS                   | AP                                | CAFMA   | \$4,321.40     |
| 02/13/17 | 70002196     | Xerox Corporation              | AP                                | CAFMA   | \$853.68       |
| 02/13/17 | 70002197     | Yavapai Fleet & Industrial War | AP                                | CAFMA   | \$397.89       |
| 02/13/17 | 70002199     | Zebrascapes LLC                | AP                                | CAFMA   | \$165.00       |
| 02/27/17 | 70002216     | Chase Bank                     | AP                                | CAFMA   | \$394,620.77   |
| 02/27/17 | 70002218     | Chase Card Services            | AP                                | CAFMA   | \$22,739.78    |
|          |              |                                | TOTAL CHECKS AND CHARGES CLEARED: |         | \$1,421,226.92 |

#### BR Checks and Charges Outstanding

| CAFMA    | General Fund | General Fund                   |                     |                    | 1100         |
|----------|--------------|--------------------------------|---------------------|--------------------|--------------|
| Date     | Document     | Description                    | Module              | Company            | Amount       |
| 02/27/17 | 70002200     | 360 Business Products          | AP                  | CAFMA              | \$97.83      |
| 02/27/17 | 70002201     | A&B Sign Company               | AP                  | CAFMA              | \$1,473.99   |
| 02/27/17 | 70002202     | American Express, Inc.         | AP                  | CAFMA              | \$1,209.07   |
| 02/27/17 | 70002203     | American Fence Co, Inc         | AP                  | CAFMA              | \$825.40     |
| 02/27/17 | 70002204     | APS                            | AP                  | CAFMA              | \$10,005.35  |
| 02/27/17 | 70002206     | Auto Trim Plus LLC             | AP                  | CAFMA              | \$181.26     |
| 02/27/17 | 70002207     | Bennett Oil                    | AP                  | CAFMA              | \$374.66     |
| 02/27/17 | 70002208     | Bobby Morgan                   | AP                  | CAFMA              | \$1,582.62   |
| 02/27/17 | 70002209     | Bound Tree Medical LLC         | AP                  | CAFMA              | \$7,824.42   |
| 02/27/17 | 70002212     | Carquest Auto Parts, LLC       | AP                  | CAFMA              | \$31.11      |
| 02/27/17 | 70002213     | Cable One Business             | AP                  | CAFMA              | \$915.08     |
| 02/27/17 | 70002214     | CenturyLink                    | AP                  | CAFMA              | \$35.46      |
| 02/27/17 | 70002215     | CenturyLink                    | AP                  | CAFMA              | \$379.47     |
| 02/27/17 | 70002228     | Chino Valley Chamber of Commer | AP                  | CAFMA              | \$100.00     |
| 02/27/17 | 70002229     | City of Prescott               | AP                  | CAFMA              | \$34,047.07  |
| 02/27/17 | 70002230     | City of Prescott               | AP                  | CAFMA              | \$143.14     |
| 02/27/17 | 70002231     | FEDEX                          | AP                  | CAFMA              | \$14.03      |
| 02/27/17 | 70002232     | Freightliner of AZ, LLC        | AP                  | CAFMA              | \$524.96     |
| 02/27/17 | 70002233     | Healthcare Medical Waste Svcs  | AP                  | CAFMA              | \$140.00     |
| 02/27/17 | 70002234     | Kronos Incorporated            | AP                  | CAFMA              | \$2,850.00   |
| 02/27/17 | 70002235     | MerIt Technology Partners      | AP                  | CAFMA              | \$7,741.98   |
| 02/27/17 | 70002236     | Motorola Solutions, Inc        | AP                  | CAFMA              | \$170.08     |
| 02/27/17 | 70002237     | NextCare Arizona LLC           | AP                  | CAFMA              | \$334.00     |
| 02/27/17 | 70002238     | NAEMS                          | AP                  | CAFMA              | \$50.00      |
| 02/27/17 | 70002239     | Paymaster Checkwriter Co.      | AP                  | CAFMA              | \$579.44     |
| 02/27/17 | 70002240     | Physio Control Inc             | AP                  | CAFMA              | \$6,447.48   |
| 02/27/17 | 70002241     | Pinon Painting LLC             | AP                  | CAFMA              | \$2,840.00   |
| 02/27/17 | 70002242     | Prescott Steel & Welding       | AP                  | CAFMA              | \$19.02      |
| 02/27/17 | 70002243     | Public Safety Personnel Retire | AP                  | CAFMA              | \$136,441.45 |
| 02/27/17 | 70002244     | SLEC                           | AP                  | CAFMA              | \$2,114.65   |
| 02/27/17 | 70002245     | SPE Systems, Inc               | AP                  | CAFMA              | \$5,010.00   |
| 02/27/17 | 70002246     | Staples Contract & Commerc.Inc | AP                  | CAFMA              | \$1,644.08   |
| 02/27/17 | 70002247     | SymbolArts, LLC                | AP                  | CAFMA              | \$225.85     |
| 02/27/17 | 70002248     | Town of Prescott Valley        | AP                  | CAFMA              | \$637.71     |
| 02/27/17 | 70002249     | Unisource Energy Services      | AP                  | CAFMA              | \$311.43     |
| 02/27/17 | 70002250     | United Disposal, Inc           | AP                  | CAFMA              | \$180.00     |
| 02/27/17 | 70002251     | Yavapai Co Comm. College Distr | AP                  | CAFMA              | \$1,540.00   |
| 02/27/17 | 70002252     | York                           | AP                  | CAFMA              | \$13.77      |
| 02/27/17 | 70002253     | Zebrascapes LLC                | AP                  | CAFMA              | \$1,225.00   |
|          |              |                                | TOTAL CHECKS AND CH | ARGES OUTSTANDING: | \$230,280.86 |

#### BR Deposits and Credits Cleared

| CAFMA                | General Fund  Document | General Fund       |          |                | 1100                     |
|----------------------|------------------------|--------------------|----------|----------------|--------------------------|
| Date                 |                        | Description        | Module   | Company        | Amount                   |
| 02/06/17             | 0246                   | Deposit            | AR       | CAFMA          | \$127.90                 |
| 02/06/17             | 0247                   | Deposit            | AR       | CAFMA          | \$87.51                  |
| 02/06/17             | 0248                   | Deposit            | AR       | CAFMA          | \$4,767.91               |
| 02/06/17             | 0249                   | Deposit            | AR       | CAFMA          | \$1,514.59               |
| 02/06/17             | 0250                   | Deposit            | AR       | CAFMA          | \$46.15                  |
| 02/06/17             | 0251                   | Deposit            | AR       | CAFMA          | \$1,535.97               |
| 02/06/17             | 0252                   | Deposit            | AR       | CAFMA          | \$511.96                 |
| 02/06/17             | 0253                   | Deposit            | AR       | CAFMA          | \$533.91                 |
| 02/06/17             | 0254                   | Deposit            | AR       | CAFMA          | \$260.00                 |
| 02/06/17             | 0255                   | Deposit            | AR       | CAFMA          | \$260.00                 |
| 02/06/17             | 0256                   | Deposit            | AR       | CAFMA          | \$260.00                 |
| 02/06/17             | 0257                   | Deposit            | AR       | CAFMA          | \$150.00                 |
| 02/06/17             | 0258                   | Deposit            | AR       | CAFMA          | \$85.68                  |
| 02/06/17             | 0259                   | Deposit            | AR       | CAFMA          | \$150.00                 |
| 02/06/17<br>02/06/17 | 0260                   | Deposit            | AR<br>AR | CAFMA<br>CAFMA | \$260.00<br>\$260.00     |
| 02/06/17             | 0261<br>0262           | Deposit<br>Deposit | AR       | CAFMA          | \$85.68                  |
| 02/06/17             | 0263                   | Deposit            | AR       | CAFMA          | \$260.00                 |
| 02/06/17             | 0264                   | Deposit            | AR       | CAFMA          | \$260.00                 |
| 02/06/17             | 0265                   | Deposit            | AR       | CAFMA          | \$150.00                 |
| 02/06/17             | 0266                   | Deposit            | AR       | CAFMA          | \$70.38                  |
| 02/06/17             | 0267                   | Deposit            | AR       | CAFMA          | \$260.00                 |
| 02/06/17             | 0268                   | Deposit            | AR       | CAFMA          | \$85.68                  |
| 02/06/17             | 0269                   | Deposit            | AR       | CAFMA          | \$260.00                 |
| 02/06/17             | 0270                   | Deposit            | AR       | CAFMA          | \$260.00                 |
| 02/06/17             | 0271                   | Deposit            | AR       | CAFMA          | \$260.00                 |
| 02/06/17             | 0272                   | Deposit            | AR       | CAFMA          | \$6,525.69               |
| 02/13/17             | 0273                   | Deposit            | AR       | CAFMA          | \$899.33                 |
| 02/13/17             | 0274                   | Deposit            | AR       | CAFMA          | \$68.01                  |
| 02/13/17             | 0275                   | Deposit            | AR       | CAFMA          | \$516.00                 |
| 02/13/17             | 0276                   | Deposit            | AR       | CAFMA          | \$3,231.24               |
| 02/13/17             | 0277                   | Deposit            | AR       | CAFMA          | \$4,805.08               |
| 02/13/17             | 0278                   | Deposit            | AR       | CAFMA          | \$47.82                  |
| 02/13/17<br>02/13/17 | 0279<br>0280           | Deposit            | AR<br>AR | CAFMA<br>CAFMA | \$1,477.64<br>\$75.00    |
| 02/13/17             | 0280                   | Deposit<br>Deposit | AR       | CAFMA          | \$39.59                  |
| 02/13/17             | 0282                   | Deposit            | AR       | CAFMA          | \$356.46                 |
| 02/13/17             | 0283                   | Deposit            | AR       | CAFMA          | \$1,197.96               |
| 02/13/17             | 0284                   | Deposit            | AR       | CAFMA          | \$1,197.96               |
| 02/13/17             | 0285                   | Deposit            | AR       | CAFMA          | \$356.46                 |
| 02/13/17             | 0286                   | Deposit            | AR       | CAFMA          | \$1,774.12               |
| 02/13/17             | 0287                   | Deposit            | AR       | CAFMA          | \$443.76                 |
| 02/13/17             | 0288                   | Deposit            | AR       | CAFMA          | \$474.36                 |
| 02/13/17             | 0289                   | Deposit            | AR       | CAFMA          | \$511.96                 |
| 02/13/17             | 0290                   | Deposit            | AR       | CAFMA          | \$334.58                 |
| 02/13/17             | 0291                   | Deposit            | AR       | CAFMA          | \$1,660.97               |
| 02/13/17             | 0292                   | Deposit            | AR       | CAFMA          | \$84.18                  |
| 02/27/17             | 0297                   | Deposit            | AR       | CAFMA          | \$380.86                 |
| 02/27/17             | 0298                   | Deposit            | AR       | CAFMA          | \$88.70                  |
| 02/27/17             | 0299                   | Deposit            | AR       | CAFMA          | \$1,516.25               |
| 02/27/17             | 0300                   | Deposit            | AR       | CAFMA          | \$1,550.81               |
| 02/27/17             | 0301                   | Deposit            | AR       | CAFMA          | \$7,906.84<br>\$7,669.35 |
| 02/27/17             | 0302                   | Deposit            | AR<br>AB | CAFMA          | \$7,668.25<br>\$420.50   |
| 02/27/17<br>02/27/17 | 0303<br>0304           | Deposit            | AR<br>AR | CAFMA<br>CAFMA | \$429.50<br>\$575.22     |
| 02/27/17             | 0304                   | Deposit<br>Deposit | AR<br>AR | CAFMA          | \$575.22<br>\$877.68     |
| 02/27/17             | 0306                   | Deposit            | AR       | CAFMA          | \$400.86                 |
| 02/27/17             | 0307                   | Deposit            | AR       | CAFMA          | \$1,089.60               |
| 02/27/17             | 0308                   | Deposit            | AR       | CAFMA          | \$126.44                 |
| 02/27/17             | 0309                   | Deposit            | AR       | CAFMA          | \$1,781.83               |
| 02/27/17             | 0310                   | Deposit            | AR       | CAFMA          | \$242.00                 |
|                      |                        | •                  |          |                | •                        |

#### BR Deposits and Credits Cleared

| CAFMA    | General Fund       | General Fund                  |                  |                                     | 1100         |
|----------|--------------------|-------------------------------|------------------|-------------------------------------|--------------|
| Date     | Document           | Description                   | Module           | Company                             | Amount       |
| 02/27/17 | 0311               | Deposit                       | AR               | CAFMA                               | \$1,069.44   |
| 02/27/17 | 0312               | Deposit                       | AR               | CAFMA                               | \$660.27     |
| 02/27/17 | 0313               | Deposit                       | AR               | CAFMA                               | \$1,197.96   |
| 02/27/17 | 0314               | Deposit                       | AR               | CAFMA                               | \$448.26     |
| 02/27/17 | 0315               | Deposit                       | AR               | CAFMA                               | \$3,124.46   |
| 02/28/17 | Interest-GF        | Interest Revenue General Fund | GL               | CAFMA                               | \$1,959.15   |
| 02/28/17 | Transfer CVFD-CYFD | Transfer from CVFD & CYFD     | GL               | CAFMA                               | \$486,339.42 |
|          |                    |                               | TOTAL DEPOSITS A | TOTAL DEPOSITS AND CREDITS CLEARED: |              |

3/7/17 9:02:41 AM

# **CAFMA-Central Arizona Fire and Medical**

Page: 1

BR Deposits and Credits Outstanding

For the Bank Statement ending:

| Date | Document | Description | Module | Company | Amount |
|------|----------|-------------|--------|---------|--------|

TOTAL DEPOSITS AND CREDITS OUTSTANDING:

# **CAFMA-Central Arizona Fire and Medical**

# Bank Reconciliation Register

| Document Number      | Date                 | BR Status        | Void?    | Description  | Date Cleared         | Amount                   |
|----------------------|----------------------|------------------|----------|--|----------------------|--------------------------|
| MODULE: CHECKS FRO   | M ACCOUNTS PAY       | ABLE             |          |  |                      |                          |
| BANK CONTROL ID: CAI | FMA - GENERAL FUNI   | D                |          |  |                      |                          |
| 70001779             | 02/01/17             | Marked           | Yes      | Signs & Shapes Int'l                                     | 03/07/17             | (\$564.00)               |
| 70001918             | 02/01/17             | Marked           | Yes      | Arizona Fire District Associat                           | 03/07/17             | (\$2,030.00)             |
| 70002056             | 02/06/17             | Marked           | Yes      | Active911, Inc.  | 03/07/17             | (\$399.50)               |
| 70002129             | 02/13/17             | Marked           | No       | A-1 Bulk Water Delivery Sv Inc                           | 03/07/17             | \$200.00                 |
| 70002130             | 02/13/17             | Marked           | No       | A2Z Home Center, LLC                                     | 03/07/17             | \$85.44                  |
| 70002131             | 02/13/17             | Marked           | No       | Able Saw, LLC  | 03/07/17             | \$33.11                  |
| 70002132<br>70002133 | 02/13/17<br>02/13/17 | Marked<br>Marked | No<br>No | AZ General/Ace Hardware Little England LLC               | 03/07/17<br>03/07/17 | \$127.13<br>\$83.32      |
| 70002133             | 02/13/17             | Marked           | No       | American Fence Co, Inc                                   | 03/07/17             | \$241.66                 |
| 70002134             | 02/13/17             | Marked           | No       | APS  | 03/07/17             | \$3,307.26               |
| 70002137             | 02/13/17             | Marked           | No       | Arizona Department of Revenue                            | 03/07/17             | \$1,008.99               |
| 70002138             | 02/13/17             | Marked           | No       | Arizona Fire District Associat                           | 03/07/17             | \$2,030.00               |
| 70002139             | 02/13/17             | Marked           | No       | Arrow International, Inc.                                | 03/07/17             | \$1,180.39               |
| 70002140             | 02/13/17             | Marked           | No       | Arizona State Land Dept.                                 | 03/07/17             | \$2,400.00               |
| 70002141             | 02/13/17             | Marked           | No       | Bennett Oil  | 03/07/17             | \$2,102.76               |
| 70002142             | 02/13/17             | Marked           | No       | Bound Tree Medical LLC                                   | 03/07/17             | \$11,375.58              |
| 70002144             | 02/13/17             | Marked           | No       | B & W Fire Security Systems                              | 03/07/17             | \$504.00                 |
| 70002145             | 02/13/17             | Marked           | No       | Cable One Business                                       | 03/07/17             | \$177.36                 |
| 70002146             | 02/13/17             | Marked           | No       | Cable One Business                                       | 03/07/17             | \$26.10                  |
| 70002147             | 02/13/17             | Marked           | No       | CareScape, Inc   | 03/07/17             | \$385.00                 |
| 70002148             | 02/13/17<br>02/13/17 | Marked<br>Marked | No       | CenturyLink  | 03/07/17<br>03/07/17 | \$943.36                 |
| 70002149<br>70002151 | 02/13/17             | Marked           | No<br>No | Chase Bank City of Prescott                              | 03/07/17             | \$386,544.43<br>\$138.77 |
| 70002151             | 02/13/17             | Marked           | No       | Cummins Rocky Mountain LLC                               | 03/07/17             | \$3,965.82               |
| 70002152             | 02/13/17             | Marked           | No       | Curtis Tools for Heroes                                  | 03/07/17             | \$399.76                 |
| 70002155             | 02/13/17             | Marked           | No       | CYMA Systems, Inc.                                       | 03/07/17             | \$4,939.15               |
| 70002156             | 02/13/17             | Marked           | No       | Dish Network   | 03/07/17             | \$5.00                   |
| 70002157             | 02/13/17             | Marked           | No       | FASTENAL   | 03/07/17             | \$15.93                  |
| 70002158             | 02/13/17             | Marked           | No       | Freightliner of AZ, LLC                                  | 03/07/17             | \$422.48                 |
| 70002159             | 02/13/17             | Marked           | No       | Galpin Ford, Inc.  | 03/07/17             | \$151.23                 |
| 70002160             | 02/13/17             | Marked           | No       | Globalstar   | 03/07/17             | \$103.75                 |
| 70002161             | 02/13/17             | Marked           | No       | Granite Basin Roofing, Inc                               | 03/07/17             | \$636.83                 |
| 70002162             | 02/13/17             | Marked           | No       | Hillyard-Flagstaff                                       | 03/07/17             | \$498.81                 |
| 70002163             | 02/13/17             | Marked           | No       | Interstate Batteries                                     | 03/07/17             | \$214.55                 |
| 70002164<br>70002165 | 02/13/17<br>02/13/17 | Marked<br>Marked | No<br>No | Kendhammer and Partners, LLP Life Line Ambulance Service | 03/07/17<br>03/07/17 | \$1,988.43<br>\$1,404.00 |
| 70002165             | 02/13/17             | Marked           | No       | Matheson Tri-Gas, Inc.                                   | 03/07/17             | \$1,404.00<br>\$221.34   |
| 70002160             | 02/13/17             | Marked           | No       | Melcher Printing, Inc.                                   | 03/07/17             | \$234.32                 |
| 70002168             | 02/13/17             | Marked           | No       | Mitchell Repair Info. Comp LLC                           | 03/07/17             | \$356.23                 |
| 70002169             | 02/13/17             | Marked           | No       | NAPA Auto Parts  | 03/07/17             | \$958.42                 |
| 70002171             | 02/13/17             | Marked           | No       | National Fire Codes                                      | 03/07/17             | \$1,345.50               |
| 70002172             | 02/13/17             | Marked           | No       | Henning,Jeff   | 03/07/17             | \$450.00                 |
| 70002173             | 02/13/17             | Marked           | No       | O'Reilly Auto Parts                                      | 03/07/17             | \$215.09                 |
| 70002174             | 02/13/17             | Marked           | No       | SLG Enterprises, LLC                                     | 03/07/17             | \$915.00                 |
| 70002175             | 02/13/17             | Marked           | No       | Public Safety Personnel Retire                           | 03/07/17             | \$133,398.64             |
| 70002176             | 02/13/17             | Marked           | No       | Prescott Valley Ace Hardware                             | 03/07/17             | \$71.33                  |
| 70002178             | 02/13/17             | Marked           | No       | PV Economic Development Found                            | 03/07/17             | \$1,000.00               |
| 70002179             | 02/13/17             | Marked<br>Marked | No       | R and R Auto and Truck Parts                             | 03/07/17             | \$13.09<br>\$1.830.00    |
| 70002180<br>70002181 | 02/13/17<br>02/13/17 | Marked<br>Marked | No<br>No | SC Audit & Accounting Solution Signs & Shapes Int'l      | 03/07/17<br>03/07/17 | \$1,820.00<br>\$564.00   |
| 70002181             | 02/13/17             | Marked           | No       | Besonson Tools LLC                                       | 03/07/17             | \$46.05                  |
| 70002183             | 02/13/17             | Marked           | No       | Spartan Motors, Inc.                                     | 03/07/17             | \$82.45                  |
| 70002184             | 02/13/17             | Marked           | No       | SPE Systems, Inc   | 03/07/17             | \$1,280.00               |
| 70002185             | 02/13/17             | Marked           | No       | Staples Contract & Commerc.Inc                           | 03/07/17             | \$731.08                 |
| 70002186             | 02/13/17             | Marked           | No       | Sunstate Equipment Co                                    | 03/07/17             | \$1,838.89               |
| 70002187             | 02/13/17             | Marked           | No       | Tessco, Inc.   | 03/07/17             | \$557.20                 |
| 70002188             | 02/13/17             | Marked           | No       | Town of Prescott Valley                                  | 03/07/17             | \$195.70                 |
| 70002189             | 02/13/17             | Marked           | No       | Tri-City Towing, Inc                                     | 03/07/17             | \$2,300.00               |
| 70002190             | 02/13/17             | Marked           | No       | Universal Background Screening                           | 03/07/17             | \$60.00                  |
| 70002191             | 02/13/17             | Marked           | No       | Unisource Energy Services                                | 03/07/17             | \$2,285.33               |
| 70002192             | 02/13/17             | Marked           | No       | Vern Lewis Welding Supply Inc                            | 03/07/17             | \$8.18                   |
| 70002193             | 02/13/17             | Marked           | No       | Verizon Wireless   | 03/07/17             | \$3,661.33               |

0247

0248

0249

0250

0251

0252

0253

0254

0255

02/06/17

02/06/17

02/06/17

02/06/17

02/06/17

02/06/17

02/06/17

02/06/17

02/06/17

Marked

Marked

Marked

Marked

Marked

Marked

Marked

Marked

Marked

#### **CAFMA-Central Arizona Fire and Medical**

#### Bank Reconciliation Register

| Document Number      | Date                 | BR Status              | Void?    | Description                             | Date Cleared        | Amount                            |
|----------------------|----------------------|------------------------|----------|---|---------------------|-----------------------------------|
| MODULE: CHECKS FROM  | M ACCOUNTS PAY       | ABLE                   |          |   |                     |                                   |
| BANK CONTROL ID: CAF | MA - GENERAL FUN     | D                      |          |   |                     | (CONTINUED)                       |
| 70002194             | 02/13/17             | Marked                 | No       | Western Shelter Systems                 | 03/07/17            | \$168.31                          |
| 70002195             | 02/13/17             | Marked                 | No       | W.W.WILLIAMS                            | 03/07/17            | \$4,321.40                        |
| 70002196             | 02/13/17             | Marked                 | No       | Xerox Corporation                       | 03/07/17            | \$853.68                          |
| 70002197             | 02/13/17             | Marked                 | No       | Yavapai Fleet & Industrial War          | 03/07/17            | \$397.89                          |
| 70002199             | 02/13/17             | Marked                 | No       | Zebrascapes LLC                         | 03/07/17            | \$165.00                          |
| 70002200             | 02/27/17             | Retrieved              | No       | 360 Business Products                   |                     | \$97.83                           |
| 70002201             | 02/27/17             | Retrieved              | No       | A&B Sign Company                        |                     | \$1,473.99                        |
| 70002202             | 02/27/17             | Retrieved              | No       | American Express, Inc.                  |                     | \$1,209.07                        |
| 70002203             | 02/27/17             | Retrieved              | No       | American Fence Co, Inc                  |                     | \$825.40                          |
| 70002204             | 02/27/17             | Retrieved              | No       | APS                                     |                     | \$10,005.35                       |
| 70002206             | 02/27/17             | Retrieved              | No       | Auto Trim Plus LLC                      |                     | \$181.26                          |
| 70002207             | 02/27/17             | Retrieved              | No       | Bennett Oil                             |                     | \$374.66                          |
| 70002208             | 02/27/17             | Retrieved              | No       | Bobby Morgan                            |                     | \$1,582.62                        |
| 70002209             | 02/27/17             | Retrieved              | No       | Bound Tree Medical LLC                  |                     | \$7,824.42                        |
| 70002212             | 02/27/17             | Retrieved              | No       | Carquest Auto Parts, LLC                |                     | \$31.11                           |
| 70002213             | 02/27/17             | Retrieved              | No       | Cable One Business                      |                     | \$915.08                          |
| 70002214             | 02/27/17             | Retrieved              | No       | CenturyLink                             |                     | \$35.46                           |
| 70002215             | 02/27/17             | Retrieved              | No       | CenturyLink                             |                     | \$379.47                          |
| 70002216             | 02/27/17             | Marked                 | No       | Chase Bank                              | 03/07/17            | \$394,620.77                      |
| 70002218             | 02/27/17             | Marked                 | No       | Chase Card Services                     | 03/07/17            | \$22,739.78                       |
| 70002228             | 02/27/17             | Retrieved              | No       | Chino Valley Chamber of Commer          |                     | \$100.00                          |
| 70002229             | 02/27/17             | Retrieved              | No       | City of Prescott                        |                     | \$34,047.07                       |
| 70002230             | 02/27/17             | Retrieved              | No       | City of Prescott                        |                     | \$143.14                          |
| 70002231             | 02/27/17             | Retrieved              | No       | FEDEX                                   |                     | \$14.03                           |
| 70002232             | 02/27/17             | Retrieved              | No       | Freightliner of AZ, LLC                 |                     | \$524.96                          |
| 70002233             | 02/27/17             | Retrieved              | No       | Healthcare Medical Waste Svcs           |                     | \$140.00                          |
| 70002234             | 02/27/17             | Retrieved              | No       | Kronos Incorporated                     |                     | \$2,850.00                        |
| 70002235             | 02/27/17             | Retrieved              | No       | Merlt Technology Partners               |                     | \$7,741.98                        |
| 70002236             | 02/27/17             | Retrieved              | No       | Motorola Solutions, Inc                 |                     | \$170.08                          |
| 70002237             | 02/27/17             | Retrieved              | No       | NextCare Arizona LLC                    |                     | \$334.00                          |
| 70002238             | 02/27/17             | Retrieved              | No       | NAEMS                                   |                     | \$50.00                           |
| 70002239             | 02/27/17             | Retrieved              | No       | Paymaster Checkwriter Co.               |                     | \$579.44                          |
| 70002240             | 02/27/17             | Retrieved              | No       | Physio Control Inc                      |                     | \$6,447.48                        |
| 70002241             | 02/27/17             | Retrieved              | No       | Pinon Painting LLC                      |                     | \$2,840.00                        |
| 70002242             | 02/27/17             | Retrieved              | No       | Prescott Steel & Welding                |                     | \$19.02                           |
| 70002243             | 02/27/17             | Retrieved              | No       | Public Safety Personnel Retire          |                     | \$136,441.45                      |
| 70002244             | 02/27/17             | Retrieved              | No       | SLEC                                    |                     | \$2,114.65                        |
| 70002245             | 02/27/17             | Retrieved              | No       | SPE Systems, Inc                        |                     | \$5,010.00                        |
| 70002246             | 02/27/17             | Retrieved              | No       | Staples Contract & Commerc.Inc          |                     | \$1,644.08                        |
| 70002247<br>70002248 | 02/27/17<br>02/27/17 | Retrieved<br>Retrieved | No<br>No | SymbolArts, LLC Town of Prescott Valley |                     | \$225.85<br>\$637.71              |
| 70002248             | 02/27/17             | Retrieved              | No       | Unisource Energy Services               |                     | \$311.43                          |
| 70002249             | 02/27/17             | Retrieved              | No       | United Disposal, Inc                    |                     | \$311. <del>4</del> 3<br>\$180.00 |
| 70002250             | 02/27/17             | Retrieved              | No       | Yavapai Co Comm. College Distr          |                     | \$1,540.00                        |
| 70002251             | 02/27/17             | Retrieved              | No       | York                                    |                     | \$1,540.00                        |
| 70002252             | 02/27/17             | Retrieved              | No       | Zebrascapes LLC                         |                     | \$1,225.00                        |
| 10002200             | 02/2////             | rtoulovou              | 110      | Lobidocapoo LEO                         | SUB TOTAL FOR BANK: | \$1,232,803.76                    |
|                      |                      |                        |          |   | TOTAL FOR MODULE:   | \$1,232,803.76                    |
|                      |                      |                        |          |   |                     | ,,                                |
| MODULE: DEPOSITS FRO |                      |                        |          |   |                     |                                   |
| BANK CONTROL ID: CAF |                      |                        |          |   |                     | <b>.</b>                          |
| 0246                 | 02/06/17             | Marked<br>Marked       | No       | Deposit                                 | 03/07/17            | \$127.90<br>\$97.51               |

Deposit

Deposit

Deposit

Deposit

Deposit

Deposit

Deposit

Deposit

Deposit

No

No

No

No

No

No

No

No

No

03/07/17

03/07/17

03/07/17

03/07/17

03/07/17

03/07/17

03/07/17

03/07/17

03/07/17

\$87.51

\$46.15

\$511.96

\$533.91

\$260.00

\$260.00

\$4,767.91

\$1,514.59

\$1,535.97

# **CAFMA-Central Arizona Fire and Medical**

Bank Reconciliation Register

| Document Number      | Date                 | BR Status        | Void?    | Description        | Date Cleared         | Amount                 |
|----------------------|----------------------|------------------|----------|--------------------|----------------------|------------------------|
| MODULE: DEPOSITS FR  | OM ACCOUNTS RI       | ECEIVABLE        |          |                    |                      |                        |
| BANK CONTROL ID: CAF |                      |                  |          |                    |                      | (CONTINUED)            |
| 0256                 | 02/06/17             | Marked           | No       | Deposit            | 03/07/17             | \$260.00               |
| 0257                 | 02/06/17             | Marked           | No       | Deposit            | 03/07/17             | \$150.00               |
| 0258                 | 02/06/17             | Marked           | No       | Deposit            | 03/07/17             | \$85.68                |
| 0259                 | 02/06/17             | Marked           | No       | Deposit            | 03/07/17             | \$150.00               |
| 0260                 | 02/06/17             | Marked           | No       | Deposit            | 03/07/17             | \$260.00               |
| 0261                 | 02/06/17             | Marked           | No       | Deposit            | 03/07/17             | \$260.00               |
| 0262                 | 02/06/17<br>02/06/17 | Marked           | No       | Deposit            | 03/07/17             | \$85.68                |
| 0263<br>0264         | 02/06/17             | Marked<br>Marked | No       | Deposit            | 03/07/17<br>03/07/17 | \$260.00<br>\$260.00   |
| 0265                 | 02/06/17             | Marked           | No<br>No | Deposit<br>Deposit | 03/07/17             | \$260.00<br>\$150.00   |
| 0266                 | 02/06/17             | Marked           | No       | Deposit            | 03/07/17             | \$70.38                |
| 0267                 | 02/06/17             | Marked           | No       | Deposit            | 03/07/17             | \$260.00               |
| 0268                 | 02/06/17             | Marked           | No       | Deposit            | 03/07/17             | \$85.68                |
| 0269                 | 02/06/17             | Marked           | No       | Deposit            | 03/07/17             | \$260.00               |
| 0270                 | 02/06/17             | Marked           | No       | Deposit            | 03/07/17             | \$260.00               |
| 0271                 | 02/06/17             | Marked           | No       | Deposit            | 03/07/17             | \$260.00               |
| 0272                 | 02/06/17             | Marked           | No       | Deposit            | 03/07/17             | \$6,525.69             |
| 0273                 | 02/13/17             | Marked           | No       | Deposit            | 03/07/17             | \$899.33               |
| 0274                 | 02/13/17             | Marked           | No       | Deposit            | 03/07/17             | \$68.01                |
| 0275                 | 02/13/17             | Marked           | No       | Deposit            | 03/07/17             | \$516.00               |
| 0276                 | 02/13/17             | Marked           | No       | Deposit            | 03/07/17             | \$3,231.24             |
| 0277                 | 02/13/17             | Marked           | No       | Deposit            | 03/07/17             | \$4,805.08             |
| 0278                 | 02/13/17             | Marked           | No       | Deposit            | 03/07/17             | \$47.82                |
| 0279                 | 02/13/17             | Marked           | No       | Deposit            | 03/07/17             | \$1,477.64             |
| 0280                 | 02/13/17             | Marked           | No       | Deposit            | 03/07/17             | \$75.00                |
| 0281                 | 02/13/17             | Marked           | No       | Deposit            | 03/07/17             | \$39.59                |
| 0282                 | 02/13/17             | Marked           | No       | Deposit            | 03/07/17             | \$356.46               |
| 0283                 | 02/13/17             | Marked           | No       | Deposit            | 03/07/17             | \$1,197.96             |
| 0284                 | 02/13/17             | Marked           | No       | Deposit            | 03/07/17             | \$1,197.96             |
| 0285                 | 02/13/17             | Marked           | No       | Deposit            | 03/07/17             | \$356.46               |
| 0286                 | 02/13/17             | Marked           | No       | Deposit            | 03/07/17             | \$1,774.12             |
| 0287                 | 02/13/17             | Marked           | No       | Deposit            | 03/07/17             | \$443.76               |
| 0288<br>0289         | 02/13/17<br>02/13/17 | Marked<br>Marked | No<br>No | Deposit            | 03/07/17<br>03/07/17 | \$474.36<br>\$511.96   |
| 0299                 | 02/13/17             | Marked           | No       | Deposit<br>Deposit | 03/07/17             | \$334.58               |
| 0291                 | 02/13/17             | Marked           | No       | Deposit            | 03/07/17             | \$1,660.97             |
| 0292                 | 02/13/17             | Marked           | No       | Deposit            | 03/07/17             | \$84.18                |
| 0297                 | 02/27/17             | Marked           | No       | Deposit            | 03/07/17             | \$380.86               |
| 0298                 | 02/27/17             | Marked           | No       | Deposit            | 03/07/17             | \$88.70                |
| 0299                 | 02/27/17             | Marked           | No       | Deposit            | 03/07/17             | \$1,516.25             |
| 0300                 | 02/27/17             | Marked           | No       | Deposit            | 03/07/17             | \$1,550.81             |
| 0301                 | 02/27/17             | Marked           | No       | Deposit            | 03/07/17             | \$7,906.84             |
| 0302                 | 02/27/17             | Marked           | No       | Deposit            | 03/07/17             | \$7,668.25             |
| 0303                 | 02/27/17             | Marked           | No       | Deposit            | 03/07/17             | \$429.50               |
| 0304                 | 02/27/17             | Marked           | No       | Deposit            | 03/07/17             | \$575.22               |
| 0305                 | 02/27/17             | Marked           | No       | Deposit            | 03/07/17             | \$877.68               |
| 0306                 | 02/27/17             | Marked           | No       | Deposit            | 03/07/17             | \$400.86               |
| 0307                 | 02/27/17             | Marked           | No       | Deposit            | 03/07/17             | \$1,089.60             |
| 0308                 | 02/27/17             | Marked           | No       | Deposit            | 03/07/17             | \$126.44               |
| 0309                 | 02/27/17             | Marked           | No       | Deposit            | 03/07/17             | \$1,781.83             |
| 0310                 | 02/27/17             | Marked           | No       | Deposit            | 03/07/17             | \$242.00               |
| 0311                 | 02/27/17             | Marked           | No<br>No | Deposit            | 03/07/17             | \$1,069.44<br>\$660.37 |
| 0312<br>0313         | 02/27/17<br>02/27/17 | Marked<br>Marked | No<br>No | Deposit            | 03/07/17<br>03/07/17 | \$660.27<br>\$1,197.96 |
| 0313                 | 02/27/17             | Marked           | No<br>No | Deposit<br>Deposit | 03/07/17             | \$1,197.96<br>\$448.26 |
| 0314                 | 02/27/17             | Marked           | No       | Deposit            | 03/07/17             | \$3,124.46             |
| 3010                 | QZIZII II            | Marked           | 140      | Doposit            | SUB TOTAL FOR BANK:  |                        |
|                      |                      |                  |          |                    | _                    | \$69,976.72            |
|                      |                      |                  |          |                    | TOTAL FOR MODULE:    | \$69,976.72            |

# **CAFMA-Central Arizona Fire and Medical**

# Bank Reconciliation Register

| Document Number        | Date            | BR Status   | Void? | Description                   | Date Cleared        | Amount       |  |
|------------------------|-----------------|-------------|-------|-------------------------------|---------------------|--------------|--|
| MODULE: JOURNAL ENTR   | IES FROM GEN    | ERAL LEDGER |       |                               |                     |              |  |
| BANK CONTROL ID: CAFMA | A - GENERAL FUN | ID          |       |                               |                     | (CONTINUED)  |  |
| Interest-GF            | 02/28/17        | Marked      | No    | Interest Revenue General Fund | 03/07/17            | \$1,959.15   |  |
| Transfer CVFD-CYFD     | 02/28/17        | Marked      | No    | Transfer from CVFD & CYFD     | 03/07/17            | \$486,339.42 |  |
|                        |                 |             |       |                               | SUB TOTAL FOR BANK: | \$488,298.57 |  |
|                        |                 |             |       |                               | TOTAL FOR MODULE:   | \$488,298.57 |  |

3/7/17 9:03:38 AM

#### **CAFMA-Central Arizona Fire and Medical**

Page: 1

BR Adjustments Report

For the Bank Statement ending:

 Date
 Document
 Description
 GL Account
 Offset Amt
 Adj. Amt

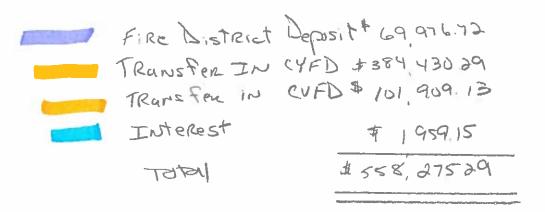
DOCUMENT:

ADJUSTMENT DOCUMENT "TOTAL:

**TOTAL FOR ALL ADJUSTMENTS:** 

| Date     | Transaction                   | Debit          | Credit         | Balance        |
|----------|-------------------------------|----------------|----------------|----------------|
| 07/01/15 | Fiscal Year Beginning Balance |                |                | \$0.00         |
| 07/01/15 | Transfer from CYFD            | \$6,508,697.35 |                | \$6,508,697.35 |
| 07/01/15 | Transfer from CVFD            | \$2,576,517.78 |                | \$9,085,215.13 |
| 07/01/15 | Temp Transfer to General Fund |                | \$4,000,000.00 | \$5,085,215.13 |
| 08/24/16 | Temp Transfer to General Fund |                | \$2,000,000.00 | \$3,085,215.13 |
| 08/30/16 | Interest                      | \$900.89       |                | \$3,086,116.02 |
| 09/30/16 | Interest                      | \$936.99       |                | \$3,087,053.01 |
| 10/20/16 | Temp Transfer to General Fund |                | \$1,000,000.00 | \$2,087,053.01 |
| 10/31/16 | Interest                      | \$495.98       |                | \$2,087,548.99 |
| 11/30/16 | Interest                      | \$486.83       |                | \$2,088,035.82 |
| 12/31/16 | Interest                      | \$2,269.34     |                | \$2,090,305.16 |
| 01/31/17 | Interest                      | \$2,588.26     |                | \$2,092,893.42 |
| 02/28/17 | Interest                      | \$530.15       |                | \$2,093,423.57 |
|          |                               |                |                |                |
|          |                               |                |                |                |
|          |                               |                |                |                |
|          |                               |                |                |                |

| 3/02/17<br>11:41:46  | У  | avapai County Treasur<br>Monthly Statement                                      | rer                     |   |   | TR046DSR<br>C00623       |
|--|--|---|-------------------------|---|---|--------------------------|
| * Account Number: 6-67340  | -5000 CAFMA-General Fund   | ****  | Date Ra                 | ange: 2/01/2017   | to 2/28/2017  | Page: 6                  |
| Begin Balance: Income : LOC Advance .: Expense : LOC Payments : Cash Balance :   | .00  | (Y-T-D)<br>.00<br>20,231,247.01<br>.00<br>13,335,953.05-<br>.00<br>6,895,293.96 | LOC :<br>Out :<br>End : | .00<br>.00<br>6,895,293.96  | Levy:<br>Coll:<br>Adj:<br>Out:  | .00<br>.00<br>.00<br>.00 |
| Transaction Summary By Source Description  07376 Transfer in 17122 Fire District Depo 38108 Interest on Invest 38120 Interest on Transv 91032 Warrants Redeemed 91301 Line of Credit Pri 91401 Line of Credit Interest on Transv | osit<br>ments ICM<br>ments St Treas<br>western Loan<br>Inciple Pymts | Beginning Balance:  | :                       | 7,758,245.59<br>Monthly  486,339.42 69,976.72 .00 1,959.15 .00 1,421,226.9200 .00 | .00<br>Yearly<br>18,662,171.69<br>1,560,834.45<br>2,784.18<br>5,178.30<br>278.39<br>13,335,953.05-<br>.00 |                          |
|  |  | Ending Balances   | s:                      | 6,895,293.96  | 6,895,293.96  |                          |



3/02/17 Yavapai County Treasurer TR046DSR 11:41:46 Monthly Statement C00623

| * Acco   | unt Numb  | er: 6-67340-5000 CAFMA-General Fund   | Date Range: 2/01/201  | 7 to 2/28/2  | 017 Page: 1  |
|--|---|---|---|--|--|
|  |   |   |   |  | 7,758,245.59   |
|  |   | TIONS Description   | Notes   |  | Debits/Credits   |
| 2/01<br>2/02<br>2/03<br>2/06<br>2/06<br>2/07<br>2/08<br>2/09<br>2/10         | 91032<br>91032<br>91032<br>37122<br>91032<br>91032<br>91032<br>91032<br>91032                   | Warrants Redeemed Warrants Redeemed Warrants Redeemed Fire District Deposit Warrants Redeemed         | PAID WARRANTS PAID WARRANTS PAID WARRANTS CENTRAL ARIZONA FIRE & MEDICA PAID WARRANTS PAID WARRANTS PAID WARRANTS PAID WARRANTS PAID WARRANTS   | 1000014223   | 147,301.46-  |
| 2/13<br>2/13<br>2/13<br>2/14<br>2/15<br>2/16<br>2/17<br>2/21<br>2/22         | 37122<br>37122<br>91032<br>91032<br>91032<br>91032<br>91032<br>91032<br>91032                   | Warrants Redeemed   | CENTRAL ARIZONA FIRE & MEDICA PAID WARRANTS PAID WARRANTS PAID WARRANTS PAID WARRANTS PAID WARRANTS PAID WARRANTS CENTRAL ARIZONA FIRE & MEDICA CENTRAL ARIZONA FIRE & MEDICA PAID WARRANTS | 1000014256   | 25,129.57-   |
| 2/23<br>2/24<br>2/27<br>2/27<br>2/27<br>2/27<br>2/27<br>2/27<br>2/28<br>2/28 | 91032<br>91032<br>37122<br>37122<br>37122<br>38109<br>38109<br>91032<br>07376<br>07376<br>91032 | Warrants Redeemed Warrants Redeemed Fire District Deposit Fire District Deposit Fire District Deposit Interest on Investments St Treas Interest on Investments St Treas Warrants Redeemed Transfer in Transfer in Warrants Redeemed | PAID WARRANTS PAID WARRANTS PAID WARRANTS PAID WARRANTS CENTRAL ARIZONA FIRE AND MEDI CENTRAL ARIZONA FIRE AND MEDI CENTRAL ARIZONA FIRE AND MEDI INVESTMENT INTEREST INVESTMENT INTEREST PAID WARRANTS CENTRAL AZ FIRE & MED AUTH EM PAID WARRANTS   | 1000014265<br>1000014268<br>0042997<br>0042998<br>0042999<br>1000014271<br>1000014273<br>10007315<br>1007316<br>1000014276 | 215.09-<br>521.33-<br>22,484.57<br>2,150.27<br>6,500.39<br>1,946.67<br>12.48<br>1,280.00-<br>384,430.29<br>101,909.13<br>419,985.81- |

Ending Balance: 6,895,293.96

Ending Debit Totals: 1,421,226.92- Ending Credit Totals: 558,275.29

3/02/17 Yavapai County Treasurer
11:41:46 Monthly Statement

TR046DSR C00623

| * Account Nu                 | mber: 6-67340-5000         | CAFMA-General Fund<br>******************************* | Date Range: 2           | 2/01/2017 to           | 2/28/2017              | Page:   |
|------------------------------|----------------------------|---|-------------------------|------------------------|------------------------|---------|
| Account                      | Fund Stat Payee            | Warrant   | Amount                  | Issue Date             | Date                   | Voucher |
| 6-67340-5000<br>6-67340-5000 | 5673 PAID /<br>5673 PAID / | 00001992<br>00002000                                  | 6,200.00<br>300.00      | 1/12/2017<br>1/12/2017 | 2/03/2017<br>2/07/2017 |         |
| 6-67340-5000                 | 5673 PAID /                | 00002025<br>00002055                                  | 2,814.00<br>3.17        | 1/12/2017<br>1/30/2017 | 2/01/2017<br>2/07/2017 |         |
| 6-67340-5000<br>6-67340-5000 | 5673 PAID /<br>5673 PAID / | 00002057  | 700.00                  | 1/30/2017              | 2/09/2017              |         |
| 6-67340-5000<br>6-67340-5000 | 5673 PAID /<br>5673 PAID / | 00002058<br>00002059                                  | 115.93<br>2,052.51      | 1/30/2017<br>1/30/2017 | 2/03/2017<br>2/06/2017 |         |
| 6-67340-5000                 | 5673 PAID /                | 00002061  | 200.00                  | 1/30/2017              | 2/01/2017              |         |
| 6-67340-5000<br>6-67340-5000 | 5673 PAID /<br>5673 PAID / | 00002062<br>00002064                                  | 109,084.00<br>10,308.82 | 1/30/2017<br>1/30/2017 | 2/06/2017<br>2/02/2017 |         |
| 6-67340-5000                 | 5673 PAID /                | 00002066  | 1,179.27                | 1/30/2017<br>1/30/2017 | 2/03/2017<br>2/02/2017 |         |
| 6-67340-5000<br>6-67340-5000 | 5673 PAID /<br>5673 PAID / | 00002067<br>00002068                                  | 1,207.19<br>679.21      | 1/30/2017              | 2/01/2017              |         |
| 6-67340-5000<br>6-67340-5000 | 5673 PAID /<br>5673 PAID / | 00002069<br>00002070                                  | 473.65<br>90.00         | 1/30/2017<br>1/30/2017 | 2/01/2017<br>2/01/2017 |         |
| 6-67340-5000                 | 5673 PAID /                | 00002071  | 15,319.39               | 1/30/2017              | 2/06/2017              |         |
| 6-67340-5000<br>6-67340-5000 | 5673 PAID /<br>5673 PAID / | 00002074<br>00002075                                  | 1,528.11<br>580.88      | 1/30/2017<br>1/30/2017 | 2/03/2017<br>2/03/2017 |         |
| 6-67340-5000<br>6-67340-5000 | 5673 PAID /<br>5673 PAID / | 00002076<br>00002077                                  | 1,015.23<br>7.47        | 1/30/2017<br>1/30/2017 | 2/03/2017<br>2/07/2017 |         |
| 6-67340-5000                 | 5673 PAID /                | 00002082  | 41,926.51               | 1/30/2017              | 2/08/2017              |         |
| 6-67340-5000<br>6-67340-5000 | 5673 PAID /<br>5673 PAID / | 00002083<br>00002084                                  | 328.62<br>593.34        | 1/30/2017<br>1/30/2017 | 2/02/2017<br>2/03/2017 |         |
| 6-67340-5000<br>6-67340-5000 | 5673 PAID /<br>5673 PAID / | 00002085<br>00002086                                  | 1,414.84<br>1,293.00    | 1/30/2017<br>1/30/2017 | 2/03/2017<br>2/16/2017 |         |
| 6-67340-5000                 | 5673 PAID /                | 00002087  | 63.35                   | 1/30/2017              | 2/06/2017              |         |
| 6-67340-5000<br>6-67340-5000 | 5673 PAID /<br>5673 PAID / | 00002088<br>00002089                                  | 103.04<br>988.00        | 1/30/2017<br>1/30/2017 | 2/07/2017<br>2/07/2017 |         |
| 6-67340-5000<br>6-67340-5000 | 5673 PAID /<br>5673 PAID / | 00002090<br>00002091                                  | 392.98<br>446.61        | 1/30/2017<br>1/30/2017 | 2/06/2017<br>2/02/2017 |         |
| 6-67340-5000                 | 5673 PAID /                | 00002092  | 602.50                  | 1/30/2017              | 2/02/2017              |         |
| 6-67340-5000<br>6-67340-5000 | 5673 PAID /<br>5673 PAID / | 00002093<br>00002094                                  | 231.98<br>28,871.20     | 1/30/2017<br>1/30/2017 | 2/03/2017<br>2/07/2017 |         |
| 6-67340-5000<br>6-67340-5000 | 5673 PAID /<br>5673 PAID / | 00002095<br>00002096                                  | 52.91<br>192.54         | 1/30/2017<br>1/30/2017 | 2/09/2017<br>2/03/2017 |         |
| 6-67340-5000                 | 5673 PAID /                | 00002097  | 272.88                  | 1/30/2017              | 2/02/2017              |         |
| 6-67340-5000<br>6-67340-5000 | 5673 PAID /<br>5673 PAID / | 00002098<br>00002099                                  | 708.00<br>27.30         | 1/30/2017<br>1/30/2017 | 2/01/2017<br>2/03/2017 |         |
| 6-67340-5000                 | 5673 PAID /<br>5673 PAID / | 00002100<br>00002101                                  | 515.00<br>2,338.03      | 1/30/2017<br>1/30/2017 | 2/07/2017<br>2/06/2017 |         |
| 6-67340-5000                 | 3013 EWID /                | 00002101  | 2,330.03                | 1/30/201/              | 2/00/201/              |         |

3/02/17 Yavapai County Treasurer TR046DSR
11:41:46 Monthly Statement C00623

\* Account Number: 6-67340-5000 CAFMA-General Fund Date Range: 2/01/2017 to 2/02/0215

| * Account Nu                 | mber: 6-67340-5000 CAFMA-General Fund  | *****    | Date Range: 2   | /01/2017 to            | 2/28/2017              | Page:   |
|------------------------------|--|----------|---|------------------------|------------------------|---------|
| Account                      | Fund Stat Payee  5673 PAID / | Warrant  | Amount  | Issue Date             | Date                   | Voucher |
| 6-67340-5000                 | 5673 PAID /  | 00002102 | 111.78  | 1/30/2017              | 2/02/2017              |         |
| 6-67340-5000                 | 5673 PAID /  | 00002103 | 385.23  | 1/30/2017              | 2/06/2017              |         |
| 6-67340-5000                 | 5673 PAID /  | 00002104 | 118.47<br>148.06<br>132,181.01  | 1/30/2017              | 2/03/2017              |         |
| 6-67340-5000                 | 5673 PAID /  | 00002105 | 148.06  | 1/30/2017              | 2/01/2017              |         |
| 6-67340-5000                 | 5673 PAID /  | 00002106 | 132,181.01  | 1/30/2017              | 2/02/2017              |         |
| 6-67340-5000                 | 5673 PAID /  | 00002107 | 9.42  | 1/30/2017              | 2/07/2017              |         |
| 6-67340-5000                 | 5673 PAID /  | 00002108 | 50.00   | 1/30/2017              | 2/03/2017              |         |
| 6-67340-5000                 | 5673 PAID /  | 00002109 | 20,910.15   | 1/30/2017              | 2/13/2017              |         |
| 6-67340-5000                 | 5673 PAID /  | 00002110 | 35.78   | 1/30/2017              | 2/07/2017              |         |
| 6-67340-5000                 | 5673 PAID /  | 00002111 | 35.78<br>426.78<br>102.93<br>49.91<br>4,695.73<br>1,325.40<br>93.60<br>93.56  | 1/30/2017              | 2/06/2017              |         |
| 6-67340-5000                 | 5673 PAID /  | 00002112 | 102.93  | 1/30/2017              | 2/10/2017              |         |
| 6-67340-5000                 | 5673 PAID /  | 00002113 | 49.91   | 1/30/2017              | 2/06/2017              |         |
| 6-67340-5000                 | 5673 PAID /  | 00002114 | 4,695.73  | 1/30/2017              | 2/03/2017              |         |
| 6-67340-5000                 | 5673 PAID /  | 00002116 | 1,325.40  | 1/30/2017              | 2/06/2017              |         |
| 6-67340-5000                 | 5673 PAID /  | 00002117 | 93.60   | 1/30/2017              | 2/06/2017              |         |
| 6-67340-5000                 | 5673 PAID /  | 00002118 | 93.56   | 1/30/2017              | 2/06/2017              |         |
| 6-67340-5000                 | 5673 PAID /  | 00002113 | 0/0.33  | 1/30/401/              | 2/06/2017              |         |
| 6-67340-5000                 | 5673 PAID /  | 00002120 | 93.60<br>93.56<br>678.35<br>1,342.05<br>180.00<br>500.00<br>2,951.42<br>8,279.10<br>5,220.00<br>315.33<br>285.00<br>200.00<br>85.44<br>33.11<br>127.13<br>83.32<br>241.66<br>3,307.26<br>1,008.99<br>2,030.00<br>1,180.39 | 1/30/2017              | 2/02/2017              |         |
| 6-67340-5000                 | 5673 PAID /  | 00002122 | 180.00  | 1/30/2017              | 2/07/2017              |         |
| 6-67340-5000                 | 5673 PAID /  | 00002123 | 500.00  | 1/30/2017              | 2/02/2017              |         |
| 6-67340-5000                 | 5673 PAID /  | 00002124 | 2,951.42  | 1/30/2017              | 2/08/2017              |         |
| 6-67340-5000                 | 5673 PAID /  | 00002125 | 8,279.10  | 1/30/2017              | 2/06/2017              |         |
| 6-67340-5000                 | 5673 PAID /  | 00002126 | 5,220.00  | 1/30/2017              | 2/03/2017              |         |
| 6-67340-5000                 | 5673 PAID /  | 00002127 | 315.33  | 1/30/2017              | 2/03/2017              |         |
| 6-67340-5000                 | 5673 PAID /  | 00002128 | 285.00  | 1/30/2017              | 2/08/2017              |         |
| 6-67340-5000                 | 5673 PAID /  | 00002129 | 200.00  | 2/13/2017              | 2/22/2017              |         |
| 6-67340-5000                 | 5673 PAID /  | 00002130 | 85.44   | 2/13/2017              | 2/17/2017<br>2/21/2017 |         |
| 6-67340-5000                 | 5673 PAID /  | 00002131 | 33.11   | 2/13/2017<br>2/13/2017 | 2/21/2017              |         |
| 6-67340-5000                 | 5673 PAID /  | 00002132 | 127.13  | 2/13/2017              | 2/22/2017 2/17/2017    |         |
| 6-67340-5000                 | 5673 PAID /  | 00002133 | 241 66  | 2/13/2017              | 2/17/2017              |         |
| 6-67340-5000                 | 5673 PAID /  | 00002134 | 2 3 0 7 2 6   | 2/13/2017              | 2/16/2017              |         |
| 6-67340-5000                 | 5673 PAID /  | 00002133 | 1 000 00  | 2/13/2017              | 2/17/2017              |         |
| 6-67340-5000                 | 5673 PAID /  | 00002137 | 2 020 00  | 2/13/2017              | 2/21/2017              |         |
| 6-67340-5000                 | 5673 PAID /  | 00002138 | 1 190 20  | 2/13/2017              | 2/17/2017              |         |
| 6-67340-5000                 | 5673 PAID /<br>5673 PAID /   | 00002139 | 1,180.39<br>2,400.00<br>2,102.76  | 2/13/2017              | 2/17/2017              |         |
| 6-67340-5000                 | 20/3 FAID /  | 00002140 | 2,400.00  | 2/13/2017              | 2/16/2017              |         |
| 6-67340-5000<br>6-67340-5000 | 5673 PAID /<br>5673 PAID /   | 00002141 | 11,375.58   | 2/13/2017              | 2/17/2017              |         |
| 6-67340-5000                 | 5673 PAID /  | 00002142 | 504.00  | 2/13/2017              | 2/17/2017              |         |
| 6-67340-5000                 | 5673 PAID /  | 00002144 | 177.36  | 2/13/2017              | 2/21/2017              |         |
| 0-0/340-3000                 | 2013 ENTD /  | 00002140 | 1,,.30  | 2,13,2011              | 2/21/2011              |         |

3/02/17 Yavapai County Treasurer TR046DSR 11:41:46 Monthly Statement C00623

| * Account Nu | mber: 6-67340-5000 | CAFMA-General Fund   | Date Range:  | 2/01/2017 to | 2/28/2017 | Page: 4 |
|--------------|--------------------|--|--|--------------|-----------|---------|
| Account      | Fund Stat Payee    | Warrai  000021 | at Amoun   | t Issue Date | Date      | Voucher |
| 6-67340-5000 | 5673 PAID /        | 000021   | 6 26.1   |              | 2/21/2017 |         |
| 6-67340-5000 | 5673 PAID /        | 000021   | 7 385.0  | 0 2/13/2017  |           |         |
| 6-67340-5000 | 5673 PAID /        | 000021   | 8 943.3<br>19 386,544.4<br>11 138.7<br>12 3,965.8<br>14 399.7<br>15 4,939.1<br>16 5.0<br>17 15.9 | 6 2/13/2017  | 2/21/2017 |         |
| 6-67340-5000 | 5673 PAID /        | 000021   | 9 386,544.4  | 3 2/13/2017  | 2/14/2017 |         |
| 6-67340-5000 | 5673 PAID /        | 000021   | 31 138.7   | 7 2/13/2017  | 2/16/2017 |         |
| 6-67340-5000 | 5673 PAID /        | 000021   | 3,965.8  | 2 2/13/2017  | 2/21/2017 |         |
| 6-67340-5000 | 5673 PAID /        | 000021   | 399.7  | 6 2/13/2017  | 2/21/2017 |         |
| 6-67340-5000 | 5673 PAID /        | 000021   | 55 4,939.1   | 5 2/13/2017  | 2/15/2017 |         |
| 6-67340-5000 | 5673 PAID /        | 000021   | 5.0  | 0 2/13/2017  | 2/22/2017 |         |
| 6-67340-5000 | 5673 PAID /        | 000021   | i7 15.9  | 3 2/13/2017  | 2/17/2017 |         |
| 6-67340-5000 | 5673 PAID /        | 000021   | 15 422.4   | 0 2/13/401/  | 2/16/2017 |         |
| 6-67340-5000 | 5673 PAID /        | 000021   |  | 3 2/13/2017  | 2/17/2017 |         |
| 6-67340-5000 | 5673 PAID /        | 000021   |  |              | 2/17/2017 |         |
| 6-67340-5000 | 5673 PAID /        | 000021   | 636.8  | 3 2/13/2017  | 2/28/2017 |         |
| 6-67340-5000 | 5673 PAID /        | 000021   |  | 1 2/13/2017  | 2/21/2017 |         |
| 6-67340-5000 | 5673 PAID /        | 000021   | 3 214.5  | 5 2/13/2017  | 2/17/2017 |         |
| 6-67340-5000 | 5673 PAID /        | 000021   | 1,988.4  | 3 2/13/2017  | 2/28/2017 |         |
| 6-67340-5000 | 5673 PAID /        | 000021   | 55 1,404.0   | 0 2/13/2017  | 2/17/2017 |         |
| 6-67340-5000 | 5673 PAID /        | 000021   | 56 221.3   | 4 2/13/2017  | 2/21/2017 |         |
| 6-67340-5000 | 5673 PAID /        | 000021   | 1/ 234.3   | 2 2/13/201/  | 2/17/2017 |         |
| 6-67340-5000 | 5673 PAID /        | 000021   | 356.2  | 3 2/13/2017  | 2/17/2017 |         |
| 6-67340-5000 | 5673 PAID /        | 000021   | 59 958.4   | 2 2/13/2017  | 2/17/2017 |         |
| 6-67340-5000 | 5673 PAID /        | 000021   |  | 0 2/13/2017  |           |         |
| 6-67340-5000 | 5673 PAID /        | 000021   | 72 450.0   | 0 2/13/2017  | 2/24/2017 |         |
| 6-67340-5000 | 5673 PAID /        | 000021   | 73 215.0   | 9 2/13/2017  | 2/23/2017 |         |
| 6-67340-5000 | 5673 PAID /        | 000021   | 915.0  | 0 2/13/2017  | 2/21/2017 |         |
| 6-67340-5000 | 5673 PAID /        | 000021   | 73 215.0<br>74 915.0<br>75 133,398.6   | 4 2/13/2017  | 2/15/2017 |         |
| 6-67340-5000 | 5673 PAID /        | 000021   | 70 /1.3  | 3 2/13/2017  | 2/24/2017 |         |
| 6-67340-5000 | 5673 PAID /        | 000021   | 1,000.0  | 0 2/13/2017  |           |         |
| 6-67340-5000 | 5673 PAID /        | 000021   | 79 13.0  | 9 2/13/2017  | 2/16/2017 |         |
| 6-67340-5000 | 5673 PAID /        | 000021   |  | 0 2/13/2017  | 2/16/2017 |         |
| 6-67340-5000 | 5673 PAID /        | 000021   |  |              | 2/22/2017 |         |
| 6-67340-5000 | 5673 PAID /        | 000021   |  |              | 2/22/2017 |         |
| 6-67340-5000 | 5673 PAID /        | 000021   |  | 5 2/13/2017  | 2/17/2017 |         |
| 6-67340-5000 | 5673 PAID /        | 000021   | 1,280.0  | 0 2/13/2017  | 2/27/2017 |         |
| 6-67340-5000 | 5673 PAID /        | 000021   | 35 /31.0   | 8 2/13/2017  | 2/17/2017 |         |
| 6-67340-5000 | 5673 PAID /        | 000021   | 1,838.8  | 9 2/13/2017  |           |         |
| 6-67340-5000 | 5673 PAID /        | 000021   | 557.2  | 0 2/13/2017  | 2/17/2017 |         |
| 6-67340-5000 | 5673 PAID /        | 000021   |  | 0 2/13/2017  |           |         |
| 6-67340-5000 | 5673 PAID /        | 000021   | 39 2,300.0   | 0 2/13/2017  | 2/17/2017 |         |

| 3/02/17  | Yavapai County Treasurer | TR046DSR |
|----------|--------------------------|----------|
| 11:41:46 | Monthly Statement        | C00623   |

| 11:41:46   |                 | MOUCUT                           | y Statement  | •  |  |  | C00623  |
|--|-----------------|----------------------------------|--|--|--|--|---------|
| * Account Number: 6-67340-5000 CAF   | MA-General Fund | ********                         | *****  | Date Range: 2  | /01/2017 to  | 2/28/2017  | Page:   |
| Account Fund Stat Payee  |                 |                                  | Warrant  | Amount   | Issue Date   | Date   | Voucher |
| 6-67340-5000 5673 PAID / 5-67340-5000 5673 PAID / Status Subtotal : 6-67340-5000 5673 STOP STOP PAYMENT Status Subtotal : | 1               | 21,226.92<br>399.50<br>21,626.42 | 00002190<br>00002191<br>00002192<br>00002193<br>00002194<br>00002195<br>00002197<br>00002197<br>00002199<br>00002216<br>00002218 | 60.00<br>2,285.33<br>8.18<br>3,661.33<br>168.31<br>4,321.40<br>853.68<br>397.89<br>165.07<br>22,739.78<br>399.50 | 2/13/2017<br>2/13/2017<br>2/13/2017<br>2/13/2017<br>2/13/2017<br>2/13/2017<br>2/13/2017<br>2/13/2017<br>2/13/2017<br>2/27/2017<br>2/27/2017<br>1/30/2017 | 2/22/2017<br>2/16/2017<br>2/15/2017<br>2/22/2017<br>2/17/2017<br>2/22/2017<br>2/17/2017<br>2/22/2017<br>2/17/2017<br>2/28/2017<br>2/28/2017<br>2/02/2017 |         |
| Total Paid Warrants:<br>Total Outstanding.:<br>Total Void Warrants:<br>Total Registered .:   | 131 1,4         | .21,226.92<br>.00<br>.00<br>.00  |  |  |  |  |         |

| 3/02/17<br>11:41:46  | ,   | avapai County Treasu<br>Monthly Statement                                     |                         |   |  | TR046DSR<br>C00623   |
|--|---|---|-------------------------|---|--|--|
| * Account Number: 6-67340-2000   | CAFMA-Capital Reserve                                 | Fund  | Date Ra                 | nge: 2/01/2                                     | 017 to 2/28                                | 7/2017 Page:   |
| Begin Balance:<br>Income :<br>LOC Advance .:<br>Expense :<br>LOC Payments :<br>Cash Balance :  | (Period) 2,092,893.42 530.35 .00 .00 .00 2,093,423.77 | (Y-T-D)<br>.00<br>9,093,423.77<br>.00<br>7,000,000.00-<br>.00<br>2,093,423.77 | LOC :<br>Out :<br>End : |   | Levy:<br>.00 Coll:<br>.00 Adj:<br>.77 Out: | .00  |
| Transaction Summary By Source Source Description  07376 Transfer in 38108 Interest on Investments 38109 Interest on Investments 38120 Interest on Transwester 91702 Transfer out | St Treas  | Beginning Balance   | :                       | 2,092,893.42<br>Monthly<br>.00<br>.00<br>530.35 | 9,085,<br>3,<br>4,                         | .00<br>Yearly<br>215.13<br>886.23<br>066.69<br>255.72<br>000.00- |
|  |   | Ending Balance  | s:                      | 2,093,423.77                                    | 2,093,                                     | 423.77   |



| 3/02/         |                | Yavapai County Treasurer<br>Monthly Statement            |           |               |                       |              | TR046DSR<br>C00623       |                                |
|---------------|----------------|--|-----------|---------------|-----------------------|--------------|--------------------------|--------------------------------|
| * Acco        | unt Numb       | er: 6-67340-2000 CAFMA-Ca                                | pital Res | erve Fund     | Da:                   | te Range: 2, | /01/2017 to 2/28/2       | 2017 Page: 1                   |
| T R A<br>Date |                | T I O N S<br>Description                                 |           |               | Notes                 |              | Begin Balance:           | 2,092,893.42<br>Debits/Credits |
| 2/27<br>2/27  | 38109<br>38109 | Interest on Investments St<br>Interest on Investments St |           |               | INVESTMENT INVESTMENT |              | 1000014271<br>1000014272 | 526.98<br>3.37                 |
|               | En             | ding Debit Totals:                                       | .00       | Ending Credit | Totals:               | 530.35       | Ending Balance:          | 2,093,423.77                   |

| 3/02/17<br>11:41:46  | Yavapai County Treasurer<br>Monthly Statement   | TR046DSR<br>C00623     |
|--|---|------------------------|
| * Account Number: 6-67340-2000   | CAFMA-Capital Reserve Fund Date Range: 2/01/201 | 7 to 2/28/2017 Page: 2 |
| Account Fund Stat Payee  | Warrant Amount Issue                            | Date Date Voucher      |
| Status Subtotal :<br>Fund Subtotal :   | .00   |                        |
| Total Paid Warrants:<br>Total Outstanding. :<br>Total Void Warrants:<br>Total Registered . : | .00<br>.00<br>.00                               |                        |

# **CAFMA-Central Arizona Fire and Medical**

#### GL Trial Balance Worksheet

For The Period of 2/1/2017 through 2/28/2017

#### Balances

| Account         | Description              |         | Beginning      | Debits         | Credits        | Ending         | Adjustments |
|-----------------|--------------------------|---------|----------------|----------------|----------------|----------------|-------------|
| 10.1100.0.0.000 | Cash with Yavapai County |         | \$7,339,541.57 | \$1,069,991.65 | \$1,744,520.12 | \$6,665,013.10 |             |
|                 |                          | TOTALS: | \$7,339,541.57 | \$1,069,991.65 | \$1,744,520.12 | \$6,665,013.10 |             |

<sup>\*</sup> Inactive accounts are marked and appear in grey.

TO: Fire Board FROM: Chief Freitag DATE: March 13, 2017

SUBJECT: APPROVE AMENDED POLICY 223 CAPTAIN PROMOTIONAL /

**PROBATIONARY** 

The Policy Committee approved amending language to correspond with the succession plan.

**SUGGESTED MOTION:** Approve amended Policy 223 Captain Promotional / Probationary

If you have any questions, please call Assistant Chief of Administration Tharp or myself at 772-7711.

#### 223 CAPTAIN PROMOTIONAL / PROBATIONARY

Created/Revised: 07/01/2016 / xx/xx/2017

Reviewed: 04/05/2011 02/28/2017



#### I. PURPOSE

This policy identifies preliminary, promotional testing, and probationary requirements for captain Captain position.

#### II. SCOPE

This policy applies to members applying for a <u>captain Captain</u> position with the Agency.

#### III. POLICY

# **Preliminary Requirements for Captain**

- Five years as a full-time firefighter or above, minimum of Tthree years uninterrupted service as a full time of uninterrupted full-time service with the Agency employee of CAFMA or CAFMA's affiliate agencies CYFD and CVFD.
- Must be an Acting Engineer and meet the requirements of Engineer per SOG O-111 Operations Succession Plan
- Minimum of 2 years as an acting captain with a minimum of 480 documented hours as an unsupervised acting captain i.e. not supervised by an engine company captain.
- Successful completion of the Captains Qualification Packet
- Must have attended the Captains Academy
- Current Arizona DHS EMT Certification.
- No felony (within previous 10 years) or misdemeanor (within previous 3 years) convictions involving moral turpitude.
- Meet the requirements of SOG O-111 Operations Succession Plan for Company Officer.

# **Promotion and Testing Requirements for Captain**

Successful completion of Agency testing process, which includes:

- Written Exam
- Assessment Center (includes fire simulator)
- Oral Review Board

The following point values will be used for each phase of the testing and will govern the placement on eligibility lists. See for specific Assessment Center.

#### Examination Phases

Written Exam 25 points Assessment Center 40 points Oral Review Board 35 points

#### 223 CAPTAIN PROMOTIONAL / PROBATIONARY

Created/Revised: 07/01/2016 / xx/xx/2017

Reviewed: 04/05/2011 02/28/2017



#### **Additional Credit**

A maximum of 5.0 points may be accumulated with additional points.

# Fire Science Credits

Credit of 0.1 point will be awarded for 3 credit hours received with a minimum grade of "C." A maximum of 1.0 point will be awarded for fire science credits, if not receiving college degree credit.

# 0.1 Wildland Training Credits

point will be awarded for each class required for engine boss. The class list below will be reviewed by staff and amended as needed. A certificate of completion will be required for each class to obtain credit. A maximum of 0.8 points will be awarded for these classes.

S-211 Portable Fire Pumps

S-212 Wildland Power Saws

S-215 Operations in the Urban Interface

S-230 Engine Boss

S-234 Fire Boss

S-260 Fire Business Management

S-270 Air Operations

S-290 Intermediate Fire Behavior

S-330 Strike Team Leader

Credit of 0.2 points will be awarded for completion of the task booklet for engine boss. OR completion of the following 2 additional classes.

S-330 Strike Team Leader S-336 Tactics and Strategy

A maximum of 1.0 point will be awarded for wildland training. A copy of class certificates and task booklet must be attached to the application to receive credit.

#### **Medical Certifications**

Credit of 2.0 points will be awarded for Arizona medical certification as CEP.

# College Degree Credit

An Associate's Degree will receive a total of 2.0 points.

A Bachelor's Degree will receive a total of 4.0 points.

All college level credits must be from an accredited educational institution.

#### 223 CAPTAIN PROMOTIONAL / PROBATIONARY

Created/Revised: 07/01/2016 / xx/xx/2017

Reviewed: 04/05/201102/28/2017



# **Eligibility List**

An eligibility list will be established and promotions will be made as needed.

# **Probationary Requirements for Captain.**

- Meet End of Probation Requirements for Captain Per SOG O-111
- Meet Agency standards on final probationary evaluation. A score of "meets departmental standards" must be attained by the third quarter evaluation for the probationary period to continue or the member will be considered for termination or demotion.
- \*Current Engineers who meet current Succession Plan as of March 1, 2017 will not need to meet the requirements of this policy until March 1, 2019.

Recorded at the request of: James D. Atkinson

When recorded mail to: James D. Atkinson Carpenter Hazlewood Delgado & Bolen, P.L.C. 1550 Plaza West Drive Prescott, AZ 86303

GRANT OF FIRE LANE EASEMENT
AND
NOTICE OF ABANDONMENT OF EASEMENT

This Agreement (the "Agreement") is made and entered into the \_\_\_ day of \_\_\_\_\_\_ 2017 (the "Effective Date") by and between Bobby M. Summers and Jeanette Summers, as Trustees of the Bobby M. Summers and Jeanette Summers Revocable Living Trust Agreement Dated April 30, 2008 (the "Summers Trust") and the Central Arizona Fire and Medical Authority ("CAFMA"). The Summers Trust and CAFMA are sometimes referred to herein individually as a "Party and collectively as the "Parties."

#### **RECITALS**

WHEREAS, the Summers Trust is the owner of the following real property (the "Summers Trust Lot"):

Lot 155, INSCRIPTION CANYON RANCH, UNIT 2, PHASE 1, according to the plat of record in Book 36 of Maps, Pages 69-71, records of Yavapai County, Arizona.

WHEREAS, the Final Plat for INSCRIPTION CANYON RANCH SUBDIVISION, UNIT TWO, PHASE ONE (the "Final Plat") is recorded in Book 36 of Maps, Pages 69-71, records of Yavapai County, Arizona.

WHEREAS, Note 6 to the Declaration on the Final Plat which states as follows:

"6. Easements are hereby granted to Central Yavapai Fire District within the areas on this plat located and described as "Temporary Turnaround Easement" for the purpose of equipment maneuvering. Said easement to be extinguished upon continuation of right-of-way by subsequent plats"

creates certain "Temporary Turnaround Easements" as shown on the Final Plat (each, a "Temporary Turnaround Easement").

WHEREAS, as shown on the Final Plat, a 40' x 50' Temporary Turnaround Easement is located on the Summers Trust Lot (the "Summers Trust Lot Turnaround Easement").

1

WHEREAS, following discussions with CAFMA, the Summers constructed a 28' x 32' fire lane turnaround ("Fire Lane Turnaround") on the portion of the Summers Trust Lot described and depicted on **Exhibit A** attached hereto and incorporated herein by this reference (the "Fire Lane Easement Property").

WHEREAS, CAFMA has inspected and approved the location and construction of the Fire Lane Turnaround.

WHEREAS, in consideration of the grant by the Summers Trust to CAFMA of a fire lane turnaround easement over and across the Fire Lane Easement Area, CAFMA has agreed to abandon and relinquish all right, title and interest to the Summers Trust Lot Turnaround Easement.

NOW THEREFORE, in consideration of the mutual covenants contained herein and of other good and valuable consideration, the Summers Trust and CAFMA agree as follows:

- 1. **Recitals.** The Recitals to this Agreement are incorporated herein as if fully set forth herein.
- 2. <u>Grant of Fire Lane Easement</u>. For valuable consideration, the Summers Trust hereby creates and grants the following easement to CAFMA:
  - (a) <u>Definitions</u>. As used in this Agreement, the term "Fire Lane Easement Property" shall refer to that portion of the Summers Trust Lot described and depicted on the **Exhibit "A"** attached hereto and incorporated herein by this reference.
  - (b) Grant of Fire Lane Easement. The Summers Trust hereby creates and grants for the benefit of CAFMA and its successors, a temporary exclusive fire lane easement (the "Fire Lane Easement") over, under and across the Fire Lane Easement Property for the use by CAFMA for equipment maneuvering. The creation and grant of the Fire Lane Easement pursuant to this Agreement is subject to any and all easements and other rights of record running over, under and across the Fire Lane Easement Property. The Summers Trust makes no representations or warranties as to such existing easements and rights or the impact thereof on the use of the Fire Lane Easement Property.
  - (c) <u>Maintenance and Repair of Fire Lane Easement Area</u>. CAFMA hereby acknowledges its acceptance of the condition of the Fire Lane Easement Property, including, without limitation, the posts and cables erected by the Summers Trust at the entrance to the Fire Lane Easement Property from White Cloud Road. Subject to the following proviso, the Summers Trust and its successors shall be responsible for the maintenance and replacement of the turnaround area and any improvements to the Fire Lane Easement Property; provided that, in the event any portion of the Fire Lane Easement Property is damaged as a result of CAFMA's or its successor in interest's exercise of its rights granted pursuant to this

Agreement, CAFMA or its successor in interest, as the case may be, shall be responsible for the repair of such damage and for restoring such portion of the Fire Lane Easement Property to the condition it was prior to the occurrence of such damage, all at CAFMA's or its successor in interest's, as the case may be, sole cost and expense. The Summers Trust agrees that no material alterations shall be made to the Fire Lane Easement Property without first obtaining the written approval of CAFMA for any such material change.

- (d) <u>Successors and Assigns</u>. This Agreement shall run with the Summers Trust Lot and shall be binding upon and inure to the benefit of CAFMA and its successors.
- (e) <u>Private Use</u>. The grant of the Fire Lane Easement to the District pursuant to this Agreement is not intended to and does not constitute a dedication for public use of the Fire Lane Easement Property, and the rights herein created are private and for the benefit only of CAFMA and its successors.
- (f) <u>Termination of Fire Lane Easement</u>. The Fire Lane Easement will be automatically extinguished upon the construction of an extension of the White Cloud Road right-of-way to a point beyond the southern boundary of the Summers Trust Lot in accordance with a plat or plats recorded in the Office of the Yavapai County Recorder.
- 3. Abandonment of Temporary Turnaround Easement. In consideration of the grant by the Summers Trust to CAFMA of the Fire Lane Easement pursuant to this Agreement, CAFMA for itself and its successors hereby abandons and relinquishes all right, title and interest to the Summers Trust Lot Turnaround Easement and acknowledges that any portion of the Summers Trust Lot subject to the Summers Trust Lot Turnaround Easement reverts to the Summers Trust; provided that any portion of the Summers Trust Lot subject to the Fire Lane Easement pursuant to Section 2 of this Agreement shall remain subject to such Fire Lane Easement.
- 4. <u>Amendment.</u> This Agreement may be amended, modified, terminated or canceled, in whole or in part, only by the agreement of the Parties hereto. No such amendment, modification, termination or cancellation (collectively, an "<u>Amendment</u>") shall be effective until a written instrument setting forth its terms has been executed, acknowledged and recorded in the records of Yavapai County, Arizona. No person other than the Summers Trust (or its successors in interest) and CAFMA (or its successors in interest) shall be required to join in the execution of any Amendment.
- 5. <u>Attorneys' Fees.</u> If there is any litigation between the Parties to enforce or interpret any provisions or rights of this Agreement, the unsuccessful Party in such litigation, as determined by the court, agrees to pay the successful Party, as determined by the court, all costs, legal fees, and expenses (through trial and appeal), including, but not limited to, reasonable attorneys' fees and costs incurred by the successful Party.
- 6. **General Provisions.** No waiver of any term of this Agreement shall be deemed to be a continuing waiver of that term or a waiver of any other term of this Agreement. This Agreement

may be signed in one or more counterparts, each of which together will form one binding agreement of the Parties. Each person executing this Agreement personally represents that he or she has the power and authority to execute this Agreement and personally represents that the party on whose behalf he or she is executing this Agreement is properly authorized to perform its respective duties and obligations under this Agreement. Time is of the essence of this Agreement.

7. <u>Merger.</u> This Agreement constitutes the entire agreement between the Parties pertaining to the subject matter contained in this Agreement. All prior and contemporaneous agreements, representations, and understandings of the Parties, oral or written, regarding the subject matter hereof, are expressly superseded by and merged in this Agreement.

Executed and entered into as of the Effective Date.

[SIGNATURES ON THE FOLLOWING PAGES]

| CAFMA:   |
|--|
| Bobby M. Summers and Jeanette Summers Revocable Living Trust Agreement Dated April 30, 2008  |
| By:Bobby M. Summers Its: Trustee   |
| By: Jeanette Summers Its: Trustee  |
| STATE OF ARIZONA ) ) ss. County of YAVAPAI )   |
| On this day of March 2017, before me, the undersigned Notary Public, personally appeared Bobby M. Summers and Jeanette Summers, the Trustees of the Bobby M. Summers and Jeanette Summers Revocable Living Trust Agreement dated April 30, 2008, known to me to be the persons whose names are subscribed to the foregoing and acknowledged that they executed the same on behalf of such trust for the purposes therein stated. |
| Notary Public  My Commission Expires:  |

| FIRE DISTRICT:                      |  |
|-------------------------------------|--|
| Central Arizona Fire and Med        | dical Authority  |
| By:                                 |  |
| STATE OF ARIZONA  County of YAVAPAI | )<br>) ss.   |
| County of YAVAPAI                   | )  |
|                                     | 017, before me, the undersigned Notary Public, personally appeared of the Central Arizona Fire and Medica                      |
| Authority, known to me to           | be the person whose name is subscribed to the foregoing and secuted the same on behalf of such entity for the purposes therein |
|                                     |  |
|                                     | Notary Public  |
| My Commission Expires:              |  |

# EXHIBIT A

FIRE LANE EASEMENT (28' X 32')

# FIRE LANE EASEMENT (28'x32') PROPERTY DESCRIPTION

An easement across a portion of Lot 155, INSCRIPTION CANYON RANCH, Unit Two-Phase One (recorded in Book 36 of Maps and Plats, Page 71 of the Yavapai County Recorder's Office), located in Section 28, Township 16 North, Range 3 West of the Gila and Salt River Base and Meridian, Yavapai County, Arizona, more particularly described as follows:

COMMENCING at the Southeast corner of said Lot 155, said point lying on a curve to the right, having a radius of 900.00 feet;

Thence 57.00 feet, along the East line of said Lot 155 and said curve to the right, having a chord bearing North 00°14′49″ East, a chord distance of 56.99 feet (delta=03°37′43″) to **THE POINT OF BEGINNING**;

Thence continuing 32.00 feet along said East line and curve to the right, having a chord bearing North 03°04′48″ East, a chord distance of 32.00 feet (delta=02°02′14″);

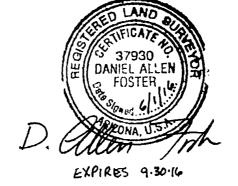
Thence North 81°55'30" West, a distance of 28.00 feet;

Thence South 03°04'48" West, a distance of 32.00 feet;

Thence South 81°55'30" East, a distance of 28.00 feet to THE POINT OF BEGINNING.

Containing 892 square feet, more or less.

RESERVING, SUBJECT TO, AND TOGETHER WITH all easements of record.



# FIRE LANE EXHIBIT LOT 155 INSCRIPTION CANYON RANCH

UNIT 2, PHASE 1 SECTION 28, T16N, R3W YAVAPAI COUNTY, ARIZONA



EXPIRES 9-30-16