AGENDA

Central Arizona Fire and Medical Authority Central Yavapai Fire District Board of Directors Regular Meeting Tuesday, July 25, 2017, 3:30 pm - 4:30 pm Central Arizona Regional Training Academy, 9601 E. Valley Road, Prescott Valley

NOTICE OF MEETING

Pursuant to A.R.S. § 38-431.02, notice is hereby given to the members of the Central Yavapai Fire District Board of Directors and the general public that the **Central Yavapai Fire District** will hold a meeting open to the public on **Tuesday**, **July 25**, **2017 at 3:30 p.m.** The meeting will be held at **Central Arizona Regional Training Academy**, **9601 E. Valley Road**, **Prescott Valley**, **Arizona.** The Board may vote to go into Executive Session on any agenda item, pursuant to A.R.S. §38-431.03(A)(3) for discussion and consultation for legal advice with the District's Attorney on matters as set forth in the agenda item. The following topics and any variables thereto, will be subject to Board consideration, discussion, approval, or other action. All items are set for possible action.

- 1. CALL TO ORDER / ROLL CALL OF BOARD MEMBERS
- 2. PLEDGE OF ALLEGIANCE
- 3. CALL TO THE PUBLIC

Those wishing to address the Central Yavapai Fire District Board need not request permission in advance. However, we ask that you complete a Call To Public Form for the record. The Board is not permitted to discuss or take action on any item raised in the Call to the Public due to restrictions of the Open Meeting Law; however, individual Board members may be permitted to respond to criticism directed to them. Otherwise, the Board may direct the staff to review the matter or the matter may be placed on a future agenda. Individuals may be limited to speak for three (3) minutes with a total of 30 minutes allotted for Call to the Public per meeting.

4. CONSENT AGENDA

All matters listed under consent agenda are considered to be routine by the Central Yavapai Fire District Board and will be enacted by one motion. There will be no separate discussion on these items. If discussion is desired, that item will be removed from the consent agenda and will be considered separately for discussion and possible action.

- A. Approve Regular Session Minutes June 27, 2017
- B. Approve Executive Session Minutes June 27, 2017
- C. Approve Joint Session Central Yavapai Fire District, Chino Valley Fire District, and Central Arizona Fire and Medical Authority Minutes June 27, 2017
- D. Approve General Fund Financial Statements
- E. Approve Bond Debt Service Financial Statements
- F. Transfer June Revenues from Central Yavapai Fire District to Central Arizona Fire and Medical Authority in the Amount of \$190,206.18
- 5. NEW BUSINESS

- A. Discussion and Possible Action Regarding Moving Monthly Board Meetings to the Fourth Monday or Tuesday of the Month
- B. Approve Annexation and Resolution 2017-16 Winneke Parcel 402-11-034R

6. VOTE TO GO INTO EXECUTIVE SESSION

- A. Legal Advice Pursuant to A.R.S. §38-431.03(A)(3) and Instruction to District Legal Counsel Pursuant to A.R.S. §38-431.03(A)(4) Re: Training Center Drainage
- B. Legal Advice Pursuant to A.R.S. §38-431.03(A)(3) Regarding Attorney Cornelius' Follow-up to Chief Freitag's Complaint and Director Jacobs' Response

7. OLD BUSINESS

- A. Discussion and Possible Action Related to Training Center Drainage Issues
- B. Discussion and Possible Action Regarding Attorney Cornelius' Follow-up to Chief Freitag's Complaint and Director Jacobs' Response

8. ADJOURNMENT

Disabled persons needing reasonable accommodations should call 928-772-7711 prior to the scheduled meeting.

MINUTES

Central Arizona Fire and Medical Authority
Central Yavapai Fire District Board of Directors
Regular Meeting
Tuesday, June 27, 2017, 3:30 pm - 4:30 pm
Central Arizona Fire and Medical Authority, Station 61, 1133 W. Road 3 North, Chino Valley

In Attendance

Darlene Packard; Jeff Wasowicz; Laura Mowrer; Matt Zurcher; Nicolas Cornelius; Scott A Freitag; Susanne Dixson; Tom Steele; ViciLee Jacobs

Not In Attendance

Dave Tharp

NOTICE OF MEETING

Pursuant to A.R.S. § 38-431.02, notice is hereby given to the members of the Central Yavapai Fire District Board of Directors and the general public that the **Central Yavapai Fire District** will hold a meeting open to the public on **Tuesday**, **June 27**, **2017 at 3:30 p.m.** The meeting will be held at the **Central Arizona Fire and Medical Authority**, **Station 61**, **1133 W. Road 3 North**, **Chino Valley**, **Arizona.** The Board may vote to go into Executive Session on any agenda item, pursuant to A.R.S. §38-431.03(A)(3) for discussion and consultation for legal advice with Authority's Attorney on matters as set forth in the agenda item. The following topics and any variables thereto, will be subject to Board consideration, discussion, approval, or other action. All items are set for possible action.

1. CALL TO ORDER / ROLL CALL OF BOARD MEMBERS

Board Chair Packard called the Central Yavapai Fire District Regular Session to order on June 27, 2017 at 3:32 p.m.

2. PLEDGE OF ALLEGIANCE

Director Steele led the Pledge of Allegiance.

3. CALL TO THE PUBLIC

Those wishing to address the Central Yavapai Fire District Board need not request permission in advance. However, we ask that you complete a Call To Public Form for the record. The Board is not permitted to discuss or take action on any item raised in the Call to the Public due to restrictions of the Open Meeting Law; however, individual Board members may be permitted to respond to criticism directed to them. Otherwise, the Board may direct the staff to review the matter or the matter may be placed on a future agenda. Individuals may be limited to speak for three (3) minutes with a total of 30 minutes allotted for Call to the Public per meeting.

Board Chair Packard opened the meeting for public comments. Board Chair Packard mentioned a letter that she received from Steve Rutherford to the Board for public record.

4. CONSENT AGENDA

All matters listed under consent agenda are considered to be routine by the Central Yavapai Fire

District Board and will be enacted by one motion. There will be no separate discussion on these items. If discussion is desired, that item will be removed from the consent agenda and will be considered separately for discussion and possible action.

- A. Approve Regular Session Minutes May 16, 2017
- B. Approve Executive Session Minutes May 16, 2017
- C. Approve Special Session Minutes May 25, 2017
- D. Approve Executive Session Minutes May 25, 2017
- E. Approve General Fund Financial Statements
- F. Approve Bond Debt Service Financial Statements
- G. Transfer May Revenues from Central Yavapai Fire District to Central Arizona Fire and Medical Authority in the Amount of \$708,852.70

Motion to approve Consent Agenda Items A thru G.

Move: Tom Steele Second: Matt Zurcher Status: Passed

Yes: ViciLee Jacobs, Darlene Packard, Tom Steele, Jeff Wasowicz, Matt Zurcher

5. NEW BUSINESS

 A. Approve Annexation and Resolution 2017-13 - Single Owner - Ahern - Parcel 401-01-124P -8050 N. Winston Way

Motion to approve annexation and Resolution 2017-13 single owner annexation Ahern, Parcel 401-01-124P located at 8050 N. Winston Way.

Move: ViciLee Jacobs Second: Matt Zurcher Status: Passed

Yes: ViciLee Jacobs, Darlene Packard, Tom Steele, Jeff Wasowicz, Matt Zurcher

B. Approve Annexation and Resolution 2017-15 - Single Owner - HF Poquito LLC - Parcel 103-01-009

Motion to approve annexation and Resolution 2017-15 single owner HF Poquito LLC Parcel 103-01-009.

Move: ViciLee Jacobs Second: Tom Steele Status: Passed

Yes: ViciLee Jacobs, Darlene Packard, Jeff Wasowicz, Matt Zurcher

VOTE TO GO INTO EXECUTIVE SESSION

Motion to go into executive session at 3:39 p.m.

Move: Jeff Wasowicz Second: Matt Zurcher Status: Passed

Yes: ViciLee Jacobs, Darlene Packard, Tom Steele, Jeff Wasowicz, Matt Zurcher

- A. Legal Advice Pursuant to A.R.S. §38-431.03(A)(3) and Instruction to District Legal Counsel Pursuant to A.R.S. §38-431.03(A)(4) Re: Training Center Drainage
- B. Legal Advice Pursuant to A.R.S. §38-431.03(A)(3) Regarding Attorney Cornelius' Follow-up

to Chief Freitag's Complaint and Director Jacobs' Response **Executive session concluded at 4:15 p.m.**

7. OLD BUSINESS

Motion to reconvene into Public Session at 4:17 p.m.

Move: Tom Steele Second: Matt Zurcher Status: Passed

Yes: ViciLee Jacobs, Darlene Packard, Tom Steele, Jeff Wasowicz, Matt Zurcher

- A. Discussion and Possible Action Related to Training Center Drainage Issues

 Attorney Cornelius was directed to proceed as instructed.
- B. Discussion and Possible Action Regarding Attorney Cornelius' Follow-up to Chief Freitag's Complaint and Director Jacobs' Response

Attorney Cornelius explained that Chief Freitag compiled documents to supplement his complaint to address issues raised by Director Jacobs. The additional documents will be made part of the public record.

Attorney Cornelius was directed to request documents from Attorney Pilch (Director Jacobs' attorney) supporting Director Jacobs' complaint.

Board Chair Packard read her letter of support for Chief Freitag and staff. Directors Zurcher and Wasowicz stated they would like to add their signatures. Director Steele indicated he would reserve his comments until litigation is resolved.

8. ADJOURNMENT

Motion to adjourn at 4:25 p.m.

Move: Tom Steele Second: Matt Zurcher Status: Passed

Yes: ViciLee Jacobs, Darlene Packard, Tom Steele, Jeff Wasowicz, Matt Zurcher

| | Board Clerk | Date |
|--|-------------|------|

MINUTES

Central Arizona Fire and Medical Authority
Central Yavapai / Chino / Central Arizona Fire and Medical
Joint Fire Board Meeting
Tuesday, June 27, 2017, 4:45 pm - 5:30 pm
Central Arizona Fire and Medical Authority, Station 61, 1133 W. Road 3 North, Chino
Valley

In Attendance

Cyndy Dicus; Darlene Packard; Dave Dobbs; Dave Tharp; Jeff Wasowicz; Julie Pettit; Laura Mowrer; Matt Zurcher; Nicolas Cornelius; Rick Mayday; Scott A Freitag; Susanne Dixson; Todd League; Tom Steele; ViciLee Jacobs

NOTICE OF MEETING

Pursuant to A.R.S. § 38-431.02, notice is hereby given to the members of the Chino Valley and Central Yavapai Fire Districts and Central Arizona Fire and Medical Authority Board of Directors and the general public that the Chino Valley Fire District, Central Yavapai Fire District, and Central Arizona Fire and Medical Authority will hold a special meeting open to the public on Tuesday, June 27, 2017 at 4:45 p.m. The meeting will be held at Central Arizona Fire and Medical Authority, Station 61, 1133 W. Road 3 North, Chino Valley, Arizona. The Board may vote to go into Executive Session on any agenda item, pursuant to A.R.S. §38-431.03(A)(3) for discussion and consultation for legal advice with the District's Attorney on matters as set forth in the agenda item. The following topics and any variables thereto, will be subject to Board consideration, discussion, approval, or other action. All items are set for possible action.

- 1. CALL TO ORDER / ROLL CALL OF BOARD MEMBERS
 - A. Chino Valley Fire District Board of Directors

Board Chair Dicus called the Chino Valley Fire District Board of Directors to order on June 27, 2017 at 4:46 p.m. for a Joint Session.

B. Central Yavapai Fire District Board of Directors

Board Chair Packard called the Central Yavapai Fire District Board of Directors to order on June 27, 2017 at 4:46 p.m. for a Joint Session.

C. Central Arizona Fire and Medical Authority Board of Directors

Board Chair Pettit called the Central Arizona Fire and Medical Authority Board of Directors to order on June 27, 2017 at 4:46 p.m. for a Joint Session.

PLEDGE OF ALLEGIANCE

Director Pettit led the recitation of the Pledge of Allegiance.

3. CALL TO THE PUBLIC

Those wishing to address the Chino Valley Fire District, Central Yavapai Fire District, or Central Arizona Fire and Medical Authority Board of Directors need not request permission in advance. However, we ask that you complete a Call To Public Form for the record. The

Board is not permitted to discuss or take action on any item raised in the Call to the Public due to restrictions of the Open Meeting Law; however, individual Board members may be permitted to respond to criticism directed to them. Otherwise, the Board may direct the staff to review the matter or the matter may be placed on a future agenda. Individuals may be limited to speak for three (3) minutes with a total of 30 minutes allotted for Call to the Public per meeting.

Board Chair Pettit opened the meeting for public comments. No comments were made.

4. CONSENT AGENDA

A. Approve Joint Session Minutes - May 16, 2017

CAFMA Board - Motion to approve Joint Session Minutes of May 16, 2017.

Move: Julie Pettit Second: Dave Dobbs Status: Passed

Yes: Dave Dobbs, Darlene Packard, Julie Pettit, Jeff Wasowicz, Matt Zurcher

CYFD Board - Motion to approve Joint Session Minutes of May 16, 2017.

Move: Darlene Packard Second: Matt Zurcher Status: Passed

Yes: ViciLee Jacobs, Darlene Packard, Jeff Wasowicz, Matt Zurcher, Tom Steele

CVFD: Motion to approve Joint Session Minutes of May 16, 2017.

Move: Cyndy Dicus Second: Dave Dobbs Status: Passed

Yes: Dave Dobbs, Julie Pettit, Rick Mayday, Todd League, Cyndy Dicus

5. PUBLIC HEARING - CENTRAL YAVAPAI FIRE DISTRICT - FISCAL YEAR 2017-2018 BUDGET

CYFD Board Chair Packard opened the Public Hearing at 4:50 p.m.

There were no public comments.

CYFD Board Chair Packard closed the Public Hearing at 4:50 p.m.

6. PUBLIC HEARING - CHINO VALLEY FIRE DISTRICT - FISCAL YEAR 2017-2018 BUDGET CVFD Board Chair Dicus opened the Public Hearing at 4:51 pm.

There were no public comments.

CVFD Board Chair Dicus closed the Public Hearing at 4:51 pm.

7. PUBLIC HEARING - CENTRAL ARIZONA FIRE AND MEDICAL AUTHORITY - FISCAL YEAR 2017-2018 BUDGET

CAFMA Board Chair Pettit opened the Public Hearing at 4:51 p.m.

There were no comments.

CAFMA Board Chair Pettit closed the Public Hearing at 4:51 pm.

8. NEW BUSINESS

A. Approve Central Yavapai Fire District Resolution 2017-14 and Fiscal Year 2017-2018 Final Budget

Chief Tharp provided an overview of the five-year fiscal forecasts for Central Yavapai Fire District, Chino Valley Fire District, and Central Arizona Fire and Medical Authority. He explained that there are many factors considered for forecasting including capital purchases, employee costs, items like PSPRS that are out of our control, etc. He explained the revenue proportions from CYFD and CVFD and possibility of using the SAFER Grant next year to fill the three missing operations' positions. Staff will be working on analyzing data for the next budget cycle to show items such as costs per station or per call.

Chief Freitag explained that comments made regarding Williamson Valley residents paying 40% of the budget is not correct. Williamson Valley pay between 14% to 15% which is about what it costs to run one station. Station 57 is there because Williamson Valley residents are able to fund it.

Director Steele expressed his opposition to the increased budget.

Motion to approve the Resolution.

Move: Matt Zurcher Second: Jeff Wasowicz Status: Passed

Yes: Darlene Packard, Jeff Wasowicz, Matt Zurcher

No: ViciLee Jacobs, Tom Steele

B. Approve Central Yavapai Fire District - Fiscal Certification for Fiscal Year 2017-2018 Budget

Attorney Cornelius explained that the law requires the Chair and Clerk of the Board certify that the agency is not incurring debt or liability in excess of the taxes that are levied.

Motion to approve Central Yavapai Fire District Fiscal Certification for Fiscal Year 2017-2018 Budget.

Move: Matt Zurcher Second: Tom Steele Status: Passed

Yes: ViciLee Jacobs, Darlene Packard, Tom Steele, Jeff Wasowicz, Matt Zurcher

C. Approve Chino Valley Fire District Resolution 2017-02 and Fiscal Year 2017-2018 Final Budget

Motion to approve Chino Valley Fire District Resolution 2017-02 and Fiscal Year 2017-2018 Final Budget.

Move: Julie Pettit Second: Dave Dobbs Status: Passed

Yes: Dave Dobbs, Cyndy Dicus, Julie Pettit, Todd League, Rick Mayday

D. Approve Chino Valley Fire District - Fiscal Certification for Fiscal Year 2017-2018 Budget

Motion to approve Chino Valley Fire District Fiscal Certification for Fiscal Year 2017-2018 Budget.

Move: Dave Dobbs Second: Todd League Status: Passed

Yes: Dave Dobbs, Cyndy Dicus, Julie Pettit, Todd League, Rick Mayday

E. Approve Central Arizona Fire and Medical Authority Resolution 2017-03 and Fiscal Year 2017-2018 Final Budget

Motion to approve Central Arizona Fire and Medical Authority Resolution 2017-03 and Fiscal Year 2017-2018 Final Budget.

Move: Darlene Packard Second: Dave Dobbs Status: Passed

Yes: Dave Dobbs, Darlene Packard, Julie Pettit, Jeff Wasowicz, Matt Zurcher

F. Approve Central Arizona Fire and Medical Authority - Fiscal Certification for Fiscal Year 2017-2018 Budget

Motion to approve Central Arizona Fire and Medical Authority Fiscal Certification for Fiscal Year 2017-2018 Budget.

Move: Dave Dobbs Second: Matt Zurcher Status: Passed

Yes: Dave Dobbs, Darlene Packard, Julie Pettit, Jeff Wasowicz, Matt Zurcher

9. ADJOURNMENT

CAFMA Board - Motion to adjourn Joint Meeting at 5:17 p.m. Move: Darlene Packard Second: Dave Dobbs Status: Passed

Yes: Dave Dobbs, Darlene Packard, Julie Pettit, Jeff Wasowicz, Matt Zurcher

CYFD Board - Motion to adjourn Joint Meeting at 5:17 p.m. Move: Jeff Wasowicz Second: Tom Steele Status: Passed

Yes: ViciLee Jacobs, Darlene Packard, Jeff Wasowicz, Matt Zurcher, Tom Steele

CVFD Board - Motion to adjourn Joint Meeting at 5:17 p.m. Move: Dave Dobbs Second: Todd League Status: Passed

Yes: Dave Dobbs, Julie Pettit, Rick Mayday, Todd League, Cyndy Dicus

| Central Yavapai Fire District Board Clerk | Date |
|--|------|
| Chino Valley Fire District Board Clerk | Date |
| Central Arizona Fire and Medical Authority Board Clerk | Date |

The Central Yavapai Fire District Board of Directors have reviewed and approved the following financial documents to include Income Statements, Balance Sheets, and Bank Reconciliations with supporting documents, Revenue and Expenditure Graphs, and Cash Flow Projections in compliance with A.R.S. § 48-805, 807.

| CY | Έ | \Box | G | an | ام | ra | 1 | =, | ır | ٦٢ | 1 |
|--------------|---|--------|-----|----|----|----|---|----|----|----|---|
| \mathbf{c} | | ப | (36 | 7I | | _ | | ı | 11 | ш | 1 |

CYFD Bond Debt Service

| Fire Board Chairperson | Date |
|------------------------|------|
| Fire Board Clerk | Date |

Bank Reconciliation Summary

| BANK CONTROL ID: CYFD - GENERAL FUND | DESC: GENERAL FUND | ACCOUNT NO: 1100 |
|--------------------------------------|--------------------|------------------|
| Beginning Balance: | 06/01/17 | \$778,093.48 |
| Deposits and Credits: | | \$190,206.18 |
| Checks and Charges: | | (\$719,561.60) |
| Adjustments: | | \$0.00 |
| Ending Balance Per Reconciliation: | | \$248,738.06 |
| Ending Balance Per Bank Statement: | 06/30/17 | \$248,738.06 |
| * Outstanding Deposits and Credits: | 06/30/17 | \$0.00 |
| * Outstanding Checks and Charges: | 06/30/17 | \$0.00 |
| Ending Book Balance: | 06/30/17 | \$248,738.06 |
| | | |

BR Checks and Charges Cleared

| CYFD | D General Fund General Fund | | | | | |
|----------|-----------------------------|--------------------------------|-----------------|--------------------|--------------|--|
| Date | Document | Description | Module | Company | Amount | |
| 05/22/17 | 70060105 | Kendhammer & Partners, L.L.P. | AP | CYFD | \$6,138.58 | |
| 06/19/17 | 70060106 | Burch & Cracchiolo, P.A. | AP | CYFD | \$3,645.00 | |
| 06/19/17 | 70060107 | Chase Card Services | AP | CYFD | \$600.00 | |
| 06/30/17 | Cash w/County | Transfer to CAFMA | GL | CYFD | \$708,852.70 | |
| 06/30/17 | Cash w/County | Error made by County Treasurer | GL | CYFD | \$325.32 | |
| | | | TOTAL CHECKS AN | D CHARGES CLEARED: | \$719,561.60 | |

BR Deposits and Credits Cleared

| CYFD | General Fund | (| General Fund | | 1100 |
|----------|---------------|------------------------|------------------|---------------------|--------------|
| Date | Document | Description | Module | Company | Amount |
| 06/30/17 | Cash w/County | Tax & Interest Revenue | GL | CYFD | \$190,206.18 |
| | | | TOTAL DEPOSITS A | ND CREDITS CLEARED: | \$190,206.18 |

7/18/17 9:47:05 AM

CENTRAL YAVAPAI FIRE DISTRICT

Page: 1

BR Checks and Charges Outstanding

For the Bank Statement ending:

| | _ | | | | |
|------|----------|-------------|--------|---------|--------|
| Date | Document | Description | Module | Company | Amount |

TOTAL CHECKS AND CHARGES OUTSTANDING:

7/18/17 9:47:41 AM

CENTRAL YAVAPAI FIRE DISTRICT

Page: 1

BR Deposits and Credits Outstanding

For the Bank Statement ending:

| Date | Document | Description | Module | Company | Amount |
|------|----------|-------------|--------|---------|--------|
| | | | | | |

TOTAL DEPOSITS AND CREDITS OUTSTANDING:

Bank Reconciliation Register

| Document Number | Date | BR Status | Void? | Description | Date Cleared | Amount |
|------------------------|------------------|-------------|-------|--------------------------------|---------------------|--------------|
| MODULE: CHECKS FROM | M ACCOUNTS PAY | ABLE | | | | |
| BANK CONTROL ID: CYF | D - GENERAL FUND | | | | | |
| 70060106 | 06/19/17 | Marked | No | Burch & Cracchiolo, P.A. | 07/10/17 | \$3,645.00 |
| 70060107 | 06/19/17 | Marked | No | Chase Card Services | 07/10/17 | \$600.00 |
| | | | | | SUB TOTAL FOR BANK: | \$4,245.00 |
| | | | | | TOTAL FOR MODULE: | \$4,245.00 |
| MODULE: JOURNAL ENT | RIES FROM GEN | ERAL LEDGEF | 2 | | | |
| BANK CONTROL ID: CYF | D - GENERAL FUND | | | | | |
| Cash w/County | 06/30/17 | Marked | No | Transfer to CAFMA | 07/10/17 | \$708,852.70 |
| Cash w/County | 06/30/17 | Marked | No | Tax & Interest Revenue | 07/10/17 | \$190,206.18 |
| Cash w/County | 06/30/17 | Marked | No | Error made by County Treasurer | 07/18/17 | \$325.32 |
| | | | | | SUB TOTAL FOR BANK: | \$899,384.20 |
| | | | | | TOTAL FOR MODULE: | \$899,384.20 |

7/18/17 9:48:46 AM

CENTRAL YAVAPAI FIRE DISTRICT

Page: 1

BR Adjustments Report For the Bank Statement ending:

Description

GL Account Offset Amt Adj. Amt

DOCUMENT:

Document

Date

ADJUSTMENT DOCUMENT "TOTAL:

TOTAL FOR ALL ADJUSTMENTS:

GL Trial Balance Worksheet

For The Period of 6/1/2017 through 6/30/2017

Balances

| Account | Description | Beginning | Debits | Credits | Ending | Adjustments |
|--------------|--------------------------|--------------|--------------|--------------|----------------|-------------|
| 1100.0.0.000 | Cash with Yavapai County | \$383,315.80 | \$190,206.18 | \$713,423.02 | (\$139,901.04) | |
| | TOTALS | \$383,315.80 | \$190,206.18 | \$713,423.02 | (\$139,901.04) | |

^{*} Inactive accounts are marked and appear in grey.

Total Net Assets

Total Liabilities and Net Assets

CENTRAL YAVAPAI FIRE DISTRICT

Balance Sheet As of 6/30/2017

Assets

(446,871.20) \$(204,639.70)

| | 7.000.0 | |
|--------------------------------|----------------------------|----------------|
| Current Assets | | |
| Cash with Yavapai County | \$(139,901.04) | |
| Capital Reserve Fund | (391,157.98) | |
| Taxes Receivable | 326,371.94 | |
| Misc. Receivables | 6,088.40 | |
| Retiree / Insurance Receivable | (6,041.02) | |
| Total Current Assets | | \$(204,639.70) |
| Total Assets | | \$(204,639.70) |
| | Liabilities and Net Assets | |
| Current Liabilities | | |
| Accrued Payroll Expenses | \$(15.65) | |
| Federal Tax Withheld | (0.03) | |
| PSPRS Withheld | 0.04 | |
| Vol. Pension & Relief Withheld | (30.81) | |
| FF Association Dues Withheld | (24.00) | |
| Credit Union Monies Withheld | 0.62 | |
| Health Insurance Withheld | (6,391.64) | |
| Deferred Revenue | 248,692.97 | |
| Total Current Liabilities | | \$242,231.50 |
| Total Liabilities | _ | \$242,231.50 |
| Net Assets | | |
| Fund Balance | \$7,502,087.37 | |
| Current Year Net Assets | (7,948,958.57) | |

7/18/17

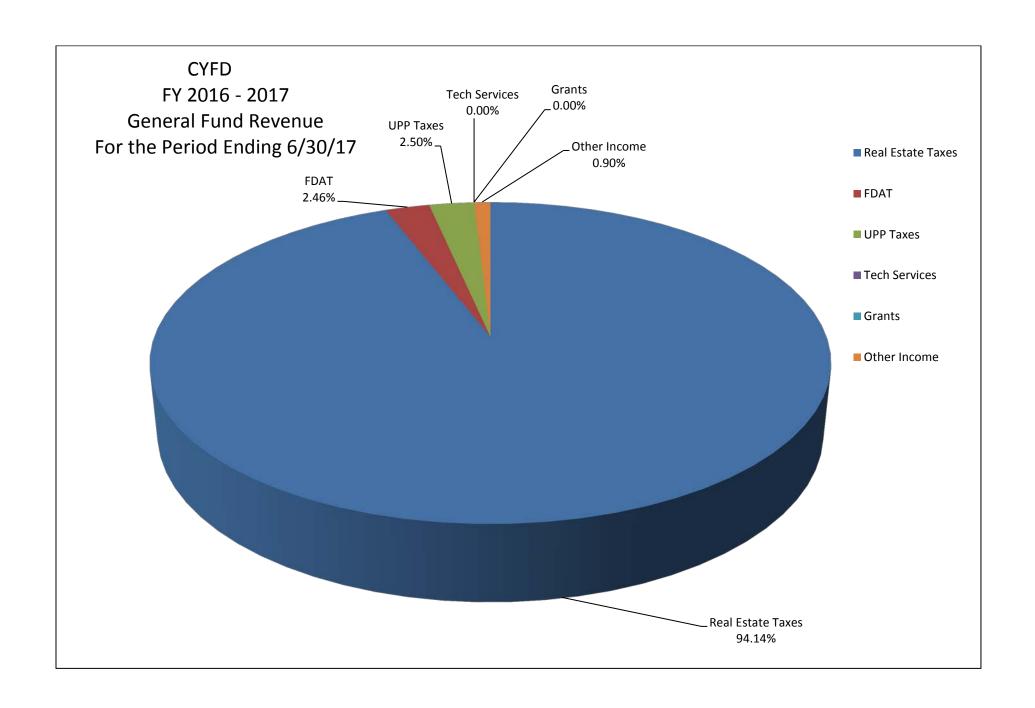
9:52:34 AM

Income Statement

(Original Budget to Actual Comparison) For the period of 6/1/2017 Through 6/30/2017

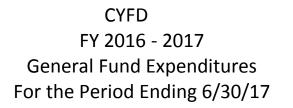
| | A | Current Pe | riod | | Year To Date | | | | | |
|------------------------------------|----------------------------------|------------|---|--------------------|---|---|-----------------------------------|----------|--|--|
| | Account Actu | al Budget | Variance | % | Actual | Budget | Variance | % | | |
| Revenues | | | | | | | | | | |
| Real Estate Tax | 40000000 | | | | | | | | | |
| Personal Property Tax | 179,059.3 410000000 | 0.00 | 179,059.35 | 0.0 | 13,247,217.83 | 14,116,233.00 | (869,015.17) | (6.2) | | |
| r orsonar roporty rax | 4,746.5 | 0.00 | 4,746.58 | 0.0 | 834,878.38 | 0.00 | 834,878.38 | 0.0 | | |
| Fire District Assistance Tax | 420000000 4,682.3 | 36 0.00 | 4,682.36 | 0.0 | 321,035.16 | 313,900.00 | 7,135.16 | 2.3 | | |
| Cell Tower Lease Revenue | 4,862.3 | 0.00 | 4,002.30 | 0.0 | 321,035.16 | 313,900.00 | 7,135.16 | 2.3 | | |
| Interest Income Consul Fired | 0.0 | 0.00 | 0.00 | 0.0 | 17,132.80 | 38,000.00 | (20,867.20) | (54.9) | | |
| Interest Income-General Fund | 490000000 1,717.8 | 39 0.00 | 1,717.89 | 0.0 | 15,763.20 | 0.00 | 15,763.20 | 0.0 | | |
| Misc. Income | 510000000 | | • | | • | | • | | | |
| Communications Contracting Revenue | 0.0 514041000 | 0.00 | 0.00 | 0.0 | 227.60 | 0.00 | 227.60 | 0.0 | | |
| Ç | 0.0 | 0.00 | 0.00 | 0.0 | 15,065.34 | 0.00 | 15,065.34 | 0.0 | | |
| Grant-FEMA-SAFER | 543050005 0.0 | 0.00 | 0.00 | 0.0 | 65,486.86 | 65,000.00 | 486.86 | 0.7 | | |
| Warehouse Purchasing Group | 570000000 | 0.00 | 0.00 | 0.0 | · | 00,000.00 | | | | |
| | 0.0 | | 0.00 | 0.0 | (15,099.98) | 0.00 | (15,099.98) | 0.0 | | |
| Net Revenues | \$190,206.7 | \$0.00 | \$190,206.18 | 0.0% | \$14,501,707.19 | \$14,533,133.00 | \$(31,425.81) | 0.002% | | |
| Personnel Expenses | | | | | | | | | | |
| Shift O.T. Salaries/Operations | 611230000 | | | | | | | | | |
| Off District WL - Covg & Pay | \$0.0 611431000 | 00 \$0.00 | \$0.00 | 0.0% | \$(7,284.77) | \$0.00 | \$7,284.77 | 0.0% | | |
| | 0.0 | 0.00 | 0.00 | 0.0 | (7,798.80) | 0.00 | 7,798.80 | 0.0 | | |
| Fire Authority Funding | 670010000 | 70 0.00 | (700 052 70) | 0.0 | 14 220 422 06 | 14 440 622 00 | 120 200 04 | 0.0 | | |
| Total Personnel Expenses | 708,852.7 \$708,852. 7 | | (708,852.70) \$(708,852.70) | 0.0 0.0% | 14,329,432.96 \$14,314,349.39 | 14,449,633.00 \$14,449,633.00 | 120,200.04 \$135,283.61 | 0.8 | | |
| Supply Expenses | ,, | , , , , , | ,,,,,,,,,,,,,,,,,,,,,,,,,,,,,,,,,,,,,,, | | , | , , ,,,,,,,,,,,,,,,,,,,,,,,,,,,,,,,,,,, | •, | | | |
| Vehicle Maint (Routine) | 625048000 | | | | | | | | | |
| verille Maint (Roddine) | \$0.0 | 00 \$0.00 | \$0.00 | 0.0% | \$(6.65) | \$0.00 | \$6.65 | 0.0% | | |
| Total Supply Expenses | \$0.0 | \$0.00 | \$0.00 | 0.0% | \$(6.65) | \$0.00 | \$6.65 | 0.0% | | |
| Service Expenses | | | | | | | | | | |
| Audit & Accounting | 640010000 | | | | | | | | | |
| | \$0.0 | 90.00 | \$0.00 | 0.0% | \$12,494.05 | \$2,000.00 | \$(10,494.05) | (524.7)% | | |

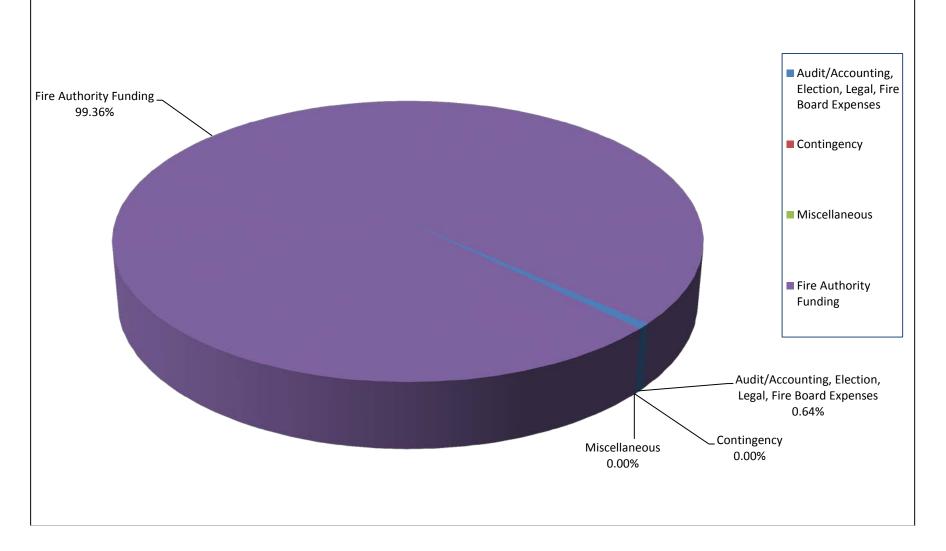
| Other Prof Services/Admin | 640510000 | | | | | | | |
|-------------------------------|---------------------|-----------|----------------|------|------------------|-----------------|------------------|------------|
| | 0.0 | 0.00 | 0.00 | 0.0 | 62,896.65 | 75,500.00 | 12,603.35 | 16.7 |
| Legal Services - Routine | 641010000 0.0 | 0.00 | 0.00 | 0.0 | 12,067.29 | 5,000.00 | (7,067.29) | (1.41.2) |
| Legal Services - Non-Routine | 641010600 | 0.00 | 0.00 | 0.0 | 12,007.29 | 5,000.00 | (7,067.29) | (141.3) |
| | 3,645.0 | 0.00 | (3,645.00) | 0.0 | 53,170.04 | 0.00 | (53,170.04) | 0.0 |
| Fire Board Expenses | 644110000 | | (222.22) | | | | (10==1) | (40.0) |
| Misc/Admin | 600.0 661010000 | 0.00 | (600.00) | 0.0 | 1,125.71 | 1,000.00 | (125.71) | (12.6) |
| W100// W111111 | 325.3 | 0.00 | (325.32) | 0.0 | 325.32 | 0.00 | (325.32) | 0.0 |
| Total Service Expenses | \$4,570.3 | \$0.00 | \$(4,570.32) | 0.0% | \$142,079.06 | \$83,500.00 | \$(58,579.06) | (70.2)% |
| Total Expenses | \$713,423. 0 | <u>12</u> | \$(713,423.02) | | \$14,456,421.80 | \$14,533,133.00 | \$76,711.20 | 0.5% |
| Income (Loss) from Operations | \$(523,216.8 | 4) \$0.00 | \$(523,216.84) | 0.0% | \$(142,072.41) | \$(83,500.00) | \$58,572.41 | 0.01% |
| Contingency | | | | | | | | |
| Funded Contingency/Admin | 780010000 | | | | | | | |
| | \$0.0 | \$0.00 | \$0.00 | 0.0% | \$0.00 | \$(20,000.00) | \$20,000.00 | 100.0% |
| Total Contingency | \$0.0 | \$0.00 | \$0.00 | 0.0% | \$0.00 | \$(20,000.00) | \$20,000.00 | 100.0% |
| Net Income (Loss) | \$(523,216.8 | \$0.00 | \$(523,216.84) | 0.0% | \$(7,948,958.57) | \$(20,000.00) | \$(7,928,958.57) | (39644.8)% |



REVENUE

| | (| Current | YTD | |
|-------------------|------|------------|------------------|--------|
| | Mont | th Revenue | Budget | |
| Real Estate Taxes | \$ | 179,059 | \$ 14,116,233 | 94.14 |
| FDAT | \$ | 4,682 | \$ 313,900 | 2.46 |
| UPP Taxes | \$ | 4,747 | \$ - | 2.50 |
| Tech Services | \$ | - | \$ 38,000 | 0.00 |
| Grants | \$ | - | \$ 65,000 | 0.00 |
| Other Income | \$ | 1,718 | \$ - | 0.90 |
| | \$ | 190,206 | \$ 14,533,133 | 100.00 |





EXPENSES

| | Current Month Actual | | | YTD Budget | |
|--|-------------------------|---------|----|------------|---------------|
| Audit/Accounting, Election, Legal, Fire Board Expenses | \$ | 4,570 | \$ | 83,500 | 0.64 |
| Contingency | \$ | - | \$ | - | 0.00 |
| Miscellaneous Fire Authority Funding | \$ | 708,853 | \$ | 14,449,633 | 0.00 99.36 |
| | \$ | 713,423 | \$ | 14,533,133 | 100.00 |



2016 - 2017 Cash Flow by Month: July Board Meeting

| | | | | Act | ual | | | | | | | Actual |
|--|-----------|-----------|-----------|-----------|-----------|-------------|-----------|-----------|-----------|-----------|-------------|-----------|
| | July | Aug. | Sept. | Oct. | Nov. | Dec. | Jan. | Feb. | March | April | May | June |
| Revenues: | | | | | | | | | | | | |
| Property Taxes | 50,468 | 26,519 | 789,429 | 3,589,494 | 3,154,358 | 896,697 | 368,574 | 394,891 | 606,436 | 3,343,070 | 678,353 | 183,806 |
| FDAT | 1,423 | 661 | 8,777 | 86,411 | 75,219 | 24,923 | 11,762 | 8,291 | 12,638 | 62,586 | 23,662 | 4,682 |
| Fee for Service | 24,503 | - | - | - | - | - | - | 2,889 | (3,861) | 2,889 | 5,778 | - |
| Interest Income | 1,070 | 457 | 539 | - | 880 | 4,138 | - | 850 | - | - | 1,060 | 1,718 |
| Grants | - | - | - | - | - | - | 4,099 | - | - | - | | - |
| Miscellaneous Non Levy | 28,631 | - | - | 425 | - | 5,000 | - | - | (33,649) | 51,156 | - | - |
| RevenueTotals: | 106,095 | 27,637 | 798,746 | 3,676,330 | 3,230,457 | 930,758 | 384,436 | 406,921 | 581,564 | 3,459,701 | 708,853 | 190,206 |
| Expenditures: | | | | | | | | | | | | |
| Audit/Accounting, Election, Legal, Fire Board Expenses | - | 3,798 | - | 10,913 | 9,592 | 81,232 | 1,851 | 8,907 | 7,547 | 6,549 | 7,120 | 4,570 |
| Fire Authority Funding | - | 115,320 | 55,670 | 798,744 | 3,676,329 | 3,230,456 | 930,168 | 384,430 | 329,609 | 625,107 | 3,474,745 | 708,853 |
| Miscellaneous | (2,143) | 3,032 | - | - | 216 | | | | (1,166) | (15,090) | | |
| ExpenditureTotals: | (2,143) | 122,151 | 55,670 | 809,657 | 3,686,138 | 3,311,688 | 932,019 | 393,337 | 335,990 | 616,566 | 3,481,865 | 713,423 |
| Monthly Net Cash | 108,238 | (94,514) | 743,076 | 2,866,673 | (455,680) | (2,380,930) | (547,583) | 13,584 | 245,574 | 2,843,135 | (2,773,012) | (523,217) |
| Cumulative Net Cash | 2,642,816 | 2,548,302 | 3,291,378 | 6,158,051 | 5,702,371 | 3,321,441 | 2,773,858 | 2,760,274 | 2,514,700 | 5,357,835 | 2,584,823 | 2,061,606 |
| Cash Balance | 2,534,578 | 2,440,065 | 3,183,141 | 6,049,814 | 5,594,133 | 3,213,203 | 2,665,619 | 2,679,203 | 2,433,629 | 5,276,764 | 2,503,752 | 1,980,535 |
| Capital Reserve \$0.00 | 7,077 | 7,078 | 7,079 | 7,080 | 7,082 | 7,671 | 7,677 | 7,679 | 2 | - | - | - |

Central Yavapai Fire District General Fund Tax Collection Information

| | FY 04-05 | FY 05-06 | FY 06-07 | FY 07-08 | FY 08-09 | FY 09-10 | FY 10-11 | FY 11-12 | FY 12-13 | FY 13-14 | FY 14-15 | FY 15-16 | FY 16-17 |
|-------------|-------------|-------------|-------------|--------------|--------------|--------------|--------------|--------------|--------------|--------------|--------------|--------------|--------------|
| Total Levy | \$6,913,768 | \$8,081,850 | \$9,436,030 | \$11,846,174 | \$13,463,373 | \$13,408,327 | \$13,409,077 | \$12,030,906 | \$11,565,704 | \$11,463,180 | \$12,355,859 | \$13,284,318 | \$14,116,233 |
| Month | Collected | Collected | Collected | Collected | Collected | Collected | Collected | Collected | Collected | Collected | Collected | Collected | Collected |
| July | \$90,827 | \$96,915 | \$83,783 | \$87,156 | \$110,039 | \$132,171 | \$160,816 | \$97,118 | \$98,218 | \$49,130 | \$52,496 | \$78,757 | \$50,468 |
| % | 1.8561% | 1.9390% | 1.1706% | 1.3917% | 0.8173% | 0.986% | 1.199% | 0.807% | 0.849% | 0.429% | 0.425% | 0.593% | 0.358% |
| % To Date | 1.8561% | 1.9390% | 1.1706% | 1.3917% | 0.8173% | 0.9857% | 1.1993% | 0.8072% | 0.8492% | 0.4286% | 0.4249% | 0.5929% | 0.3575% |
| August | \$19,394 | \$33,539 | \$29,902 | \$29,493 | \$43,363 | \$54,230 | \$67,211 | \$67,725 | \$53,505 | \$31,390 | \$16,334 | \$33,291 | \$26,519 |
| % | 0.8204% | 0.4024% | 0.3082% | 0.3634% | 0.3221% | 0.404% | 0.501% | 0.563% | 0.463% | 0.274% | 0.132% | 0.251% | 0.188% |
| % To Date | 2.6765% | 2.3414% | 1.4788% | 1.7551% | 1.1394% | 1.3902% | 1.7005% | 1.3702% | 1.3118% | 0.7024% | 0.5571% | 0.8435% | 0.5454% |
| September | \$539,210 | \$70,431 | \$177,924 | \$43,626 | \$107,451 | \$54,153 | \$117,450 | \$77,250 | \$838,823 | \$648,107 | \$1,095,501 | \$1,245,953 | \$789,429 |
| % | 0.6101% | 1.9306% | 3.9653% | 0.4126% | 0.7981% | 0.404% | 0.876% | 0.642% | 7.253% | 5.654% | 8.866% | 9.379% | 5.592% |
| % To Date | 3.2866% | 4.2720% | 5.4441% | 2.1677% | 1.9375% | 1.7941% | 2.5764% | 2.0123% | 8.5645% | 6.3562% | 9.4233% | 10.2226% | 6.1377% |
| October | \$1,927,176 | \$2,875,353 | \$3,215,840 | \$4,532,443 | \$5,218,751 | \$4,889,830 | \$4,830,888 | \$3,857,770 | \$4,051,242 | \$3,652,128 | \$4,537,288 | \$4,753,774 | \$3,589,494 |
| % | 29.4660% | 34.7343% | 32.5873% | 37.6731% | 38.763% | 36.469% | 36.027% | 32.065% | 35.028% | 31.860% | 36.722% | 35.785% | 25.428% |
| % To Date | 32.7526% | 39.0064% | 38.0313% | 39.8408% | 40.7001% | 38.2627% | 38.6034% | 34.0777% | 43.5926% | 38.2159% | 46.1451% | 46.0074% | 31.5659% |
| November | \$1,286,650 | \$1,314,493 | \$1,569,999 | \$1,445,614 | \$1,464,437 | \$1,810,813 | \$1,771,286 | \$2,173,940 | \$1,136,001 | \$1,662,046 | \$776,001 | \$1,053,509 | \$3,154,358 |
| % | 23.1259% | 17.1466% | 17.5005% | 16.1786% | 10.877% | 13.505% | 13.210% | 18.070% | 9.822% | 14.499% | 6.280% | 7.930% | 22.346% |
| % To Date | 55.8785% | 56.1530% | 55.5318% | 56.0194% | 51.5773% | 51.7678% | 51.8130% | 52.1474% | 53.4147% | 52.7149% | 52.4255% | 53.9379% | 53.9115% |
| December | \$196,952 | \$436,441 | \$487,646 | \$518,402 | \$653,937 | \$804,068 | \$703,572 | \$598,094 | \$657,523 | \$682,390 | \$822,849 | \$847,617 | \$896,697 |
| % | 2.8328% | 2.8396% | 2.8162% | 3.2900% | 4.8572% | 5.9968% | 5.2470% | 4.9713% | 5.6851% | 5.9529% | 6.6596% | 6.3806% | 6.3522% |
| % To Date | 58.7113% | 58.9926% | 58.3480% | 59.3094% | 56.4344% | 57.7646% | 57.0600% | 57.1187% | 59.0998% | 58.6678% | 59.0851% | 60.3185% | 60.2637% |
| January | \$144,098 | \$182,929 | \$233,164 | \$418,982 | \$429,557 | \$418,693 | \$440,523 | \$471,527 | \$316,971 | \$345,369 | \$323,603 | \$302,609 | \$368,574 |
| % | 2.5007% | 2.0818% | 1.4652% | 1.4671% | 3.1906% | 3.1226% | 3.2853% | 3.9193% | 2.7406% | 3.0129% | 2.6190% | 2.2779% | 2.6110% |
| % To Date | 61.2120% | 61.0744% | 59.8132% | 60.7765% | 59.6250% | 60.8872% | 60.3453% | 61.0380% | 61.8405% | 61.6806% | 61.7041% | 62.5964% | 62.8747% |
| February | \$97,852 | \$263,264 | \$278,975 | \$364,994 | \$418,260 | \$491,337 | \$579,652 | \$452,569 | \$404,624 | \$354,364 | \$337,873 | \$351,342 | \$394,891 |
| % | 2.5771% | 1.7459% | 1.8239% | 1.6772% | 3.1067% | 3.6644% | 4.3228% | 3.7617% | 3.4985% | 3.0913% | 2.7345% | 2.6448% | 2.7974% |
| % To Date | 63.7891% | 62.8203% | 61.6371% | 62.4537% | 62.7317% | 64.5516% | 64.6681% | 64.7997% | 65.3389% | 64.7719% | 64.4386% | 65.2412% | 65.6721% |
| March | \$154,631 | \$371,324 | \$361,669 | \$535,404 | \$589,848 | \$622,420 | \$585,713 | \$469,035 | \$388,803 | \$444,942 | \$486,368 | \$526,700 | \$606,436 |
| % | 2.2141% | 2.0772% | 2.2658% | 2.2945% | 4.3811% | 4.6420% | 4.3680% | 3.8986% | 3.3617% | 3.8815% | 3.9363% | 3.9648% | 4.2960% |
| % To Date | 66.0032% | 64.8975% | 63.9029% | 64.7482% | 67.1128% | 69.1937% | 69.0361% | 68.6983% | 68.7006% | 68.6534% | 68.3749% | 69.2061% | 69.9681% |
| April | \$1,458,917 | \$1,771,951 | \$2,150,211 | \$2,612,277 | \$3,055,585 | \$3,015,293 | \$3,016,004 | \$2,866,023 | \$2,744,532 | \$2,658,334 | \$3,204,400 | \$3,444,316 | \$3,343,070 |
| % | 21.1757% | 18.1462% | 21.9855% | 18.9281% | 22.6955% | 22.4882% | 22.4923% | 23.8222% | 23.7299% | 23.1902% | 25.9343% | 25.9277% | 23.6824% |
| % To Date | 87.1789% | 83.0437% | 85.8884% | 83.6763% | 89.8083% | 91.6819% | 91.5284% | 92.5205% | 92.4305% | 91.8436% | 94.3092% | 95.1337% | 93.6506% |
| May | \$831,445 | \$488,790 | \$577,825 | \$793,414 | \$879,374 | \$916,959 | \$947,777 | \$798,148 | \$740,157 | \$716,914 | \$380,081 | \$416,552 | \$678,353 |
| % | 11.3797% | 14.9929% | 10.8976% | 14.6802% | 6.5316% | 6.8387% | 7.0682% | 6.6341% | 6.3996% | 6.2541% | 3.0761% | 3.1357% | 4.8055% |
| % To Date | 98.5586% | 98.0365% | 96.7860% | 98.3565% | 96.3399% | 98.5206% | 98.5966% | 99.1546% | 98.8301% | 98.0977% | 97.3853% | 98.2694% | 98.4561% |
| June | \$114,278 | \$116,499 | \$159,436 | \$136,155 | \$145,703 | \$170,884 | \$174,933 | \$177,193 | \$161,596 | \$161,606 | \$181,986 | \$200,523 | \$183,806 |
| % | 0.9877% | 1.7911% | 2.0166% | 1.3217% | 1.0822% | 1.2745% | 1.3046% | 1.4728% | 1.3972% | 1.4098% | 1.4729% | 1.5095% | 1.3021% |
| % To Date | 99.5463% | 99.8277% | 98.8026% | 99.6782% | 97.4221% | 99.7951% | 99.9012% | 100.6274% | 100.2273% | 99.5075% | 98.8582% | 99.7789% | 99.7582% |
| TOTALS | \$6,310,280 | \$7,110,845 | \$8,354,861 | \$10,038,188 | \$13,116,306 | \$13,380,852 | \$13,395,823 | \$12,106,390 | \$11,591,996 | \$11,406,720 | \$12,214,780 | \$13,254,943 | \$14,082,095 |
| Delinquency | 0.4537% | 0.1723% | 1.1974% | 0.3218% | 2.5779% | 0.2049% | 0.0988% | -0.6274% | -0.2273% | 0.4925% | 1.1418% | 0.2211% | 0.2418% |

Central Yavapai Fire District FDAT Collection Information

| | FY 04-05 | FY 05-06 | FY 06-07 | FY 07-08 | FY 08-09 | FY 09-10 | FY 10-11 | FY 11-12 | FY 12-13 | FY 13-14 | FY 14-15 | FY 15-16 | FY 16-17 |
|-------------|-----------|-----------|-----------|-----------|-----------|-----------|-----------|-----------|-----------|-----------|-----------|-----------|-----------|
| Total Levy | \$300,000 | \$300,000 | \$300,000 | \$300,000 | \$300,000 | \$300,000 | \$300,000 | \$300,000 | \$338,000 | \$309,352 | \$313,900 | \$313,900 | \$313,900 |
| Month | Collected |
| July | \$4,703 | \$4,168 | \$2,975 | \$2,464 | \$1,301 | \$3,143 | \$3,697 | \$2,595 | \$3,064 | \$1,979 | \$1,836 | \$2,501 | \$1,423 |
| % | 2.1203% | -0.8239% | 5.0433% | 2.0287% | 0.4338% | 1.048% | 1.232% | 0.865% | 0.907% | 0.640% | 0.585% | 0.797% | 0.453% |
| % To Date | 2.1203% | -0.8239% | 5.0433% | 2.0287% | 0.4338% | 1.0476% | 1.2324% | 0.8651% | 0.9066% | 0.6398% | 0.5848% | 0.7966% | 0.4533% |
| August | \$1,604 | \$1,731 | \$1,333 | \$1,258 | \$1,226 | \$1,248 | \$1,915 | \$1,736 | \$1,536 | \$902 | \$823 | \$1,456 | \$661 |
| % | 1.0461% | 0.6483% | 0.4096% | 0.4382% | 0.4085% | 0.416% | 0.638% | 0.579% | 0.455% | 0.291% | 0.262% | 0.464% | 0.211% |
| % To Date | 3.1664% | -0.1756% | 5.4529% | 2.4669% | 0.8423% | 1.4636% | 1.8709% | 1.4439% | 1.3611% | 0.9312% | 0.8471% | 1.2606% | 0.6638% |
| September | \$21,474 | \$1,724 | \$2,051 | \$868 | \$1,745 | \$1,257 | \$2,388 | \$1,448 | \$19,621 | \$15,016 | \$25,478 | \$26,332 | \$8,777 |
| % | 0.5869% | 0.9866% | 0.0000% | 0.3293% | 0.582% | 0.419% | 0.796% | 0.483% | 5.805% | 4.854% | 8.117% | 8.389% | 2.796% |
| % To Date | 3.7533% | 0.8109% | 5.4529% | 2.7962% | 1.4240% | 1.8825% | 2.6670% | 1.9266% | 7.1662% | 5.7853% | 8.9637% | 9.6492% | 3.4600% |
| October | \$82,848 | \$96,135 | \$102,106 | \$97,685 | \$101,806 | \$99,555 | \$96,016 | \$93,006 | \$101,218 | \$95,055 | \$78,715 | \$97,909 | \$86,411 |
| % | 28.7499% | 29.9224% | 26.7685% | 33.8371% | 33.9354% | 33.185% | 32.005% | 31.002% | 29.946% | 30.727% | 25.076% | 31.191% | 27.528% |
| % To Date | 32.5032% | 30.7333% | 32.2214% | 36.6333% | 35.3594% | 35.0674% | 34.6725% | 32.9286% | 37.1125% | 36.5125% | 34.0402% | 40.8405% | 30.9882% |
| November | \$62,790 | \$59,803 | \$55,973 | \$56,540 | \$50,916 | \$52,928 | \$50,646 | \$59,997 | \$53,327 | \$50,582 | \$58,108 | \$43,410 | \$75,219 |
| % | 26.5042% | 22.8299% | 24.3841% | 20.2237% | 16.9722% | 17.6426% | 16.8819% | 19.9989% | 15.7772% | 16.3508% | 18.5116% | 13.8292% | 23.9628% |
| % To Date | 59.0074% | 53.5633% | 56.6055% | 56.8570% | 52.3315% | 52.7100% | 51.5544% | 52.9274% | 52.8897% | 52.8633% | 52.5518% | 54.6697% | 54.9510% |
| December | \$8,615 | \$18,356 | \$14,523 | \$14,149 | \$14,552 | \$17,550 | \$19,555 | \$15,865 | \$18,751 | \$17,866 | \$19,303 | \$20,201 | \$24,923 |
| % | 2.6880% | 3.1634% | 3.0781% | 3.4052% | 4.8505% | 5.8501% | 6.5184% | 5.2883% | 5.5476% | 5.7753% | 6.1494% | 6.4354% | 7.9398% |
| % To Date | 61.6954% | 56.7267% | 59.6835% | 60.2621% | 57.1821% | 58.5602% | 58.0728% | 58.2157% | 58.4373% | 58.6386% | 58.7012% | 61.1051% | 62.8908% |
| January | \$8,021 | \$9,532 | \$9,359 | \$12,416 | \$11,850 | \$12,187 | \$11,920 | \$12,904 | \$12,073 | \$20,052 | \$11,243 | \$10,565 | \$11,762 |
| % | 3.2227% | 2.4080% | 2.3099% | 2.0084% | 3.9501% | 4.0624% | 3.9733% | 4.3013% | 3.5719% | 6.4819% | 3.5817% | 3.3658% | 3.7471% |
| % To Date | 64.9180% | 59.1347% | 61.9934% | 62.2705% | 61.1321% | 62.6225% | 62.0461% | 62.5170% | 62.0092% | 65.1205% | 62.2829% | 64.4709% | 66.6378% |
| February | \$4,527 | \$7,787 | \$9,793 | \$10,562 | \$9,794 | \$11,387 | \$10,332 | \$10,894 | \$11,450 | \$8,863 | \$7,979 | \$7,946 | \$8,291 |
| % | 2.8210% | 1.9308% | 1.8404% | 2.4433% | 3.265% | 3.796% | 3.444% | 3.631% | 3.388% | 2.865% | 2.542% | 2.531% | 2.641% |
| % To Date | 67.7390% | 61.0655% | 63.8338% | 64.7138% | 64.3968% | 66.4183% | 65.4902% | 66.1482% | 65.3968% | 67.9857% | 64.8248% | 67.0023% | 69.2790% |
| March | \$5,620 | \$16,226 | \$12,337 | \$12,305 | \$12,699 | \$13,595 | \$14,808 | \$12,280 | \$11,003 | \$10,149 | \$12,656 | \$12,018 | \$12,638 |
| % | 2.2914% | 1.4983% | 1.9114% | 2.0156% | 4.2329% | 4.5315% | 4.9361% | 4.0932% | 3.2554% | 3.2808% | 4.0319% | 3.8284% | 4.0261% |
| % To Date | 70.0304% | 62.5638% | 65.7452% | 66.7294% | 68.6297% | 70.9498% | 70.4262% | 70.2414% | 68.6522% | 71.2665% | 68.8567% | 70.8307% | 73.3051% |
| April | \$51,786 | \$45,356 | \$45,679 | \$33,339 | \$39,613 | \$55,561 | \$57,997 | \$43,738 | \$56,579 | \$58,042 | \$65,056 | \$35,416 | \$62,586 |
| % | 17.9575% | 14.3693% | 16.6549% | 17.3709% | 13.2045% | 18.5203% | 19.3324% | 14.5794% | 16.7394% | 18.7624% | 20.7249% | 11.2825% | 19.9382% |
| % To Date | 87.9878% | 76.9331% | 82.4001% | 84.1002% | 81.8342% | 89.4701% | 89.7587% | 84.8208% | 85.3916% | 90.0289% | 89.5816% | 82.1132% | 93.2433% |
| May | \$43,885 | \$34,199 | \$37,793 | \$50,251 | \$44,834 | \$31,295 | \$25,244 | \$44,155 | \$43,984 | \$31,386 | \$22,095 | \$51,376 | \$23,662 |
| % | 13.5009% | 18.7327% | 15.3767% | 15.0484% | 14.9446% | 10.4317% | 8.4146% | 14.7184% | 13.0130% | 10.1458% | 7.0389% | 16.3671% | 7.5381% |
| % To Date | 101.4887% | 95.6658% | 97.7768% | 99.1487% | 96.7788% | 99.9019% | 98.1733% | 99.5391% | 98.4046% | 100.1747% | 96.6206% | 98.4803% | 100.7814% |
| June | \$4,629 | \$3,699 | \$4,194 | \$3,396 | \$3,537 | \$3,134 | \$4,100 | \$4,540 | \$5,694 | \$4,028 | \$4,150 | \$6,266 | \$4,682 |
| % | 0.9351% | 1.7492% | 1.8785% | 1.4651% | 1.1790% | 1.0447% | 1.3665% | 1.5132% | 1.6847% | 1.3019% | 1.3221% | 1.9962% | 1.4916% |
| % To Date | 102.4238% | 97.4149% | 99.6553% | 100.6138% | 97.9578% | 100.9465% | 99.5398% | 101.0524% | 100.0894% | 101.4767% | 97.9427% | 100.4765% | 102.2729% |
| TOTALS | \$307,271 | \$292,245 | \$298,966 | \$301,841 | \$293,873 | \$302,840 | \$298,619 | \$303,157 | \$338,302 | \$313,920 | \$307,442 | \$315,396 | \$321,035 |
| Delinquency | -2.4238% | 2.5851% | 0.3447% | -0.6138% | 2.0422% | -0.9465% | 0.4602% | -1.0524% | -0.0894% | -1.4767% | 2.0573% | -0.4765% | -2.2729% |

| Page: 5 |
|--|
| |
| ,120,376.07 ,875,367.65 1,163.07- 243,845.35 |
| 4 Y |
| 6 3 5 4 0 3 7 0 9 6 1 4 6 6 8 7 7 8 8 8 7 8 8 8 7 8 8 8 8 8 8 8 |
| 06 |
| 8,852.70 |
| (36) LL35LB |

7/03/17 Yavapai County Treasurer TR046DSR C00216
15:35:57 Monthly Statement C00216

| 15:35: | 5/ | | | | | | |
|--------|----------|--|--|----------------------|------------|-------------|----------------|
| | | per: 6-60040-0000 Central ' | Varanai Fire Dist GF | Date Range: | 6/01/2017 | to 6/30/1 | 2017 Page: 1 |
| * Acco | unt Numb | er: 6-60040-0000 Cential | | ******* | ****** | ******* | *********** |
| ***** | ***** | ***** | ************************************** | | | | |
| | | N G | | | Begi | .n Balance: | 778,093.48 |
| TRA | NSAC | TIONS | | Notes | _ | | Debits/Credits |
| Date | Source | Description | | 110000 | | | |
| - 1 | 201.50 | COLC DE WOLLOW | | TAX DISTRIBUTION | | 0004549 | 3,124.08 |
| 6/01 | 20162 | 2016 KE Taxes | | DISTRIBUTE FIRE DIST | RICT ASSI | 1000014487 | 178.21 |
| 6/01 | 37150 | FDAT DISCRIBUTIONS | | TAX DISTRIBUTION | | 0004550 | 20.17 |
| 6/02 | 20151 | 2015 UPP Taxes | | TAX DISTRIBUTION | | 0004550 | 2,988.09 |
| 6/02 | 20162 | 2016 RE Taxes | | DISTRIBUTE FIRE DIST | RICT ASSI | 1000014490 | 98.13 |
| 6/02 | 37150 | FDAT Distributions | | TAX DISTRIBUTION | | 0004551 | 11.96 |
| 6/05 | 20132 | 2013 RE Taxes | | TAX DISTRIBUTION | | 0004551 | 47.62 |
| 6/05 | 20142 | 2014 RE Taxes | | TAX DISTRIBUTION | | 0004551 | 10.18 |
| 6/05 | 20151 | 2015 UPP Taxes | | TAX DISTRIBUTION | | 0004551 | 88.70 |
| 6/05 | 20161 | 2016 UPP Taxes | | TAX DISTRIBUTION | | 0004551 | 8,272.09 |
| 6/05 | 20162 | 2016 RE Taxes | | DISTRIBUTE FIRE DIST | RICT ASSI | 1000014493 | 43.83 |
| 6/05 | 37150 | FDAT Distributions | | TAX DISTRIBUTION | | 0004552 | 3.74 |
| 6/06 | 20131 | 2013 UPP Taxes | | TAX DISTRIBUTION | | 0004552 | 14.64 |
| 6/06 | 20141 | 2014 UPP Taxes | | TAX DISTRIBUTION | | 0004552 | 3.98 |
| 6/06 | 20151 | 2015 UPP Taxes | | TAX DISTRIBUTION | | 0004552 | 38.63 |
| 6/06 | 20161 | 2016 UPP Taxes | | TAY DISTRIBUTION | | 0004552 | 7,740.85 |
| 6/06 | 20162 | Der: 6-60040-0000 Central *********************************** | | DISTRIBUTE FIRE DIST | TRICT ASSI | 1000014496 | 151.97 |
| 6/06 | 37150 | FDAT Distributions | | TAY DISTRIBUTION | | 0004553 | 263.66 |
| 6/07 | 20161 | 2016 UPP Taxes | | TAY DISTRIBUTION | | 0004553 | 4,244.28 |
| 6/07 | 20162 | 2016 RE Taxes | | DISTRIBUTE FIRE DIST | TRICT ASSI | 1000014499 | 174.75 |
| 6/07 | 37150 | FDAT Distributions | | TAX DISTRIBUTION | | 0004554 | 232.21 |
| 6/08 | 20161 | 2016 UPP Taxes | | TAX DISTRIBUTION | | 0004554 | 11,670.53 |
| 6/08 | 20162 | 2016 RE Taxes | | DISTRIBUTE FIRE DIST | TRICT ASSI | 1000014502 | 166.54 |
| 6/08 | 37150 | FDAT Distributions | | TAX DISTRIBUTION | | 0004555 | 9.65 |
| 6/09 | 20141 | 2014 UPP Taxes | | TAX DISTRIBUTION | | 0004555 | 13.39 |
| 6/09 | 20151 | 2015 UPP Taxes | | TAX DISTRIBUTION | | 0004555 | 191.66 |
| 6/09 | 20161 | 2016 UPP Taxes | | TAY DISTRIBUTION | | 0004555 | 11,255.69 |
| 6/09 | 20162 | 2016 RE Taxes | | DISTRIBUTE FIRE DIST | TRICT ASSI | 1000014505 | 227.72 |
| 6/09 | 37150 | FDAT Distributions | | TAX DISTRIBUTION | | 0004556 | 125.56 |
| 6/12 | 20161 | 2016 UPP Taxes | | TAX DISTRIBUTION | | 0004556 | 17,078.52 |
| 6/12 | 20162 | 2016 RE Taxes | | DISTRIBUTE FIRE DIST | TRICT ASSI | 1000014508 | 328.19 |
| 6/12 | 37150 | FDAT Distributions | | TAX DISTRIBUTION | | 0004557 | 48.90 |
| 6/13 | 20131 | 2013 UPP Taxes | | TAX DISTRIBUTION | | 0004557 | 6.96 |
| 6/13 | 20151 | 2015 UPP Taxes | | TAX DISTRIBUTION | | 0004557 | 56.45 |
| 6/13 | 20161 | 2016 UPP Taxes | | TAX DISTRIBUTION | | 0004557 | 5,366.75 |
| 6/13 | 20162 | 2016 RE Taxes | | DISTRIBUTE FIRE DIST | TRICT ASSI | 1000014511 | 344.44 |
| 6/13 | 37150 | FDAT Distributions | | DATH WARRANTS | | 1000014513 | 325.32- |
| 6/13 | 91032 | Warrants Redeemed | | TAX DISTRIBITION | | 0004558 | 69.99 |
| 6/14 | 20121 | 2012 UPP Taxes | | TAX DISTRIBUTION | | 0004558 | 240.33 |
| 6/14 | 20161 | 2016 UPP Taxes | | TAY DISTRIBUTION | | 0004558 | 10,145.15 |
| 6/14 | 20162 | 2016 RE Taxes | | IAK DIDIKIDOITON | | ••• | · |
| | | - the many makala. | and and Credit Dage T | rot=1s. 85.098.19 | Page | End Totals: | 862,866.35 |
| | | Debit Page Totals: | 325.32- Cleare rage 1 | Ocais. | 5 | | · |
| | | | | | | | • |

TR046DSR Yavapai County Treasurer 7/03/17 C00216 Monthly Statement 15:35:57

| * Acco | unt Numb | er: 6-60040-0000 Centr | al Yavapai F | ire Dist GF | ******* | Date Range: | 6/01/2017 | to 6/30/ | 2017 Page: 2 |
|---------------|-------------------|---|--------------|-------------|---------|-----------------|-----------|-------------|----------------|
| | | | | | | | | | |
| T R A Date | N S A C Source | er: 6-60040-0000 Centr *********************************** | | | Notes | | | | Debits/Credits |
| 6/14 | 37150 | FDAT Distributions | | | DISTRI | IBUTE FIRE DIST | RICT ASSI | 1000014514 | 198.42 |
| 6/15 | 20161 | 2016 UPP Taxes | | | TAX DI | ISTRIBUTION | | 0004559 | 386.82 |
| 6/15 | 20162 | 2016 RE Taxes | | | TAX DI | ISTRIBUTION | | 0004559 | 7,327.81 |
| 6/15 | 37150 | FDAT Distributions | | | DISTRI | IBUTE FIRE DIST | RICT ASSI | 1000014517 | 357.95 |
| 6/15 | 91032 | Warrants Redeemed | | | PAID W | WARRANTS | | 1000014519 | 6,138.58- |
| 6/16 | 20101 | 2010 UPP Taxes | | | TAX DI | ISTRIBUTION | | 0004560 | 3.38 |
| 6/16 | 20141 | 2014 UPP Taxes | | | TAX DI | ISTRIBUTION | | 0004560 | 90.42 |
| 6/16 | 20151 | 2014 UPP Taxes | | | TAX DI | ISTRIBUTION | | 0004560 | 104.64 |
| 6/16 | 20151 | 2016 HPP Taxes | | | TAX DI | ISTRIBUTION | | 0004560 | 332.16 |
| 6/16 | 20162 | 2016 RE Taxes | | | TAX DI | ISTRIBUTION | | 0004560 | 12,250.07 |
| 6/16 | 37150 | FDAT Distributions | | | DISTRI | IBUTE FIRE DIST | RICT ASSI | 1000014520 | 244.98 |
| 6/19 | 20152 | 2015 DE Tayes | | | TAX DI | ISTRIBUTION | | 0004561 | 6.36 |
| 6/19 | 20152 | 2015 RB Taxes | | | TAX D | ISTRIBUTION | | 0004561 | 314.55 |
| 6/19 | 20162 | 2016 DE Taves | | | TAX D | ISTRIBUTION | | 0004561 | 9,169.46 |
| 6/19 | 27150 | FDAT Distributions | | | DISTRI | IBUTE FIRE DIST | RICT ASSI | 1000014523 | 284.93 |
| 6/20 | 20091 | 2009 HDD Tayes | | | TAX D | ISTRIBUTION | | 0004562 | 13.38 |
| 6/20 | 20091 | 2009 OFF TAXES | | | TAX D | TSTRIBUTION | | 0004562 | 30.73 |
| 6/20 | 20162 | 2016 OFF Taxes | | | TAX D | TSTRIBUTION | | 0004562 | 8,519.56 |
| 6/20 | 27150 | FDAT Distributions | | | DISTRI | TRUTE FIRE DIST | RICT ASSI | 1000014526 | 291.22 |
| 6/20 | 3/130 | Warrante Dedeemed | | | PAID V | WARRANTS | | 1000014528 | 600.00- |
| 6/21 | 21034 | 2012 HDD Tayes | | | TAX D | TSTRIBUTION | | 0004563 | 10.06 |
| 6/21 | 20131 | 2013 OFF TAXES | | | TAX D | ISTRIBUTION | | 0004563 | 6.59 |
| 6/21 | 20171 | 2014 OFF Taxes | | | TAX D | ISTRIBUTION | | 0004563 | 29.62 |
| 6/21 | 20151 | 2015 OFF Taxes | | | TAX D | ISTRIBUTION | | 0004563 | 396.60 |
| 6/21 | 20162 | 2016 OFF Taxes | | | TAX D | ISTRIBUTION | | 0004563 | 4,782.83 |
| 6/21 | 27150 | PDAT Distributions | | | DISTR | TRUTE FIRE DIST | RICT ASSI | 1000014529 | 268.68 |
| 6/21 | 37130 | Warrante Dedeemed | | | PAID V | WARRANTS | | 1000014531 | 3,645.00- |
| 6/21 | 21022 | 2015 DE Tayon | | | TAX D | TSTRIBUTION | | 0004564 | 429.32 |
| 6/22 | 20152 | 2015 KB Taxes | | | TAX D | ISTRIBUTION | | 0004564 | 160.17 |
| 6/22 | 20162 | 2016 OFF TAXES | | | TAX D | ISTRIBUTION | | 0004564 | 9,895.97 |
| 6/22 | 27150 | FDAT Distributions | | | DISTR | IBUTE FIRE DIST | RICT ASSI | 1000014532 | 167.18 |
| 6/23 | 20161 | 2016 HDD Tayes | | | TAX D | ISTRIBUTION | | 0004565 | 43.55 |
| 6/23 | 20162 | 2016 OFF Taxes | | | TAX D | ISTRIBUTION | | 0004565 | 1,338.10 |
| 6/23 | 27150 | PDAT Bietributions | | | DISTR | IBUTE FIRE DIST | RICT ASSI | 1000014535 | 146.59 |
| 6/26 | 20142 | 2014 DE Tavec | | | TAX D | TSTRIBUTION | | 0004566 | .01 |
| 6/26 | 20142 | 2014 KE TAXES | | | TAX D | TSTRIBUTION | | 0004566 | 101.95 |
| 6/26 | 20151 | 2015 OFF Taxes | | | TAX D | TSTRIBUTION | | 0004566 | .00 |
| 6/26 | 20152 | 2015 RE TAXES | | | TAX D | TSTRIBUTION | | 0004566 | 163.22 |
| 6/26 | 20163 | 2016 OFF Taxes | | | TAX D | TSTRIBUTION | | 0004566 | 8,137.19 |
| 6/26 | 2010Z | ZUID RE TAXES | | | DISTR | TRUTE FIRE DIST | RICT ASSI | 1000014538 | 110.43 |
| 6/26 | 3/130 | FDAI DISCLIDUCIONS | | | | 10012 11 | | | - |
| | | Debit Page Totals: | 10,708.90- | Credit Page | Totals: | 151,213.09 | Page | End Totals: | 918,597.67 |

7/03/17 Yavapai County Treasurer TR046DSR
15:35:57 Monthly Statement C00216

* Account Number: 6-60040-0000 Central Yavapai Fire Dist GF Date Range: 6/01/2017 to 6/30/2017 Page:

| * Account N | umber: 6-60040-0000 Cent | ral Yavapai F | ire Dist GF | Dat | e Range: | 6/01/2017 | to 6/30/ | 2017 Page: |
|---|---|--|---------------|---|---|----------------------|---|--|
| ****** | ***** | **** | **** | **** | | | | |
| TRANS | ACTIONS | | | Notes | | | | Debits/Credits |
| Date Sour | ce Description | | | 140000 | | | | |
| 6/27 2016 6/27 2016 6/27 3715 6/28 2015 6/28 2016 6/28 3715 6/29 2011 6/29 2013 6/29 2013 6/29 2013 6/29 2015 6/29 2016 | 2 2016 RE Taxes FDAT Distributions 2 2015 RE Taxes 1 2016 UPP Taxes 2 2016 RE Taxes 5 FDAT Distributions 1 2011 UPP Taxes 1 2012 UPP Taxes 1 2013 UPP Taxes 1 2014 UPP Taxes 1 2014 UPP Taxes | | | TAX DISTRIE TAX DISTRIE TAX DISTRIE TAX DISTRIE TAX DISTRIE TAX DISTRIE | BUTION FIRE DIST BUTION BUTION FIRE DIST BUTION | RICT ASSI | 0004568 0004568 0004568 1000014544 0004569 0004569 0004569 0004569 | 291.89 7,425.30 177.50 9.99 111.34 117.71 115.88 |
| 6/29 2016 6/29 3715 6/29 3810 6/29 3810 6/29 3810 6/29 3810 6/29 3810 6/29 3810 6/29 3810 6/29 3810 6/29 3715 6/30 2016 6/30 3715 | 2 2016 RE Taxes 0 FDAT Distributions 8 Interest on Investment 9 Interest on Investment 9 Interest on Investment 10 Interest on Investment 11 Interest on Investment 12 Transfer out 13 2016 UPP Taxes 14 2016 RE Taxes 15 FDAT Distributions | ES ICM ES ST Treas ES St Treas | | TAX DISTRII TAX DISTRII DISTRIBUTE | FIRE DIST INTEREST INTEREST INTEREST INTEREST INTEREST INTEREST INTEREST INTEREST INTEREST FIRE & ME BUTION FIRE DIST | RICT ASSI D AUTH EM | 1000014547 1000014549 1000014551 1000014551 1000014553 1000014554 1000014555 1000014556 1007458 0004570 0004570 1000014558 | 135.40 104.80 65.83 60.62 38.87 30.63 62.21 1,348.43 6.50 708,852.70- 195.11 7,715.42 380.81 |
| | Ending Debit Totals: | 719,561.60- | Ending Credit | Totals: | 190,206.1 | L8 Endi | ng Balance: | 248,738.06 |

| 7/03/17 15:35:57 | | Yavapai Co Monthi | ounty Treasu Ly Statement | irer | | | TR046DS | R |
|---|---------------|-------------------------|--|--|------------------------|--|---------|-------|
| * Account Number: 6-60040-0000 Ce | ntral Yavapai | Fire Dist GF | | Date Range: | 6/01/2017 to | 6/30/2017 | Page: | 4 |
| Account Fund Stat Payee | | | Warrant | Amount | Issue Date | Date | Voucher | |
| 6-60040-0000 600 PAID / 6-60040-0000 600 PAID / 6-60040-0000 600 PAID / 6-60040-0000 600 PAID / Status Subtotal : Fund Subtotal : | 4 4 | 10,708.90 10,708.90 | 00060105 00060106 00060107 00157896 | 6,138.58 3,645.00 600.00 325.32 | 6/19/2017 6/19/2017 | 6/15/2017 6/21/2017 6/20/2017 6/13/2017 | | |
| Total Paid Warrants: Total Outstanding.: Total Void Warrants: Total Registered .: | 4 | 10,708.90 .00 .00 | | | | | | |

CENTRAL YAVAPAI FIRE DISTRICT CHECK RECONCILIATION JUNE, 2017

| Reconciliation: | |
|--------------------------------|--------------------|
| Beginning Balance: | \$ 771,954.90 |
| Deposits: | \$ 190,206.18 |
| Transfer Out - Fire Authority: | \$ (708,852.70) |
| Transfer In - CAFMA: | \$ - |
| Disbursements: | \$ (4,245.00) |
| Fiscal Year Adjustments: | \$ - |
| Error made by County Treasurer | \$ (325.32) |
| Ending Balance: | \$ 248,738.06 |
| Difference Between Balances: | \$ |

| Bank Statement Balance: | |
|--------------------------------------|------------------|
| Balance Per Bank: | \$ 248,738.06 |
| Outstanding Checks: | \$ (- |
| Outstanding Deposits: | \$ - |
| Adjustments: | |
| Voided Checks: | \$ - |
| | |
| Ending Balance: | \$ 248,738.06 |
| G/L Ending Balance: | \$ 248,738.06 |
| Outstanding Checks For Prior Months: | \$ - |
| | \$ 248,738.06 |

| Deposits Per Bank Statement: | | |
|--------------------------------|------|------------|
| Real Estate Taxes: | \$ | 179,059.35 |
| Personal Property Taxes: | \$ | 4,746.58 |
| Fire District Assistance Tax: | \$ | 4,682.36 |
| Fire District Deposit: | \$ | (4) |
| Transfer Out-Fire Authority: | \$ | 708,852.70 |
| Transfer In CAFMA: | \$ | 12 |
| NSF Check Returned: | \$ | |
| Adjustments (Warrants Issued): | \$ | - |
| Interest Income: | \$ | 1,717.89 |
| Error made by County Treasurer | \$ | 325.32 |
| Ending Balance: | \$ - | 899,384.20 |

| Bank Reconciliation Register: | |
|--------------------------------------|------------------|
| Checks From Accounts Payable: | \$ 4,245.00 |
| Checks From Payroll: | \$ 7 |
| Total Checks: | \$ 4,245.00 |
| Deposits From Accounts Receivable: | \$ - |
| Journal Entries From General Ledger: | \$ 899,384.20 |
| NSF Checks Returned: | |
| Outstanding Deposit: | |
| Ending Balance: | \$ 899,384.20 |

| reconcilianon Abbiotea by | Rec | onciliatio | n Approved | Bv: |
|---------------------------|-----|------------|------------|-----|
|---------------------------|-----|------------|------------|-----|

Scott Freitag, Fire Chief

Reconciliation Reviewed By:

David Tharp, Assistant Chief of Administration

Reconciliation Prepared By:

Debbie Spingola, Finance Manager

7-18-17

Central Yavapai Fire Bond Debt Service

Bank Reconciliation Summary

| ACCOUNT NO: 1100 | DESC: CASH/BOND BUILDING FUND | | BANK CONTROL ID: CYFDA - CASH/BOND BUILDING FUND |
|------------------|-------------------------------|----------|--|
| \$1,571,543.49 | | 06/01/17 | Beginning Balance: |
| \$17,896.89 | | | Deposits and Credits: |
| (\$1,203,487.75) | | | Checks and Charges: |
| \$0.00 | | | Adjustments: |
| \$385,952.63 | | | Ending Balance Per Reconciliation: |
| \$385,952.63 | | 06/30/17 | Ending Balance Per Bank Statement: |
| \$0.00 | | 06/30/17 | * Outstanding Deposits and Credits: |
| \$0.00 | | 06/30/17 | * Outstanding Checks and Charges: |
| \$385,952.63 | | 06/30/17 | Ending Book Balance: |
| | | | |

Central Yavapai Fire Bond Debt Service

BR Checks and Charges Cleared

| CYFDA | Cash/Bond Bui | ilding Fund Ca | sh/Bond Building Fund | | 1100 |
|----------|---------------|-------------------------------|-----------------------|--------------------|----------------|
| Date | Document | Description | Module | Company | Amount |
| 06/30/17 | BDS cash | Interest & Principal payments | GL | CYFBDS | \$1,203,487.75 |
| | | | TOTAL CHECKS AND | D CHARGES CLEARED: | \$1,203,487,75 |

Central Yavapai Fire Bond Debt Service

BR Deposits and Credits Cleared

For the Bank Statement ending: 6/30/17

| CYFDA | Cash/Bond Bui | ilding Fund | Cash/Bond Building Fund | Cash/Bond Building Fund | | | |
|----------|---------------|------------------------|-------------------------|-------------------------|------------------|-------------|--|
| Date | Document | Description | Modu | ule | Company | Amount | |
| 06/30/17 | BDS cash | Tax & Interest Revenue | GL | | CYFBDS | \$17,896.89 | |
| | | | TOTAL DEPOS | SITS AND | CREDITS CLEARED: | \$17,896.89 | |

7/18/17 12:00:55 PM

Central Yavapai Fire Bond Debt Service

Page: 1 BR Checks and Charges Outstanding

For the Bank Statement ending:

| Date | Document | Description | Module | Company | Amount |
|------|----------|-------------|--------|---------|--------|

TOTAL CHECKS AND CHARGES OUTSTANDING:

7/18/17 12:01:25 PM

Central Yavapai Fire Bond Debt Service

BR Deposits and Credits Outstanding

For the Bank Statement ending:

| Date | Document | Description | Module | Company | Amount |
|------|----------|-------------|--------|---------|--------|

TOTAL DEPOSITS AND CREDITS OUTSTANDING:

Page: 1

7/18/17 12:01:53 PM

Central Yavapai Fire Bond Debt Service

Page: 1

Bank Reconciliation Register

| Document Number | Date | BR Status | Void? | Description | Date Cleared | Amount |
|-----------------------|-----------------|--------------|-------|-------------------------------|---------------------|----------------|
| MODULE: JOURNAL ENT | RIES FROM GEN | ERAL LEDGER | | | | |
| BANK CONTROL ID: CYFE | A - CASH/BOND B | UILDING FUND | | | | |
| BDS cash | 06/30/17 | Marked | No | Tax & Interest Revenue | 07/18/17 | \$17,896.89 |
| BDS cash | 06/30/17 | Marked | No | Interest & Principal payments | 07/18/17 | \$1,203,487.75 |
| | | | | | SUB TOTAL FOR BANK: | \$1,221,384.64 |
| | | | | | TOTAL FOR MODULE: | \$1,221,384,64 |

7/18/17 12:02:20 PM

Central Yavapai Fire Bond Debt Service

Page: 1

BR Adjustments Report

For the Bank Statement ending:

 Date
 Document
 Description
 GL Account
 Offset Amt
 Adj. Amt

DOCUMENT:

ADJUSTMENT DOCUMENT "TOTAL:

TOTAL FOR ALL ADJUSTMENTS:

Central Yavapai Fire Bond Debt Service

GL Account Ledger - Detail By Period 6/1/2017 through 6/30/2017

| Batch | Journal | Entry # | Date | Job | Document | Description | Debits | Credits | Balance |
|---------|---------|---------|----------|-------------|----------|----------------------------------|-------------|----------------|----------------|
| 1100.00 | | | CASH / B | OND DEBT SE | RVICE | | | | \$1,571,543.49 |
| 141 | R | 490 | 06/30/17 | | BDS cash | Tax & Interest Revenue | 17,896.89 | - | 1,589,440.38 |
| 142 | Α | 494 | 06/30/17 | | BDS cash | Interest & Principal payments | - | 1,203,487.75 | 385,952.63 |
| | | | | | | CASH / BOND DEBT SERVICE TOTALS: | \$17,896.89 | \$1,203,487.75 | \$385,952.63 |
| | | | | | | | | | |
| | | | | | | TOTAL OF LEDGER: | \$17,896.89 | \$1,203,487.75 | \$385,952.63 |

Central Yavapai Fire Bond Debt Service

GL Trial Balance Worksheet

For The Period of 6/1/2017 through 6/30/2017

Balances

| Account | Description | Beginning | Debits | Credits | Ending | Adjustments |
|---------|--------------------------|----------------|-------------|----------------|--------------|-------------|
| 1100.00 | Cash / Bond Debt Service | \$1,571,543.49 | \$17,896.89 | \$1,203,487.75 | \$385,952.63 | |
| | TOTALS: | \$1,571,543.49 | \$17,896.89 | \$1,203,487.75 | \$385,952.63 | |

^{*} Inactive accounts are marked and appear in grey.

7/18/17 12:07:04 PM

Central Yavapai Fire Bond Debt Service

Balance Sheet As of 6/30/2017

Assets

| Current Assets | | |
|----------------------------------|--------------|--------------|
| Cash / Bond Debt Service | \$385,952.63 | |
| Property Tax Receivable | 35,584.23 | |
| Deferred Revenue - Prop Tax | (23,435.00) | |
| Total Current Assets | | \$398,101.86 |
| Total Assets | <u> </u> | \$398,101.86 |
| Net Assets | | |
| Retained Earnings | \$475,976.28 | |
| Current Year Net Assets | (77,874.42) | |
| Total Net Assets | | 398,101.86 |
| Total Liabilities and Net Assets | _ | \$398,101.86 |

Central Yavapai Fire Bond Debt Service

Income Statement

(Original Budget to Actual Comparison)
For the period of 6/1/2017 Through 6/30/2017

| | | Current Period | | | Year To Date | | | | |
|-------------------------------------|---------|------------------|--------|------------------|--------------|------------------|--------|------------------|-------|
| | Account | Actual | Budget | Variance | % | Actual | Budget | Variance | % |
| General & Administrative Expenses | | | | | | | | | |
| Bond Debt Service Principal Payment | 600000 | \$1,015,000.00 | \$0.00 | \$(1,015,000.00) | 0.0% | \$1,015,000.00 | \$0.00 | \$(1,015,000.00) | 0.0% |
| Bond Debt Service Interest Expense | 610000 | 188,487.75 | 0.00 | (188,487.75) | 0.0 | 376,975.50 | 0.00 | (376,975.50) | 0.0 |
| Professional Services | 640500 | 0.00 | 0.00 | 0.00 | 0.0 | 727.08 | 0.00 | (727.08) | 0.0 |
| Total General & Administrative Expe | enses | \$1,203,487.75 | \$0.00 | \$(1,203,487.75) | 0.0 % | \$1,392,702.58 | \$0.00 | \$(1,392,702.58) | 0.0 % |
| Total Expenses | | \$1,203,487.75 | | \$(1,203,487.75) | _ | \$1,392,702.58 | | \$(1,392,702.58) | |
| Income (Loss) from Operation | s | \$(1,203,487.75) | \$0.00 | \$(1,203,487.75) | 0.0% | \$(1,392,702.58) | \$0.00 | \$(1,392,702.58) | 0.0% |
| Other Income (Expense) | | | | | | | | | |
| Bond Debt Service Tax Revenue | 420000 | \$17,252.41 | \$0.00 | \$17,252.41 | 0.0% | \$1,310,489.71 | \$0.00 | \$1,310,489.71 | 0.0% |
| Bond Debt Service Interest Revenue | 430000 | 644.48 | 0.00 | 644.48 | 0.0 | 4,338.45 | 0.00 | 4,338.45 | 0.0 |
| Total Other Income (Expense) | | \$17,896.89 | \$0.00 | \$17,896.89 | 0.0 % | \$1,314,828.16 | \$0.00 | \$1,314,828.16 | 0.0 % |
| Net Income (Loss) | | \$(1,185,590.86) | \$0.00 | \$(1,185,590.86) | 0.0% | \$(77,874.42) | \$0.00 | \$(77,874.42) | 0.0% |

| 7/03/17 15:35:57 | | Yavapai County Trea Monthly Stateme | surer nt | | | | | TR046DS1 C00216 |
|--|-------------------------|--|-------------|--------|--------------------|----------------|------------------|--------------------|
| | 000 Central Yavapai Fi: | re Dist BDS | Date R | lange: | 6/01/2017 ***** | to 6/30/ | 2017 | Page: |
| | | | | | | | | |
| | (Period |) (Y-T-D) | | | | | | |
| Begin Balance: | 1,571,543.49 | 463,827.05 | | | | | | |
| Income : | 17,090.09 | 1,314,020.10 | | | | T care. | 1 2 | 12,352.97 |
| LOC Advance .: | .00 | .00 | 100 | | .00 | Levy: Coll: | | 89,584.01 |
| Expense: | 1,203,487.75 | - 1,392,702.58- .00 | LOC : | | .00 | | 1,2 | 108.09- |
| LOC Payments : | .00 385,952.63 | | End : | | 85,952.63 | Out : | | 22,660.87 |
| Cash Balance : | 385,952.63 | 365,932.03 | | | | | | |
| | | | | | 543.40 | 463.0 | 27 05 | |
| Transaction Summary By Source | e | Beginning Balan | ice: | 1,571, | 543.49 | | 27.05 Cearly | |
| Source Description | | | | (* | onthly | 1 | carry | |
| 20051 2005 UPP Taxes | | | | | .00 | | 4.88 | |
| 20051 2005 UPP Taxes 20061 2006 UPP Taxes | | | | | .00 | | 2.65 | |
| 20001 2000 OFF Taxes 20071 2007 UPP Taxes | | | | | .00 | | 5.20 | |
| 20081 2008 UPP Taxes | | | | | .00 | | 6.25 | |
| 20082 2008 RE Taxes | | | | | .00 | | .19 8.20 | |
| 20091 2009 UPP Taxes | | | | | 1.31 | | .12 | |
| 20092 2009 RE Taxes | | | | | -37 | | 18.86 | |
| 20101 2010 UPP Taxes 20102 2010 RE Taxes | | | | | | | .15 | |
| 20102 2010 RE Taxes 20111 2011 UPP Taxes | | | | | 1.19 | | 28.45 | |
| 20121 2012 UPP Taxes | | | | - 1 | 21.85 | | 48.26 | |
| 20122 2012 RE Taxes | | | | | .00 | | 58.38- | |
| 20131 2013 UPP Taxes | | | | | 22.00 | | 86.78 L39.45- | |
| 20132 2013 RE Taxes | | | | | 24.92 | | 90.06 | |
| 20141 2014 UPP Taxes | | | | | 4.99 | | 74.20- | |
| 20142 | | | | | 41.69 | 9 | 511.61 | |
| 20151 2015 OPP Taxes 20152 2015 RE Taxes | | | | 4 | 53.36 | | 218.07 | |
| 20161 2016 UPP Taxes | | | | - | 344.41 | | 502.37 | |
| 20162 2016 RE Taxes | | | | 16, | 586.86 | 1,265,9 | | |
| 38108 Interest on Investme | nts ICM | | | 4 | 148.00 | | 390.38 | |
| 38109 Interest on Investmen | | | | 3 | .00 | | 85.24 | |
| 38120 Interest on Transwes | tern Loan | | | | .00 | | 127.08- | - |
| 92185 Paying Agent Fees 92190 Bond Interest Paymen | + | | | 18B | 487,75 | | 975.50- | |
| 92190 Bond Interest Paymen 92195 Bond Redemption Paym | ent | | | | 000.00- | 1,015, | 300.00- | - |
| 76173 Don't Henry Poster Lay. | | Ending Bala | | 205 | , 952 . 63 | 385.0 | 952.63 | - |

Real Estate Taxos \$581.02 4PP Taxes \$16,671.39 Interest \$644.48 TOtal \$17,896.89

Bond payments \$ 1,203,487.75

7/03/17 Yavapai County Treasurer TR046DSR C00216

| * Acco | unt Numb | per: 6-60240-0000 Cen | ntral Yavapai Fire Dist F | BDS | Date Range: | 6/01/2017 to 6/30/2 | 2017 Page:] |
|---------|----------|-----------------------|---------------------------|-----------------|--------------|---|-----------------|
| ***** | **** | ***************** | | | | | |
| T D A | N C 7 (| TTTONE | | | | Begin Balance: | 1,571,543.49 |
| | NSAC | TIONS Description | | Note | g | | Debits/Credits |
| Date | Source | Description | | ****** | | | · |
| c / 0.7 | 20162 | 2016 DE Marco | | ТΔΥ | DISTRIBUTION | 0004549 | 290.33 |
| 6/01 | 20162 | 2016 RE Taxes | | TAX | DISTRIBUTION | 0004550 | 2.03 |
| 6/02 | 20151 | 2015 UPP Taxes | | TAY | DISTRIBUTION | 0004550 | 277.72 |
| 6/02 | 20162 | 2016 RE Taxes | | TAY | DISTRIBUTION | 0004551 | 1.46 |
| 6/05 | 20132 | 2013 RE Taxes | | ተለያ | DISTRIBUTION | 0004551 | 5.00 |
| 6/05 | 20142 | 2014 RE Taxes | | TAX | DISTRIBUTION | 0004551 | 1.02 |
| 6/05 | 20151 | 2015 UPP Taxes | | ተለያ | DISTRIBUTION | 0004551 | 8.25 |
| 6/05 | 20161 | 2016 UPP Taxes | | ተልሂ | DISTRIBUTION | 0004551 | 768.81 |
| 6/05 | 20162 | 2016 RE Taxes | | ጥለሃ | DISTRIBUTION | 0004552 | .46 |
| 6/06 | 20131 | 2013 UPP Taxes | | יייי דער דער | DISTRIBUTION | 0004552 | 1.54 |
| 6/06 | 20141 | 2014 UPP Taxes | | ባለህ | DISTRIBUTION | 0001552 | .40 |
| 6/06 | 20151 | 2015 UPP Taxes | | TAA | DISTRIBUTION | 0001552 | 3 59 |
| 6/06 | 20161 | 2016 UPP Taxes | | TAA | DISTRIBUTION | 0004552 | 719 42 |
| 6/06 | 20162 | 2016 RE Taxes | | 14v | DISTRIBUTION | 0004552 | 24 50 |
| 6/07 | 20161 | 2016 UPP Taxes | | TAA | DISTRIBUTION | 0004553 | 394 45 |
| 6/07 | 20162 | 2016 RE Taxes | | TAA | DISTRIBUTION | 0004553 | 21 58 |
| 6/08 | 20161 | 2016 UPP Taxes | | 1AA Tav | DISTRIBUTION | 0004554 | 1 084 68 |
| 6/08 | 20162 | 2016 RE Taxes | | IAA TAV | DISTRIBUTION | 0004554 | 1 01 |
| 6/09 | 20141 | 2014 UPP Taxes | | TAV | DISTRIBUTION | 0004555 | 1 34 |
| 6/09 | 20151 | 2015 UPP Taxes | | TAA | DISTRIBUTION | 0004555 | 17 80 |
| 6/09 | 20161 | 2016 UPP Taxes | | TAA | DISTRIBUTION | 0004555 | 1 046 08 |
| 6/09 | 20162 | 2016 RE Taxes | | TAA | DISTRIBUTION | 0004555 | 11 66 |
| 6/12 | 20161 | 2016 UPP Taxes | | TAA | DISTRIBUTION | 0004556 | 1 587 32 |
| 6/12 | 20162 | 2016 RE Taxes | | TAA | DISTRIBUTION | 0004557 | 5 96 |
| 6/13 | 20131 | 2013 UPP Taxes | | TAX | DISTRIBUTION | 0004557 | 70 |
| 6/13 | 20151 | 2015 UPP Taxes | | TAA | DISTRIBUTION | 0004557 | 5 25 |
| 6/13 | 20161 | 2016 UPP Taxes | | TAA | DISTRIBUTION | 0004557 | 498 78 |
| 6/13 | 20162 | 2016 RE Taxes | | 1 AA | DISTRIBUTION | 0004557 | 8 43 |
| 6/14 | 20121 | 2012 UPP Taxes | | TMA | DISTRIBUTION | 0004558 | 22 34 |
| 6/14 | 20161 | 2016 UPP Taxes | | TAA | DISTRIBUTION | 0004558 | 942 89 |
| 6/14 | 20162 | 2016 RE Taxes | | TWV | DISTRIBUTION | 0004559 | 35 95 |
| 6/15 | 20161 | 2016 UPP Taxes | | TAA | DISTRIBUTION | 0004559 | 681 07 |
| 6/15 | 20162 | 2016 RE Taxes | | TAV | DISTRIBUTION | 0004555 | 37 |
| 6/16 | 20101 | 2010 UPP Taxes | | THA | DISTRIBUTION | 0004560 | 9 50 |
| 6/16 | 20141 | 2014 UPP Taxes | | may. | DISTRIBUTION | 0004560 | 10.51 |
| 6/16 | 20151 | 2015 UPP Taxes | | TWY | DISTRIBUTION | 0004560 | 30.86 |
| 6/16 | 20161 | 2016 UPP Taxes | | TAX | DISTRIBUTION | 0004360 | 1 138 53 |
| 6/16 | 20162 | 2016 RE Taxes | | TAX | DICTRIBUTION | 0004561 | 1,130.33 |
| 6/19 | 20152 | 2015 RE Taxes | | TAX | DISTRIBUTION | 0004561 | 29 24 |
| 6/19 | 20161 | 2016 UPP Taxes | | TAX | DISTRIBUTION | 0004361 | 25.23 952 22 |
| 6/19 | 20162 | 2016 RE Taxes | | TAX | DISTRIBUTION | 0004301 | 032.22 |
| | | Debit Page Totals: | .00 Credit P | age Totals: | 10,543.69 | Begin Balance: 0004549 0004550 0004550 0004551 0004551 0004551 0004551 0004552 0004552 0004552 0004552 0004553 0004553 0004553 0004555 0004555 0004555 0004555 0004555 0004555 0004557 0004557 0004557 0004557 0004558 0004558 0004558 0004558 0004558 0004560 0004560 0004560 0004560 0004561 0004561 | 1,582,087.18 |

TR046DSR Yavapai County Treasurer 7/03/17 C00216 Monthly Statement 15:35:57

| * Acco | unt Numb | er: 6-60240-0000 Central Yavapai F | ire Dist BDS Date Range: 6/01/2 | 2017 to 6/30/ | 2017 Page: 2 |
|--|--|--|--|--|--|
| T R A Date | N S A C | TIONS Description | Notes | | Debits/Credits |
| Date 6/20 6/20 6/21 6/21 6/21 6/22 6/22 6/22 6/22 6/22 | N S A C Source 20091 20161 20162 20131 20141 20161 20162 20162 20161 | Description 2009 UPP Taxes 2016 UPP Taxes 2016 RE Taxes 2013 UPP Taxes 2014 UPP Taxes 2015 UPP Taxes 2016 RE Taxes 2016 UPP Taxes 2016 RE Taxes 2017 RE Taxes 2018 RE Taxes 2018 RE Taxes 2019 UPP Taxes 2019 RE Taxes 2010 RE Ta | Notes TAX DISTRIBUTION | 0004562 0004562 0004563 0004563 0004563 0004563 0004563 0004564 0004564 0004564 0004565 0004566 0004566 0004566 0004566 0004566 0004566 0004567 0004567 0004568 0004568 0004568 0004568 0004568 0004568 0004568 0004568 0004568 0004568 0004568 | Debits/Credits 1.31 2.86 791.84 1.23 .69 2.98 36.87 444.50 43.12 14.88 919.81 4.05 124.36 .01- 10.24 .00 15.17 756.30 11.75 724.86 9.60 27.13 690.11 15,875.00- 79,287.75- 93,325.00- 635,000.00- 95,000.00- 285,000.00- 1.19 13.42 |
| 6/29 6/29 6/29 | 20121 20131 20141 | 2012 UPP Taxes 2013 UPP Taxes 2014 UPP Taxes | TAX DISTRIBUTION TAX DISTRIBUTION TAX DISTRIBUTION TAX DISTRIBUTION | 0004569 0004569 0004569 0004569 | 13.42 14.35 12.18 12.47 |
| 6/29 6/29 6/29 6/29 6/29 6/29 | 20151 20161 20162 38108 38108 38108 | 2015 UPP Taxes 2016 UPP Taxes 2016 RE Taxes Interest on Investments ICM Interest on Investments ICM Interest on Investments ICM | TAX DISTRIBUTION TAX DISTRIBUTION TAX DISTRIBUTION INVESTMENT INTEREST INVESTMENT INTEREST INVESTMENT INTEREST INVESTMENT INTEREST | 0004569 0004569 1000014549 1000014550 1000014551 | 2.54 1,135.70 22.35 21.46 23.28 24.46 |
| 6/29 | 38108 | Debit Page Totals: 1,203,487.75 | Credit Page Totals: 16,460.74 | age End Totals | 384,516.48 |

| 7/03/17 15:35:57 | | nty Treasurer Statement | | TR046DSR C00216 |
|--|--|---|--|--------------------|
| * Account Numb | er: 6-60240-0000 Central Yavapai Fire Dist BDS | Date Range: | 6/01/2017 to 6/30 | /2017 Page: 3 |
| TRANSAC Date Source | TIONS Description | Notes | | Debits/Credits |
| 6/29 38108 6/29 38108 6/29 38109 6/29 38109 6/30 20161 6/30 20162 | Interest on Investments ICM Interest on Investments ICM Interest on Investments St Treas Interest on Investments St Treas 2016 UPP Taxes 2016 RE Taxes | INVESTMENT INTEREST INVESTMENT INTEREST INVESTMENT INTEREST INVESTMENT INTEREST TAX DISTRIBUTION TAX DISTRIBUTION | 1000014553 1000014554 1000014555 1000014556 0004570 0004570 | 29.59 641.39 |
| En | ding Debit Totals: 1,203,487.75- Ending Credit | Totals: 17,896.8 | 9 Ending Balance: | 385,952.63 |

| 7/03/17 15:35:57 | Yavapai County Treasurer Monthly Statement | TR046DSR C00216 |
|--|---|----------------------------------|
| * Account Number: 6-60240-000 | Central Yavapai Fire Dist BDS Date Rang | ge: 6/01/2017 to 6/30/2017 Page: |
| Account Fund Stat Payee | | mount Issue Date Date Voucher |
| Status Subtotal : Fund Subtotal : | .00 | |
| Total Paid Warrants: Total Outstanding. : Total Void Warrants: Total Registered . : | .00 .00 .00 .00 | |

CENTRAL YAVAPAI FIRE DISTRICT BOND DEBT SERVICE ACCOUNT 6-60240-0000 CHECK RECONCILIATION June, 2017

| Reconciliation: | | | Bank Statement Ba | lance: | |
|----------------------------------|---------------|----------------------------------|-------------------|--------|------------|
| Beginning Balance (CYFD): | \$ | 1,571,543.49 | Balance Per Bank: | \$ | 385,952.63 |
| Deposits: | \$ | 17,252.41 | | | |
| Bank Administration Fees: | \$ | • | | | |
| Interest Income: | \$ | 644.48 | | | |
| Bank Principal/Interest Payments | \$ | (1,203,487.75) | | | |
| Ending Balance: | \$ | 385,952.63 | Ending Balance: | \$ | 385,952.63 |
| Difference Between Balances: | \$ | (0.00) | | | |
| Deposits Per Bank Statement | | | | | |
| Deposits: | \$ | | | | |
| Real Estate Taxes: | \$ | 581.02 | | | |
| Personal Property Taxes: | \$ | 16,671.39 | | | |
| Ending Balance: | \$ | 17,252.41 | | | |
| Reconciliation Approved By: | Scott Freitag | , Fire Chief | | | |
| Reconciliation Reviewed By: | David Tharp, | Assistant Chief of Administratio | n | | |
| Reconcillation Prepared By: | 0.00 | 1.00 | | 7 10 | |

TO: Fire Board FROM: Chief Freitag DATE: July 19, 2017

SUBJECT: APPROVE ANNEXATION AND RESOLUTION 2017-16 - SINGLE

OWNER - WINNEKE - PARCEL 402-11-034R

Vivien Winneke is requesting Parcel 402-11-034R be annexed into Central Yavapai Fire District (CYFD) boundaries. The physical address is 14065 E. Beverly Hills Drive, and the parcel is contiguous to current CYFD boundaries.

SUGGESTED MOTION: Approve annexation and Resolution 2017-16 single owner Winneke, Parcel 402-11-034R

If you have any questions, please call Assistant Chief of Administration Tharp or myself at 772-7711.

Recorded at the request of: CENTRAL YAVAPAI FIRE DISTRICT

When recorded, mail to: Central Yavapai Fire District 8555 E. Yavapai Road Prescott Valley, AZ 86314

CAPTION OF DOCUMENT:

RESOLUTION NO. 2017-16

ANNEXATION – WINNEKE PARCEL 402-11-034R

CENTRAL YAVAPAI FIRE DISTRICT

Resolution No. 2017-16

(Annexation of 14065 E. Beverly Hills Drive, Dewey-Humboldt, Arizona - Parcel 402-11-034R)

A FORMAL RESOLUTION OF THE ELECTED BOARD OF THE CENTRAL YAVAPAI FIRE DISTRICT ORDERING A CHANGE OF THE FIRE DISTRICT BOUNDARIES TO INCLUDE THAT PROPERTY DESCRIBED IN EXHIBIT "A" AS ATTACHED HERETO;

WHEREAS, Central Yavapai Fire District Board of Directors has been presented with a valid request for annexation of the area of the property described in Exhibit "A" as attached hereto, requesting that said property be annexed into the jurisdictional boundaries of the District; and

WHEREAS, the subject property is located within Yavapai County and is contiguous to the boundaries of Central Yavapai Fire District as shown on the map attached hereto as Exhibit "B"; and

WHEREAS, all other pertinent requirements of A.R.S. § 48-262 have been addressed and met according to law; and

WHEREAS, the Central Yavapai Fire District Board has determined that the inclusion of the subject property within the boundaries of the Central Yavapai Fire District will benefit the Central Yavapai Fire District and the property owner.

NOW THEREFORE, BE IT RESOLVED that the Central Yavapai Fire District Board of Directors does hereby find that the proposed annexation satisfies the requirements of A.R.S. § 48-262(I), and does hereby order the change to its boundaries to include the area described above, as more specifically set forth in the attached legal description (Exhibit "A") and map (Exhibit "B").

| APPROVED AND ADOPTE | D this, 2017. |
|--|---|
| | Board Chairperson Central Yavapai Fire District |
| Board Clerk Central Yavapai Fire District | |

EXHIBIT "A" Legal Description

PARCEL NO. 1:

THAT PORTION OF TRACT "D" OF LAZY RIVER ACRES NO. 2, ACCORDING TO THE PLAT RECORDED IN BOOK 7 OF MAPS AND PLATS, PAGE 24, LOCATED IN THE NORTHWEST QUARTER OF SECTION 24, TOWNSHIP 13 NORTH, RANGE 1 EAST OF THE GILA AND SALT RIVER BASE AND MERIDIAN, YAVAPAI COUNTY, ARIZONA, DESCRIBED AS FOLLOWS:

BEGINNING AT THE SOUTHWEST CORNER OF TRACT "D" OF LAZY RIVER ACRES NO. 2, ACCORDING TO THE PLAT RECORDED IN BOOK 7 OF MAPS AND PLATS, PAGE 24, LOCATED IN THE NORTHWEST QUARTER OF SECTION 24, TOWNSHIP 13 NORTH, RANGE 1 EAST OF THE GILA AND SALT RIVER BASE AND MERIDIAN, YAVAPAI COUNTY, ARIZONA, MARKED BY A 1/2 INCH REBAR CAPPED LS 22258;

THENCE NORTH 01 DEGREES 06 MINUTES 38 SECONDS EAST ALONG THE WEST LINE OF SAID TRACT "D", A DISTANCE OF 362.00 FEET TO A 1/2 INCH REBAR CAPPED LS 22287;

THENCE SOUTH 89 DEGREES 08 MINUTES 16 SECONDS EAST, A DISTANCE OF 185.61 FEET TO A 1/2 INCH REBAR CAPPED LS 22287:

THENCE SOUTH 05 DEGREES 30 MINUTES 07 SECONDS EAST, A DISTANCE OF 19.50 FEET TO A 1/2 INCH REBAR CAPPED LS 22287;

THENCE SOUTH 41 DEGREES 58 MINUTES 14 SECONDS EAST, A DISTANCE OF 26.72 FEET TO A 1/2 INCH REBAR CAPPED LS 22287;

THENCE SOUTH 01 DEGREES 06 MINUTES 38 SECONDS WEST, A DISTANCE OF 323.03 FEET TO A 1/2 INCH REBAR CAPPED LS 22287 ON THE SOUTH LINE OF SAID TRACT "D";

THENCE NORTH 89 DEGREES 08 MINUTES 16 SECONDS WEST (BASIS OF BEARINGS), A DISTANCE OF 206.10 FEET TO THE POINT OF BEGINNING.

PARCEL NO. 2:

A NON-EXCLUSIVE EASEMENT FOR INGRESS, EGRESS AND PUBLIC UTILITIES, 25.00 FEET IN WIDTH, LYING 12.5 FEET ON EACH SIDE OF THE FOLLOWING DESCRIBED CENTERLINE:

COMMENCING AT THE SOUTHWEST CORNER OF TRACT "D" OF LAZY RIVER ACRES NO. 2, ACCORDING TO THE PLAT RECORDED IN BOOK 7 OF MAPS AND PLATS, PAGE 24, LOCATED IN THE NORTHWEST QUARTER OF SECTION 24, TOWNSHIP 13 NORTH, RANGE 1 EAST OF THE GILA AND SALT RIVER BASE AND MERIDIAN, YAVAPAI COUNTY, ARIZONA, MARKED BY A 1/2 INCH REBAR CAPPED LS 22258;

THENCE NORTH 01 DEGREES 06 MINUTES 38 SECONDS EAST ALONG THE WEST LINE OF SAID TRACT "D", A DISTANCE OF 362.00 FEET TO A 1/2 INCH REBAR CAPPED LS 22287;

THENCE SOUTH 89 DEGREES 08 MINUTES 16 SECONDS EAST, A DISTANCE OF 185.61 FEET TO THE TRUE POINT OF BEGINNING;

EXHIBIT "A" (Continued)

THENCE NORTH 05 DEGREES 30 MINUTES 07 SECONDS WEST, A DISTANCE OF 25.69 FEET TO THE BEGINNING OF A CURVE CONCAVE TO THE EAST, HAVING A RADIUS OF 75.00 FEET, SAID POINT BEING DESIGNATED POINT "A";

THENCE NORTHERLY A DISTANCE OF 42.36 FEET ALONG SAID CURVE THROUGH A CENTRAL ANGLE OF 32 DEGREES 21 MINUTES 38 SECONDS TO THE BEGINNING OF A COMPOUND CURVE CONCAVE TO THE SOUTHEAST, HAVING A RADIUS OF 250.00 FEET:

THENCE NORTHEASTERLY ALONG SAID CURVE A DISTANCE OF 82.05 FEET THROUGH A CENTRAL ANGLE OF 18 DEGREES 48 MINUTES 12 SECONDS;

THENCE NORTH 45 DEGREES 39 MINUTES 43 SECONDS EAST, A DISTANCE OF 65.44 FEET TO THE BEGINNING OF A CURVE CONCAVE TO THE NORTHWEST, HAVING A RADIUS OF 215.00 FEET;

THENCE NORTHEASTERLY A ALONG SAID CURVE A DISTANCE OF 47.09 FEET THROUGH A CENTRAL ANGLE OF 12 DEGREES 32 MINUTES 54 SECONDS TO THE BEGINNING OF A REVERSE CURVE TO THE SOUTHEAST, HAVING A RADIUS OF 475.00 FEET;

THENCE NORTHEASTERLY ALONG SAID CURVE A DISTANCE OF 94.50 FEET THROUGH A CENTRAL ANGLE OF 11 DEGREES 23 MINUTES 55 SECONDS TO A POINT ON THE SOUTHERLY LINE OF BEVERLY HILLS DRIVE AND THE END OF THE EASEMENT CENTERLINE.

THE SIDELINES OF THIS EASEMENT ARE TO BE SHORTENED OR LENGTHENED TO BEGIN ON A LINE, WHICH BEARS NORTH 89 DEGREES 08 MINUTES 16 SECONDS WEST THROUGH THE POINT OF BEGINNING. AND TO END ON THE SOUTHERLY LINE OF SAID BEVERLY HILLS DRIVE.

PARCEL NO. 3:

A NON-EXCLUSIVE EASEMENT FOR INGRESS, EGRESS AND PUBLIC UTILITIES, 25.00 FEET IN WIDTH, LYING 12.5 FEET ON EACH SIDE OF THE FOLLOWING DESCRIBED CENTERLINE:

BEGINNING AT THE ABOVE DESIGNATED POINT "A";

THENCE SOUTH 47 DEGREES 25 MINUTES 53 SECONDS EAST, A DISTANCE OF 29.17 FEET TO THE BEGINNING OF A CURVE CONCAVE TO THE NORTHEAST, HAVING A RADIUS OF 50.00 FEET;

THENCE SOUTHEASTERLY AND EASTERLY 52.60 FEET ALONG SAID CURVE THROUGH A CENTRAL ANGLE OF 60 DEGREES 16 MINUTES 29 SECONDS TO THE BEGINNING OF A REVERSE CURVE CONCAVE TO THE SOUTH, HAVING A RADIUS OF 105.00 FEET;

THENCE EASTERLY 31.41 FEET ALONG SAID CURVE THROUGH A CENTRAL ANGLE OF 17 DEGREES 08 MINUTES 14 SECONDS;

THENCE NORTH 89 DEGREES 25 MINUTES 52 SECONDS EAST, A DISTANCE OF 59.31 FEET TO THE BEGINNING OF A CURVE CONCAVE TO THE SOUTHWEST, HAVING A RADIUS OF 60.00 FEET;

THENCE SOUTHEASTERLY 51.05 FEET ALONG SAID CURVE THROUGH A CENTRAL ANGLE OF 48 DEGREES 44 MINUTES 40 SECONDS;

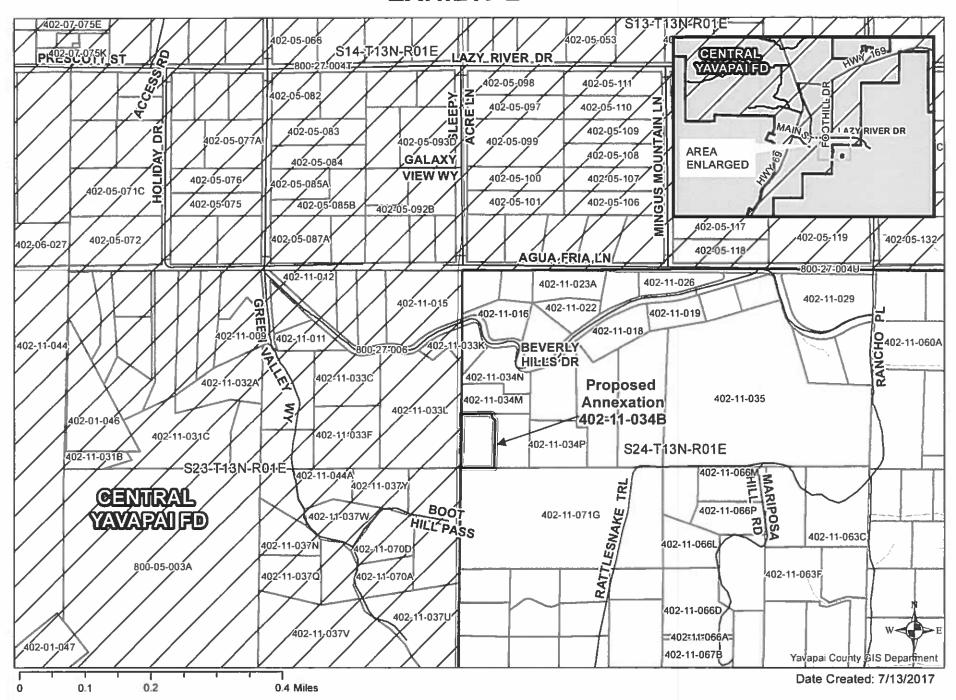
EXHIBIT "A" (Continued)

THENCE SOUTH 41 DEGREES 49 MINUTES 28 SECONDS EAST, A DISTANCE OF 56.59 FEET TO THE BEGINNING OF A CURVE CONCAVE TO THE NORTHEAST, HAVING A RADIUS OF 60.00 FEET;

THENCE SOUTHEASTERLY 22.58 FEET ALONG SAID CURVE THROUGH A CENTRAL ANGLE OF 21 DEGREES 33 MINUTES 52 SECONDS TO THE END OF THIS DESCRIPTION.

THE SIDELINES OF THIS EASEMENT ARE TO BE SHORTENED OR LENGTHENED TO END ON A LINE WHICH BEARS NORTH 01 DEGREES 06 MINUTES 38 SECONDS EAST THROUGH THE ENDPOINT OF THIS DESCRIPTION.

EXHIBIT B



| Date: 7/12/17 |
|---|
| Central Yavapai Fire District Governing Board 8555 E. Yavapai Road Prescott Valley, Arizona 86314 |
| Dear Board Chairman, |
| As per A.R.S. § 48-262(H), I would like to request my property to be included into the boundaries of the Central Yavapai Fire District. |
| My property is adjacent to your current boundaries and is more specifically described as: |
| Parcel # 402-11-034 R Section/Township/Range TOWNSHIP 13 NORTH RANGE 1E. |
| Physical Address: 14065 E BEVERLY HILLS DR HUMBOLDT 86329 |
| I appreciate your consideration on this matter and look forward to hearing from you. |
| Print Name VIVIEW WINNEKE |
| Mailing Address: Ro Bo 536 |
| Humboldt AZ 86329 |
| Number of people living in this home: |
| A copy of the legal description of this property must be included with application. |
| Signature of Applicant Wormslee |
| Signature of Co-Applicant |
| |
| For Office Use Only |
| Verification: Is property contiguous to current CYFD boundaries? |
| Date application received: 7/13/2017 Reviewed By: 7Mowy |
| Reviewed By: Mowy |