AGENDA

Central Arizona Fire and Medical Authority
Central Yavapai Fire District Board of Directors
CY Regular Meeting
Monday, July 23, 2018, 6:00 pm - 6:30 pm
Central Arizona Fire and Medical Authority Administration
8603 E. Eastridge Drive, Prescott Valley, Arizona

NOTICE OF MEETING

Pursuant to A.R.S. § 38-431.02, notice is hereby given to the members of the Central Yavapai Fire District Board of Directors and the general public that the **Central Yavapai Fire District** will hold a meeting open to the public on **Monday, July 23, 2018 at 6:00 p.m.** The meeting will be held at **Central Arizona Fire and Medical Authority, Administration, 8603 E. Eastridge Drive, Prescott Valley, Arizona.** The Board may vote to go into Executive Session on any agenda item, pursuant to A.R.S. §38-431.03(A)(3) for discussion and consultation for legal advice with the District's Attorney on matters as set forth in the agenda item. The following topics and any variables thereto, will be subject to Board consideration, discussion, approval, or other action. All items are set for possible action.

- 1. CALL TO ORDER / ROLL CALL OF BOARD MEMBERS
- 2. PLEDGE OF ALLEGIANCE
- 3. CALL TO THE PUBLIC

A.R.S. §38-431.01(H) states: A public body may make an open call to the public during a public meeting, subject to reasonable time, place and manner restrictions, to allow individuals to address the public body on any issue within the jurisdiction of the public body. At the conclusion of an open call to the public, individual members of the public body may respond to criticism made by those who have addressed the public body, may ask staff to review a matter or may ask that a matter be put on a future agenda. However, members of the public body shall not discuss or take legal action on matters raised during an open call to the public unless the matters are properly noticed for discussion and legal action.

In accordance with A.R.S. §38-431.01(H) and as a matter of policy, the Central Yavapai Fire District Board has decided to allow public comments as time permits. Therefore, those wishing to address the Board regarding an issue within the jurisdiction of this public body may do so in an orderly manner that includes completing a Call to the Public Form and submitting it to staff for the record. If a written statement is being read, please provide a copy to ensure it is entered into the record accurately. Individuals will be limited to speak for three (3) minutes and Call to the Public shall not exceed 30 minutes per meeting.

4. CONSENT AGENDA

All matters listed under consent agenda are considered to be routine by the Central Yavapai Fire District Board and will be enacted by one motion. There will be no separate discussion on these items. Any item may be removed by a Board member and will be considered separately for motion, discussion and action.

- A. Approve Regular Session Minutes June 25, 2018
- B. Approve Executive Session Minutes June 25, 2018
- C. Approve Central Yavapai, Chino Valley, and Central Arizona Fire and Medical Joint Budget Meeting Minutes - June 25, 2018
- D. Approve General Fund Financial Statements
- E. Approve Bond Debt Service Financial Statements
- F. Transfer June Revenues from Central Yavapai Fire District to Central Arizona Fire and Medical Authority in the Amount of \$179,695.61

5. VOTE TO GO INTO EXECUTIVE SESSION

A. Legal Advice Pursuant to A.R.S. §38-431.03(A)(3) and Instruction to District Legal Counsel Pursuant to A.R.S. §38-431.03(A)(4) Re: Training Center Drainage

B. Legal Advice Pursuant to §38-431.03(A)(1) and §38-431-03(A)(3) Regarding Addendum to Agreement between Kendhammer & Partners, LLP and Central Yavapai Fire District for Indemnity Costs

6. OLD BUSINESS

- A. Motion, Discussion, and Action Related to Training Center Drainage Issues
- B. Motion, Discussion, and Action Regarding Proposed Amendment to Agreement between Kendhammer & Partners, LLP and CYFD for Indemnity Costs

7. NEW BUSINESS

A. Motion, Discussion, and Action Regarding Review and Selection of Audit Services for Fiscal Years 2018-2020

8. ADJOURNMENT

Disabled persons needing reasonable accommodations should call 928-772-7711 prior to the scheduled meeting.

MINUTES

Central Arizona Fire and Medical Authority
Central Yavapai Fire District Board of Directors
CY Regular Meeting
Monday, June 25, 2018, 6:00 pm - 7:00 pm
Chino Valley Town Hall, 202 N. State Route 89, Chino Valley

In Attendance

Darlene Packard; Dave Tharp; Jeff Wasowicz; Laura Mowrer; Matt Zurcher; Nicolas Cornelius; Scott A Freitag; Susanne Dixson; Tom Steele; ViciLee Jacobs

NOTICE OF MEETING

Pursuant to A.R.S. § 38-431.02, notice is hereby given to the members of the Central Yavapai Fire District Board of Directors and the general public that the **Central Yavapai Fire District** will hold a meeting open to the public on **Monday, June 25, 2018 at 6:00 p.m.** The meeting will be held at the **Chino Valley Town Hall, Council Chambers, 202 N. State Route 89, Chino Valley, Arizona.** The Board may vote to go into Executive Session on any agenda item, pursuant to A.R.S. §38-431.03(A)(3) for discussion and consultation for legal advice with Authority's Attorney on matters as set forth in the agenda item. The following topics and any variables thereto, will be subject to Board consideration, discussion, approval, or other action. All items are set for possible action.

1. CALL TO ORDER / ROLL CALL OF BOARD MEMBERS

Chair Packard called the Central Yavapai Fire District Board of Director's meeting to order on June 25, 2018 at 6:52 p.m.

2. PLEDGE OF ALLEGIANCE

Chair Packard led the Pledge of Allegiance.

3. CALL TO THE PUBLIC

A.R.S. §38-431.01(H) states: A public body may make an open call to the public during a public meeting, subject to reasonable time, place and manner restrictions, to allow individuals to address the public body on any issue within the jurisdiction of the public body. At the conclusion of an open call to the public, individual members of the public body may respond to criticism made by those who have addressed the public body, may ask staff to review a matter or may ask that a matter be put on a future agenda. However, members of the public body shall not discuss or take legal action on matters raised during an open call to the public unless the matters are properly noticed for discussion and legal action.

In accordance with A.R.S. §38-431.01(H) and as a matter of policy, the Central Yavapai Fire District Board has decided to allow public comments as time permits. Therefore, those wishing to address the Board regarding an issue within the jurisdiction of this public body may do so in an orderly manner that includes completing a Call to the Public Form and submitting it to staff for the record. If a written statement is being read, please provide a copy to ensure it is entered into the record accurately. Individuals will be limited to speak for three (3) minutes and Call to the Public shall not exceed 30 minutes per meeting.

Chair Packard opened the meeting for public comment.

Chris Kuknyo thanked Chief Freitag for printing out his presentation; he hopes he can come back and ask questions if he has any. He then expressed his viewpoint regarding the events of the CAFMA meeting related to the discussion of amending Attorney Cornelius's agreement to allow for reimbursement of legal fees.

4. CONSENT AGENDA

All matters listed under consent agenda are considered to be routine by the Central Yavapai Fire District Board and will be enacted by one motion. There will be no separate discussion on these items. Any item may be removed by a Board member and will be considered separately for motion, discussion and action.

- A. Approve Executive Session Minutes April 23, 2018
- B. Approve Regular Session Minutes May 24, 2018
- C. Approve Executive Session Minutes May 24, 2018
- D. Approve General Fund Financial Statements
- E. Approve Bond Debt Service Financial Statements
- F. Transfer May Revenues from Central Yavapai Fire District to Central Arizona Fire and Medical Authority in the Amount of \$842,052.06

Director Steele asked that Item F. be pulled form the consent agenda.

Motion to approve the Consent Agenda Items A., B., C., D., and E.

Move: Matt Zurcher Second: Jeff Wasowicz Status: Passed

Yes: ViciLee Jacobs, Darlene Packard, Tom Steele, Jeff Wasowicz, Matt Zurcher

Motion to approve Item F. Transfer May Revenues from Central Yavapai Fire District to Central Arizona Fire and Medical Authority in the Amount of \$842,052.06

Move: Jeff Wasowicz Second: Matt Zurcher Status: Passed

Director Steele stated that Chino Valley's transfer was in the \$200,000 range; that's a disparity in the contributions. He stated that he is continuing his resistance to transferring money to CAFMA, because he feels transferring money is all the authority that he has.

Yes: Darlene Packard, Jeff Wasowicz, Matt Zurcher

No: ViciLee Jacobs, Tom Steele

VOTE TO GO INTO EXECUTIVE SESSION

A. Legal Advice Pursuant to A.R.S. §38-431.03(A)(3) and Instruction to District Legal Counsel Pursuant to A.R.S. §38-431.03(A)(4) Re: Training Center Drainage

Attorney Cornelius advised that this item involves ACE Hardware, Superior Southwest, and Fain Signature Group. Since Director Wasowicz is employed by Fain Signature Group, he will be recusing himself for the discussion related to this item.

- B. Legal Advice Pursuant to §38-431.03(A)(3) Regarding Status of Matter Related to Allegations Against Darlene Packard
- C. Legal Advice Pursuant to A.R.S. §38-431.03(A)(3) Regarding On-going Actions of Directors Steele and Jacobs
- D. Legal Advice Pursuant to §38-431.03(A)(1) and §38-431.03(A)(3) Regarding Proposed Amendment to Kendhammer & Partners, LLP Agreement to Allow Reimbursement for Legal Fees and Costs Related to Responses to Administrative and/or Legal Action Against Nicolas Cornelius and Arising from Actions of Board Members

Attorney Cornelius advised that this item will not be discussed in Executive Session.

Motion to adjourn into Executive Session at 7:00 p.m.

Move: Tom Steele Second: Matt Zurcher Status: Passed

Yes: ViciLee Jacobs, Darlene Packard, Tom Steele, Jeff Wasowicz, Matt Zurcher

6. OLD BUSINESS

Chair Packard reconvene into Public Session at 7:39 p.m.

A. Motion, Discussion, and Action Related to Training Center Drainage Issues

It was confirmed that Attorney Cornelius has his direction.

7. NEW BUSINESS

A. Motion, Discussion, and Action Regarding Approval of Fiscal Year 2019 Bond Tax Rate of \$0.2064

Chief Tharp stated that this must be established annually. We have a reduction for the 2nd year in a row just under \$.03.

Motion to approve Fiscal Year 2019 Bond Tax Rate of \$0.2064

Move: Jeff Wasowicz Second: Tom Steele Status: Passed

Yes: ViciLee Jacobs, Darlene Packard, Tom Steele, Jeff Wasowicz, Matt Zurcher

B. Motion, Discussion and Action Regarding Status of Matter Related to Allegations Against Darlene Packard

Chair Packard explained that this was brought forth in February during Call to the Public when Mr. Jacobs presented two affidavits signed by former Director Bob Page in which Mr. Page accused Chair Packard of fraud and forgery. In April Mr. Page had a change of heart and sent a letter to Chair Packard stating that he was in error and that Chair Packard did not commit fraud or forgery in the amount of \$300,000. She asked that this information be entered into the public record. Chair Packard stated that the letter could be released to the public.

C. Motion, Discussion, and Action Regarding On-going Actions of Directors Steele and Jacobs

Attorney Cornelius advised that last month there was a document authored by Directors Jacobs and Steele left in the room where the Board meeting was held. He was advised that it was published, but he is not certain. Some of the Board members reached out to staff and staff generated a response to the document to make clear that the document was not the position of the Board; it was the position specifically of Directors Jacobs and Steele. This response relates directly to the items raised in the original document; the response has been reviewed by legal.

Motion to release a letter on behalf of the Board countering what was in that document.

There was a discussion as to whether this item should be dropped or not as some thought it was an opinion. Others felt that the facts needed to be presented, and the public deserves a response.

Move: Matt Zurcher Second: Jeff Wasowicz Status: Passed

Yes: Darlene Packard, Jeff Wasowicz, Matt Zurcher

No: ViciLee Jacobs, Tom Steele

D. Motion, Discussion, and Action Regarding Approval of Amendment to Kendhammer & Partners, LLP Agreement to Allow Reimbursement for Legal Fees and Costs Related to Responses to Administrative and/or Legal Action against Nicolas Cornelius and Arising from Actions of Board Members

No discussion.

E. Motion, Discussion, and Action Regarding Approval of Election Services IGA with Yavapai County

Chief Tharp explained that this agreement is with Yavapai County Elections Department. They rescinded the previous agreement and requested the Board approve a new agreement. This coincides with the conflict of interest waiver that was approved last month for the Yavapai County Attorney's office to represent Chino Valley and all other fire agencies in the election process. If the Board does not approve this agreement, the District would have to hold a separate election. Attorney Cornelius has reviewed this agreement.

Motion to approve the intergovernmental agreement.

Move: Matt Zurcher Second: Jeff Wasowicz Status: Passed


Yes: ViciLee Jacobs, Darlene Packard, Tom Steele, Jeff Wasowicz, Matt Zurcher

8. ADJOURNMENT

Motion to adjourn meeting at 7:51 p.m.

Move: Jeff Wasowicz Second: Matt Zurcher Status: Passed

Yes: ViciLee Jacobs, Darlene Packard, Tom Steele, Jeff Wasowicz, Matt Zurcher



MINUTES

Central Arizona Fire and Medical Authority
Central Yavapai / Chino Valley / Central Arizona Fire and Medical
Joint Budget Meeting
Monday, June 25, 2018, 4:30 pm - 5:00 pm
Chino Valley Town Hall, 202 N. State Route 89, Chino Valley

In Attendance

Cyndy Dicus; Darlene Packard; Dave Dobbs; Dave Tharp; Jeff Wasowicz; Julie Pettit; Laura Mowrer; Matt Zurcher; Nicolas Cornelius; Rick Mayday; Scott A Freitag; Susanne Dixson; Todd League; Tom Steele; ViciLee Jacobs

NOTICE OF MEETING

Pursuant to A.R.S. § 38-431.02, notice is hereby given to the members of the Chino Valley and Central Yavapai Fire Districts and Central Arizona Fire and Medical Authority Board of Directors and the general public that the Chino Valley Fire District, Central Yavapai Fire District, and Central Arizona Fire and Medical Authority will hold a special meeting open to the public on Monday, June 25, 2018 at 4:30 p.m. The meeting will be held at Chino Valley Town Hall, 202 N. State Route 98, Chino Valley, Arizona. The Board may vote to go into Executive Session on any agenda item, pursuant to A.R.S. §38-431.03(A)(3) for discussion and consultation for legal advice with the District's Attorney on matters as set forth in the agenda item. The following topics and any variables thereto, will be subject to Board consideration, discussion, approval, or other action. All items are set for possible action.

- 1. CALL TO ORDER / ROLL CALL OF BOARD MEMBERS
 - A. Chino Valley Fire District Board of Directors

Clerk Dobbs called the Chino Valley Fire District (CVFD) Board meeting to order on June 25, 2018 at 4:30 p.m.

B. Central Yavapai Fire District Board of Directors

Chair Packard called the Central Yavapai Fire District (CYFD) Board meeting to order on June 25, 2018 at 4:30 p.m.

C. Central Arizona Fire and Medical Authority Board of Directors

Chair Pettit called the Central Arizona Fire and Medical Authority (CAFMA) Board meeting to order on June 25, 2018 at 4:30 p.m.

2. PLEDGE OF ALLEGIANCE

CAFMA Chair Pettit led the Pledge of Allegiance.

CONSENT AGENDA

A. Approve Central Yavapai / Chino Valley / Central Arizona Fire and Medical Joint Budget Meeting Minutes - May 24, 2018

Motion to approve May 24, 2018 minutes.

Move: Matt Zurcher Second: Todd League Status: Passed

Yes: Dave Dobbs, ViciLee Jacobs, Darlene Packard, Tom Steele, Julie Pettit, Jeff Wasowicz, Matt Zurcher, Todd League, Rick Mayday

4. STAFF BUDGET PRESENTATION

Chief Freitag advised the Board that there are individuals that are presenting false information to the public; therefore, he provided a Financial Comparison Illustration document to the Board,

public, and media and read the document.

Cyndy Dicus arrived at 4:48 p.m.

There was a brief exchange between Director Steel and Chief Freitag regarding what is the calculation of assigned portion of levy between the CYFD and CVFD for paying the expenses of CAFMA.

There was further discussion regarding increasing property values, how the capital reserve fund is utilized for specific large purchases, the \$3.25 tax rate limitation, the proportion of CAFMA funding, and the historical savings.

5. PUBLIC HEARINGS

Each Board Chair shall open their respective public hearings for comments. Comments will be limited 3 minutes and the total time for the public hearings shall not exceed 30 minutes.

A. Chino Valley Fire District - Fiscal Year 2018-2019 Budget

CVFD Board Chair Dicus opened the Public Hearing at 4:53 pm.

There were no public comments.

CVFD Board Chair Dicus closed the Public Hearing at 4:54 pm.

B. Central Yavapai Fire District - Fiscal Year 2018-2019 Budget

CYFD Board Chair Packard opened the Public Hearing at 4:53 p.m.

There were no comments.

CYFD Board Chair Packard closed the Public Hearing at 4:54 p.m.

C. Central Arizona Fire and Medical Authority - Fiscal Year 2018-2019 Budget

CAFMA Board Chair Pettit opened the Public Hearing at 4:53 p.m.

There were no comments.

CAFMA Board Chair Pettit closed the Public Hearing at 4:54 pm.

6. NEW BUSINESS

A. Motion, Discussion, and Action Regarding Approval of Chino Valley Fire District Resolution 2018-02 and Fiscal Year 2018-2019 Final Budget

Motion to approve Chino Valley Fire District Resolution 2018-02 and Fiscal Year 2018-2019 Final Budget

Chief Tharp provided the 5-Year Revenue & Expense Projections for Chino Valley Fire District, Central Yavapai Fire District, and Central Arizona Fire and Medical Authority to all Board members and to the public. He explained that estimates were developed utilizing information provided by the Yavapai County Assessor's Office, County Treasurer, and real estate projections. He gave an overview of the projections explaining that the overall budget for Fiscal Year 2016-2017 budget went down about 2% and then 3% more in 2017-2018; it dramatically increased this year by 10%. He explained that staff has maintained 3% increase in operating expenses as the Board had requested; however, that is difficult to maintain with an organization of this size with wages, benefits, fuel, etc. A lot of the increase is due to capital expenditures. The CVFD tax rate is forecast to remain at \$3.25 for the next 5 years; CYFD members may see a leveling and then a decrease in their tax rate. He explained that we are trying to control what is within our power and are working with State Legislature. We know we will receive another employer increase next year with PSPRS. Chief Tharp stated that staff is dedicated to live within our means and asked the Board to hold staff accountable.

Director Jacobs voiced concerns to Chief Tharp about the expenses not being reduced enough to provide additional employee benefits and asked for confirmation that the projected

increases in levy to CYFD was about a million dollars per year. Chief Tharp confirmed the projections - based on PSPRS and overall expense forecasts. He also clarified if Director Jacobs wanted to increase the budget to accommodate the employee benefit increases she requested.

Director Steele voiced his utmost confidence in Chief Tharp's abilities to budget and reduce costs based on prior meetings and experiences when Chief Tharp was the Union President.

Motion to approve Chino Valley Fire District Resolution 2018-02 and Fiscal Year 2018-2019 Final Budget

Move: Julie Pettit Second: Dave Dobbs Status: Passed

Yes: Dave Dobbs, Cyndy Dicus, Julie Pettit, Todd League, Rick Mayday

B. Motion, Discussion, and Action Regarding Approval of Chino Valley Fire District Fiscal Certification for Fiscal Year Budget 2018-2019

Motion to approve Chino Valley Fire District Fiscal Certification for Fiscal Year 2018-2019 Budget.

Move: Dave Dobbs Second: Todd League Status: Passed

Yes: Dave Dobbs, Cyndy Dicus, Julie Pettit, Todd League, Rick Mayday

C. Motion, Discussion, and Action Regarding Approval of Central Yavapai Fire District Resolution 2018-05 and Fiscal Year 2018-2019 Final Budget

Motion to approve 2018-2019 Final Budget.

Director Wasowicz thanked Chief Tharp for the time he spent meeting with him to answering his questions and also thanked Chief Bliss for his work.

Director Zurcher clarified with Chief Freitag that CYFD's tax rate would be \$2.6664 if not for CAFMA and the previous projection with CAFMA was \$2.60; the current rate is \$2.5964--just slightly below.

Move: Matt Zurcher Second: Jeff Wasowicz Status: Passed

Yes: Darlene Packard, Tom Steele, Jeff Wasowicz, Matt Zurcher

No: ViciLee Jacobs

D. Motion, Discussion, and Action Regarding Approval of Central Yavapai Fire District Fiscal Certification for Fiscal Year Budget 2018-2019

Motion to approve Central Yavapai Fire District Fiscal Certification for Fiscal Year 2018-2019 Budget.

Move: Jeff Wasowicz Second: Matt Zurcher Status: Passed

Yes: ViciLee Jacobs, Darlene Packard, Tom Steele, Jeff Wasowicz, Matt Zurcher

E. Motion, Discussion, and Action Regarding Approval of Central Arizona Fire and Medical Authority Resolution 2018-01 and Fiscal Year 2018-2019 Final Budget

Motion to approve Central Arizona Fire and Medical Authority Resolution 2018-01 and Fiscal Year 2018-2019 fiscal budget

Chair Pettit expressed her appreciation of staff's work and their working relationship.

Move: Dave Dobbs Second: Matt Zurcher Status: Passed

Yes: Dave Dobbs, Darlene Packard, Julie Pettit, Jeff Wasowicz, Matt Zurcher

F. Motion, Discussion, and Action Regarding Approval of Central Arizona Fire and Medical Fiscal Certification for Fiscal Year Budget 2018-2019

Motion to approve Central Arizona Fire and Medical Authority Fiscal Certification for Fiscal Year 2018-2019 Budget.

Move: Darlene Packard Second: Matt Zurcher Status: Passed

Yes: Dave Dobbs, Darlene Packard, Julie Pettit, Jeff Wasowicz, Matt Zurcher

7. ADJOURNMENT

Motion to adjourn the meeting at 5:15 p.m.

Move: Tom Steele Second: Matt Zurcher Status: Passed

Central Arizona Fire and Medical Authority Board Clerk / Date

| Wasowicz, Matt Zurcher, Todd League, Rick Mayday | ele, Cylluy Dicus, Julie Feli |
|--------------------------------------------------|-------------------------------|
| | |
| Chino Valley Fire District Board Clerk / Date | |
| Central Yavapai Fire District Board Clerk / Date | |

The Central Yavapai Fire District Board of Directors have reviewed and approved the following financial documents to include Income Statements, Balance Sheets, and Bank Reconciliations with supporting documents, Revenue and Expenditure Graphs, and Cash Flow Projections in compliance with A.R.S. § 48-805, 807.

| CY | Έ | \Box | G | an | ام | ra | 1 | =, | ır | ٦٢ | 1 |
|--------------|---|--------|-----|----|----|----|---|----|----|----|---|
| \mathbf{c} | | ப | (36 | 7I | | _ | | ı | 11 | ш | 1 |

CYFD Bond Debt Service

| Fire Board Chairperson | Date |
|------------------------|------|
| Fire Board Clerk | Date |

CENTRAL YAVAPAI FIRE DISTRICT CHECK RECONCILIATION JUNE, 2018

| Reconciliation: | | Bank Statement Balance: | |
|--------------------------------|--------------------|--------------------------------------|-------------------|
| Beginning Balance: | \$ 842,255.30 | Balance Per Bank: | \$ 198,387.1 |
| Deposits: | \$ 196,462.80 | Outstanding Checks: | \$ (7,323.0 |
| Transfer Out - Fire Authority: | \$ (842,052.06) | Outstanding Deposits: | \$ - |
| Transfer In - CAFMA: | \$ - | Adjustments: Treasurer's Error 8/31 | |
| Disbursements: | \$ (8,834.70) | Voided Checks: | \$ - |
| Fire District Deposit | \$ 3,232.81 | | |
| Error made by County Treasurer | \$ - | | |
| Ending Balance: | \$ 191,064.15 | Ending Balance: | \$ 191,064.15 |
| Difference Between Balances: | \$ - | G/L Ending Balance: | \$ 191,064.1 |
| | | | \$ 191,064.15 |
| Deposits Per Bank Statement: | | Bank Reconciliation Register: | |
| Real Estate Taxes: | \$ 181,260.31 | Checks From Accounts Payable: | \$ 8,834.70 |
| Personal Property Taxes: | \$ 5,923.39 | Checks From Payroll: | \$ |
| Fire District Assistance Tax: | \$ 5,094.35 | | |
| Interest Income: | \$ 4,184.75 | Total Checks: | \$ 8,834.7 |
| Transfer to CAFMA: | \$ 842,052.06 | | |
| NSF Check Returned: | \$ - | | |
| Adjustments (Warrants Issued): | \$ - | Deposits From Accounts Receivable: | \$ 3,232.8 |
| Error made by County Treasurer | \$ - | Journal Entries From General Ledger: | \$ 1,038,514.8 |
| | | NSF Checks Returned: | |
| | | | |
| | | Outstanding Deposit: | |

Reconciliation Approved By:

Scott Freitag, fire Chief

7/16/18

Reconciliation Reviewed By:

David Tharp, Assistant Chief of Administration

7/16/18

Reconciliation Prepared By:

Debbie Spingola, Finance Manager

Central Yavapai Fire District General Fund Tax Collection Information

| | FY 06-07 | FY 07-08 | FY 08-09 | FY 09-10 | FY 10-11 | FY 11-12 | FY 12-13 | FY 13-14 | FY 14-15 | FY 15-16 | FY 16-17 | FY 17-18 |
|-------------|-------------|--------------|--------------|--------------|--------------|--------------|--------------|--------------|--------------|--------------|--------------|--------------|
| Total Levy | \$9,436,030 | \$11,846,174 | \$13,463,373 | \$13,408,327 | \$13,409,077 | \$12,030,906 | \$11,565,704 | \$11,463,180 | \$12,355,859 | \$13,284,318 | \$14,116,233 | \$16,282,904 |
| Month | Collected | Collected | Collected | Collected | Collected | Collected | Collected | Collected | Collected | Collected | Collected | Collected |
| July | \$83,783 | \$87,156 | \$110,039 | \$132,171 | \$160,816 | \$97,118 | \$98,218 | \$49,130 | \$52,496 | \$78,757 | \$50,468 | \$47,993 |
| - % | 1.8561% | 1.9390% | 0.8173% | 0.986% | 1.199% | 0.807% | 0.849% | 0.429% | 0.425% | 0.593% | 0.358% | 0.295% |
| % To Date | 1.8561% | 1.9390% | 0.8173% | 0.9857% | 1.1993% | 0.8072% | 0.8492% | 0.4286% | 0.4249% | 0.5929% | 0.3575% | 0.2947% |
| August | \$29,902 | \$29,493 | \$43,363 | \$54,230 | \$67,211 | \$67,725 | \$53,505 | \$31,390 | \$16,334 | \$33,291 | \$26,519 | \$25,442 |
| % | 0.8204% | 0.4024% | 0.3221% | 0.404% | 0.501% | 0.563% | 0.463% | 0.274% | 0.132% | 0.251% | 0.188% | 0.156% |
| % To Date | 2.6765% | 2.3414% | 1.1394% | 1.3902% | 1.7005% | 1.3702% | 1.3118% | 0.7024% | 0.5571% | 0.8435% | 0.5454% | 0.4510% |
| September | \$177,924 | \$43,626 | \$107,451 | \$54,153 | \$117,450 | \$77,250 | \$838,823 | \$648,107 | \$1,095,501 | \$1,245,953 | \$789,429 | \$768,730 |
| % | 0.6101% | 1.9306% | 0.7981% | 0.404% | 0.876% | 0.642% | 7.253% | 5.654% | 8.866% | 9.379% | 5.592% | 4.721% |
| % To Date | 3.2866% | 4.2720% | 1.9375% | 1.7941% | 2.5764% | 2.0123% | 8.5645% | 6.3562% | 9.4233% | 10.2226% | 6.1377% | 5.1721% |
| October | \$3,215,840 | \$4,532,443 | \$5,218,751 | \$4,889,830 | \$4,830,888 | \$3,857,770 | \$4,051,242 | \$3,652,128 | \$4,537,288 | \$4,753,774 | \$3,589,494 | \$6,179,209 |
| % | 29.4660% | 34.7343% | 38.763% | 36.469% | 36.027% | 32.065% | 35.028% | 31.860% | 36.722% | 35.785% | 25.428% | 37.949% |
| % To Date | 32.7526% | 39.0064% | 40.7001% | 38.2627% | 38.6034% | 34.0777% | 43.5926% | 38.2159% | 46.1451% | 46.0074% | 31.5659% | 43.1211% |
| November | \$1,569,999 | \$1,445,614 | \$1,464,437 | \$1,810,813 | \$1,771,286 | \$2,173,940 | \$1,136,001 | \$1,662,046 | \$776,001 | \$1,053,509 | \$3,154,358 | \$1,286,322 |
| % | 23.1259% | 17.1466% | 10.877% | 13.505% | 13.210% | 18.070% | 9.822% | 14.499% | 6.280% | 7.930% | 22.346% | 7.900% |
| % To Date | 55.8785% | 56.1530% | 51.5773% | 51.7678% | 51.8130% | 52.1474% | 53.4147% | 52.7149% | 52.4255% | 53.9379% | 53.9115% | 51,0210% |
| December | \$487,646 | \$518,402 | \$653,937 | \$804,068 | \$703,572 | \$598,094 | \$657,523 | \$682,390 | \$822,849 | \$847,617 | \$896,697 | \$987,194 |
| % | 2.8328% | 2.8396% | 4.8572% | 5.9968% | 5.2470% | 4.9713% | 5.6851% | 5.9529% | 6.6596% | 6.3806% | 6.3522% | 6.0628% |
| % To Date | 58.7113% | 58.9926% | 56.4344% | 57.7646% | 57.0600% | 57.1187% | 59.0998% | 58.6678% | 59.0851% | 60.3185% | 60.2637% | 57,0837% |
| January | \$233,164 | \$418,982 | \$429,557 | \$418,693 | \$440,523 | \$471,527 | \$316,971 | \$345,369 | \$323,603 | \$302,609 | \$368,574 | \$609,745 |
| % | 2.5007% | 2.0818% | 3.1906% | 3.1226% | 3.2853% | 3.9193% | 2.7406% | 3.0129% | 2.6190% | 2.2779% | 2.6110% | 3,7447% |
| % To Date | 61.2120% | 61.0744% | 59.6250% | 60.8872% | 60.3453% | 61.0380% | 61.8405% | 61.6806% | 61.7041% | 62.5964% | 62.8747% | 60.8284% |
| February | \$278,975 | \$364,994 | \$418,260 | \$491,337 | \$579,652 | \$452,569 | \$404,624 | \$354,364 | \$337,873 | \$351,342 | \$394,891 | \$350,747 |
| % | 2.5771% | 1.7459% | 3.1067% | 3.6644% | 4.3228% | 3.7617% | 3.4985% | 3.0913% | 2.7345% | 2.6448% | 2.7974% | 2.1541% |
| % To Date | 63.7891% | 62.8203% | 62.7317% | 64.5516% | 64,6681% | 64.7997% | 65.3389% | 64.7719% | 64.4386% | 65.2412% | 65.6721% | 62.9825% |
| March | \$361,669 | \$535,404 | \$589,848 | \$622,420 | \$585,713 | \$469,035 | \$388,803 | \$444,942 | \$486,368 | \$526,700 | \$606,436 | \$629,128 |
| % | 2.2141% | 2.0772% | 4.3811% | 4.6420% | 4.3680% | 3.8986% | 3.3617% | 3,8815% | 3.9363% | 3,9648% | 4.2960% | 3.8637% |
| % To Date | 66.0032% | 64.8975% | 67.1128% | 69.1937% | 69.0361% | 68.6983% | 68.7006% | 68.6534% | 68.3749% | 69.2061% | 69.9681% | 66.8462% |
| April | \$2,150,211 | \$2,612,277 | \$3,055,585 | \$3,015,293 | \$3,016,004 | \$2,866,023 | \$2,744,532 | \$2,658,334 | \$3,204,400 | \$3,444,316 | \$3,343,070 | \$3,414,235 |
| % | 21.1757% | 18.1462% | 22.6955% | 22.4882% | 22.4923% | 23.8222% | 23.7299% | 23.1902% | 25.9343% | 25.9277% | 23.6824% | 20.9682% |
| % To Date | 87.1789% | 83.0437% | 89.8083% | 91.6819% | 91.5284% | 92.5205% | 92.4305% | 91.8436% | 94.3092% | 95.1337% | 93.6506% | 87.8145% |
| May | \$577,825 | \$793,414 | \$879,374 | \$916,959 | \$947,777 | \$798,148 | \$740,157 | \$716,914 | \$380,081 | \$416,552 | \$678,353 | \$813,680 |
| % | 11.3797% | 14.9929% | 6.5316% | 6.8387% | 7.0682% | 6.6341% | 6.3996% | 6.2541% | 3.0761% | 3.1357% | 4.8055% | 4.9971% |
| % To Date | 98.5586% | 98.0365% | 96.3399% | 98.5206% | 98.5966% | 99.1546% | 98.8301% | 98.0977% | 97.3853% | 98.2694% | 98.4561% | 92.8116% |
| June | \$159,436 | \$136,155 | \$145,703 | \$170,884 | \$174,933 | \$177,193 | \$161,596 | \$161,606 | \$181,986 | \$200,523 | \$183,806 | \$187,184 |
| - % | 0.9877% | 1.7911% | 1.0822% | 1.2745% | 1.3046% | 1.4728% | 1.3972% | 1.4098% | 1.4729% | 1.5095% | 1.3021% | 1.1496% |
| % To Date | 99.5463% | 99.8277% | 97.4221% | 99.7951% | 99.9012% | 100.6274% | 100.2273% | 99.5075% | 98.8582% | 99.7789% | 99.7582% | 93,9612% |
| TOTALS | \$8,083,928 | \$9,766,550 | \$13,116,306 | \$13,380,852 | \$13,395,823 | \$12,106,390 | \$11,591,996 | \$11,406,720 | \$12,214,780 | \$13,254,943 | \$14,082,095 | \$15,299,608 |
| Delinquency | 0.4537% | 0.1723% | 2.5779% | 0.2049% | 0.0988% | -0.6274% | -0.2273% | 0.4925% | 1,1418% | 0.2211% | 0.2418% | 6.0388% |

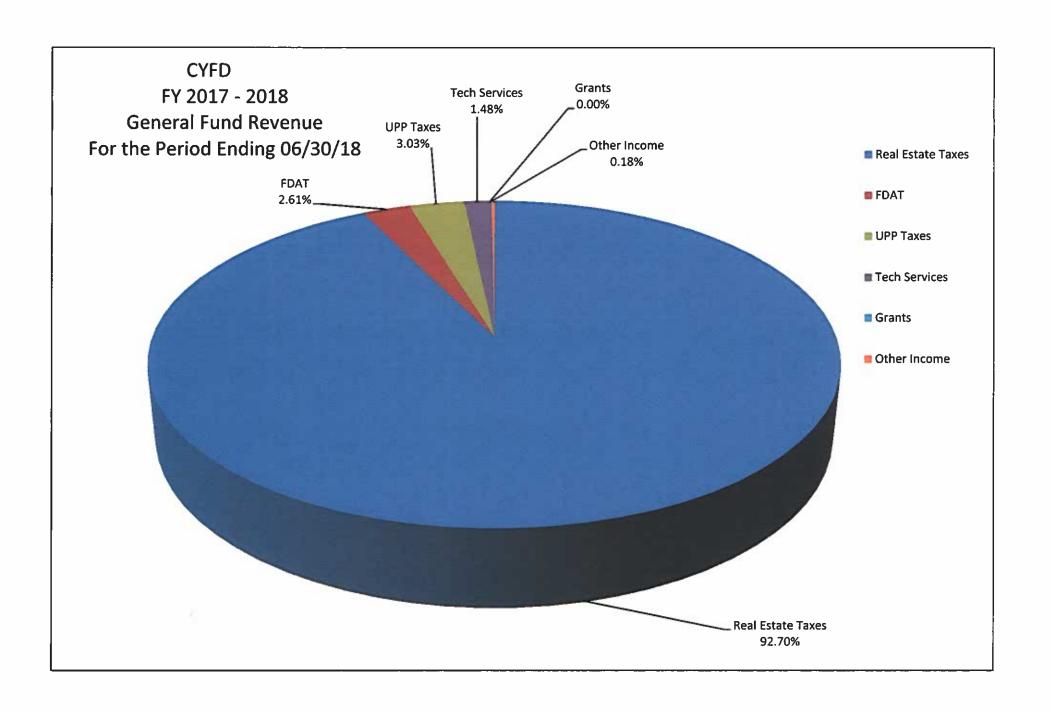
Central Yavapai Fire District FDAT Collection Information

| | FY 06-07 | FY 07-08 | FY 08-09 | FY 09-10 | FY 10-11 | FY 11-12 | FY 12-13 | FY 13-14 | FY 14-15 | FY 15-16 | FY 16-17 | FY 17-18 |
|-------------|-----------|-----------|-----------|-----------|-----------|-----------|-----------|-----------|-----------|-----------|-----------|-----------|
| Total Levy | \$300,000 | \$300,000 | \$300,000 | \$300,000 | \$300,000 | \$300,000 | \$338,000 | \$309,352 | \$313,900 | \$313,900 | \$313,900 | \$333,290 |
| Month | Collected |
| July | \$2,975 | \$2,464 | \$1,301 | \$3,143 | \$3,697 | \$2,595 | \$3,064 | \$1,979 | \$1,836 | \$2,501 | \$1,423 | \$1,630 |
| * | 2.1203% | -0.8239% | 0.4338% | 1.048% | 1.232% | 0.865% | 0.907% | 0.640% | 0.585% | 0.797% | 0.453% | 0.489% |
| % To Date | 2.1203% | -0.8239% | 0.4338% | 1.0476% | 1.2324% | 0.8651% | 0.9066% | 0.6398% | 0.5848% | 0.7966% | 0.4533% | 0.4890% |
| August | \$1,333 | \$1,258 | \$1,226 | \$1,248 | \$1,915 | \$1,736 | \$1,536 | \$902 | \$823 | \$1,456 | \$661 | \$534 |
| % | 1.0451% | 0.5483% | 0.4085% | 0.416% | 0.638% | 0.579% | 0.455% | 0.291% | 0.262% | 0.464% | 0.211% | 0.160% |
| % To Date | 3.1664% | -0.1756% | 0.8423% | 1.4636% | 1.8709% | 1.4439% | 1.3611% | 0.9312% | 0.8471% | 1.2606% | 0.6638% | 0.6491% |
| September | \$2,051 | \$868 | \$1,745 | \$1,257 | \$2,388 | \$1,448 | \$19,621 | \$15,016 | \$25,478 | \$26,332 | \$8,777 | \$12,654 |
| % | 0.5869% | 0.9866% | 0.582% | 0.419% | 0.796% | 0.483% | 5.805% | 4.854% | 8.117% | 8.389% | 2.796% | 3.797% |
| % To Date | 3.7533% | 0.8109% | 1.4240% | 1.8825% | 2.6670% | 1.9266% | 7.1662% | 5.7853% | 8.9637% | 9.6492% | 3.4600% | 4,4456% |
| October | \$102,106 | \$97,685 | \$101,806 | \$99,555 | \$96,016 | \$93,006 | \$101,218 | \$95,055 | \$78,715 | \$97,909 | \$86,411 | \$93,081 |
| % | 28.7499% | 29.9224% | 33.9354% | 33.185% | 32.005% | 31.002% | 29.946% | 30.727% | 25.076% | 31.191% | 27.528% | 27.928% |
| % To Date | 32.5032% | 30.7333% | 35.3594% | 35.0674% | 34.6725% | 32.9286% | 37.1125% | 36.5125% | 34.0402% | 40.8405% | 30.9882% | 32.3735% |
| November | \$55,973 | \$56,540 | \$50,916 | \$52,928 | \$50,646 | \$59,997 | \$53,327 | \$50,582 | \$58,108 | \$43,410 | \$75,219 | \$74,651 |
| % | 26.5042% | 22.8299% | 16.9722% | 17.6426% | 16.8819% | 19.9989% | 15.7772% | 16.3508% | 18.5116% | 13.8292% | 23.9628% | 22.3983% |
| % To Date | 59.0074% | 53.5633% | 52.3315% | 52.7100% | 51.5544% | 52.9274% | 52.8897% | 52.8633% | 52.5518% | 54.6697% | 54.9510% | 54.7717% |
| December | \$14,523 | \$14,149 | \$14,552 | \$17,550 | \$19,555 | \$15,865 | \$18,751 | \$17,866 | \$19,303 | \$20,201 | \$24,923 | \$21,663 |
| % | 2.6880% | 3.1634% | 4.8505% | 5.8501% | 6.5184% | 5.2883% | 5.5476% | 5.7753% | 6.1494% | 6.4354% | 7.9398% | 6,4997% |
| % To Date | 61.6954% | 56.7267% | 57.1821% | 58.5602% | 58.0728% | 58.2157% | 58.4373% | 58.6386% | 58.7012% | 61.1051% | 62.8908% | 61.2715% |
| January | \$9,359 | \$12,416 | \$11,850 | \$12,187 | \$11,920 | \$12,904 | \$12,073 | \$20,052 | \$11,243 | \$10,565 | \$11,762 | \$11,312 |
| <u> </u> | 3.2227% | 2.4080% | 3.9501% | 4.0624% | 3.9733% | 4.3013% | 3.5719% | 6.4819% | 3.5817% | 3.3658% | 3.7471% | 3.3939% |
| % To Date | 64.9180% | 59.1347% | 61.1321% | 62.6225% | 62.0461% | 62.5170% | 62.0092% | 65.1205% | 62.2829% | 64.4709% | 66.6378% | 64.6654% |
| February | \$9,793 | \$10,562 | \$9,794 | \$11,387 | \$10,332 | \$10,894 | \$11,450 | \$8,863 | \$7,979 | \$7,946 | \$8,291 | \$8,056 |
| * | 2.8210% | 1.9308% | 3.265% | 3.796% | 3.444% | 3.631% | 3.388% | 2.865% | 2.542% | 2.531% | 2.641% | 2.417% |
| % To Date | 67,7390% | 61.0655% | 64.3968% | 56.4183% | 65.4902% | 66.1482% | 65.3968% | 67.9857% | 64.8248% | 67.0023% | 69.2790% | 67.0825% |
| March | \$12,337 | \$12,305 | \$12,699 | \$13,595 | \$14,808 | \$12,280 | \$11,003 | \$10,149 | \$12,656 | \$12,018 | \$12,638 | \$12,174 |
| % | 2.2914% | 1.4983% | 4.2329% | 4.5315% | 4.9361% | 4.0932% | 3.2554% | 3.2808% | 4.0319% | 3.8284% | 4.0261% | 3.6528% |
| % To Date | 70.0304% | 62.5638% | 68.6297% | 70.9498% | 70.4262% | 70.2414% | 68.6522% | 71.2665% | 68.8567% | 70.8307% | 73.3051% | 70.7354% |
| April | \$45,679 | \$33,339 | \$39,613 | \$55,561 | \$57,997 | \$43,738 | \$56,579 | \$58,042 | \$65,056 | \$35,416 | \$62,586 | \$63,209 |
| * | 17.9575% | 14.3693% | 13.2045% | 18.5203% | 19.3324% | 14.5794% | 16.7394% | 18.7624% | 20.7249% | 11.2825% | 19.9382% | 18.9651% |
| % To Date | 87.9878% | 76.9331% | 81.8342% | 89.4701% | 89.7587% | 84.8208% | 85.3916% | 90.0289% | 89.5816% | 82.1132% | 93.2433% | 89.7005% |
| May | \$37,793 | \$50,251 | \$44,834 | \$31,295 | \$25,244 | \$44,155 | \$43,984 | \$31,386 | \$22,095 | \$51,376 | \$23,662 | \$23,731 |
| % | 13.5009% | 18.7327% | 14.9446% | 10.4317% | 8.4146% | 14.7184% | 13.0130% | 10.1458% | 7.0389% | 16.3671% | 7,5381% | 7.1201% |
| % To Date | 101.4887% | 95.6658% | 96.7788% | 99.9019% | 98.1733% | 99.5391% | 98.4046% | 100.1747% | 96.6206% | 98.4803% | 100.7814% | 96.8206% |
| June | \$4,194 | \$3,396 | \$3,537 | \$3,134 | \$4,100 | \$4,540 | \$5,694 | \$4,028 | \$4,150 | \$6,266 | \$4,682 | \$5,094 |
| * | 0.9351% | 1.7492% | 1.1790% | 1.0447% | 1.3665% | 1.5132% | 1.6847% | 1.3019% | 1.3221% | 1.9962% | 1.4916% | 1.5285% |
| % To Date | 102.4238% | 97.4149% | 97.9578% | 100.9465% | 99.5398% | 101.0524% | 100.0894% | 101.4767% | 97.9427% | 100.4765% | 102.2729% | 98.3491% |
| TOTALS | \$307,271 | \$292,245 | \$293,873 | \$302,840 | \$298,619 | \$303,157 | \$338,302 | \$313,920 | \$307,442 | \$315,396 | \$321,035 | \$327,788 |
| Delinquency | -2.4238% | 2.5851% | 2.0422% | -0.9465% | 0.4602% | -1.0524% | -0.0894% | -1.4767% | 2.0573% | -0.4765% | -2.2729% | 1.6509% |



2017 - 2018 Cash Flow by Month : June

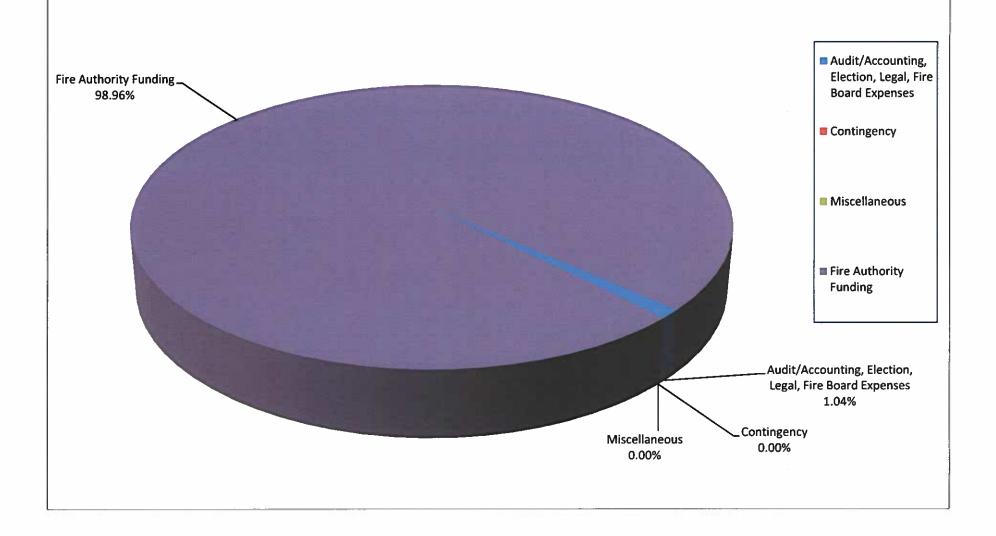
| | | | | | | A | ctual | | | | 77. | |
|---------------------------------|-----------|-----------|---------|-----------|-------------|-----------|-----------|-------------|---------|-----------|-------------|-----------|
| | July | Aug. | Sept. | Oct. | Nov. | Dec. | Jan. | Feb. | March | April | May | June |
| Revenues: | | | | | | | | | | | | |
| Property Taxes | 47,993 | 24,573 | 768,730 | 6,179,210 | 1,286,322 | 987,194 | 621,056 | 350,747 | 629,128 | 3,414,235 | 813,680 | 187,184 |
| FDAT | 1,630 | 534 | 12,654 | 93,081 | 74,651 | 21,663 | 16,138 | 8,056 | 12,174 | 63,209 | 23,731 | 5,094 |
| Fee for Service | 2,889 | - | 3,015 | - | • | 9,909 | 2,889 | 2,889 | 2,889 | 2,889 | 2,889 | 2,889 |
| Interest Income | 353 | 108 | 1,544 | 5,848 | 1,289 | 3,911 | 2,483 | 1,054 | 529 | 3,017 | 1,762 | 4,185 |
| Grants | - | - | - | - | • | • | - | - | • | - | • | - |
| Misc. Non Levy | - | - | - | - | - | - | - | - | - | - | - | 344 |
| RevenueTotals: | 52,865 | 25,214 | 785,943 | 6,278,139 | 1,362,262 | 1,022,676 | 642,566 | 362,745 | 644,721 | 3,483,350 | 842,062 | 199,696 |
| Expenditures: | | | | | | | | | | | <u></u> . | |
| Acct, Election, Legal, Fire Boa | 10,595 | 4,525 | 23,678 | 21,428 | 9,464 | 9,463 | 15,105 | 22,631 | 4,383 | 9,433 | 4,016 | 8,835 |
| Fire Authority Funding | 190,206 | 52,865 | 26,083 | 728,928 | 6,272,360 | 1,362,262 | 1,012,768 | 642,566 | 362,745 | 644,721 | 3,483,350 | 842,052 |
| Misc | * | | | | | | | | | | | |
| ExpenditureTotals: | 200,801 | 57,390 | 49,761 | 750,356 | 6,281,824 | 1,371,725 | 1,027,872 | 665,197 | 367,128 | 654,154 | 3,487,366 | 850,887 |
| Monthly Net Cash | (147,936) | (32,176) | 736,182 | 5,527,783 | (4,919,562) | (349,049) | (385,306) | (302,453) | 277,593 | 2,829,197 | (2,645,304) | (651,191) |
| Cumulative Net Cash | (147,936) | (180,111) | 556,070 | 6,083,853 | 1,164,291 | 815,243 | 429,937 | 127,484 | 405,077 | 3,234,274 | 588,969 | (62,222) |
| Cash Balance - NO Carryover | - | - | - | - | - | | ٠ | | | * | | • |
| Capital Reserve \$0.00 | 2 | - | 21 | 12 | 47 | ū. | 12 | 2 | 920 | 2 | 2 | 2 |



REVENUE

| | (| Current | YTD | |
|-------------------|-----|------------|------------------|--------|
| | Mon | th Revenue | Budget | |
| Real Estate Taxes | \$ | 181,260 | \$ 16,282,904 | 92.71 |
| FDAT | \$ | 5,094 | \$ 333,290 | 2.61 |
| UPP Taxes | \$ | 5,923 | \$ - | 3.03 |
| Tech Services | \$ | 2,889 | \$ 38,000 | 1.48 |
| Grants | \$ | - | \$ - | 0.00 |
| Other Income | \$ | 344 | \$ - | 0.18 |
| | \$ | 195,511 | \$ 16,654,194 | 100.01 |

CYFD
FY 2017 - 2018
General Fund Expenditures
For the Period Ending 06/30/18



EXPENSES

| | Cu | rrent Month Actual | YTD Budget | |
|--------------------------------------------------------------|----|-----------------------|------------------|---------------|
| Audit/Accounting, Election, Legal, Fire Board Expenses | \$ | 8,835 | \$ 8,000 | 1.04 |
| Contingency | \$ | - | \$ 20,000 | 0.00 |
| Miscellaneous Fire Authority Funding | \$ | 842,052 | \$ 15,626,194 | 0.00 98.96 |
| | \$ | 850,887 | \$ 15,654,194 | 100.00 |

| 7/05/18 16:10:19 | | Yavapai County Treas Monthly Statement | irer | | | TR046DSR C00623 |
|-----------------------------------------------------|----------|-------------------------------------------|-------------|--------------------|----------------|--------------------|
| * Account Number: 6-60040-0000 Central Yavan | pai Fire | Dist GF | Date Range: | 6/01/2018 ***** | to 6/30/2018 | Page: 6 |
| Transaction Summary By Source Source Description | | | | Monthly | Yearly | |
| 91702 Transfer out | | | 84 | 2,052.06- | 15,620,906.11- | |
| | | Ending Balanc | es: 19 | 8,191.96 | 198,191.96 | |
| | | | | | usfor out \$8 | euz 0520b |
| Real Estate Taxas | 中 | 81260.31 | | TRa | rstor ow . c | , , , |
| UPP Taxes | \$ | 5,923.39 | | | | |
| FRAT | 7 | 5 094.35 | | | | |
| Interest | * | 4, 184.75 | | | | |
| Fire Dist Deposit | 屯 | 3,232,81 | | | | |
| Total | # | (99 695 61 | | | | |

| 7/05/18 16:10:19 | У | avapai County Treasu Monthly Statement | urer | | | TR046DSR C00623 |
|-------------------------------------------------------------------------------------------------------------------------------------------------------------------------------------------------------------------------------------------------------------------------------------------------------------------------------------------------------------------------------------------------------------------------------------------------------------------------------------------------------------------------------------------------------------------------------------------------------------------------------------------------------------------------------------------------------------------------------------------------------------------------------------------------------------------------------------------------------------------------------------------------------------------------------------------------------------------------------------------------------------------------------------------------------------------------------------------------------------------------------------------------------------------------------------------------------------------------------------------------------------------------------------------------------------------------------------------------------------------------------------------------------------------------------------------------------------------------------------------------------------------------------------------------------------------------------------------------------------------------------------------------------------------------------------------------------------------------------------------------------------------------------------------------------------------------------------------------------------------------------------------------------------------------------------------------------------------------------------------------------------------------------------------------------------------------------------------------------------------------------|----------------------|-----------------------------------------------------------------|-----------|--------------------------------------------------------------------|-----------------------------------------------------------------------------------------------------------------------------------------------------------------------------------------------------------------------------------------------------------------------------------------------------|---------------------------------------------------|
| 7/05/18 16:10:19 * Account Number: 6-60040-0000 ****************************** | Central Yavapai Fire | Dist GF | Date Rang | e: 6/01/2018 | to 6/30/2018 | Page: 5 |
| | / Pariod) | (Y-T-D) 248,738.06 15,706,786.80 .00 15,757,137.7100 198,387.15 | | .00 .00 198,387.15 | Levy: 15,2 Coll: 15,0 Adj: | 88,932.71 55,000.61 23,189.96- 10,742.14 |
| Transaction Summary By Source Source Description | | Beginning Balance | e: | 846,271.30 Monthly | 248,738.06 Yearly | |
| 19931 1993 UPP Taxes 19981 1998 UPP Taxes 19981 1999 UPP Taxes 19991 1999 UPP Taxes 20001 2000 UPP Taxes 20011 2001 UPP Taxes 20021 2002 UPP Taxes 20031 2003 UPP Taxes 20041 2004 UPP Taxes 20051 2005 UPP Taxes 20061 2006 UPP Taxes 20062 2006 RE Taxes 20071 2007 UPP Taxes 20072 2007 RE Taxes 20081 2008 UPP Taxes 20082 2008 RE Taxes 20091 2009 UPP Taxes 20092 2009 RE Taxes 20101 2010 UPP Taxes 20102 2010 RE Taxes 20111 2011 UPP Taxes 20112 2011 RE Taxes 20121 2012 UPP Taxes 20131 2013 UPP Taxes 20141 2014 UPP Taxes 20142 2014 RE Taxes 20152 2015 RE Taxes 20161 2016 UPP Taxes 20172 2017 RE Taxes 20171 2017 UPP Taxes 20172 2017 RE Taxes 20172 2017 RE Taxes 20173 UPP Taxes 20174 2017 UPP Taxes 20175 UPP Taxes 20175 UPP Taxes 20170 2017 UPP Taxes 20171 2017 UPP Taxes 20172 2017 RE Taxes 20171 2017 UPP Taxes 20172 2017 RE Taxes 20173 UPP Taxes 20174 2017 UPP Taxes 20175 UPP Taxes 20170 2017 UPP Taxes 20171 2017 UPP Taxes 20171 2017 UPP Taxes 20172 2017 RE Taxes 20171 2017 UPP Taxes 20172 2017 RE Taxes 20173 UPP Taxes 20174 UPP Taxes 20175 UPP Taxes 20175 UPP Taxes 20170 2017 UPP | | | | .00 .00 .00 .00 .00 .00 .00 .00 .00 .00 | 2.58 2.12 2.58 2.50 2.73 3.07 3.48 3.96 4.32 4.69 22.31 15.86 31.77 15.34 87.85 179.09 192.81 104.75 125.01 500.80 118.05 319.50 161.27 12,091.43 290.29 21,968.11 8,373.67- 20,861.79 8,935.14- 11,960.14 17,293.37- 221,442.56 241,661.52 14,813,348.43 332,417.86 5,687.75 14,618.38 136,231.60- | |

7/05/18 Yavapai County Treasurer TR046DSR 16:10:19 Monthly Statement C00623

| TRA | NSAC | TIONS | Notes TAX DISTRIBUTION DISTRIBUTE FIRE DISTRICT TAX DISTRIBUTION DISTRIBUTE FIRE DISTRICT TAX DISTRIBUTION | Beg: | in Balance: | 846,271.30 Debits/Credits |
|------|--------|-----------------------|-------------------------------------------------------------------------------------------------------------------------------------------------------------------------------------------------------------------------------------------------------------------------------------------------------------------------------------------------------------------------------------------------------------------------------------------------------------------------------------------------------------------------------------------------------------------------------------------------------------------------------------------------------------------------------------------------------------------------------------------------------------------------------------------------------------------------------------------------------------------------------------------------------------------------------------------------------------------------------------------------------------------------------------------------------------------------------------------------------------------------------------------------------------------------------------------------------------------------------------------------------------------------------------------------------------------------------------------------------------------------------------------------------------------------------------------------------------------------------------------------------------------------------------------------------------------------------------------------------------------------------------------------------------------------------------------------------------------------------------------------------------------------------------------------------------------------------------------------------------------------------------------------------------------------------------------------------------------------------------------------------------------------------------------------------------------------------------------------------------------------------|-------|-------------|------------------------------|
| Date | Source | Description | | | | 2 030 42 |
| 6/01 | 20172 | 2017 RE Taxes | TAX DISTRIBUTION | NOCT. | 10004800 | 2,039.42 |
| 6/01 | 37150 | FDAT Distributions | DISTRIBUTE FIRE DISTRICT | ASSI | 1000015289 | 2 000 45 |
| 6/04 | 20172 | 2017 RE Taxes | TAX DISTRIBUTION | N CCT | 1004801 | 3,000.43 60.07 |
| 6/04 | 37150 | FDAT Distributions | DISTRIBUTE FIRE DISTRICT | ASSI | 1000015292 | 10.30 |
| 6/05 | 20151 | 2015 UPP Taxes | TAX DISTRIBUTION | | 0004802 | 20.30 |
| 6/05 | 20171 | 2017 UPP Taxes | TAX DISTRIBUTION | | 0004802 | 9 075 74 |
| 6/05 | 20172 | 2017 RE Taxes | TAX DISTRIBUTION | ACCT | 1000015285 | 110.05 |
| 6/05 | 37150 | FDAT Distributions | DISTRIBUTE FIRE DISTRICT | ADDI | 1000015255 | 4 016 00- |
| 6/05 | 91032 | Warrants Redeemed | PAID WARRANTS | | 1000015297 | 4,010.00- |
| 6/06 | 20101 | 2010 UPP Taxes | TAX DISTRIBUTION | | 0004803 | 24 27 |
| 6/06 | 20171 | 2017 UPP Taxes | TAX DISTRIBUTION | | 0004803 | 6 202 62 |
| 6/06 | 20172 | 2017 RE Taxes | TAX DISTRIBUTION | | 0004803 | 0,302.03 |
| 5/06 | 37150 | FDAT Distributions | DISTRIBUTE FIRE DISTRICT | ASSI | 1000015298 | 210.92 |
| 5/07 | 20171 | 2017 UPP Taxes | TAX DISTRIBUTION | | 0004804 | 242.31 15 004 42 |
| 5/07 | 20172 | 2017 RE Taxes | TAX DISTRIBUTION | | 0004804 | 15,034.42 |
| 707 | 37122 | Fire District Deposit | | | 0046155 | 3,232.01 110.50 |
| /07 | 37150 | FDAT Distributions | DISTRIBUTE FIRE DISTRICT | ASSI | 1000012301 | 119.50 |
| 6/08 | 20162 | 2016 RE Taxes | TAX DISTRIBUTION | | 0004805 | 30.71 67.93 |
| 5/08 | 20171 | 2017 UPP Taxes | TAX DISTRIBUTION | | 0004805 | 07.33 E0 16 |
| 5/08 | 20172 | 2017 RE Taxes | TAX DISTRIBUTION | | 0004804 | 37.10 15 540 36 |
| 5/08 | 20172 | 2017 RE Taxes | TAX DISTRIBUTION | | 0004805 | 13,340.30 |
| 5/08 | 37150 | FDAT Distributions | DISTRIBUTE FIRE DISTRICT | ASSI | 1000015304 | 344.70 |
| 5/11 | 20171 | 2017 UPP Taxes | TAX DISTRIBUTION | | 0004806 | 16 726 19 |
| /11 | 20172 | 2017 RE Taxes | TAX DISTRIBUTION | | 1004806 | 270 22 |
| 5/11 | 37150 | FDAT Distributions | DISTRIBUTE FIRE DISTRICT | ASSI | 1000015307 | 3/0.23 |
| /12 | 20171 | 2017 UPP Taxes | TAX DISTRIBUTION | | 0004807 | T, 34T.00 |
| /12 | 20172 | 2017 RE Taxes | TAX DISTRIBUTION | | 0004806 | 7 625 29 |
| /12 | 20172 | 2017 RE Taxes | TAX DISTRIBUTION | | 1000075310 | 7,025.20 |
| /12 | 37150 | FDAT Distributions | DISTRIBUTE FIRE DISTRICT | ASSI | 1000012310 | 7 10 |
| /13 | 20171 | 2017 UPP Taxes | TAX DISTRIBUTION | | 0004808 | 0 250 10 |
| /13 | 20172 | 2017 RE Taxes | TAX DISTRIBUTION | | 1000015313 | 2,330.10 |
| /13 | 37150 | FDAT Distributions | DISTRIBUTE FIRE DISTRICT | ASSI | 1000012313 | 140 67 |
| /14 | 20171 | 2017 UPP Taxes | TAX DISTRIBUTION | | 0004809 | 21 256 70 |
| /14 | 20172 | 2017 RE Taxes | TAX DISTRIBUTION | | 10004809 | 21,230.70 |
| 5/14 | 37150 | FDAT Distributions | DISTRIBUTE FIRE DISTRICT | ASSI | 1000012316 | 304.31 |
| 5/15 | 20161 | 2016 UPP Taxes | TAX DISTRIBUTION | | 0004010 | 20.33 E12 <i>E</i> 4 |
| 5/15 | 20171 | 2017 UPP Taxes | TAX DISTRIBUTION | | 0004810 | 7 000 76 |
| 5/15 | 20172 | 2017 RE Taxes | TAX DISTRIBUTION | | 1000015310 | /, 303.30 601.54 |
| 715 | 37150 | FDAT Distributions | DISTRIBUTE FIRE DISTRICT | ASSI | 1000015319 | POT : 24 |
| /10 | 20161 | 2016 UPP Taxes | TAX DISTRIBUTION | | 0004811 | 5.78 |

7/05/18 Yavapai County Treasurer TR046DSR 16:10:19 Monthly Statement C00623

| * Acco | ount Numb | er: 6-60040-0000 Cent | ral Yavapai Fire Dist GF Date Range: 6/01/2018 t | :0 6/30/2018 Page: |
|------------------------------|----------------------------------|-----------------------------------------------------------------------------------------------------------------------------------------------------------------------------------------------------------------------------------------------------------------------------------------------------------------------------------------------------------------------------------------------------------------------------------------------------------------------------------------------------------------------------------------------------------------------------------------------------------------------------------------------------------------------------------------------------------------------------------------------------------------------------------------------------------------------------------------------------------------------------------------------|--------------------------------------------------------------------------------------------------|-------------------------------------------------------------------------------------------|
| T R A Date | | TIONS Description | Notes | Debits/Credits |
| | Source 20171 20172 | Description 2017 UPP Taxes 2017 RE Taxes FDAT Distributions 2016 UPP Taxes 2017 RE Taxes 2017 RE Taxes FDAT Distributions 2016 RE Taxes 2017 UPP Taxes 2017 RE Taxes FDAT Distributions 2013 UPP Taxes 2014 UPP Taxes 2014 UPP Taxes 2017 RE Taxes FDAT Distributions Warrants Redeemed 2008 RE Taxes 2010 RE Taxes 2010 RE Taxes 2010 RE Taxes 2011 UPP Taxes | Notes | Debits/Credits 14811 |
| 6/26 6/26 6/26 6/26 | 20151 20171 20172 37150 | 2015 UPP Taxes 2017 UPP Taxes 2017 RE Taxes FDAT Distributions | TAX DISTRIBUTION 000 TAX DISTRIBUTION 000 TAX DISTRIBUTION 000 DISTRIBUTE FIRE DISTRICT ASSI 100 | J4817 30.76 D4817 478.09 D4817 9,426.57 00015340 177.13 |

Debit Page Totals: 5,527.70 - Credit Page Totals: 171,468.20 Page End Totals: 1,012,211.80

7/05/18 Yavapai County Treasurer TR046DSR 16:10:19 Monthly Statement C00623

| * Acco | unt Numbe | er: 6-60040-0000 Central Yavapai Fire Dist GF | Date Range: 6/01/2018 | 3 to 6/30/2 | 2018 Page: |
|--------|-----------|--------------------------------------------------------------------------------------------------------------------------------------------------------------------------------------------------------------------------------------------------------------------------------------------------------------------------------------------------------------------------------------------------------------------------------------------------------------------------------------------------------------------------------------------------------------------------------------------------------------------------------------------------------------------------------------------------------------------------------------------------------------------------------------------------------------------------------------------------------------------------------------------------------------------------------------------------------------------------------------------------------------------------------------------------------------------------------------------------------------------------------------------------------------------------------------------------------------------------------------------------------------------------------------------------------------------------------------------------------------------------------------------------------------------------------------------------------------------------------------------------------------------------------|------------------------------------------------------------------------------------------------------------------------------------------------------------------------------------------------------------------------------------------------------------------------------------------------------------------------------------------------------------------------------------------------------------------|-------------|----------------|
| | | T I O N S Description | Notes | | Debits/Credits |
| Date | Source | Description 2017 UPP Taxes 2017 RE Taxes FDAT Distributions Transfer out 2010 RE Taxes 2011 RE Taxes 2011 RE Taxes 2012 RE Taxes 2013 RE Taxes 2014 RE Taxes 2015 RE Taxes 2016 UPP Taxes 2016 RE Taxes 2017 UPP Taxes 2017 RE Taxes FDAT Distributions Interest on Investments ICM Interest on Investments St Treas | | 0004010 | 44 56 |
| 6/27 | 20171 | 2017 UPP Taxes | TAX DISTRIBUTION TAX DISTRIBUTION | 0004818 | 2 500 07 |
| 6/27 | 20172 | 2017 RE Taxes | TAX DISTRIBUTION DISTRIBUTE FIRE DISTRICT ASSI CENTRAL AZ FIRE & MED AUTH TR TAX DISTRIBUTION DISTRIBUTION DISTRIBUTION DISTRIBUTION DISTRIBUTE FIRE DISTRICT ASSI | 0004818 | 3,533.67 |
| 6/27 | 37150 | FDAT Distributions | DISTRIBUTE FIRE DISTRICT ASSI | 1000015343 | 250.37 |
| 6/27 | 91702 | Transfer out | CENTRAL AZ FIRE & MED AUTH TR | 1007903 | 842,052.06= |
| 6/28 | 20102 | 2010 RE Taxes | TAX DISTRIBUTION | 0004819 | 2.70 |
| 6/28 | 20112 | 2011 RE Taxes | TAX DISTRIBUTION | 0004819 | 2.97 |
| 6/28 | 20122 | 2012 RE Taxes | TAX DISTRIBUTION | 0004819 | 3.50 |
| 6/28 | 20132 | 2013 RE Taxes | TAX DISTRIBUTION | 0004819 | 3.74 |
| 6/28 | 20142 | 2014 RE Taxes | TAX DISTRIBUTION | 0004819 | 3.78 |
| 6/28 | 20152 | 2015 RE Taxes | TAX DISTRIBUTION | 0004819 | 3.98 |
| 6/28 | 20161 | 2016 HPP Taxes | TAX DISTRIBUTION | 0004819 | 1.50 |
| 6/28 | 20162 | 2016 DE Tayes | TAX DISTRIBUTION | 0004819 | 1.90 |
| 6/28 | 20102 | 2017 HDD Tayes | TAX DISTRIBUTION | 0004819 | 409.54 |
| 6/28 | 20172 | 2017 OFF Taxes | TAX DISTRIBUTION | 0004819 | 13,153.90 |
| 6/28 | 37150 | FDAT Distributions | DISTRIBUTE FIRE DISTRICT ASSI | 1000015346 | 135.10 |
| 6/28 | 38108 | Interest on Investments ICM | INVESTMENT INTEREST | 1000015350 | 37.62 |
| 6/28 | 38108 | Interest on Investments ICM | INVESTMENT INTEREST | 1000015351 | 33.25 |
| 6/28 | 38108 | Interest on Investments ICM | INVESTMENT INTEREST | 1000015352 | 19.17 |
| 6/28 | 38108 | Interest on Investments ICM | INVESTMENT INTEREST | 1000015353 | 16.21 |
| 6/28 | 38108 | Therest on Investments ICM | INVESTMENT INTEREST | 1000015354 | 48.69 |
| 6/28 | 38108 | Interest on Investments ICM | INVESTMENT INTEREST | 1000015355 | 83.19 |
| 6/28 | 38108 | Interest on Investments Ith | INVESTMENT INTEREST | 1000015348 | 8.52 |
| 6/28 | 38109 | Interest on Investments St Treas | INVESTMENT INTEREST | 1000015349 | 3,938.10 |
| 6/28 | 38109 | INCELESC ON INVESCMENCS SC ITEMS | TAX DISTRIBUTION | 0004820 | 117.48 |
| 6/29 | 20171 | 2017 UPP Taxes | TAX DISTRIBUTION | 0004819 | 31.69 |
| 6/29 | 20172 | 2017 RE Taxes | TAX DISTRIBUTION | 0004820 | 5,682.57 |
| 6/29 | 20172 | ZUI/ KE TAXES | TAX DISTRIBUTION DISTRIBUTE FIRE DISTRICT ASSI INVESTMENT INTEREST TAX DISTRIBUTION TAX DISTRIBUTION TAX DISTRIBUTION DISTRIBUTE FIRE DISTRICT ASSI | 1000015357 | 398.30 |
| 6/29 | 37150 | FDAT DISCIDUCIONS | DISTRIBUTE FIRE DISTRICT ASSI DISTRIBUTE FIRE DISTRICT ASSI | 1000015360 | 195.19 |
| 6/29 | 37150 | FDAT DISCRIBUTIONS | DIDIKIDOID LIND DIDIKIOI 1801 | | |
| | En | ding Debit Totals: 847,579.76- Ending Credit | Totals: 199,695.61 Endi: | ng Balance: | 198,387.15 |

| 7/05/18 16:10:19 | | | ounty Treas ly Statemen | | | | TR046DSR C00623 |
|----------------------------------------------------------------------------------------------|----------------|-------------------------------|----------------------------|----------------------|------------------------|------------------------|--------------------|
| * Account Number: 6-60040-0000 | Central Yavapa | i Fire Dist GF | **** | Date Range: 6 | /01/2018 to | 6/30/2018 | Page: 4 |
| Account Fund Stat Payee | | | Warrant | Amount | Issue Date | Date | Voucher |
| 6-60040-0000 600 PAID / 6-60040-0000 600 PAID / Status Subtotal : Fund Subtotal : | 2 2 | 5,527.70 5,527.70 | 00060147 00060149 | 4,016.00 1,511.70 | 5/21/2018 6/18/2018 | 6/05/2018 6/21/2018 | |
| Total Paid Warrants: Total Outstanding. : Total Void Warrants: Total Registered . : | 2 | 5,527.70 .00 .00 .00 | | | | | |

Bank Reconciliation Summary

For the Bank Statement ending: 6/30/2018

| BANK CONTROL ID: CYFD - GENERAL FUND | | DESC: GENERAL FUND | ACCOUNT NO: 1100 |
|--------------------------------------|----------|--------------------|------------------|
| Beginning Balance: | 06/01/18 | | \$846,271.30 |
| Deposits and Credits: | | | \$199,695.61 |
| Checks and Charges: | | | (\$847,579.76) |
| Adjustments: | | | \$0.00 |
| Ending Balance Per Reconciliation: | | _ | \$198,387.15 |
| Ending Balance Per Bank Statement: | 06/30/18 | | \$198,387.15 |
| * Outstanding Deposits and Credits: | 06/30/18 | | \$0.00 |
| * Outstanding Checks and Charges: | 06/30/18 | | (\$7,323.00) |
| Ending Book Balance: | 06/30/18 | _ | \$191,064.15 |

^{*} Outstanding amounts are all outstanding credits and charges dated prior or equal to the Reconciliation date.

Page: 1

BR Checks and Charges Cleared For the Bank Statement ending: 6/30/18

| CYFD | General Fund | | General Fund | | 1100 |
|----------|---------------|--------------------------|------------------|------------------|--------------|
| Date | Document | Description | Module | Company | Amount |
| 05/21/18 | 70060147 | Burch & Cracchiolo, P.A. | AP | CYFD | \$4,016.00 |
| 06/18/18 | 70060149 | Burch & Cracchiolo, P.A. | AP | CYFD | \$1,511.70 |
| 06/30/18 | Cash w/County | Transfer to CAFMA | GL | CYFD | \$842,052.06 |
| | | | TOTAL CHECKS AND | CHARGES CLEARED: | \$847,579.76 |

7/13/18 12:11:34 PM

CENTRAL YAVAPAI FIRE DISTRICT

Page: 1

BR Checks and Charges Outstanding

For the Bank Statement ending: 6/30/18

| CYFD | General Fund | Gen | eral Fund | Wall = 51 | 1100 |
|----------|--------------|-------------------------------|-----------------------|------------------|------------|
| Date | Document | Description | Module | Company | Amount |
| 06/04/18 | 70060148 | Kendhammer & Partners, L.L.P. | AP | CYFD | \$7,323.00 |
| | | Т | OTAL CHECKS AND CHARG | SES OUTSTANDING: | \$7,323.00 |

7/13/18 12:11:36 PM

CENTRAL YAVAPAI FIRE DISTRICT

Page: 1

\$199,695.61

BR Deposits and Credits Cleared For the Bank Statement ending: 6/30/18

| CYFD | General Fund | | General Fund | | | 1100 |
|----------|---------------|-------------------------|--------------|--------|---------|--------------|
| Date | Document | Description | | Module | Company | Amount |
| 06/07/18 | 5077 | Deposit | | AR | CYFD | \$3,232.81 |
| 06/30/18 | Cash w/County | Tax & Interesst Revenue | | GL | CYFD | \$196,462.80 |

TOTAL DEPOSITS AND CREDITS CLEARED:

7/13/18 12:11:37 PM

CENTRAL YAVAPAI FIRE DISTRICT

Page: 1

BR Deposits and Credits Outstanding

For the Bank Statement ending:

Date Document Description Module Company Amount

TOTAL DEPOSITS AND CREDITS OUTSTANDING:

7/13/18 12:11:31 PM

CENTRAL YAVAPAI FIRE DISTRICT

Page: 1

Bank Reconciliation Register

| Document Number | Date | BR Status | Void? | Description | Date Cleared | Amount |
|---------------------|----------------|------------|--------|-------------------------------|---------------------|----------------|
| MODULE: CHECKS FRO | OM ACCOUNT | S PAYABLE | | | | |
| BANK CONTROL ID: CY | FÐ - GENERAL I | FUND | | | | |
| 70060148 | 06/04/18 | Retrieved | No | Kendhammer & Partners, L.L.P. | | \$7,323.00 |
| 70060149 | 06/18/18 | Marked | No | Burch & Cracchiolo, P.A. | 07/13/18 | \$1,511.70 |
| | | | | | SUB TOTAL FOR BANK: | \$8,834.70 |
| | | | | | TOTAL FOR MODULE: | \$8,834.70 |
| MODULE: DEPOSITS FI | ROM ACCOUN | TS RECEIVA | ABLE | | | |
| BANK CONTROL ID: CY | FD - GENERAL | FUND | | | | |
| 5077 | 06/07/18 | Marked | No | Deposit | 07/13/18 | \$3,232.81 |
| | | | | | SUB TOTAL FOR BANK: | \$3,232.81 |
| | | | | | TOTAL FOR MODULE: | \$3,232.81 |
| MODULE: JOURNAL EN | NTRIES FROM | GENERAL L | .EDGER | | | |
| BANK CONTROL ID: CY | FD - GENERAL | FUND | | | | |
| Cash w/County | 06/30/18 | Marked | No | Tax & Interesst Revenue | 07/13/18 | \$196,462.80 |
| Cash w/County | 06/30/18 | Marked | No | Transfer to CAFMA | 07/13/18 | \$842,052.06 |
| | | | | | SUB TOTAL FOR BANK: | \$1,038,514.86 |
| | | | | | TOTAL FOR MODULE: | \$1,038,514.86 |

7/13/18 12:11:30 PM

CENTRAL YAVAPAI FIRE DISTRICT

Page: 1

BR Adjustments Report For the Bank Statement ending:

| Date | Document | Description | GL Account | Offset Amt | Adj. Amt |
|------|----------|-------------|-------------|------------|----------|
| | | | | | |

DOCUMENT:

ADJUSTMENT DOCUMENT " TOTAL:

TOTAL FOR ALL ADJUSTMENTS:

Income Statement

(Original Budget to Actual Comparison) For the period of 6/1/2018 Through 6/30/2018

| | Current Period | | | | Year To Date | | | | |
|------------------------------------|----------------|----------------|--------|----------------|--------------|-----------------|-----------------|----------------|-----------|
| | Account | Actual | Budget | Variance | % | Actual | Budget | Variance | % |
| Revenues | | | | | - | | | | |
| Real Estate Tax | 400000000 | \$181,260.31 | \$0.00 | \$181,260.31 | 0.0 % | \$15,102,798.46 | \$15,321,684.00 | \$(218,885.54) | (1.4)% |
| Personal Property Tax | 410000000 | 5,923.39 | 0.00 | 5,923.39 | 0.0 | 208,120.73 | 0.00 | 208,120.73 | 0.0 |
| Fire District Assistance Tax | 420000000 | 5,094.35 | 0.00 | 5,094.35 | 0.0 | 332,613.05 | 313,900.00 | 18,713.05 | 6.0 |
| Cell Tower Lease Revenue | 477500000 | 0.00 | 0.00 | 0.00 | 0.0 | 24,353.96 | 38,000.00 | (13,646.04) | (35.9) |
| Interest Income-General Fund | 490000000 | 4,184.75 | 0.00 | 4,184.75 | 0.0 | 20,306,13 | 0.00 | 20,306.13 | 0.0 |
| Misc. Income | 510000000 | 343.75 | 0.00 | 343.75 | 0.0 | 469.75 | 0.00 | 469.75 | 0.0 |
| Communications Contracting Revenue | 514041000 | 2,889.06 | 0.00 | 2,889.06 | 0.0 | 14,445.30 | 0.00 | 14,445.30 | 0.0 |
| Net Revenues | _ | \$199,695.61 | \$0.00 | \$199,695.61 | 0.0 % | \$15,703,107.38 | \$15,673,584.00 | \$29,523.38 | 0.2 % |
| <u>Personnel Expenses</u> | | | | | | | | | |
| Fire Authority Funding | 670010000 | \$842,052,06 | \$0.00 | \$(842,052.06) | 0.0 % | \$15,620,906.11 | \$15,645,584.00 | \$24,677.89 | 0.2 % |
| Total Personnel Expenses | _ | \$842,052.06 | \$0.00 | \$(842,052.06) | 0.0 % | \$15,620,906.11 | \$15,645,584.00 | \$24,677.89 | 0.2 % |
| Service Expenses | | | | | | | | | |
| Audit & Accounting | 640010000 | \$0.00 | \$0.00 | \$0.00 | 0.0 % | \$7,325.00 | \$2,000.00 | \$(5,325.00) | (266.3)% |
| Legal Services - Routine | 641010000 | 6,115.50 | 0.00 | (6,115.50) | 0.0 | 27,920.02 | 5,000.00 | (22,920.02) | (458.4) |
| Legal Services - Non-Routine | 641010600 | 2,719,20 | 0.00 | (2,719.20) | 0.0 | 107,568.39 | 0.00 | (107,568.39) | 0.0 |
| Fire Board Expenses | 644110000 | 0.00 | 0.00 | 0.00 | 0.0 | 1,066.51 | 1,000.00 | (66.51) | (6.7) |
| Misc/Admin | 661010000 | 0.00 | 0.00 | 0.00 | 0.0 | (325.32) | 0.00 | 325.32 | 0.0 |
| Total Service Expenses | _ | \$8,834.70 | \$0.00 | \$(8,834.70) | 0.0 % | \$143,554.60 | \$8,000.00 | \$(135,554.60) | (1694.4)% |
| Total Expenses | _ | \$850,886.76 | | \$(850,886.76) | | \$15,764,460.71 | \$15,653,584.00 | \$(110,876.71) | (0.7)% |
| Income (Loss) from Operati | ons | \$(651,191.15) | \$0.00 | \$(651,191.15) | 0.0 % | \$(61,353.33) | \$20,000.00 | \$(81,353.33) | (406.8)% |
| Contingency | | | | | | | | | |
| Funded Contingency/Admin | 780010000 | \$0.00 | \$0.00 | \$0.00 | 0.0 % | \$0.00 | \$(20,000.00) | \$20,000.00 | 100.0 % |
| Total Contingency | _ | \$0.00 | \$0.00 | \$0.00 | 0.0 % | \$0.00 | \$(20,000.00) | \$20,000.00 | 100.0 % |
| Net Income (Loss) | _ | \$(651,191.15) | \$0.00 | \$(651,191.15) | 0.0 % | \$(61,353.33) | \$0.00 | \$(61,353.33) | 0.0 % |

7/13/18 12:11:58 PM

CENTRAL YAVAPAI FIRE DISTRICT

Balance Sheet As of 6/30/2018

Account: (1100) Not Defined

Assets

| Current Assets Cash with Yavapai County | \$ (197,574.95) |
|-----------------------------------------|------------------------|
| Total Current Assets | \$(197,574.95) |
| Total Assets | \$(197,574.95) |
| Total Liabilities and Net Assets | \$0.00 |

GL Account Ledger - Detail By Date Range (Current and History)

06/01/2018 through 06/30/2018

| Batch | Journal | Entry # | Date | Job | Document | Description | Debits | Credits | Balance |
|----------|---------|---------|----------|-----------|---------------|----------------------------------------------------------|--------------|--------------|--------------|
| 1100.0.0 | .000 | | CASH W | ITH YAVAP | AI COUNTY | | | | \$842,255.30 |
| 4677 | CD | 1488468 | 06/04/18 | | 70060148 | Kendhammer & Partners, L.L.P Cash Disbursement KENDH1 | - | 7,323.00 | 834,932.30 |
| 4680 | CR | 1488478 | 06/07/18 | | 2159 | REFUND ACCOUNT - | 343.75 | | 835,276.05 |
| 4680 | CR | 1488479 | 06/07/18 | | 3321818955 | AT&T MOBILITY, LLC - | 2,889.06 | - | 838,165.11 |
| 4679 | CD | 1488476 | 06/18/18 | | 70060149 | Burch & Cracchiolo, P.A Cash Disbursement BURCH1 | - | 1,511.70 | 836,653.41 |
| 4682 | Α | 1488484 | 06/30/18 | | Cash w/County | Tax & Interesst Revenue | 196,462.80 | - | 1,033,116.21 |
| 4683 | Α | 1488490 | 06/30/18 | | Cash w/County | Transfer to CAFMA | - | 842,052.06 | 191,064.15 |
| | | | | | | CASH WITH YAVAPAI COUNTY TOTAL: | \$199,695.61 | \$850,886.76 | \$191,064.15 |
| | | | | | | TOTAL OF LEDGER: | \$199,695.61 | \$850,886.76 | \$191,064.15 |

^{*} indicates a batch in the History file (batches in a closed General Ledger year)

GL Trial Balance Worksheet For The Period of 6/1/2018 through 6/30/2018

Balances

| Account | Description | - | Beginning | Debits | Credits | Ending | Adjustments |
|--------------|--------------------------|---------|--------------|--------------|--------------|----------------|-------------|
| 1100.0.0.000 | Cash with Yavapai County | | \$453,616,20 | \$199,695.61 | \$850,886.76 | (\$197,574.95) | |
| | | TOTALS: | \$453,616.20 | \$199,695.61 | \$850,886.76 | (\$197,574.95) | |

^{*} Inactive accounts are marked and appear in grey.

CENTRAL YAVAPAI FIRE DISTRICT BOND DEBT SERVICE ACCOUNT 6-60240-0000 CHECK RECONCILIATION JUNE, 2018

| | Bank Statement Bala | nce: | |
|----------------------|----------------------------------------------------------------------------------|-------------------------------------------------------------------------------------------------------------------------|-----------------------------------------------------------------------------------------------------|
| \$ 1,524,624.75 | Balance Per Bank: | \$ | 321,401.13 |
| \$ 16,013.70 | | | |
| \$ (250.00) | | | |
| \$ 1,647.68 | | | |
| \$ (1,220,635.00) | | | |
| \$ 321,401.13 | Ending Balance: | \$ | 321,401.13 |
| \$ (0.00) | | | |
| \$ \$ \$ | \$ 16,013.70 \$ (250.00) \$ 1,647.68 \$ (1,220,635.00) \$ 321,401.13 | \$ 1,524,624.75 Balance Per Bank: \$ 16,013.70 \$ (250.00) \$ 1,647.68 \$ (1,220,635.00) \$ 321,401.13 Ending Balance: | \$ 16,013.70 \$ (250.00) \$ 1,647.68 \$ (1,220,635.00) \$ 321,401.13 Ending Balance: \$ |

| Deposits Per Bank Statem | ent: | |
|---------------------------------|------|-----------|
| Deposits: | \$ | |
| Real Estate Taxes: | \$ | 15,495.32 |
| Personal Property Taxes: | \$ | 518.38 |
| Ending Balance: | \$ | 16,013.70 |

Reconciliation Approved By:

Scott Freitag, Fire Child

2116/18

Reconciliation Reviewed By:

David Tharp, Assistant Chief of Administration

Reconciliation Prepared By:

Debbie Spingola, Finance Mariager

7.16.18

| 7/05/18 16:10:19 | Yav | apai County Treasu Monthly Statement | rer | | TR046DSR C00623 |
|------------------------------------------------------------------------------------------------------------------------------------------------------------------------------------------------------------------------------------------------------------------------------------------------------------------------------------------------------------------------------------------------------------------------------------------------------------------------------------------------------------------------------------------------------------------------------------------------------------------------------------------------------------------------------------------------------------------------------------------------------------|---------------------------------------------------------------|---------------------------------------------------------------|-------------------------|---------------------------------------------------------------------------------------------------------------------------------------------------------------------------------------------------------------------------------------------------------------|---------------------------------------------------------------------------------------------------------------------------------------------------------------------------------------------------------------------------------------------|
| 16:10:19 * Account Number: 6-60240-0000 ******************************* | Central Yavapai Fire Di | st BDS | Date Range: | 6/01/2018 ******* | to 6/30/2018 Page: 5 |
| Begin Balance: Income : LOC Advance .: Expense : LOC Payments : Cash Balance : | (Period) 1,524,624.75 17,661.38 .00 1,220,885.0000 321,401.13 | (Y-T-D) 385,952.63 1,322,268.50 .00 1,386,820.0000 321,401.13 | LOC : Out : End : | .00 .00 321,401.13 | Levy: 1,306,779.57 Coll: 1,286,780.42 Adj: 1,982.08- Out: 18,017.07 |
| Transaction Summary By Source Source Description | | Beginning Balance | : 1,52 | 4,624.75 Monthly | 385,952.63 Yearly |
| 20051 2005 UPP Taxes 20061 2006 UPP Taxes 20062 2006 RE Taxes 20071 2007 UPP Taxes 20072 2007 RE Taxes 20081 2008 UPP Taxes 20082 2008 RE Taxes 20091 2009 UPP Taxes 20092 2009 RE Taxes 20101 2010 UPP Taxes 20102 2010 RE Taxes 20111 2011 UPP Taxes 20112 2011 RE Taxes 20112 2011 RE Taxes 20121 2012 RE Taxes 20131 2013 UPP Taxes 20132 2013 RE Taxes 20141 2014 UPP Taxes 20142 2014 RE Taxes 20151 2015 UPP Taxes 20161 2016 UPP Taxes 20162 2016 RE Taxes 20161 2016 UPP Taxes 20171 2017 UPP Taxes 20172 2017 RE Taxes 20172 2017 RE Taxes 20173 Agent Fees 20190 Bond Interest Payment 92195 Bond Redemption Payment | ICM St Treas | | 1,05 | .00 .00 .00 .00 .00 .00 .00 8.33 4.68 .81 6.02 1.33 6.56 .35 6.32 .42 7.09 .46 6.67 .40 10.12 .40 19.26 .6.06 451.66 .5,476.76 161.79 1,485.89 250.00-65,635.00-65,000.00 | .53 2.38 1.69 2.71 1.30 8.87 18.08 18.08 18.89 10.27 13.77 55.29 14.12 38.18 19.43 1,456.84 35.41 2,678.57 880.01- 2,192.45 897.39- 1,201.24 1,607.24- 20,580.77 20,655.32 1,266,125.10 2,991.28 7,530.65 550.00- 331,270.00- 1,055,000.00- |
| Real Estat Y | Taxes \$ 15,495.32 | Ending Balance | | 21,401.13 | 321,401.13 |
| | # 518.38 | P | tui Sno ¿ | exest tay | ment \$ 165635.00 |
| Interest | \$ 1647.68 | · T | 3 and Pay | ment | # 250.60 |
| Total | \$ 17,661.38 | | 1 gent | Fee | \$ 320.60 |

7/05/18 Yavapai County Treasurer TR046DSR C00623
16:10:19 Monthly Statement

| * Accou | unt Numb | er: 6-60240-000 | O Central Yavapai Fire Dist BDS | | Date Range: | 6/01/2018 | to 6/30/ | 2018 Page:] |
|--------------|----------------|----------------------------------|---------------------------------|------------|--------------|-----------|----------|------------------------------------------------------------------------------------------------------------------------------------------------------------------------------------------------------------------------------------------------------|
| ***** | ***** | ****** | | *** | | | | |
| מ כוית | NCAC | TIONS | | | S | Begin | Balance: | 1,524,624.75 |
| Date | Source | Description | 1 | Note | s | _ | | Debits/Credits |
| Duce | 004200 | | | | | • | 004000 | 174 21 |
| 6/01 | 20172 | 2017 RE Taxes | | rax | DISTRIBUTION | 0 | 004800 | 332 36 |
| 6/04 | 20172 | 2017 RE Taxes | | LAX DAY | DISTRIBUTION | 0 | 004801 | 1.03 |
| 6/05 | 20151 | 2015 UPP Taxes | | PAX | DISIKIBULION | 0 | 004802 | 7.63 |
| 6/05 | 20171 | 2017 UPP Taxes | | LVA | DISTRIBUTION | Õ | 004802 | 775.74 |
| 6/05 | 20172 | 2017 RE Taxes | | אמי | DISTRIBUTION | Ö | 004803 | .37 |
| 6/06 6/06 | 20101 20171 | 2010 UPP Taxes 2017 UPP Taxes | • | ΓAΧ | DISTRIBUTION | 0 | 004803 | 2.07 |
| 6/06 | 20171 | 2017 OFF Taxes | • | ΓAX | DISTRIBUTION | 0 | 004803 | 538.69 |
| 6/07 | 20172 | 2017 UPP Taxes | • | ΓAΧ | DISTRIBUTION | 0 | 004804 | 20.71 |
| 6/07 | 20172 | 2017 RE Taxes | • | ΓAΧ | DISTRIBUTION | 0 | 004804 | 1,290.21 |
| 6/08 | 20162 | 2016 RE Taxes | • | XAT | DISTRIBUTION | 0 | 004805 | 2.85 |
| 6/08 | 20171 | 2017 UPP Taxes | • | ΓΑX | DISTRIBUTION | 0 | 0004805 | 5.81 |
| 6/08 | 20172 | 2017 RE Taxes | | TAX | DISTRIBUTION | Ü | 004804 | 1 220 00 |
| 6/08 | 20172 | 2017 RE Taxes | | TAX | DISTRIBUTION | U | 0004805 | 1,320.30 |
| 6/11 | 20171 | 2017 UPP Taxes | | TAX | DISTRIBUTION | u d | 004806 | 1 429 64 |
| 6/11 | 20172 | 2017 RE Taxes | | TAX | DISTRIBUTION | 0 | 1004800 | 114.69 |
| 6/12 | 20171 | 2017 UPP Taxes | | TWV | DISTRIBUTION | Ö | 004806 | 2.59 |
| 6/12 | 20172 | 2017 RE Taxes | | TAX | DISTRIBUTION | Č | 004807 | 651.72 |
| 6/12 | 20172 20171 | 2017 RE Taxes 2017 UPP Taxes | • | TAX | DISTRIBUTION | Ċ | 004808 | .61 |
| 6/13 6/13 | 20171 | 2017 OFF Taxes | • | TAX | DISTRIBUTION | C | 004808 | 799.83 |
| 6/14 | 20172 | 2017 UPP Taxes | | TAX | DISTRIBUTION | C | 004809 | 12.04 |
| 6/14 | 20172 | 2017 RE Taxes | | TAX | DISTRIBUTION | C | 004809 | 1,816.91 |
| 6/15 | 20161 | 2016 UPP Taxes | • | TAX | DISTRIBUTION | Q | 0004810 | 1.89 |
| 6/15 | 20171 | 2017 UPP Taxes | • | TAX | DISTRIBUTION | C | 0004810 | 43.90 |
| 6/15 | 20172 | 2017 RE Taxes | | TAX | DISTRIBUTION | C | 004810 | 682.84 |
| 6/18 | 20161 | 2016 UPP Taxes | | TAX | DISTRIBUTION | , i | 0004811 | ο 9.4 9 9.4 |
| 6/18 | 20171 | 2017 UPP Taxes | | TAX | DISTRIBUTION | , | 0004811 | 545.94 |
| 6/18 | 20172 | 2017 RE Taxes | | TWY | DISTRIBUTION | č | 004812 | 11.07 |
| 6/19 | 20161 | 2016 UPP Taxes | | ተልአ ተልላ | DISTRIBUTION | č | 0004812 | 44.71 |
| 6/19 | 20171 | 2017 UPP Taxes | | ፐልሂ | DISTRIBUTION | č | 0004812 | 660.99 |
| 6/19 | 20172 | 2017 RE Taxes 2016 RE Taxes | · · | TAX | DISTRIBUTION | č | 0004813 | .00 |
| 6/20 | 20162 20171 | 2016 RE Taxes 2017 UPP Taxes | | TAX | DISTRIBUTION | (| 004813 | 19.00 |
| 6/20 6/20 | 20171 | 2017 OFF Taxes | | TAX | DISTRIBUTION | (| 0004813 | 534.83 |
| 6/21 | 20172 | 2017 RE Taxes | | TAX | DISTRIBUTION | (| 004814 | .23 |
| 6/21 | 20131 | 2014 UPP Taxes | | TAX | DISTRIBUTION | (| 0004814 | . 69 |
| 6/21 | 20162 | 2016 RE Taxes | 76 | TAX | DISTRIBUTION | (| 0004814 | 2.85 |
| 6/21 | 20171 | 2017 UPP Taxes | | TAX | DISTRIBUTION | (| 0004814 | 22.46 |
| 6/21 | 20172 | 2017 RE Taxes | | TAX | DISTRIBUTION | (| 004814 | Debits/Credits 174.31 332.36 1.03 7.63 775.74 2.07 538.69 20.71 1,290.21 2.85 5.81 5.06 1,328.98 23.20 1,429.64 114.69 2.59 651.72 .61 799.83 12.04 1,816.91 1.89 43.90 682.84 545.94 11.07 44.71 660.99 .00 19.00 534.83 .23 .69 2.85 22.46 342.15 |
| • | | | | | | _ | | 1 506 004 50 |

.00 Credit Page Totals:

Debit Page Totals:

Page End Totals: 1,536,884.73

12,259.98

7/05/18 Yavapai County Treasurer TR046DSR
16:10:19 Monthly Statement C00623

| * Acco | unt Numb | er: 6-60240-0000 Central Yavapai Fire Dist BDS | Date Range: 6/01/201 | 8 to 6/30/ | 2018 Page: |
|----------------------------------------------------------------|---------------------------------------------------------------------------------------------------------------------------------------------------------------------------------------------------------------------------|------------------------------------------------------------------------------------------------------------------------------------------------------------------------------------------------------------------------------------------------------------------------------------------------------------------------------------------------------------------------------------------------------------------------------------------------------------------------------------------------------------------------------------------------------------------------------------------------------------------------------------------------------------------------------------------------------------------------------------------------------------------------------------------------------------------------------------------------------------------------------------------------------------------------------------------------------------------------------------------------------------------------------------------------------------------------------------------------------------------------------------------------------------------------------------------------------------------------------------------------------------------------------------------------------------------------------------------------------------------------------------------------------------------------------------------------------------------------------------------------------------------------------------------------------------------------------------------------------------------------------------------------------------------------------------------------------------------------------------------------------------------------------------------------------------------------------------------------------------------------------------------------------------------------------------------------------------------------------------------------|--------------------------------------------------------------------------------------------------------------------------------------------------------------------------------------------------------------------------------------------------------------------------------------------------------------------------------------------------------------------------------------------------------------------------------------------------------------------------------------------------------------------------------------------------------------------------------------------------------------------------------------------------------------------------------------------------------------------------------------------------------------------------------------------------------------------------------------------------------------------------------------------------------------------------------------------------------------------------------------------------------------------------------------------------------------------------------------------------------------------------------------------------------------------------------------------------------------------------------------------------------------------------------------------------------------------------------------------------------------------------------------------------------------------------------------------------------------------------------------------------------------------------------------------------------------------------------------------------------------------------------------------------------------------------------------------------------------------------------------------------------------------------------------------------------------------------------------------------------------------------------------------------------------------------------------------------------------------------------------------------------------------------------------------------------------------------------------------------------------------------------|----------------------------------------------------------------------------------------------------------------------------------------------------------------------------------------------------------------------------------------------------------------------------------------------------------------------------------------------------------------------|-------------------------------------------------------------------------------------------------------------------------------------------------------------------------------------------------------------|
| T R A Date | N S A C Source | TIONS Description | Notes | | Debits/Credits |
| Da 6/222222555555555556666/22778888888888888888888888888888888 | Source 20082 20092 20102 20171 20172 20091 20101 20111 20121 20151 20161 20162 20171 20172 201551 20172 20172 20172 20172 20172 20172 20102 20112 20112 20162 20171 20172 20185 20171 20172 20102 20112 20172 20188 38108 | Description 2008 RE Taxes 2010 RE Taxes 2011 UPP Taxes 2017 UPP Taxes 2010 UPP Taxes 2010 UPP Taxes 2010 UPP Taxes 2011 UPP Taxes 2011 UPP Taxes 2011 UPP Taxes 2013 UPP Taxes 2014 UPP Taxes 2015 UPP Taxes 2016 RE Taxes 2017 UPP Taxes 2017 RE Taxes 2017 UPP Taxes 2017 UPP Taxes 2017 UPP Taxes 2017 RE Taxes 2017 UPP Taxes 2017 RE Taxes 2011 RE Taxes | TAX DISTRIBUTION TAX DI | 0004815 0004815 0004815 0004815 0004816 0004816 0004816 0004816 0004816 0004816 0004816 0004816 0004816 0004816 0004817 0004817 0004817 70067578 0004817 70067578 0004819 0004819 0004819 0004819 0004819 0004819 0004819 0004819 0004819 0004819 1000015351 1000015351 | Debits/Credits 8.33 .81 1.03 4.19 298.82 4.68 5.65 6.56 6.32 6.86 5.98 6.00 5.62 .18 32.08 539.12 3.09 40.86 805.71 250.00- 3.81 307.64 .30 .35 .42 .46 .40 .14 .18 35.01 1,124.31 24.33 23.66 25.72 27.42 |
| 6/28 6/28 6/28 6/28 | 38108 38108 38108 38109 | Interest on Investments ICM Interest on Investments ICM Interest on Investments ICM Interest on Investments St Treas | INVESTMENT INTEREST INVESTMENT INTEREST INVESTMENT INTEREST | 1000015354 1000015355 1000015348 | 29.34 31.32 3.21 |
| 6/28 | 38109 | Interest on Investments St Treas | TMAESIMENI INIEKESI | 1000013343 | 1,102.00 |

250.00- Credit Page Totals:

Debit Page Totals:

Page End Totals: 1,541,537.72

17,162.97

| 7/05/18 16:10:19 | Yavapai Coun Monthly | ty Treasurer Statement | TR046DSR C00623 |
|------------------------------------------------------------------------------------------------|----------------------------------------------------------------------------------------------------------------------------------------|--------------------------------------------------------------------------------------------------------------------------------------------------------------------------------------------------------------------------------|-----------------------------------------------------------------------------------|
| * Account Numb | er: 6-60240-0000 Central Yavapai Fire Dist BDS | Date Range: 6/01/2018 to 6/30/2018 | Page: |
| TRANSAC Date Source | T I O N S Description | Notes Debi | its/Credits |
| 6/28 92190 6/28 92190 6/28 92195 6/28 92195 6/29 20171 6/29 20172 6/29 20172 | Bond Interest Payment Bond Interest Payment Bond Redemption Payment Bond Redemption Payment 2017 UPP Taxes 2017 RE Taxes 2017 RE Taxes | US BANK DEBT SVC WIRE#4948132 0004691 ZION DEBT SVC WIRE#49480979 0004693 US BANK DEBT SVC WIRE#4948132 0004691 ZION DEBT SVC WIRE#49480979 0004693 TAX DISTRIBUTION 0004820 TAX DISTRIBUTION 0004819 TAX DISTRIBUTION 0004820 | 78,010.00- 87,625.00- 760,000.00- 295,000.00- 10.04 2.71 485.66 |
| En | ding Debit Totals: 1,220,885.00- Ending Credit | Totals: 17,661.38 Ending Balance: | 321,401.13 |

| 7/05/18 16:10:19 | Yavapai County Treasurer Monthly Statement | r | TR046DSR C00623 |
|----------------------------------------------------------------------------------------------|-----------------------------------------------|-----------------------------------|--------------------|
| * Account Number: 6-60240-0000 | Central Yavapai Fire Dist BDS Da | ate Range: 6/01/2018 to 6/30/2018 | Page: |
| Account Fund Stat Payee | Warrant | Amount Issue Date Date | Voucher |
| Status Subtotal : Fund Subtotal : | .00 | | |
| Total Paid Warrants: Total Outstanding. : Total Void Warrants: Total Registered . : | .00 .00 .00 .00 | | |

Bank Reconciliation Summary

For the Bank Statement ending: 6/30/2018

| BANK CONTROL ID: CYFDA - CASH/BOND BUILDING | G FUND | DESC: CASH/BOND BUILDING FUND | ACCOUNT NO: 1100 |
|---------------------------------------------|----------|-------------------------------|------------------|
| Beginning Balance: | 06/01/18 | | \$1,524,624.75 |
| Deposits and Credits: | | | \$17,661.38 |
| Checks and Charges: | | | (\$1,220,885.00) |
| Adjustments: | | | \$0.00 |
| Ending Balance Per Reconciliation: | | | \$321,401.13 |
| Ending Balance Per Bank Statement: | 06/30/18 | | \$321,401.13 |
| * Outstanding Deposits and Credits: | 06/30/18 | | \$0.00 |
| * Outstanding Checks and Charges: | 06/30/18 | | \$0.00 |
| Ending Book Balance: | 06/30/18 | | \$321,401.13 |

^{*} Outstanding amounts are all outstanding credits and charges dated prior or equal to the Reconciliation date.

7/16/18 7:53:46 AM

Central Yavapai Fire Bond Debt Service

Page: 1

BR Checks and Charges Cleared

For the Bank Statement ending: 6/30/18

| CYFDA | Cash/Bond Build | ing Fund | Cash/Bond Building Fund | | 1100 | |
|----------|--------------------|-------------------------|-------------------------|------------------|----------------|--|
| Date | Document | Description | Module | Company | Amount | |
| 06/30/18 | Bond & Int payment | Bond & Interest Payment | GL | CYFBDS | \$1,220,635.00 | |
| 06/30/18 | Bond Agent Fee | Bond agent Fee | GL | CYFBDS | \$250.00 | |
| | | | TOTAL CHECKS AND | CHARGES CLEARED: | \$1,220,885.00 | |

Central Yavapai Fire Bond Debt Service

Page: 1

BR Checks and Charges Outstanding

For the Bank Statement ending:

| Date | Document | Description | Module Module | Company | Amount |
|------|----------|-------------|---------------|---------|--------|

TOTAL CHECKS AND CHARGES OUTSTANDING:

7/16/18 7:53:50 AM

Central Yavapai Fire Bond Debt Service

Page: 1

BR Deposits and Credits Cleared

For the Bank Statement ending: 6/30/18

CYFDA Cash/Bond Building Fund

Cash/Bond Building Fund

1100

| Date 06/30/18 | Document Cash w/County | Description Tax & Intestest Revenue | Module GL | CYFBDS | Amount \$17,661.38 |
|------------------|------------------------|-------------------------------------|------------------|---------------------|--------------------|
| | | | TOTAL DEPOSITS A | ND CREDITS CLEARED: | \$17,661.38 |

7/16/18 7:53:52 AM

Central Yavapai Fire Bond Debt Service

Page: 1

BR Deposits and Credits Outstanding

For the Bank Statement ending:

Date Document Description Module Company Amount

TOTAL DEPOSITS AND CREDITS OUTSTANDING:

7/16/18 7:53:45 AM

Central Yavapai Fire Bond Debt Service

Page: 1

Bank Reconciliation Register

| Document Number | Date | BR Status | Void? | Description | Date Cleared | Amount |
|---------------------|---------------|-------------|-------|-------------------------|---------------------|----------------|
| MODULE: JOURNAL EN | NTRIES FROM | GENERAL LI | EDGER | | | |
| BANK CONTROL ID: CY | FDA - CASH/BO | ND BUILDING | FUND | | | |
| Bond & Int payment | 06/30/18 | Marked | No | Bond & Interest Payment | 07/16/18 | \$1,220,635.00 |
| Bond Agent Fee | 06/30/18 | Marked | No | Bond agent Fee | 07/16/18 | \$250.00 |
| Cash w/County | 06/30/18 | Marked | No | Tax & Intestest Revenue | 07/16/18 | \$17,661.38 |
| | | | | | SUB TOTAL FOR BANK: | \$1,238,546.38 |
| | | | | | TOTAL FOR MODULE: | \$1,238,546.38 |

7/16/18 7:53:43 AM

Central Yavapai Fire Bond Debt Service

Page: 1

BR Adjustments Report For the Bank Statement ending:

| Date | Document | Description | GL Account | Offset Amt | Adj. Amt |
|------|----------|--------------|------------|------------|----------|
| | | | | | |

DOCUMENT:

ADJUSTMENT DOCUMENT "TOTAL:

TOTAL FOR ALL ADJUSTMENTS:

Central Yavapai Fire Bond Debt Service

Income Statement

(Original Budget to Actual Comparison)
For the period of 6/1/2018 Through 6/30/2018

| | | | Current Per | riod | | | Year To D | ate | |
|-------------------------------------|---------|------------------|-------------|------------------|----------|------------------|-----------|------------------|-------|
| | Account | Actual | Budget | Variance | <u>%</u> | Actual | Budget | Variance | % |
| General & Administrative Expenses | | | | | | | | | |
| Bond Debt Service Principal Payment | 600000 | \$1,055,000.00 | \$0.00 | \$(1,055,000.00) | 0.0 % | \$1,055,000.00 | \$0.00 | \$(1,055,000.00) | 0.0 % |
| Bond Debt Service Interest Expense | 610000 | 165,635.00 | 0.00 | (165,635.00) | 0.0 | 331,270.00 | 0.00 | (331,270.00) | 0.0 |
| Professional Services | 640500 | 250.00 | 0.00 | (250.00) | 0.0 | 550.00 | 0.00 | (550.00) | 0.0 |
| Total General & Administrative E | xpenses | \$1,220,885.00 | \$0.00 | \$(1,220,885.00) | 0.0 % | \$1,386,820.00 | \$0.00 | \$(1,386,820.00) | 0.0 % |
| Total Expenses | | \$1,220,885.00 | | \$(1,220,885.00) | | \$1,386,820.00 | | \$(1,386,820.00) | |
| Income (Loss) from Operation | ons | \$(1,220,885.00) | \$0.00 | \$(1,220,885.00) | 0.0 % | \$(1,386,820.00) | \$0.00 | \$(1,386,820.00) | 0.0 % |
| Other Income (Expense) | | | | | | | | | |
| Bond Debt Service Tax Revenue | 420000 | \$16,013.70 | \$0.00 | \$16,013.70 | 0.0 % | \$1,311,746.57 | \$0.00 | \$1,311,746.57 | 0.0 % |
| Bond Debt Service Interest Revenue | 430000 | 1,647.68 | 0.00 | 1,647.68 | 0.0 | 10,521.93 | 0.00 | 10,521.93 | 0.0 |
| Total Other Income (Expense) | | \$17,661.38 | \$0.00 | \$17,661.38 | 0.0 % | \$1,322,268.50 | \$0.00 | \$1,322,268.50 | 0.0 % |
| Net Income (Loss) | | \$(1,203,223.62) | \$0.00 | \$(1,203,223.62) | 0.0 % | \$(64,551.50) | \$0.00 | \$(64,551.50) | 0.0 % |

7/16/18 7:53:59 AM

Central Yavapai Fire Bond Debt Service

Balance Sheet As of 6/30/2018

Assets

| Current Assets | | |
|----------------------------------|--------------|--------------|
| Cash / Bond Debt Service | \$321,401.13 | |
| Property Tax Receivable | 35,584.23 | |
| Deferred Revenue - Prop Tax | (23,435.00) | |
| Total Current Assets | | \$333,550.36 |
| Total Assets | | \$333,550.36 |
| | | |
| Net Assets | | |
| Retained Earnings | \$398,101.86 | |
| Current Year Net Assets | (64,551.50) | |
| Total Net Assets | | 333,550.36 |
| Total Liabilities and Net Assets | | \$333,550,36 |

Central Yavapai Fire Bond Debt Service

GL Account Ledger - Detail By Period 6/1/2018 through 6/30/2018

| Batch | Journal | Entry # | Date | Job | Document | Description | Debits | Credits | Balance |
|---------|---------|---------|----------|-----------|-------------------|----------------------------------|-------------|----------------|----------------|
| 1100.00 | | | CASH / E | SOND DEBT | SERVICE | | | | \$1,524,624.75 |
| 159 | Α | 558 | 06/30/18 | | Bond & Int paymer | Bond & Interest Payment | - | 1,220,635.00 | 303,989.75 |
| 158 | Α | 557 | 06/30/18 | | Bond Agent Fee | Bond agent Fee | - | 250.00 | 303,739.75 |
| 157 | R | 552 | 06/30/18 | | Cash w/County | Tax & Intestest Revenue | 17,661.38 | - | 321,401.13 |
| | | | | | | CASH / BOND DEBT SERVICE TOTALS: | \$17,661.38 | \$1,220,885.00 | \$321,401.13 |
| | | | | | | TOTAL OF LEDGER: | \$17,661.38 | \$1,220,885.00 | \$321,401.13 |

Page: 1

GL Trial Balance Worksheet For The Period of 6/1/2018 through 6/30/2018

Balances

| Account | Description | | Beginning | Debits | Credits | Ending | Adjustments |
|---------|--------------------------|---------|----------------|-------------|----------------|--------------|-------------|
| 1100,00 | Cash / Bond Debt Service | | \$1,524,624.75 | \$17,661.38 | \$1,220,885.00 | \$321,401.13 | <u> </u> |
| | | TOTALS: | \$1,524,624.75 | \$17,661.38 | \$1,220,885.00 | \$321,401.13 | |

^{*} Inactive accounts are marked and appear in grey,

Bids for Auditing Services - CAFMA, CYFD and CVFD

| Auditing Company Fiscal Year 2018 | | Fiscal Year 2019 | | Fiscal Year 2020 | Fire Organization | Tota | l Agency Cost | |
|-----------------------------------|----|------------------|-----------------|------------------|------------------------|----------------------|---------------|---------|
| Henry + Horne | \$ | 24,000.00 | \$ 24,000.00 | \$ | 24,000.00 | CAFMA | \$ | 72,000 |
| Henry + Horne | \$ | 4,000.00 | \$ 4,000.00 | \$ | 4,000.00 | CVFD | \$ | 12,000 |
| Henry + Horne | \$ | 4,000.00 | \$ 4,000.00 | \$ | 4,000.00 | CYFD | \$ | 12,000 |
| | | | | Т | otal 3 year auditing o | ost for all Agencies | \$ | 96,000 |
| ATLAS CPAs | \$ | 24,000 | \$ 25,000 | \$ | 26,000 | CAFMA | \$ | 75,000 |
| ATLAS CPAs | \$ | 4,000 | \$ 4,200 | \$ | 4,500 | CVFD | \$ | 12,700 |
| ATLAS CPAs | \$ | 5,500 | \$ 5,700 | \$ | 6,000 | CYFD | \$ | 17,200 |
| | | | | Т | otal 3 year auditing o | ost for all Agencies | \$ | 104,900 |
| Hinton Burdick | \$ | 22,200 | \$ 22,866 | \$ | 23,552 | CAFMA | \$ | 68,618 |
| Hinton Burdick | \$ | 6,900 | \$ 7,107 | \$ | 7,320 | CVFD | \$ | 21,327 |
| Hinton Burdick | \$ | 6,900 | \$ 7,107 | \$ | 7,320 | CYFD | \$ | 21,327 |
| | | | | Т | otal 3 year auditing o | ost for all Agencies | \$ | 111,272 |