AGENDA

Central Arizona Fire and Medical Authority
Chino Valley Fire District Board of Directors
CV Regular Meeting
Monday, July 23, 2018, 4:00 pm - 4:30 pm
Central Arizona Fire and Medical Authority Administration
8603 E. Eastridge Drive, Prescott Valley, Arizona

NOTICE OF MEETING

Pursuant to A.R.S. § 38-431.02, notice is hereby given to the members of the Chino Valley Fire District Board of Directors and the general public that the **Chino Valley Fire District** will hold a meeting open to the public on **Monday, July 23, 2018 at 4:00 p.m.** The meeting will be held at the **Central Arizona Fire and Medical Authority, Administration, 8603 E. Eastridge Drive, Prescott Valley, Arizona.** The Board may vote to go into Executive Session on any agenda item, pursuant to A.R.S. §38-431.03(A)(3) for discussion and consultation for legal advice with the District's Attorney on matters as set forth in the agenda item. The following topics and any variables thereto, will be subject to Board consideration, discussion, approval, or other action. All items are set for possible action.

- 1. CALL TO ORDER / ROLL CALL OF BOARD MEMBERS
- 2. PLEDGE OF ALLEGIANCE
- 3. CALL TO THE PUBLIC

A.R.S. §38-431.01(H) states: A public body may make an open call to the public during a public meeting, subject to reasonable time, place and manner restrictions, to allow individuals to address the public body on any issue within the jurisdiction of the public body. At the conclusion of an open call to the public, individual members of the public body may respond to criticism made by those who have addressed the public body, may ask staff to review a matter or may ask that a matter be put on a future agenda. However, members of the public body shall not discuss or take legal action on matters raised during an open call to the public unless the matters are properly noticed for discussion and legal action.

In accordance with A.R.S. §38-431.01(H) and as a matter of policy, the Chino Valley Fire District Board has decided to allow public comments as time permits. Therefore, those wishing to address the Board regarding an issue within the jurisdiction of this public body may do so in an orderly manner that includes completing a Call to the Public Form and submitting it to staff for the record. If a written statement is being read, please provide a copy to ensure it is entered into the record accurately. Individuals will be limited to speak for three (3) minutes and Call to the Public shall not exceed 30 minutes per meeting.

4. CONSENT AGENDA

All matters listed under consent agenda are considered to be routine by the Chino Valley Fire District Board and will be enacted by one motion. There will be no separate discussion on these items. Any item may be removed by a Board member and will be considered separately for motion, discussion and action.

- A. Approve Regular Session Minutes June 25, 2018
- B. Approve Executive Session Minutes June 25, 2018
- C. Approve Central Yavapai, Chino Valley, and Central Arizona Fire and Medical Joint Budget Meeting Minutes - June 25, 2018
- D. Approve General Fund and Capital Reserve Financial Statements
- E. Approve Bond Debt Service Financials
- F. Approve Bond Fund 2007 Financials
- G. Transfer June Revenues from Chino Valley Fire District to Central Arizona Fire and Medical Authority in the Amount of \$90,835.78
- 5. VOTE TO GO INTO EXECUTIVE SESSION

A. Legal Advice Pursuant to §38-431.03(A)(1) and §38-431-03(A)(3) Regarding Addendum to Agreement between Kendhammer & Partners, LLP and Chino Valley Fire District for Indemnity Costs

6. OLD BUSINESS

A. Motion, Discussion, and Action Regarding Proposed Amendment to Agreement between Kendhammer & Partners, LLP and CVFD for Indemnity Costs

7. NEW BUSINESS

- A. Motion, Discussion, and Action Regarding Review and Selection of Audit Services for Fiscal Years 2018-2020
- B. Motion, Discussion, and Action Regarding Annexation and Resolution 2018-04, Sundt, 1650 E. Prescott Ranch Road, Parcel 305-01-005S

8. ADJOURNMENT

Disabled persons needing reasonable accommodations should call 928-772-7711 prior to the scheduled meeting.

MINUTES

Central Arizona Fire and Medical Authority
Chino Valley Fire District Board of Directors
CV Regular Meeting
Monday, June 25, 2018, 4:00 pm - 4:30 pm
Chino Valley Town Hall, 202 N. State Route 89, Chino Valley

In Attendance

Dave Dobbs; Dave Tharp; Julie Pettit; Laura Mowrer; Nicolas Cornelius; Rick Mayday; Scott A Freitag; Susanne Dixson; Todd League

Not In Attendance

Cyndy Dicus

NOTICE OF MEETING

Pursuant to A.R.S. § 38-431.02, notice is hereby given to the members of the Chino Valley Fire District Board of Directors and the general public that the **Chino Valley Fire District** will hold a meeting open to the public on **Monday, June 25, 2018 at 4:00 p.m.** The meeting will be held at the **Chino Valley Town Hall, 202 N. State Route 89, Chino Valley, Arizona.** The Board may vote to go into Executive Session on any agenda item, pursuant to A.R.S. §38-431.03(A)(3) for discussion and consultation for legal advice with the District's Attorney on matters as set forth in the agenda item. The following topics and any variables thereto, will be subject to Board consideration, discussion, approval, or other action. All items are set for possible action.

1. CALL TO ORDER / ROLL CALL OF BOARD MEMBERS

Clerk Dobbs called the Chino Valley Fire District Board meeting to order on June 25, 2018 at 4:02 p.m.

2. PLEDGE OF ALLEGIANCE

Clerk Dobbs led the Pledge of Allegiance.

3. CALL TO THE PUBLIC

A.R.S. §38-431.01(H) states: A public body may make an open call to the public during a public meeting, subject to reasonable time, place and manner restrictions, to allow individuals to address the public body on any issue within the jurisdiction of the public body. At the conclusion of an open call to the public, individual members of the public body may respond to criticism made by those who have addressed the public body, may ask staff to review a matter or may ask that a matter be put on a future agenda. However, members of the public body shall not discuss or take legal action on matters raised during an open call to the public unless the matters are properly noticed for discussion and legal action.

In accordance with A.R.S. §38-431.01(H) and as a matter of policy, the Chino Valley Fire District Board has decided to allow public comments as time permits. Therefore, those wishing to address the Board regarding an issue within the jurisdiction of this public body may do so in an orderly manner that includes completing a Call to the Public Form and submitting it to staff for the record. If a written statement is being read, please provide a copy to ensure it is entered into the record accurately. Individuals will be limited to speak for three (3) minutes and Call to the Public shall not exceed 30 minutes per meeting.

Clerk Dobbs opened the meeting for public comments.

There were no comments.

4. CONSENT AGENDA

All matters listed under consent agenda are considered to be routine by the Chino Valley Fire District Board and will be enacted by one motion. There will be no separate discussion on these items. Any item may be removed by a Board member and will be considered separately for motion, discussion and action.

- A. Approve Regular Session Minutes May 24, 2018
- B. Approve General Fund and Capital Reserve Financial Statements
- C. Approve Bond Debt Service Financials
- D. Approve Bond Fund 2007 Financials
- E. Transfer May Revenues from Chino Valley Fire District to Central Arizona Fire and Medical Authority in the Amount of \$262,962.37

Motion to approve consent agenda as read.

Move: Julie Pettit Second: Todd League Status: Passed

Yes: Dave Dobbs, Julie Pettit, Todd League, Rick Mayday

5. VOTE TO GO INTO EXECUTIVE SESSION

A. Legal Advice Pursuant to §38-431.03(A)(1) and §38-431.03(A)(3) Regarding Proposed Amendment to Agreement between Kendhammer & Partners, LLP and CYFD to Allow Reimbursement for Legal Fees and Costs Related to Responses to Administrative and/or Legal Action Against Nicolas Cornelius and Arising from Actions of Board Members

Motion to adjourn into Executive Session at 4:05 p.m.

Move: Julie Pettit Second: Dave Dobbs Status: Passed

Yes: Dave Dobbs, Julie Pettit, Todd League, Rick Mayday

6. NEW BUSINESS

Clerk Dobbs reconvened into Public Session at 4:17 p.m.

A. Discussion Regarding Proposed Amendment to Agreement between Kendhammer & Partners, LLP and CYFD to Allow Reimbursement for Legal Fees and Costs Related to Responses to Administrative and/or Legal Action against Nicolas Cornelius and Arising from Actions of Board Members

Clerk Dobbs stated that the Board had been advised; no further correspondence needed.

B. Motion, Discussion, and Action Regarding Approval of Fiscal Year 2019 Bond Tax Rate of \$0.3813

Chief Freitag explained that last year's bond tax rate was included on the agenda. This year's bond tax rate to be approved is \$0.3486 which is \$0.0327 less.

Motion to approve Fiscal Year 2019 Bond Tax Rate of \$0.3486

Move: Todd League Second: Rick Mayday Status: Passed

Yes: Dave Dobbs, Julie Pettit, Todd League, Rick Mayday

C. Motion, Discussion, and Action Regarding Annexation and Resolution 2018-03, Deleonardis, 1550 E. Prescott Ranch Road, Parcels 305-01-020E, 305-01-020G, and 305-01-020H

Chief Freitag confirmed with Chief Polacek did not have any concerns with this annexation.

Motion to approve annexation and Resolution 2018-03 for Deleonardis 1550 E. Prescott Ranch Road, Parcels 305-01-020E, 305-01-020G, and 305-01-020H.

Move: Julie Pettit Second: Todd League Status: Passed

Yes: Dave Dobbs, Julie Pettit, Todd League, Rick Mayday

D. Motion, Discussion, and Action Regarding Approval of Election Services IGA with Yavapai County

Chief Tharp explained that we received this Election Services agreement subsequent to the Yavapai County Attorney's office requesting approval of their conflict of interest waiver so they may represent all fire agencies with election services. Legal counsel has reviewed this document. This agreement allows the District to be part of the general election process; otherwise, we would have to hold our own election and that would be cost prohibited.

Motion to approve Election Services IGA with Yavapai County.

Attorney Cornelius advised that this is the same agreement that was sent to Central Yavapai Fire District and all other fire agencies.

Move: Julie Pettit Second: Rick Mayday Status: Passed

Yes: Dave Dobbs, Julie Pettit, Todd League, Rick Mayday

7. ADJOURNMENT

Motion to adjourn meeting at 4:22 p.m.

Move: Todd League Second: Rick Mayday Status: Passed Yes: Dave Dobbs, Todd League, Rick Mayday, Julie Pettit

Clerk / Date	$\overline{}$		

MINUTES

Central Arizona Fire and Medical Authority
Central Yavapai / Chino Valley / Central Arizona Fire and Medical
Joint Budget Meeting
Monday, June 25, 2018, 4:30 pm - 5:00 pm
Chino Valley Town Hall, 202 N. State Route 89, Chino Valley

In Attendance

Cyndy Dicus; Darlene Packard; Dave Dobbs; Dave Tharp; Jeff Wasowicz; Julie Pettit; Laura Mowrer; Matt Zurcher; Nicolas Cornelius; Rick Mayday; Scott A Freitag; Susanne Dixson; Todd League; Tom Steele; ViciLee Jacobs

NOTICE OF MEETING

Pursuant to A.R.S. § 38-431.02, notice is hereby given to the members of the Chino Valley and Central Yavapai Fire Districts and Central Arizona Fire and Medical Authority Board of Directors and the general public that the Chino Valley Fire District, Central Yavapai Fire District, and Central Arizona Fire and Medical Authority will hold a special meeting open to the public on Monday, June 25, 2018 at 4:30 p.m. The meeting will be held at Chino Valley Town Hall, 202 N. State Route 98, Chino Valley, Arizona. The Board may vote to go into Executive Session on any agenda item, pursuant to A.R.S. §38-431.03(A)(3) for discussion and consultation for legal advice with the District's Attorney on matters as set forth in the agenda item. The following topics and any variables thereto, will be subject to Board consideration, discussion, approval, or other action. All items are set for possible action.

- 1. CALL TO ORDER / ROLL CALL OF BOARD MEMBERS
 - A. Chino Valley Fire District Board of Directors

Clerk Dobbs called the Chino Valley Fire District (CVFD) Board meeting to order on June 25, 2018 at 4:30 p.m.

B. Central Yavapai Fire District Board of Directors

Chair Packard called the Central Yavapai Fire District (CYFD) Board meeting to order on June 25, 2018 at 4:30 p.m.

C. Central Arizona Fire and Medical Authority Board of Directors

Chair Pettit called the Central Arizona Fire and Medical Authority (CAFMA) Board meeting to order on June 25, 2018 at 4:30 p.m.

2. PLEDGE OF ALLEGIANCE

CAFMA Chair Pettit led the Pledge of Allegiance.

CONSENT AGENDA

A. Approve Central Yavapai / Chino Valley / Central Arizona Fire and Medical Joint Budget Meeting Minutes - May 24, 2018

Motion to approve May 24, 2018 minutes.

Move: Matt Zurcher Second: Todd League Status: Passed

Yes: Dave Dobbs, ViciLee Jacobs, Darlene Packard, Tom Steele, Julie Pettit, Jeff Wasowicz, Matt Zurcher, Todd League, Rick Mayday

4. STAFF BUDGET PRESENTATION

Chief Freitag advised the Board that there are individuals that are presenting false information to the public; therefore, he provided a Financial Comparison Illustration document to the Board,

public, and media and read the document.

Cyndy Dicus arrived at 4:48 p.m.

There was a brief exchange between Director Steel and Chief Freitag regarding what is the calculation of assigned portion of levy between the CYFD and CVFD for paying the expenses of CAFMA.

There was further discussion regarding increasing property values, how the capital reserve fund is utilized for specific large purchases, the \$3.25 tax rate limitation, the proportion of CAFMA funding, and the historical savings.

5. PUBLIC HEARINGS

Each Board Chair shall open their respective public hearings for comments. Comments will be limited 3 minutes and the total time for the public hearings shall not exceed 30 minutes.

A. Chino Valley Fire District - Fiscal Year 2018-2019 Budget

CVFD Board Chair Dicus opened the Public Hearing at 4:53 pm.

There were no public comments.

CVFD Board Chair Dicus closed the Public Hearing at 4:54 pm.

B. Central Yavapai Fire District - Fiscal Year 2018-2019 Budget

CYFD Board Chair Packard opened the Public Hearing at 4:53 p.m.

There were no comments.

CYFD Board Chair Packard closed the Public Hearing at 4:54 p.m.

C. Central Arizona Fire and Medical Authority - Fiscal Year 2018-2019 Budget

CAFMA Board Chair Pettit opened the Public Hearing at 4:53 p.m.

There were no comments.

CAFMA Board Chair Pettit closed the Public Hearing at 4:54 pm.

6. NEW BUSINESS

A. Motion, Discussion, and Action Regarding Approval of Chino Valley Fire District Resolution 2018-02 and Fiscal Year 2018-2019 Final Budget

Motion to approve Chino Valley Fire District Resolution 2018-02 and Fiscal Year 2018-2019 Final Budget

Chief Tharp provided the 5-Year Revenue & Expense Projections for Chino Valley Fire District, Central Yavapai Fire District, and Central Arizona Fire and Medical Authority to all Board members and to the public. He explained that estimates were developed utilizing information provided by the Yavapai County Assessor's Office, County Treasurer, and real estate projections. He gave an overview of the projections explaining that the overall budget for Fiscal Year 2016-2017 budget went down about 2% and then 3% more in 2017-2018; it dramatically increased this year by 10%. He explained that staff has maintained 3% increase in operating expenses as the Board had requested; however, that is difficult to maintain with an organization of this size with wages, benefits, fuel, etc. A lot of the increase is due to capital expenditures. The CVFD tax rate is forecast to remain at \$3.25 for the next 5 years; CYFD members may see a leveling and then a decrease in their tax rate. He explained that we are trying to control what is within our power and are working with State Legislature. We know we will receive another employer increase next year with PSPRS. Chief Tharp stated that staff is dedicated to live within our means and asked the Board to hold staff accountable.

Director Jacobs voiced concerns to Chief Tharp about the expenses not being reduced enough to provide additional employee benefits and asked for confirmation that the projected

increases in levy to CYFD was about a million dollars per year. Chief Tharp confirmed the projections - based on PSPRS and overall expense forecasts. He also clarified if Director Jacobs wanted to increase the budget to accommodate the employee benefit increases she requested.

Director Steele voiced his utmost confidence in Chief Tharp's abilities to budget and reduce costs based on prior meetings and experiences when Chief Tharp was the Union President.

Motion to approve Chino Valley Fire District Resolution 2018-02 and Fiscal Year 2018-2019 Final Budget

Move: Julie Pettit Second: Dave Dobbs Status: Passed

Yes: Dave Dobbs, Cyndy Dicus, Julie Pettit, Todd League, Rick Mayday

B. Motion, Discussion, and Action Regarding Approval of Chino Valley Fire District Fiscal Certification for Fiscal Year Budget 2018-2019

Motion to approve Chino Valley Fire District Fiscal Certification for Fiscal Year 2018-2019 Budget.

Move: Dave Dobbs Second: Todd League Status: Passed

Yes: Dave Dobbs, Cyndy Dicus, Julie Pettit, Todd League, Rick Mayday

C. Motion, Discussion, and Action Regarding Approval of Central Yavapai Fire District Resolution 2018-05 and Fiscal Year 2018-2019 Final Budget

Motion to approve 2018-2019 Final Budget.

Director Wasowicz thanked Chief Tharp for the time he spent meeting with him to answering his questions and also thanked Chief Bliss for his work.

Director Zurcher clarified with Chief Freitag that CYFD's tax rate would be \$2.6664 if not for CAFMA and the previous projection with CAFMA was \$2.60; the current rate is \$2.5964--just slightly below.

Move: Matt Zurcher Second: Jeff Wasowicz Status: Passed

Yes: Darlene Packard, Tom Steele, Jeff Wasowicz, Matt Zurcher

No: ViciLee Jacobs

D. Motion, Discussion, and Action Regarding Approval of Central Yavapai Fire District Fiscal Certification for Fiscal Year Budget 2018-2019

Motion to approve Central Yavapai Fire District Fiscal Certification for Fiscal Year 2018-2019 Budget.

Move: Jeff Wasowicz Second: Matt Zurcher Status: Passed

Yes: ViciLee Jacobs, Darlene Packard, Tom Steele, Jeff Wasowicz, Matt Zurcher

E. Motion, Discussion, and Action Regarding Approval of Central Arizona Fire and Medical Authority Resolution 2018-01 and Fiscal Year 2018-2019 Final Budget

Motion to approve Central Arizona Fire and Medical Authority Resolution 2018-01 and Fiscal Year 2018-2019 fiscal budget

Chair Pettit expressed her appreciation of staff's work and their working relationship.

Move: Dave Dobbs Second: Matt Zurcher Status: Passed

Yes: Dave Dobbs, Darlene Packard, Julie Pettit, Jeff Wasowicz, Matt Zurcher

F. Motion, Discussion, and Action Regarding Approval of Central Arizona Fire and Medical Fiscal Certification for Fiscal Year Budget 2018-2019

Motion to approve Central Arizona Fire and Medical Authority Fiscal Certification for Fiscal Year 2018-2019 Budget.

Move: Darlene Packard Second: Matt Zurcher Status: Passed

Yes: Dave Dobbs, Darlene Packard, Julie Pettit, Jeff Wasowicz, Matt Zurcher

7. ADJOURNMENT

Motion to adjourn the meeting at 5:15 p.m.

Move: Tom Steele Second: Matt Zurcher Status: Passed

Central Arizona Fire and Medical Authority Board Clerk / Date

Wasowicz, Matt Zurcher, Todd League, Rick Mayday	ele, Cylluy Dicus, Julie Feli
Chino Valley Fire District Board Clerk / Date	
Central Yavapai Fire District Board Clerk / Date	

	Fire Board Chairperson	Date
CVFD Bond Fund, 2007		
CVFD Bond Debt Service		
CVFD General Fund		
Graphs, and Cash Flow Projections in c	compliance with ARS §48-805, 807:	

Fire Board Clerk

Date

The Chino Valley Fire District Board of Directors have reviewed and approved the following monthly financial documents to include Income Statements, Balance Sheets, and Bank Reconciliations with supporting documents, Revenue and Expenditure

CHINO VALLEY FIRE DISTRICT CHECK RECONCILIATION JUNE, 2018

Reconciliation:		Bank Statement Balance:	55)
Beginning Balance:	\$ 382,761.57	Balance Per Bank:	\$ 212,663.30
Deposits:	\$ 90,835.78	Outstanding Checks:	\$ (192.50)
Transfer Out - Fire Authority:	\$ (262,962.37)	Outstanding Deposits:	\$ -
ADOT & Fish and Game In Lieu:	\$ -	A/P Adjustments:	\$ (2,028.32)
Disbursements:	\$ (192.50)	Reversing Entry:	\$ -
Transfer In-CAFMA	\$ -		
Payroll adj			
Ending Balance:	\$ 210,442.48	Ending Balance:	\$ 210,442.48
Difference Between Balances:	\$ -	G/L Ending Balance:	\$ 210,442.48
			\$ 210,442.48
Deposits Per Bank Statement:		Bank Reconciliation Register:	
Real Estate Taxes:	\$ 75,260.84	Checks From Accounts Payable:	\$ 192.50
Personal Property Taxes:	\$ 9.259.17	Checks From Payroll:	\$ _

Deposits Per Bank Statement:		Bank Reconciliation Register:	
Real Estate Taxes:	\$ 75,260.84	Checks From Accounts Payable:	\$ 192.50
Personal Property Taxes:	\$ 9,259.17	Checks From Payroli:	\$ -
Fire District Assistance Tax:	\$ 5,094.35		
Fire District Deposit:	\$ •	Total Checks:	\$ 192.50
Transfer Out-Fire Authority:	\$ 262,962.37		
ADOT & Fish and Game In Lieu:	\$ -		
NSF Check Returned:	\$ -	Deposits From Accounts Receivable:	\$ -
Adjustments (Warrants Issued):	\$ -	Journal Entries From General Ledger:	\$ 353,798.15
Interest Income:	\$ 1,221.42	NSF Checks Returned:	\$ -
		Transfer In-CAFMA	\$ -
Ending Balance:	\$ 353,798.15	Ending Balance:	\$ 353,798.15

Reconciliation Approved By:

Scott Freitag, Fire Chief

2116/18

Reconciliation Reviewed By:

0136

7/16/18

David Tharp, Assistant Chief of Administration

Reconciliation Prepared By:

Debbie Spingola, Finance Mandgei

7-1618

Chino Valley Fire District General Fund Tax Collection Information

Month Collected Collected Collected July \$32,572 \$10,160 \$24,93 % 0.936% 0.286% 0.672 % To Date 0.9357% 0.2864% 0.672 August \$26,909 \$18,803 \$10,62 % 0.773% 0.530% 0.286 % To Date 1.7087% 0.8164% 0.9590 % To Date 1.7087% 0.8164% 0.9590 September \$296,716 \$182,315 \$178,14 % 8.524% \$1,339% 4.804 % To Date 10.2324% 5.9553% 5.7632 % To Date 45.7962% 29.4779% 46.3060 % To Date 45.7962% 29.4779% 46.3060 % To Date 45.7962% 29.4779% 46.3060 % To Date 54.1218% 53.9055% 54.1341 December \$220,662 \$227,672 \$223,66 % To Date 60.4607% 60.329% 60.1659 %				
Month Collected Collected Collected July \$32,572 \$10,160 \$24,93 % 0.936% 0.286% 0.672 % To Date 0.9357% 0.2864% 0.672 % To Date 1.7087% 0.8164% 0.9590 % To Date 1.2324% 5.9553% 5.7632 % To Date 10.2324% 5.9553% 5.7632 % To Date 45.7962% 29.4779% 46.3060 November \$289,817 \$866,615 \$290,20 % To Date 45.7962% 29.4779% 46.3060 % To Date 54.1218% 53.9055% 54.1341 December \$220,662 \$227,672 \$223,66 % To Date 60.4607% 60.3229% 60.1659		FY 15-16	FY 16-17	FY 17-18
July \$32,572 \$10,160 \$24,93 % 0.936% 0.286% 0.672 % To Date 0.9357% 0.2864% 0.672 August \$26,909 \$18,803 \$10,62 % 0.773% 0.530% 0.286 % To Date 1.7087% 0.8164% 0.9590 September \$296,716 \$182,315 \$178,14 % 8.524% \$139% 4.804 % To Date 10.2324% 5.9553% 5.7632 October \$1,237,993 \$834,512 \$1,503,32 % To Date 45.7962% 29.4779% 46.3060 November \$289,817 \$866,615 \$290,21 % To Date 54.1218% 53.9055% 54.1341 December \$220,662 \$227,672 \$223,66 % To Date 60.4607% 60.3229% 60.1659 % To Date 60.4607% 60.3229% 60.1659 % To Date 62.6653% 62.8330% 64.2997 <t< td=""><td>Total Levy</td><td>\$3,481,052</td><td>\$3,547,699</td><td>\$3,707,996</td></t<>	Total Levy	\$3,481,052	\$3,547,699	\$3,707,996
% 0.936% 0.2864% 0.672 % To Date 0.9357% 0.2864% 0.672 August \$26,909 \$18,803 \$10,62 % 0.773% 0.530% 0.286 % 0.773% 0.8164% 0.9590 % To Date 1.7087% 0.8164% 0.9590 September \$296,716 \$182,315 \$178,14 % 8.524% \$139% 4.804 % To Date 10.2324% 5.9553% 5.7632 % To Date 10.2324% 5.9553% 5.7632 % To Date 45.7962% 29.4779% 46.3060 % To Date 45.7962% 29.4779% 46.3060 % To Date 45.7962% 29.4779% 46.3060 % To Date 54.1218% 53.9055% 54.1341 % To Date 54.1218% 53.9055% 54.1341 December \$220,662 \$227,672 \$223,66 % To Date 60.4607% 60.3229% 60.1659 % To	Month	Collected	Collected	Collected
% To Date 0.9357% 0.2864% 0.6725 August \$26,909 \$18,803 \$10,625 % 0.773% 0.530% 0.286 % To Date 1.7087% 0.8164% 0.9590 September \$296,716 \$182,315 \$178,14 % 8.524% \$1.39% 4.804 % To Date 10.2324% 5.9553% 5.7632 % To Date \$1,237,993 \$834,512 \$1,503,32 % To Date 45.7962% 29.4779% 46.3060 % To Date 45.7962% 29.4779% 46.3060 November \$289,817 \$866,615 \$290,24 % To Date \$4.1218% 53.9055% \$4.1341 December \$220,662 \$227,672 \$223,66 % To Date 60.4607% 60.3229% 60.1659 % To Date 60.4607% 60.3229% 60.1659 % To Date 62.6653% 62.8330% 64.2997 February \$87,184 \$94,094 \$95,26 </td <td>July</td> <td>\$32,572</td> <td>\$10,160</td> <td>\$24,936</td>	July	\$32,572	\$10,160	\$24,936
August \$26,909 \$18,803 \$10,62 % 0.773% 0.530% 0.286 % To Date 1.7087% 0.8164% 0.9590 September \$296,716 \$182,315 \$178,14 % 8.524% 5.139% 4.804 % To Date 10.2324% 5.9553% 5.7632 % To Date 10.2324% 5.9553% 5.7632 % 35.564% 23.523% 40.543 % To Date 45.7962% 29.4779% 46.3060 November \$289,817 \$866,615 \$229,22 % To Date 54.1218% 53.9055% 54.1341 December \$220,662 \$227,672 \$223,66 % To Date 60.4607% 60.3229% 60.1659 % To Date 60.4607% 60.3229% 60.1659 % To Date 62.6653% 62.8330% 64.2997 % To Date 62.6653% 62.8330% 64.2997 % To Date 65.1698% 65.4852% 66.8688 <tr< td=""><td>%</td><td>0.936%</td><td>0.286%</td><td>0.672%</td></tr<>	%	0.936%	0.286%	0.672%
% 0.773% 0.530% 0.288 % To Date 1.7087% 0.8164% 0.9590 September \$296,716 \$182,315 \$178,14 % 8.524% \$1.33% 4.804 % To Date 10.2324% 5.9553% 5.7632 October \$1,237,993 \$834,512 \$1,503,32 % 35.564% 23.523% 40.543 % To Date 45.7962% 29.4779% 46.3060 November \$289,817 \$866,615 \$290,21 % 8.326% 24.428% 7.828 % To Date 54.1218% 53.9055% 54.1341 December \$220,662 \$227,672 \$223,66 % To Date 60.4607% 60.3229% 60.1659 % To Date 60.4607% 60.3229% 60.1659 % To Date 62.6653% 62.8330% 64.2997 % To Date 62.6653% 62.8330% 64.2997 % To Date 65.1698% 65.4852% 66.868	% To Date	0.9357%	0.2854%	0.6725%
% To Date 1.7087% 0.8164% 0.9590 September \$296,716 \$182,315 \$178,14 % 8.524% \$1.39% 4.804 % To Date 10.2324% 5.9553% 5.7632 October \$1,237,993 \$834,512 \$1,503,32 % 35.564% 23.523% 40.543 % To Date 45.7962% 29.4779% 46.3060 November \$289,817 \$866,615 \$290,21 % 8.326% 24.428% 7.828 % To Date 54.1218% 53.9055% 54.1341 December \$220,662 \$227,672 \$223,66 % To Date 60.4607% 60.3229% 60.1659 % To Date 60.4607% 60.3229% 60.1659 % To Date 62.6653% 62.8330% 64.2997 % To Date 62.6653% 62.8330% 64.2997 % To Date 65.1698% 65.4852% 66.868 March \$124,511 \$141,015 \$127,29	August	\$26,909	\$18,803	\$10,622
September \$296,716 \$182,315 \$178,14 % 8.524% 5.139% 4.804 % To Date 10.2324% 5.9553% 5.7632 October \$1,237,993 \$834,512 \$1,503,32 % 35.564% 23.523% 40.543 % To Date 45.7962% 29.4779% 46.3060 November \$289,817 \$866,615 \$290,21 % 8.326% 24.428% 7.828 % To Date 54.1218% 53.9055% 54.1343 December \$220,662 \$227,672 \$223,66 % To Date 60.4607% 60.3229% 60.1659 % To Date 60.4607% 60.3229% 60.1659 % To Date 62.6653% 62.8330% 64.2997 % To Date 62.6653% 62.8330% 64.2997 % To Date 65.1698% 65.4852% 66.868 March \$124,511 \$141,015 \$127,29 % To Date 68.7467% 69.4600% 70.3018 <td>%</td> <td>0.773%</td> <td>0.530%</td> <td>0.286%</td>	%	0.773%	0.530%	0.286%
% 8.524% 5.139% 4.804 % To Date 10.2324% 5.9553% 5.7632 October \$1,237,993 \$834,512 \$1,503,32 % 35.564% 23.523% 40.543 % To Date 45.7962% 29.4779% 46.3060 November \$289,817 \$866,615 \$290,21 % 8.326% 24.428% 7.828 % To Date 54.1218% 53.9055% 54.1341 December \$220,662 \$227,672 \$223,66 % 6.3389% 6.4175% 6.0319 % To Date 60.4607% 60.3229% 60.1659 January \$76,744 \$89,048 \$153,27 % To Date 62.6653% 62.8330% 64.2997 February \$87,184 \$94,094 \$95,26 % To Date 65.1698% 65.4852% 66.868 March \$124,511 \$141,015 \$127,29 % 3.5768% 3.9748% 3.4331 % To Date 68.7467% 69.4600% 70.3018 % To Date 94.9134% </td <td>% To Date</td> <td>1.7087%</td> <td>0.8164%</td> <td>0.9590%</td>	% To Date	1.7087%	0.8164%	0.9590%
% To Date 10.2324% 5.9553% 5.7632 October \$1,237,993 \$834,512 \$1,503,32 % 35.564% 23.523% 40.543 % To Date 45.7962% 29.4779% 46.3060 November \$289,817 \$866,615 \$290,21 % 8.326% 24.428% 7.828 % To Date 54.1218% 53.9055% 54.1341 December \$220,662 \$227,672 \$223,66 % 6.3389% 6.4175% 6.0319 % To Date 60.4607% 60.3229% 60.1659 % To Date 60.4607% 60.3229% 60.1659 % To Date 62.6653% 62.8330% 64.2997 February \$87,184 \$94,094 \$95,26 % To Date 65.1698% 65.4852% 66.868 March \$124,511 \$141,015 \$127,29 % To Date 68.7467% 69.4600% 70.3018 % To Date 68.7467% 69.4600% 70.3018	September	\$296,716	\$182,315	\$178,141
October \$1,237,993 \$834,512 \$1,503,32 % 35.564% 23.523% 40.543 % To Date 45.7962% 29.4779% 46.3060 November \$289,817 \$866,615 \$290,21 % 8.326% 24.428% 7.828 % To Date 54.1218% 53.9055% 54.1341 December \$220,662 \$227,672 \$223,66 % 6.3389% 6.4175% 6.0319 % To Date 60.4607% 60.3229% 60.1659 % To Date 60.4607% 60.3229% 60.1659 % To Date 62.6653% 62.8330% 64.2997 February \$87,184 \$94,094 \$95,26 % To Date 65.1698% 65.4852% 66.868 March \$124,511 \$141,015 \$127,29 % 3.5768% 3.9748% 3.4331 % To Date 68.7467% 69.4600% 70.3018 % To Date 94.9134% 92.6259% 91.7228 May<	%	8.524%	5.139%	4.804%
% 35.564% 23.523% 40.543 % To Date 45.7962% 29.4779% 46.3060 November \$289,817 \$866,615 \$290,20 % 8.326% 24.428% 7.828 % To Date 54.1218% 53.9055% 54.1341 December \$220,662 \$227,672 \$223,66 % 6.3389% 6.4175% 6.0319 % To Date 60.4607% 60.3229% 60.1659 January \$76,744 \$89,048 \$153,27 % 2.2046% 2.5100% 4.1337 % To Date 62.6653% 62.8330% 64.2997 February \$87,184 \$94,094 \$95,26 % To Date 65.1698% 65.4852% 66.8688 March \$124,511 \$141,015 \$127,29 % To Date 68.7467% 69.4600% 70.3018 April \$910,876 \$821,855 \$794,28 % To Date 94.9134% 92.6259% 91.7228 May \$125,156 \$195,151 \$238,70 % To Date	% To Date	10.2324%	5.9553%	5.7632%
% To Date 45.7962% 29.4779% 46.3060 November \$289,817 \$866,615 \$290,21 % 8.326% 24.428% 7.828 % To Date 54.1218% 53.9055% 54.1341 December \$220,662 \$227,672 \$223,66 % 6.3389% 6.4175% 6.0319 % To Date 60.4607% 60.3229% 60.1659 January \$76,744 \$89,048 \$153,27 % 2.2046% 2.5100% 4.1337 % To Date 62.6653% 62.8330% 64.2997 February \$87,184 \$94,094 \$95,26 % To Date 65.1698% 65.4852% 66.8688 March \$124,511 \$141,015 \$127,29 % To Date 68.7467% 69.4600% 70.3018 April \$910,876 \$821,855 \$794,28 % To Date 94.9134% 92.6259% 91.7228 May \$125,156 \$195,151 \$238,70	October	\$1,237,993	\$834,512	\$1,503,325
November \$289,817 \$866,615 \$290,21 % 8.326% 24.428% 7.828 % To Date 54.1218% 53.9055% 54.1341 December \$220,662 \$227,672 \$223,66 % 6.3389% 6.4175% 6.0319 % To Date 60.4607% 60.3229% 60.1659 % To Date 60.4607% 60.3229% 60.1659 % To Date 62.6653% 62.8330% 64.2997 % To Date 62.6653% 62.8330% 64.2997 February \$87,184 \$94,094 \$95,26 % To Date 65.1698% 65.4852% 66.8688 March \$124,511 \$141,015 \$127,29 % To Date 68.7467% 69.4600% 70.3018 April \$910,876 \$821,855 \$794,28 % To Date 94.9134% 92.6259% 91.7228 May \$125,156 \$195,151 \$238,70 % To Date 98.5087% 98.1267% 98.1602 <td>%</td> <td>35.564%</td> <td>23.523%</td> <td>40.543%</td>	%	35.564%	23.523%	40.543%
% 8.326% 24.428% 7.828 % To Date 54.1218% 53.9055% 54.1341 December \$220,662 \$227,672 \$223,66 % 6.3389% 6.4175% 6.0319 % To Date 60.4607% 60.3229% 60.1659 January \$76,744 \$89,048 \$153,27 % 2.2046% 2.5100% 4.1337 % To Date 62.6553% 62.8330% 64.2997 February \$87,184 \$94,094 \$95,26 % 2.5045% 2.6523% 2.5691 % To Date 65.1698% 65.4852% 66.8688 March \$124,511 \$141,015 \$127,29 % To Date 68.7467% 69.4600% 70.3018 April \$910,876 \$821,855 \$794,28 % 26.1667% 23.1659% 21.4210 % To Date 94.9134% 92.6259% 91.7228 May \$125,156 \$195,151 \$238,70 % 3.5954% 5.5008% 6.4374 % To Date 98.5087% 98.1267%	% To Date	45.7962%	29.4779%	46.3060%
% To Date 54.1218% 53.9055% 54.1341 December \$220,662 \$227,672 \$223,662 % 6.3389% 6.4175% 6.0319 % To Date 60.4607% 60.3229% 60.1659 January \$76,744 \$89,048 \$153,27 % 2.2046% 2.5100% 4.1337 % To Date 62.6653% 62.8330% 64.2997 February \$87,184 \$94,094 \$95,26 % 2.5045% 2.6523% 2.5691 % To Date 65.1698% 65.4852% 66.8688 March \$124,511 \$141,015 \$127,29 % 3.5768% 3.9748% 3.4331 % To Date 68.7467% 69.4600% 70.3018 April \$910,876 \$821,855 \$794,28 % 26.1667% 23.1659% 21.4210 % To Date 94.9134% 92.6259% 91.7228 May \$125,156 \$195,151 \$238,72 % To Date 98.5087%	November	\$289,817	\$866,615	\$290,266
December \$220,662 \$227,672 \$223,662 % 6.3389% 6.4175% 6.0319 % To Date 60.4607% 60.3229% 60.1659 January \$76,744 \$89,048 \$153,27 % 2.2046% 2.5100% 4.1337 % To Date 62.6653% 62.8330% 64.2997 February \$87,184 \$94,094 \$95,26 % 2.5045% 2.6523% 2.5691 % To Date 65.1698% 65.4852% 66.868 March \$124,511 \$141,015 \$127,29 % 3.5768% 3.9748% 3.4331 % To Date 68.7467% 69.4600% 70.3018 April \$910,876 \$821,855 \$794,28 % 26.1667% 23.1659% 21.4210 % To Date 94.9134% 92.6259% 91.7228 May \$125,156 \$195,151 \$238,70 % To Date 98.5087% 98.1267% 98.1602 % To Date 98.5087%	%	8.326%	24.428%	7.828%
% 6.3389% 6.4175% 6.0319 % To Date 60.4607% 60.3229% 60.1659 January \$76,744 \$89,048 \$153,27 % 2.2046% 2.5100% 4.1337 % To Date 62.6653% 62.8330% 64.2997 February \$87,184 \$94,094 \$95,26 % 2.5045% 2.6523% 2.5691 % To Date 65.1698% 65.4852% 66.8688 March \$124,511 \$141,015 \$127,29 % 3.5768% 3.9748% 3.4331 % To Date 68.7467% 69.4600% 70.3018 April \$910,876 \$821,855 \$794,28 % 26.1667% 23.1659% 21.4210 % To Date 94.9134% 92.6259% 91.7228 May \$125,156 \$195,151 \$238,70 % To Date 98.5087% 98.1267% 98.1602 June \$66,848 \$66,097 \$80,52 % To Date 1.9203% 1.8631% 2.1715 % To Date 10.42	% To Date	54.1218%	53.9055%	54.1341%
% To Date 60.4607% 60.3229% 60.1659 January \$76,744 \$89,048 \$153,27 % 2.2046% 2.5100% 4.1337 % To Date 62.6653% 62.8330% 64.2997 February \$87,184 \$94,094 \$95,26 % 2.5045% 2.6523% 2.5691 % To Date 65.1698% 65.4852% 66.8688 March \$124,511 \$141,015 \$127,29 % 3.5768% 3.9748% 3.4331 % To Date 68.7467% 69.4600% 70.3018 April \$910,876 \$821,855 \$794,28 % 26.1667% 23.1659% 21.4210 % To Date 94.9134% 92.6259% 91.7228 May \$125,156 \$195,151 \$238,70 % To Date 98.5087% 98.1267% 98.1602 June \$66,848 \$66,097 \$80,52 % To Date 1.9203% 1.8631% 2.1715 % To D	December	\$220,662	\$227,672	\$223,661
January \$76,744 \$89,048 \$153,27 % 2.2046% 2.5100% 4.1337 % To Date 62.6653% 62.8330% 64.2997 February \$87,184 \$94,094 \$95,26 % 2.5045% 2.6523% 2.5691 % To Date 65.1698% 65.4852% 66.8688 March \$124,511 \$141,015 \$127,29 % 3.5768% 3.9748% 3.4331 % To Date 68.7467% 69.4600% 70.3018 April \$910,876 \$821,855 \$794,28 % 26.1667% 23.1659% 21.4210 % To Date 94.9134% 92.6259% 91.7228 May \$125,156 \$195,151 \$238,70 % 3.5954% 5.5008% 6.4374 % To Date 98.5087% 98.1267% 98.1602 June \$66,848 \$66,097 \$80,52 % 1.9203% 1.8631% 2.1715 % To Date 100.4290% 99.9898% 100.3318 TOTALS \$3,495,987 \$3,547,337 \$3,720,29	%	6.3389%	6.4175%	6.0319%
% 2.2046% 2.5100% 4.1337 % To Date 62.6653% 62.8330% 64.2997 February \$87,184 \$94,094 \$95,26 % 2.5045% 2.6523% 2.5691 % To Date 65.1698% 65.4852% 66.8688 March \$124,511 \$141,015 \$127,29 % 3.5768% 3.9748% 3.4331 % To Date 68.7467% 69.4600% 70.3018 April \$910,876 \$821,855 \$794,28 % 26.1667% 23.1659% 21.4210 % To Date 94.9134% 92.6259% 91.7228 May \$125,156 \$195,151 \$238,70 % To Date 98.5087% 98.1267% 98.1602 June \$66,848 \$66,097 \$80,52 % To Date 1.9203% 1.8631% 2.1715 % To Date 100.4290% 99.9898% 100.3318 TOTALS \$3,495,987 \$3,547,337 \$3,720,29	% To Date	60.4607%	60.3229%	60.1659%
% To Date 62.6653% 62.8330% 64.2997 February \$87,184 \$94,094 \$95,26 % 2.5045% 2.6523% 2.5691 % To Date 65.1698% 65.4852% 66.8688 March \$124,511 \$141,015 \$127,29 % 3.5768% 3.9748% 3.4331 % To Date 68.7467% 69.4600% 70.3018 April \$910,876 \$821,855 \$794,28 % 26.1667% 23.1659% 21.4210 % To Date 94.9134% 92.6259% 91.7228 May \$125,156 \$195,151 \$238,70 % To Date 98.5087% 98.1267% 98.1602 June \$66,848 \$66,097 \$80,52 % To Date 1.9203% 1.8631% 2.1715 % To Date 100.4290% 99.9898% 100.3318 TOTALS \$3,495,987 \$3,547,337 \$3,720,29	January	\$76,744	\$89,048	\$153,278
February \$87,184 \$94,094 \$95,26 % 2.5045% 2.6523% 2.5691 % To Date 65.1698% 65.4852% 66.8688 March \$124,511 \$141,015 \$127,29 % 3.5768% 3.9748% 3.4331 % To Date 68.7467% 69.4600% 70.3018 April \$910,876 \$821,855 \$794,28 % 26.1667% 23.1659% 21.4210 % To Date 94.9134% 92.6259% 91.7228 May \$125,156 \$195,151 \$238,70 % 3.5954% 5.5008% 6.4374 % To Date 98.5087% 98.1267% 98.1602 June \$66,848 \$66,097 \$80,52 % 1.9203% 1.8631% 2.1715 % To Date 100.4290% 99.9898% 100.3318 TOTALS \$3,495,987 \$3,547,337 \$3,720,29	%	2.2046%	2.5100%	4.1337%
% 2.5045% 2.6523% 2.5691 % To Date 65.1698% 65.4852% 66.8688 March \$124,511 \$141,015 \$127,29 % 3.5768% 3.9748% 3.4331 % To Date 68.7467% 69.4600% 70.3018 April \$910,876 \$821,855 \$794,28 % 26.1667% 23.1659% 21.4210 % To Date 94.9134% 92.6259% 91.7228 May \$125,156 \$195,151 \$238,70 % To Date 98.5087% 98.1267% 98.1602 June \$66,848 \$66,097 \$80,52 % To Date 1.9203% 1.8631% 2.1715 % To Date 100.4290% 99.9898% 100.3318 TOTALS \$3,495,987 \$3,547,337 \$3,720,29	% To Date	62.6653%	62.8330%	64.2997%
% To Date 65.1698% 65.4852% 66.8688 March \$124,511 \$141,015 \$127,29 % 3.5768% 3.9748% 3.4331 % To Date 68.7467% 69.4600% 70.3018 April \$910,876 \$821,855 \$794,28 % 26.1667% 23.1659% 21.4210 % To Date 94.9134% 92.6259% 91.7228 May \$125,156 \$195,151 \$238,70 % 3.5954% 5.5008% 6.4374 % To Date 98.5087% 98.1267% 98.1602 June \$66,848 \$66,097 \$80,52 % 1.9203% 1.8631% 2.1715 % To Date 100.4290% 99.9898% 100.3318 TOTALS \$3,495,987 \$3,547,337 \$3,720,29	February	\$87,184	\$94,094	\$95,262
March \$124,511 \$141,015 \$127,29 % 3.5768% 3.9748% 3.4331 % To Date 68.7467% 69.4600% 70.3018 April \$910,876 \$821,855 \$794,28 % 26.1667% 23.1659% 21.4210 % To Date 94.9134% 92.6259% 91.7228 May \$125,156 \$195,151 \$238,70 % 3.5954% 5.5008% 6.4374 % To Date 98.5087% 98.1267% 98.1602 June \$66,848 \$66,097 \$80,52 % 1.9203% 1.8631% 2.1715 % To Date 100.4290% 99.9898% 100.3318 TOTALS \$3,495,987 \$3,547,337 \$3,720,29	%	2.5045%	2.6523%	2.5691%
% 3.5768% 3.9748% 3.4331 % To Date 68.7467% 69.4600% 70.3018 April \$910,876 \$821,855 \$794,28 % 26.1667% 23.1659% 21.4210 % To Date 94.9134% 92.6259% 91.7228 May \$125,156 \$195,151 \$238,70 % 3.5954% 5.5008% 6.4374 % To Date 98.5087% 98.1267% 98.1602 June \$66,848 \$66,097 \$80,52 % 1.9203% 1.8631% 2.1715 % To Date 100.4290% 99.9898% 100.3318 TOTALS \$3,495,987 \$3,547,337 \$3,720,29	% To Date	65.1698%	65.4852%	66.8688%
% To Date 68.7467% 69.4600% 70.3018 April \$910,876 \$821,855 \$794,28 % 26.1667% 23.1659% 21.4210 % To Date 94.9134% 92.6259% 91.7228 May \$125,156 \$195,151 \$238,70 % 3.5954% 5.5008% 6.4374 % To Date 98.5087% 98.1267% 98.1602 June \$66,848 \$66,097 \$80,52 % 1.9203% 1.8631% 2.1715 % To Date 100.4290% 99.9898% 100.3318 TOTALS \$3,495,987 \$3,547,337 \$3,720,29	March	\$124,511	\$141,015	\$127,298
April \$910,876 \$821,855 \$794,28 % 26.1667% 23.1659% 21.4210 % To Date 94.9134% 92.6259% 91.7228 May \$125,156 \$195,151 \$238,70 % 3.5954% 5.5008% 6.4374 % To Date 98.5087% 98.1267% 98.1602 June \$66,848 \$66,097 \$80,52 % 1.9203% 1.8631% 2.1715 % To Date 100.4290% 99.9898% 100.3318 TOTALS \$3,495,987 \$3,547,337 \$3,720,29	%	3.5768%	3.9748%	3.4331%
% 26.1667% 23.1659% 21.4210 % To Date 94.9134% 92.6259% 91.7228 May \$125,156 \$195,151 \$238,70 % 3.5954% 5.5008% 6.4374 % To Date 98.5087% 98.1267% 98.1602 June \$66,848 \$66,097 \$80,52 % 1.9203% 1.8631% 2.1715 % To Date 100.4290% 99.9898% 100.3318 TOTALS \$3,495,987 \$3,547,337 \$3,720,29	% To Date	68.7467%	69.4600%	70.3018%
% To Date 94.9134% 92.6259% 91.7228 May \$125,156 \$195,151 \$238,70 % 3.5954% 5.5008% 6.4374 % To Date 98.5087% 98.1267% 98.1602 June \$66,848 \$66,097 \$80,52 % 1.9203% 1.8631% 2.1715 % To Date 100.4290% 99.9898% 100.3318 TOTALS \$3,495,987 \$3,547,337 \$3,720,29	April	\$910,876	\$821,855	\$794,289
May \$125,156 \$195,151 \$238,70 % 3.5954% 5.5008% 6.4374 % To Date 98.5087% 98.1267% 98.1602 June \$66,848 \$66,097 \$80,52 % 1.9203% 1.8631% 2.1715 % To Date 100.4290% 99.9898% 100.3318 TOTALS \$3,495,987 \$3,547,337 \$3,720,29	%	26.1667%	23.1659%	21.4210%
% 3.5954% 5.5008% 6.4374 % To Date 98.5087% 98.1267% 98.1602 June \$66,848 \$66,097 \$80,52 % 1.9203% 1.8631% 2.1715 % To Date 100.4290% 99.9898% 100.3318 TOTALS \$3,495,987 \$3,547,337 \$3,720,29	% To Date	94.9134%	92.6259%	91.7228%
% To Date 98.5087% 98.1267% 98.1602 June \$66,848 \$66,097 \$80,52 % 1.9203% 1.8631% 2.1715 % To Date 100.4290% 99.9898% 100.3318 TOTALS \$3,495,987 \$3,547,337 \$3,720,29	May	\$125,156	\$195,151	\$238,700
June \$66,848 \$66,097 \$80,52 * 1.9203% 1.8631% 2.1715 **To Date 100.4290% 99.9898% 100.3318 **TOTALS \$3,495,987 \$3,547,337 \$3,720,29	%	3.5954%	5.5008%	6.4374%
% 1.9203% 1.8631% 2.1715 % To Date 100.4290% 99.9898% 100.3318 TOTALS \$3,495,987 \$3,547,337 \$3,720,29	% To Date	98.5087%	98.1267%	98.1602%
% To Date 100.4290% 99.9898% 100.3318 TOTALS \$3,495,987 \$3,547,337 \$3,720,29	June	\$66,848	\$66,097	\$80,520
TOTALS \$3,495,987 \$3,547,337 \$3,720,29	%	1.9203%	1.8631%	2.1715%
	% To Date	100.4290%	99.9898%	100.3318%
	TOTALS	\$3,495,987	\$3,547,337	\$3,720,297
Delinquency -0.4290% 0.0102% -0.3318	Delinquency	-0.4290%	0.0102%	-0.3318%

Chino Valley Fire District FDAT Collection Information

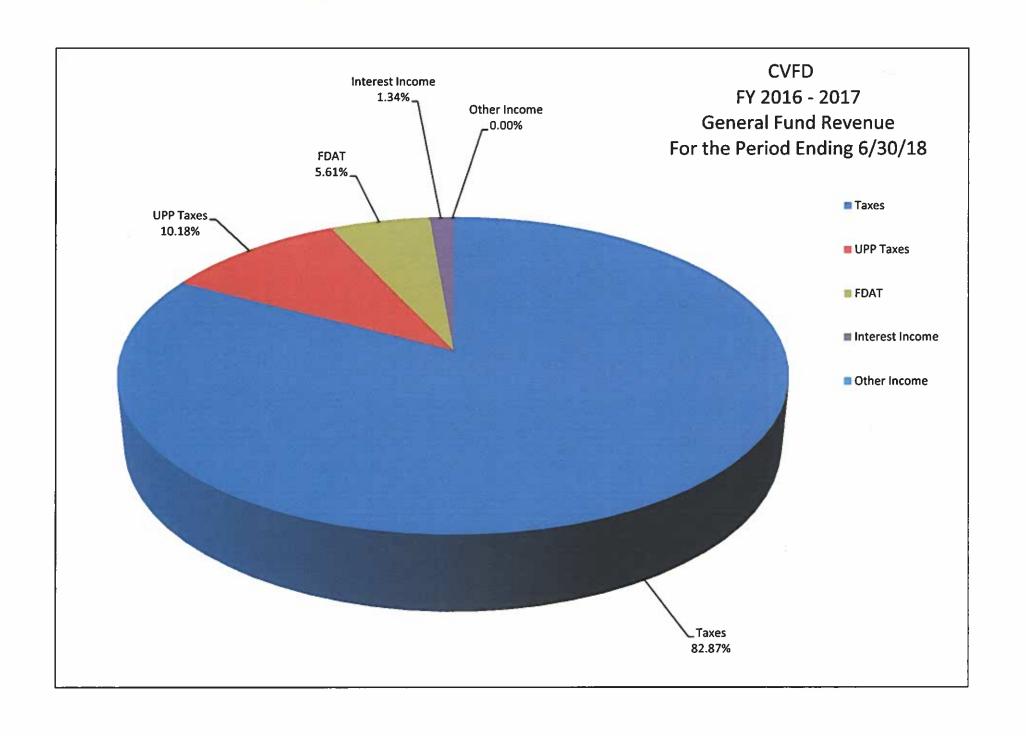
			Service Constitution
	FY 15-16	FY 16-17	FY 17-18
Total Levy	\$313,900	\$313,900	\$333,290
Month	Collected	Collected	Collected
July	\$2,501	\$1,423	\$1,630
%	0.797%	0.453%	0.489%
% To Date	0.7966%	0.4533%	0.4891%
August	\$1,456	\$661	\$554
%	0.464%	0.211%	0.166%
% To Date	1.2606%	0.6638%	0.6553%
September	\$26,332	\$8,777	\$12,654
%	8.389%	2.796%	3.797%
% To Date	9.6492%	3.4600%	4.4520%
October	\$97,909	\$86,411	\$93,081
%	31.191%	27.528%	27.928%
% To Date	40.8405%	30.9881%	32.3799%
November	\$43,410	\$75,219	\$74,651
%	13.8292%	23.9628%	22.3983%
% To Date	54.6697%	54.9510%	54.7782%
December	\$20,201	\$24,923	\$21,663
%	6.4354%	7.9398%	6.4997%
% To Date	61.1052%	62.8907%	61.2779%
January	\$10,565	\$11,762	\$16,138
%	3.3658%	3.7471%	4.8420%
% To Date	64.4710%	66.6378%	66.1199%
February	\$7,946	\$8,291	\$8,056
%	2.531%	2.541%	2.417%
% To Date	67.0024%	69.2790%	68.5368%
March	\$12,018	\$12,638	\$12,174
%	3.8286%	4.0263%	3.6528%
% To Date	70.8310%	73.3052%	72.1897%
April	\$35,416	\$62,586	\$63,209
%	11.2825%	19.9382%	18.9651%
% To Date	82.1134%	93.2434%	91.1548%
May	\$51,376	\$23,662	\$23,731
%	16.3671%	7.5381%	7.1201%
% To Date	98.4805%	100.7815%	98.2749%
June	\$6,266	\$4,682	\$5,094
%	1.9962%	1.4917%	1.5285%
% To Date	100.4767%	102.2732%	99.8034%
TOTALS	\$315,396	\$321,035	\$332,635
Delinquency	-0.4767%	-2.2732%	0.1966%

100.0000% 100.0000% 100.0000%



2017 - 2018 Cash Flow by Month : June

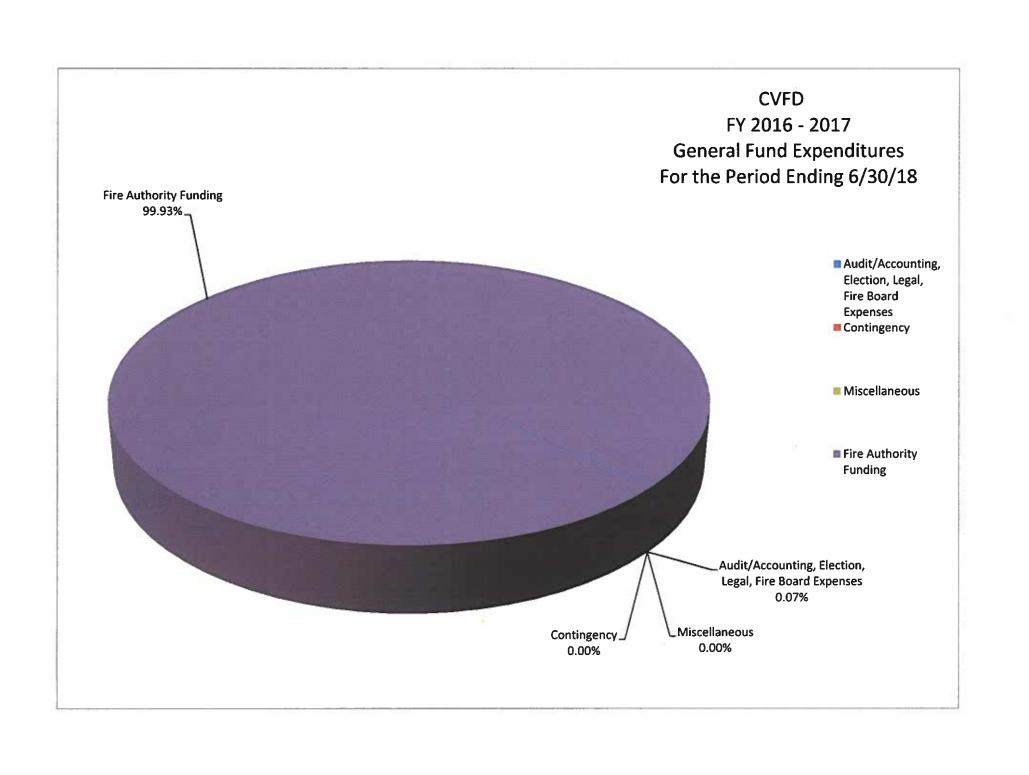
		-		- ·		Actual						
	July	Aug.	Sept.	Oct.	Nov.	Dec.	Jan.	Feb.	March	April	May	June
Revenues:			-		•	··· -						
Taxes	24,936	10,622	178,141	1,503,325	290,266	223,661	153,278	309,000	127,298	794,289	238,700	84,520
FDAT	1,630	554	12,654	93,081	74,651	21,663	16,138	27,774	12,174	63,209	23,731	5,094
Interest Income	161	91	609	63	381	1,039	813	-	214	-	532	-
Other Income	-	-	-	-	-	151	2	8,250	-	974		1,221
RevenueTotals:	26,727	11,266	191,403	1,596,468	365,298	246,513	170,229	345,024	139,687	858,472	262,962	90,836
Expenditures:	······					 -						
Audit/acct, Election, Legal, Fire Board Exp	-	792	133	4,980	380	1,496	1,500	667	165	602	4.5	193
Contingency	-	-	-	-	-	20		1,667	2	_		
Fire Authority Funding	71,290	26,727	11,246	191,403	1,596,468	365,298	246,513	344,357	103,665	139,687	858,472	262,962
Misc	-	-	-	-	•	-				*1		-
ExpenditureTotals:	71,290	27,519	11,379	196,383	1,596,848	366,794	248,013	346,690	103,830	140,289	858,472	263,155
Monthly Net Cash	(44,564)	(16,252)	180,024	1,400,086	(1,231,551)	(120,280)	(77,785)	(1,667)	35,857	718,183	(595,509)	(172,319)
Cumulative Net Cash	(44,564)	(60,816)	119,208	1,280,878	49,327	(70,954)	(148,738)	(150,405)	(114,548)	603,635	8,126	(164,193)
Cash Balance	20,000	3,748	183,771	1,583,857	352,306	232,026	154,241	152,574	188,431	906,614	311,105	138,786
Capital Reserve \$0.00	1.5.	*.*		•	*	300	3 * 0			. •	1-	



CHINO VALLEY FIRE DISTRICT

REVENUE

	Current			YTD	
	Mont	h Revenue		Budget	
Taxes	\$	75,261	\$	3,547,699	82.86
UPP Taxes	\$	9,259	\$	-	10.18
FDAT	\$	5,094	\$	313,900	5.61
Interest Income	\$ 1,221			-	1.34
Other Income	\$ -			2,000	0.00
	\$	90,836	\$	3,863,599	99.99



CHINO VALLEY FIRE DISTRICT

EXPENSES

	Cı	urrent Month Actual		YTD Budget	
Audit/Accounting, Election, Legal, Fire Board Expenses	\$	193	\$	29,000	0.07
Contingency	φ \$	-	\$ \$	20,000	- 0.07
Miscellaneous	\$	-	\$	-	-
Fire Authority Funding	\$	262,962	\$ 3,850,599		99.93
	\$	263,155	\$	3,899,599	100

7/05/18 16:10:19	Ϋ́	avapai County Treasur Monthly Statement	cer			TR046DSR C00623
16:10:19 * Account Number: 6-65540-0000 ********************************	Chino Valley Fire Dis	t GF *********	Date Range	: 6/01/2018 *******	to 6/30/2018	Page:
Begin Balance: Income: LOC Advance .: Expense: LOC Payments : Cash Balance :	(Period) 384,789.89 90,835.78 .00 262,962.3700 212,663.30	(Y-T-D) 206,343.28 4,063,505.00 .00 4,057,184.98- .00 212,663.30	LOC : Out : End :	.00 .00 212,663.30	Coll:	3,709,531.98 3,613,263.21 2,008.89- 94,259.88
Transaction Summary By Source Source Description		Beginning Balance:	: 3	84,789.89 Monthly	206,343.2 Year	
20041 2004 UPP Taxes 20061 2006 UPP Taxes 20071 2007 UPP Taxes 20081 2008 UPP Taxes 20091 2009 UPP Taxes 20092 2009 RE Taxes 20101 2010 UPP Taxes 20102 2010 RE Taxes 20111 2011 UPP Taxes 20112 2011 RE Taxes 20112 2012 RE Taxes 20121 2012 UPP Taxes 20122 2013 RE Taxes 20131 2013 UPP Taxes 20132 2013 RE Taxes 20131 2013 UPP Taxes 20132 2013 RE Taxes 20141 2014 UPP Taxes 20142 2014 RE Taxes 20151 2015 UPP Taxes 20152 2015 RE Taxes 20161 2016 UPP Taxes 20162 2016 RE Taxes 20171 2017 UPP Taxes 20172 2017 RE Taxes 20172 2017 RE Taxes 20173 ADOT & Fish and Game in 37150 RDAT Distributions 38108 Interest on Investments 38109 UPP Taxes 201032 Warrants Redeemed 91702 Transfer out	ICM	Ending Balance		12.59 .00 .00 .00 .00 .00 .10 .15.01 .00 .17.47 .00 .2,786.76 .00 .2,860.85 .00 .53.64 .00 .67.97 .00 .234.32 .00 .3,210.56 .75,260.84 .00 4,899.16 .76.90 1,144.52 .00 262,962.37-	12. 44. 275. 57. 42. 3. 47. 3. 1,135. 4. 3,050. 5. 3,031. 98. 428. 481. 1,055. 1,113. 4,141. 96,001. 80,892. 3,532,370. 151. 332,417. 1,845. 4,598. 13,225. 4,043,959. 212,468.	77 39 95 60 04 83 63 14 02 50 65 65 65 65 65 65 65 65 65 65
Real Estate To UPP TAXPS	ves \$ 75 260.84		TRai	usfer to (CAFINA \$	262,96237
FDAT Enterest	\$ 5,094.35 \$\ \ \ \ \ \ \ \ \ \ \ \ \ \ \ \ \ \ \					

\$ 90,835.78

7/05/18
16:10:19
Yavapai County Treasurer
Monthly Statement

* Account Number: 6-65540-0000 Chino Valley Fire Dist GF
Date Range: 6/01/2018 to 6/30/2018 Page: 1

TR A N S A C T I O N S	*****	*******	****	********	*****	****	*****	****	*****	*****	*****	******	*****	*******	******
TR A N S A C T I O N S Debits/Credit													Pegi	in Palance.	384 789 89
Acces	TRA	NSAC	TIC	NS					37-4-		0.20		ped.	m barance.	Debits/Credits
6/01 20172 2017 RE TAXES	Date	Source	Desci	ciption					NOCE	es	- 6				Debies, creares
									TAV	DICTRI	BUTTON			0004800	1.479.09
FOAT 37150 FOAT DISTRIBUTION COURSE		20172	2017	RE Taxes					DICT	בתוכות בתוכות	PIDE	חדפתקדכת	ASST	1000015289	105.11
6/04 20172 2017 RE Taxes		37150	FDAT	Distributions					עעע דער	מדפיים ז	PITTON	DIDINICI	1111111	0004801	1.503.51
6/04 37150 FDAT Distributions TAX DISTRIBUTION 0004802 2,501.6 6/05 20172 2017 RE Taxes TAX DISTRIBUTION 0004802 2,501.6 6/06 20171 2017 UPP Taxes TAX DISTRIBUTION 0004803 7.7 6/06 20172 2017 RE Taxes TAX DISTRIBUTION 0004803 7.7 6/06 20172 2017 RE Taxes TAX DISTRIBUTION 0004804 1.8 6/06 37150 FDAT Distributions TAX DISTRIBUTION 0004804 1.8 6/06 20172 2017 RE Taxes TAX DISTRIBUTION 0004804 1.5 6/07 20111 2011 UPP Taxes TAX DISTRIBUTION 0004804 1.5 6/07 20111 2011 UPP Taxes TAX DISTRIBUTION 0004804 1.5 6/07 20112 2012 UPP Taxes TAX DISTRIBUTION 0004804 1.5 6/07 20112 2017 UPP Taxes TAX DISTRIBUTION 0004804 1.5 6/07 20112 2017 UPP Taxes TAX DISTRIBUTION 0004804 2.5 6/08 20141 2014 UPP Taxes TAX DISTRIBUTION 0004804 2.5 6/08 20141 2014 UPP Taxes TAX DISTRIBUTION 0004804 2.5 6/08 20151 2015 UPP Taxes TAX DISTRIBUTION 0004805 1.6 6/08 20151 2015 UPP Taxes TAX DISTRIBUTION 0004805 1.6 6/08 20151 2015 UPP Taxes TAX DISTRIBUTION 0004805 1.6 6/08 20151 2016 UPP Taxes TAX DISTRIBUTION 0004805 1.6 6/08 20171 2017 UPP Taxes TAX DISTRIBUTION 0004805 1.8 6/08 20172 2017 RE Taxes TAX DISTRIBUTION 0004805 1.8 6/08 20172 2017 RE Taxes TAX DISTRIBUTION 0004805 1.8 6/10 20171 2017 UPP Taxes TAX DISTRIBUTION 0004806 1.8 6/10 20171 2017 UPP Taxes TAX DISTRIBUTION 0004805 1.8 6/11 20171 2017 UPP Taxes TAX DISTRIBUTION 0004805 1.8 6/12 20172 2017 RE Taxes TAX DISTRIBUTION 0004806 1.8 6/13 20172 2017 RE Taxes TAX DISTRIBUTION 0004807 1.6 6/14 20171 2017 UPP Taxes TAX DISTRIBUTION 0004807 1.6 6/13 20172 2017 RE Taxes TAX DISTRIBUTION 0004807 1.6 6/14 20171 2017 UPP Taxes TAX DISTRIBUTION 0004807 1.6 6/15 20171 2017 UPP Taxes TA		20172	2017	RE Taxes					DICT	TUISIKI	PIDE	חדקיים דריי	ASST	1000015292	60.87
6/05 20172 2017 RE Taxes		37150	FDAT	Distributions					TAY.	DIGADI	PITTON	DIDIKICI	11001	0004802	83.17
10.00 10.0	6/05	20171	2017	UPP Taxes					TAX	DISTRI	BUTTON			0004802	2,501.60
FORT DISCRIBUTION 0004803 7.7		20172	2017	RE Taxes					חדכי	ATTRITE	BIRE	DISTRICT	ASST	1000015295	110.05
6/06 20172 2017 RE Taxes		37150	FDAT	Distributions					TAY.	TETET	BUTTON	D1D111101		0004803	7.71
A		20171	2017	UPP Taxes					TAY	DISTRI	BUTTON			0004803	1,883.95
A		20172	2017	RE Taxes					חדפי	בתומוסוס	FIRE	DISTRICT	ASST	1000015298	218.92
6/07 20111 2011 UPP Taxes		37150	FDAT	Distributions					TAY.	DICTRI	BITTION	DIDIRICI		0004804	15.01
Color		20101	2010	UPP Taxes					TAA	DISTRI	MOTTON			0004804	17.47
6/07 20171 2017 UPP Taxes TAX DISTRIBUTION 0004804 2,169.75	6/07	20111	2011	UPP Taxes					TMA	DISTRI	BUTTON			0004804	11.66
6/07 20171 2017 UPP Taxes		20121	2012	UPP Taxes					TAX	DISTRI	BUTTON			0004804	59.94
Color		20171	2017	UPP Taxes					TAX	DISTRI	BUTTON			0004804	2,169.72
A		20172	2017	RE Taxes					יס דמ	TRIBIRS	FIRE	DISTRICT	ASSI	1000015301	119.58
A		37150	FDAT	Distributions					TAY	DISTRI	BUTTON	100)	0004805	16.31
A		20141	2014	UPP Taxes					TAY	DISTRI	BUTTON			0004805	51.90
A		20151	2015	UPP Taxes					TAY	DISTRI	BUTTON			0004805	18.74
A	6/08	20161	2016	UPP Taxes					TAY	DISTRI	BUTTON			0004805	108.19
A	6/08	20171	2017	OPP Taxes					ጥልሂ	DISTRI	BUTTON			0004805	2,556.32
6/18 3/150 FDAT Distributions 6/11 20172 2017 RE Taxes 6/11 37150 FDAT Distributions 6/12 20172 2017 RE Taxes 6/12 37150 FDAT Distributions 6/13 20041 2004 UPP Taxes 6/13 20171 2017 UPP Taxes 6/14 20171 2017 UPP Taxes 6/15 20172 2017 RE Taxes 6/16 3/16 20172 2017 RE Taxes 6/17 20171 2017 UPP Taxes 6/18 3/150 FDAT Distributions 6/19 20171 2017 UPP Taxes 6/10 20041 2004 UPP Taxes 6/10 20171 2017 UPP Taxes 6/11 20171 2017 UPP Taxes 70 20171 2017 UPP Taxes 71 20171 2017 UPP Taxes 72 20171 2017 UPP Taxes 73 20171 2017 UPP Taxes 74 20171 2017 UPP Taxes 75 20172 2017 RE Taxes 76 20172 2017 RE Taxes 76 20172 2017 RE Taxes 77 20174 20175 UPP Taxes 78 20175 UPP Taxes 79 20176 UPP Taxes 79 20177 UPP Taxes 79 20177 UPP Taxes 70 20177 UPP Taxes		20172	201/	RE Taxes					חדמי	מייופדפי	TRE S	DISTRICT	ASSI	1000015304	344.98
6/11 20172 2017 RE Taxes 6/11 37150 FDAT Distributions 6/12 20171 2017 UPP Taxes 6/12 20172 2017 RE Taxes 6/12 37150 FDAT Distributions 6/12 37150 FDAT Distributions 6/12 37150 FDAT Distributions 6/12 37150 FDAT Distributions 6/13 20041 2004 UPP Taxes 6/13 20041 2004 UPP Taxes 6/13 20171 2017 UPP Taxes 6/13 20172 2017 RE Taxes 6/13 20172 2017 RE Taxes 6/14 20171 2017 UPP Taxes 6/15 20172 2017 RE Taxes 6/14 20171 2017 UPP Taxes 7AX DISTRIBUTION		37150	FDAT	Distributions					TAX	DISTRI	RUTTON			0004806	11.48
6/11 20172 2017 UPP Taxes 6/12 20171 2017 UPP Taxes 6/13 20172 2017 RE Taxes 6/13 20171 2017 UPP Taxes 6/13 20171 2017 UPP Taxes 6/14 20172 2017 RE Taxes 6/15 20172 2017 RE Taxes 6/16 20171 2017 UPP Taxes 6/17 2017 UPP Taxes 6/18 20171 2017 UPP Taxes 6/19 20171 2017 UPP Taxes 6/19 20171 2017 UPP Taxes 6/10 20171 2017 UPP Taxes 6/11 20171 2017 UPP Taxes 6/12 20171 2017 UPP Taxes 6/13 20172 2017 RE Taxes 6/14 20171 2017 UPP Taxes 6/15 20172 2017 RE Taxes 6/16 20171 2017 UPP Taxes 7AX DISTRIBUTION 7AX DI		20171	2017	DE Taxes					TAX	DISTRI	BUTION			0004806	8,182.58
Color		201/2	Z01/	RE lakes					DTS'	TRIBUTE	FIRE	DISTRICT	ASSI	1000015307	370.23
6/12 20172 2017 RE Taxes 6/12 37150 FDAT Distributions 6/13 20041 2004 UPP Taxes 6/13 20171 2017 UPP Taxes 6/13 20171 2017 UPP Taxes 6/13 20172 2017 RE Taxes 6/13 20172 2017 RE Taxes 6/14 20171 2017 UPP Taxes 6/15 20171 2017 UPP Taxes 7AX DISTRIBUTION 7AX DISTR		3/150	2017	UDD Taxes					TAX	DISTRI	BUTION			0004807	1,051.73
6/12 37150 FDAT Distributions 6/13 20041 2004 UPP Taxes 6/13 20171 2017 UPP Taxes 7AX DISTRIBUTION 0004808 145.2 6/13 20172 2017 RE Taxes 7AX DISTRIBUTION 0004808 5,400.3 6/13 37150 FDAT Distributions 6/14 20131 2013 UPP Taxes 7AX DISTRIBUTION 0004809 3.8 6/14 20171 2017 UPP Taxes 7AX DISTRIBUTION 0004809 130.6 6/14 20172 2017 RE Taxes 7AX DISTRIBUTION 0004809 130.6 6/15 20171 2017 UPP Taxes 7AX DISTRIBUTION 0004809 12,139.6 6/15 20171 2017 UPP Taxes 7AX DISTRIBUTION 0004809 12,139.6 6/15 20172 2017 RE Taxes 7AX DISTRIBUTION 0004810 40.5 6/15 20172 2017 RE Taxes 7AX DISTRIBUTION 0004810 1,673.6 6/15 20172 2017 RE Taxes	6/12	20171	2017	DE Taxes					TAX	DISTRI	BUTION	•		0004807	2,699.10
6/12 20041 2004 UPP Taxes 6/13 20171 2017 UPP Taxes 6/13 20172 2017 RE Taxes 6/13 37150 FDAT Distributions 6/14 20131 2013 UPP Taxes 6/14 20171 2017 UPP Taxes 6/14 20172 2017 RE Taxes 6/14 20172 2017 RE Taxes 6/15 20171 2017 UPP Taxes 6/15 20171 2017 UPP Taxes 6/15 20171 2017 UPP Taxes 6/15 20172 2017 RE Taxes 6/15 20172 2017 RE Taxes 6/16 20172 2017 RE Taxes 6/17 2017 UPP Taxes 6/18 20172 2017 RE Taxes 6/19 20172 2017 RE Taxes 6/10 20172 2017 RE Taxes 6/15 20172 2017 RE Taxes 6/16 20172 2017 RE Taxes 6/17 20172 2017 RE Taxes 6/18 20172 2017 RE Taxes 6/19 20172 2017 RE Taxes 6/10 20172 2017 RE Taxes 6/11 20172 2017 RE Taxes 6/12 20172 2017 RE Taxes 6/13 20172 2017 RE Taxes 6/14 20172 2017 RE Taxes 6/15 20172 2017 RE Taxes 6/17 20172 2017 RE Taxes 6/18 20172 2017 RE Taxes 6/19 20172 2017 RE Taxes 6/10 20172 2017 RE Taxes	6/12	201/2		Distributions					DTS'	TRIBUTE	FIRE	DISTRICT	ASSI	1000015310	383.14
6/13 20171 2017 UPP Taxes 6/13 20172 2017 RE Taxes 6/13 37150 FDAT Distributions 6/14 20131 2013 UPP Taxes 6/14 20171 2017 UPP Taxes 6/14 20171 2017 UPP Taxes 6/14 20172 2017 RE Taxes 6/14 20172 2017 RE Taxes 6/14 20172 2017 RE Taxes 6/15 20171 2017 UPP Taxes 6/16 20171 2017 UPP Taxes 6/17 2017 UPP Taxes 6/18 37150 FDAT Distributions 6/19 37150 FDAT Distributions 6/10 37150 FDAT DISTRIBUTION 6/15 20171 2017 UPP Taxes 6/16 37150 FDAT DISTRIBUTION 6/17 37150 FDAT DISTRIBUTION 6/18 37150 FDAT DISTRIBUTION 6/19 37150 FDAT DISTRIBUTION 6/10 37150 FDAT	6/12	3/150	LDWI	UDD Taxes					TAX	DISTRI	BUTION			0004808	12.59
6/13 20172 2017 RE Taxes 6/13 20172 2017 RE Taxes 6/13 37150 FDAT Distributions 6/14 20131 2013 UPP Taxes 6/14 20171 2017 UPP Taxes 6/14 20172 2017 RE Taxes 6/14 37150 FDAT Distributions 6/14 37150 FDAT Distributions 6/15 20171 2017 UPP Taxes 7AX DISTRIBUTION 7AX DISTRIBU	6/13	20041	2004	UPP TAXES					TAX	DISTR	BUTION			0004808	145.29
6/13 37150 FDAT Distributions 6/14 20131 2013 UPP Taxes 6/14 20171 2017 UPP Taxes 6/14 20172 2017 RE Taxes 6/14 37150 FDAT Distributions 6/14 37150 FDAT Distributions 6/15 20171 2017 UPP Taxes 6/15 20172 2017 RE Taxes 7AX DISTRIBUTION 0004809 12,139.4 6/15 20172 2017 RE Taxes 7AX DISTRIBUTE FIRE DISTRICT ASSI 1000015316 304.5 7AX DISTRIBUTION 0004810 40.5 7AX DISTRIBUTION 0004810 1,673.8		20171	2017	DE Taxes			33		TAX	DISTRI	BUTION			0004808	5,400.95
6/13 37150 FDAT DISCRIBUTION 0004809 3.6 6/14 20131 2013 UPP Taxes TAX DISTRIBUTION 0004809 130.6 6/14 20171 2017 UPP Taxes TAX DISTRIBUTION 0004809 12,139.4 6/14 20172 2017 RE Taxes TAX DISTRIBUTE FIRE DISTRICT ASSI 1000015316 304.5 6/15 20171 2017 UPP Taxes TAX DISTRIBUTION 0004810 40.5 6/15 20172 2017 RE Taxes TAX DISTRIBUTION 0004810 1,673.8		201/2	ZU1/	Re laxes					DTS	TRIBUTE	FIRE	DISTRICT	ASSI	1000015313	273.38
6/14 20171 2017 UPP Taxes 6/14 20172 2017 RE Taxes 6/14 37150 FDAT Distributions 6/15 20171 2017 UPP Taxes 6/15 20172 2017 RE Taxes 6/15 20172 2017 RE Taxes 6/16 20172 2017 RE Taxes 6/17 2017 UPP Taxes 6/18 20172 2017 RE Taxes 6/19 20172 2017 RE Taxes	6/13	3/150	2012	DISCILLUCIONS					TAX	DISTR	BUTION	<u> </u>		0004809	3.84
6/14 20172 2017 RE Taxes 6/14 37150 FDAT Distributions 6/15 20171 2017 UPP Taxes 6/15 20172 2017 RE Taxes TAX DISTRIBUTION 0004809 12,139.4 DISTRIBUTE FIRE DISTRICT ASSI 1000015316 304.5 TAX DISTRIBUTION 0004810 40.7 TAX DISTRIBUTION 0004810 1,673.8		20131	2013	IIDD Tayes					TAX	DISTR	BUTION	Ī		0004809	130.69
6/14 37150 FDAT Distributions 6/15 20171 2017 UPP Taxes 6/15 20172 2017 RE Taxes DISTRIBUTE FIRE DISTRICT ASSI 1000015316 304.5 TAX DISTRIBUTION 0004810 40.7 TAX DISTRIBUTION 0004810 1,673.8	6/14	20171	2017	DE Taxes					TAX	DISTR	IBUTION			0004809	12,139.42
6/15 20171 2017 UPP Taxes TAX DISTRIBUTION 0004810 40.7 6/15 20172 2017 RE Taxes TAX DISTRIBUTION 0004810 1,673.8 6/15 20172 2017 RE Taxes TAX DISTRIBUTION 0004810 601.5	6/14	201/2	2017	Distributions					DIS	TRIBUTE	FIRE	DISTRICT	ASSI	1000015316	304.51
6/15 20171 2017 OFF Taxes TAX DISTRIBUTION 0004810 1,673.8		20171	2017	IIDD Taves					TAX	DISTR	IBUTION	í		0004810	40.79
0/15 201/2 201/ RE 18XES 601 5	6/15	20171	2017	DP Taxes					TAX	DISTR	IBUTION	Ī		0004810	1,673.86
C/1E 271EA PDAT Distributions DISTRIBUTE FIRE DISTRICT ASSI 1000013313	6/15	37150		Distributions					DIS	TRIBUTE	FIRE	DISTRICT	ASSI	1000015319	601.54
6/15 3/150 FDAI DISCRIBUTION 0004811 37.3	6/15 6/10	3/130	2014	DISCITRUCTORS					TAX	DISTR	IBUTION	lu .		0004811	37.33
0/10 20141 2014 OFF 10.00	0/18	20141	2014	OFF TOVES								1			
Debit Page Totals: .00 Credit Page Totals: 46,906.25 Page End Totals: 431,696.3			Debit	Page Totals:		.00	Credit	Page	Totals:		46,906	.25	Page	End Totals	: 431,696.14

TR046DSR Yavapai County Treasurer 7/05/18 C00623 Monthly Statement 16:10:19

10:10:	T.J			
* Acco	unt Numb	er: 6-65540-0000 Chino Valley Fire Dis	t GF Date Range: 6/01/2018	to 6/30/2018 Page: 2
*****	******	**********	***********	********
TRA	NSAC	TIONS		D 1/16 - / 0 4/16 -
Date	Source	Description	Notes	Debits/Credits
		•		0004030
6/18	20161	2016 UPP Taxes	TAX DISTRIBUTION	0004810 11.63
6/18	20161	2016 UPP Taxes	TAX DISTRIBUTION	0004811 100.70
6/18	20171	2017 UPP Taxes	TAX DISTRIBUTION	0004810 11.96
6/18	20171	2017 UPP Taxes	TAX DISTRIBUTION	0004811 255.19
6/18	20172	2017 RE Taxes	TAX DISTRIBUTION	0004811 2,573.75
6/18	37150	FDAT Distributions	DISTRIBUTE FIRE DISTRICT ASSI	1000015322 221.35
6/19	20171	2017 UPP Taxes	TAX DISTRIBUTION	0004812 100.33
6/19	20172	2017 RE Taxes	TAX DISTRIBUTION	0004812 2,350.69
6/19	37150	FDAT Distributions	DISTRIBUTE FIRE DISTRICT ASSI	1000015325 168.26
6/20	20171	2017 UPP Taxes	TAX DISTRIBUTION	0004813 /3.40
6/20	20172	2017 RE Taxes	TAX DISTRIBUTION	0004813 2,210.32
6/20	37150	FDAT Distributions	DISTRIBUTE FIRE DISTRICT ASSI	1000015328 254.97
6/21	20171	2017 UPP Taxes	TAX DISTRIBUTION	0004814 51.72
6/21	20172	2017 RE Taxes	TAX DISTRIBUTION	0004814 3,964.42
6/21	37150	FDAT Distributions	DISTRIBUTE FIRE DISTRICT ASSI	1000015331 135.04
6/22	20171	2017 UPP Taxes	TAX DISTRIBUTION	0004815 202.02
6/22	20172	2017 RE Taxes	TAX DISTRIBUTION	0004815 3,123.00
6/22	37150	FDAT Distributions	DISTRIBUTE FIRE DISTRICT ASSI	1000015334 124.13
6/25	20151	2015 UPP Taxes	TAX DISTRIBUTION	0004816 16.07
6/25	20161	2016 UPP Taxes	TAX DISTRIBUTION	0004816 16.74
6/25	20171	2017 UPP Taxes	TAX DISTRIBUTION	0004816 245.12
6/25	20172	2017 RE Taxes	TAX DISTRIBUTION	0004816 1,595.03
6/25	37150	FDAT Distributions	DISTRIBUTE FIRE DISTRICT ASSI	1000015337 142.18
6/26	20171	2017 UPP Taxes	TAX DISTRIBUTION	0004817 260.90
6/26	20172	2017 RE Taxes	TAX DISTRIBUTION	0004817 3,234.91
6/26	37150	FDAT Distributions	DISTRIBUTE FIRE DISTRICT ASSI	1000015340
6/27	20171	2017 UPP Taxes	TAX DISTRIBUTION	0004818 20.63
6/27	20172	2017 RE Taxes	TAX DISTRIBUTION	0004818 1,389.82
6/27	37150	FDAT Distributions	DISTRIBUTE FIRE DISTRICT ASSI	1000015343 250.39
6/27	91702	Transfer out	CENTRAL AZ FIRE & MED AUTH TR	1007902 262,962.37-
6/28	20131	2013 UPP Taxes	TAX DISTRIBUTION	0004819 80.63
6/28	20161	2016 UPP Taxes	TAX DISTRIBUTION	0004819 .43
6/28	20171	2017 UPP Taxes	TAX DISTRIBUTION	0004819 61.42
6/28	20172	2017 RE Taxes	TAX DISTRIBUTION	0004819 9,752.87
6/28	37150	FDAT Distributions	DISTRIBUTE FIRE DISTRICT ASSI	1000015346 135.10
6/28	38108	Interest on Investments ICM	INVESTMENT INTEREST	1000015350 12.43
6/28	38108	Interest on Investments ICM	INVESTMENT INTEREST	1000015351 10.96
6/28	38108	Interest on Investments ICM	INVESTMENT INTEREST	1000015352 7.76
6/28	38108	Interest on Investments ICM	INVESTMENT INTEREST	1000015353 6.95
6/28	38108	Interest on Investments ICM	INVESTMENT INTEREST	1000015354 14.68
-,			Notes TAX DISTRIBUTION TAX DISTRIBUTION TAX DISTRIBUTION TAX DISTRIBUTION TAX DISTRIBUTION TAX DISTRIBUTION DISTRIBUTE FIRE DISTRICT ASSI TAX DISTRIBUTION TAX DISTRIBUTION DISTRIBUTE FIRE DISTRICT ASSI TAX DISTRIBUTION TAX DISTRIBUTION DISTRIBUTE FIRE DISTRICT ASSI TAX DISTRIBUTION DISTRIBUTE FIRE DISTRICT ASSI TAX DISTRIBUTION TAX DISTRIBUTION DISTRIBUTE FIRE DISTRICT ASSI TAX DISTRIBUTION DISTRIBUTE FIRE DISTRICT ASSI TAX DISTRIBUTION TAX DISTRIBUTION TAX DISTRIBUTION TAX DISTRIBUTION DISTRIBUTE FIRE DISTRICT ASSI TAX DISTRIBUTION TAX DISTRI	n-4 m-+-1 202 104 00
		Debit Page Totals: 262,962.37- Cre	edit Page Totals: 80,357.36 Page	End Totals: 202,184.88

7/05/18 16:10:19		Yavapai County Treasurer Monthly Statement	TR046DSR C00623
* Account	Number: 6-65540-0000 Chino Valley Fire	Dist GF Date Range:	6/01/2018 to 6/30/2018 Page: 3
	ACTIONS rce Description	Notes	Debits/Credits
6/28 381 6/28 381 6/28 381 6/29 201 6/29 201 6/29 201 6/29 371 6/29 371	Interest on Investments St Treas Interest on Investments St Treas 20 2012 UPP Taxes 21 2013 UPP Taxes 21 2017 UPP Taxes 22 2017 RE Taxes 23 FDAT Distributions	INVESTMENT INTEREST INVESTMENT INTEREST INVESTMENT INTEREST TAX DISTRIBUTION TAX DISTRIBUTION TAX DISTRIBUTION TAX DISTRIBUTION DISTRIBUTE FIRE DISTRIBUTE FIRE DISTRIBUTE FIRE	1000015355 24.12 1000015348 2.47 1000015349 1,142.05 0004820 2,775.10 0004820 2,776.38 0004820 288.88 0004820 2,875.93 TRICT ASSI 1000015357 398.30 TRICT ASSI 1000015360 195.19
	Ending Debit Totals: 262,962.37-	Ending Credit Totals: 90,835.	78 Ending Balance: 212,663.30

7/05/18 Yavapai County Treasurer 16:10:19 Monthly Statement							
* Account Number: 6-65540-00	00 Chino Valley Fir	e Dist GF	*****	Date Range: 6	/01/2018 to	6/30/2018 ******	Page: 4
Account Fund Stat Payee			Warrant	Amount	Issue Date	Date	Voucher
Status Subtotal : Fund Subtotal :		.00					
Total Paid Warrants: Total Outstanding. : Total Void Warrants: Total Registered . :	2	.00 727.71 .00 .00					

Chino Valley Fire District

Bank Reconciliation Summary

BANK CONTROL ID: GEN - GENERAL FUND		DESC: GENERAL FUND	ACCOUNT NO: 0000000000000000
Beginning Balance:	06/01/18		\$384,789.89
Deposits and Credits:			\$90,835.78
Checks and Charges:			(\$262,962.37)
Adjustments:			\$0.00
Ending Balance Per Reconciliation:			\$212,663.30
Ending Balance Per Bank Statement:	06/30/18		\$212,663.30
* Outstanding Deposits and Credits:	06/30/18		\$0.00
* Outstanding Checks and Charges:	06/30/18		(\$192.50)
Ending Book Balance:	06/30/18		\$212,470.80

^{*} Outstanding amounts are all outstanding credits and charges dated prior or equal to the Reconciliation date.

7/16/18 8:29:41 AM

Chino Valley Fire District

Page: 1

BR Deposits and Credits Outstanding

For the Bank Statement ending:

Date	Document	Description	Module	Company	Amount
Date	Document	Description	Module	Company	Aniount
-					

TOTAL DEPOSITS AND CREDITS OUTSTANDING:

Page: 1

Chino Valley Fire District

BR Deposits and Credits Cleared

GEN	General Fund		General Fund		000000000000000
Date	Document	Description	Module	Company	Amount
06/30/18	Cash w/County	Tax & Interest Revenue	GL	CHINOV	\$90,835.78
			TOTAL DEPOSITS AND	CREDITS CLEARED:	\$90,835.78

Chino Valley Fire District

BR Checks and Charges Outstanding

GEN	General Fund	Gen	General Fund				
Date	Document	Description	Module	Company	Amount		
06/04/18	79024371	Kendhammer and Partners, LLP	AP	CHINOV	\$192.50		
		т	OTAL CHECKS AND CHARG	ES OUTSTANDING:	\$192.50		

7/16/18 8:29:36 AM

Chino Valley Fire District

Page: 1

BR Checks and Charges Cleared

GEN	General Fund		General Fund			000000000000000		
Date	Document	Description		Module	Company	Amount		
06/30/18	Cash w/County	Transfer to CAFMA		GL	CHINOV	\$262,962.37		
			TOTAL CH	ECK\$ AND CI	HARGES CLEARED:	\$262,962.37		

7/16/18 8:29:35 AM

Chino Valley Fire District

Bank Reconciliation Register

Document Number	Date	BR Status	Void?	Description	Date Cleared	Amount
MODULE: CHECKS FRO	OM ACCOUNT	S PAYABLE		×		V X
BANK CONTROL ID: GE	N - GENERAL F	UND				
79024371	06/04/18	Retrieved	No	Kendhammer and Partners, LLP		\$192.50
					SUB TOTAL FOR BANK:	\$192.50
					TOTAL FOR MODULE:	\$192.50
MODULE: JOURNAL EI	NTRIES FROM	GENERAL L	EDGER			
BANK CONTROL ID: GE	N - GENERAL F	UND				
Cash w/County	06/30/18	Marked	No	Tax & Interest Revenue	07/16/18	\$90,835.78
Cash w/County	06/30/18	Marked	No	Transfer to CAFMA	07/16/18	\$262,962.37
					SUB TOTAL FOR BANK:	\$353,798.15
					TOTAL FOR MODULE:	\$353,798.15

Page: 1

7/16/18 8:29:33 AM

Chino Valley Fire District BR Adjustments Report

For the Bank Statement ending:

Date Document Description GL Account Offset Amt Adj. Amt

DOCUMENT:

ADJUSTMENT DOCUMENT " TOTAL:

TOTAL FOR ALL ADJUSTMENTS:

Page: 1

Chino Valley Fire District

Income Statement

(Original Budget to Actual Comparison) For the period of 6/1/2018 Through 6/30/2018

Fund: (10) General Fund

Current Period								
Account	Actual	Budget	Variance	%	Actual	Budget	Variance	<u>%</u>
10400000000	\$75,260.84	\$0.00	\$75,260.84	0.0 %	\$3,630,080.67	\$3,707,996.00	\$(77,915.33)	(2.1)%
10410000000	9,259.17	0.00	9,259.17	0.0	94,215.56	0.00	94,215.56	0.0
10420000000	5,094.35	0.00	5,094.35	0.0	332,613.05	313,900.00	18,713.05	6.0
10490000000	1,221.42	0.00	1,221.42	0.0	6,444.50	0.00	6,444.50	0.0
10500000000	0.00	0.00	0.00	0.0	0.00	2,000.00	(2,000.00)	(100.0)
10510000000	0.00	0.00	0.00	0.0	151.22	97,000.00	(96,848.78)	(99.8)
	\$90,835.78	\$0.00	\$90,835.78	0.0 %	\$4,063,505.00	\$4,120,896.00	\$(57,391.00)	(1.4)%
10670010000	\$262,962.37	\$0.00	\$(262,962.37)	0.0 %	\$4,043,959.50	\$4,112,896.00	\$68,936.50	1.7 %
	\$262,962.37	\$0.00	\$(262,962.37)	0.0 %	\$4,043,959.50	\$4,112,896.00	\$68,936.50	1.7 %
10640010000	\$0.00	\$0.00	\$0.00	0.0 %	\$10,508.75	\$2,000.00	\$(8,508.75)	(425.4)%
10640510000	0.00	0.00	0.00	0.0	420.00	0.00	(420.00)	0.0
10641010000	192.50	0.00	(192.50)	0.0	1,376.47	5,000.00	3,623.53	72.5
10644110000	0.00	0.00	0.00	0.0	605.26	1,000.00	394.74	39.5
10661010000	0.00	0.00	0.00	0.0	200.00	0.00	(200.00)	0.0
10780130000	0.00	0.00	0.00	0.0	0.00	20,000.00	20,000.00	100.0
	\$192.50	\$0.00	\$(192.50)	0.0 %	\$13,110.48	\$28,000.00	\$14,889.52	53.2 %
	\$263,154.87		\$(263,154.87)		\$4,057,069.98	\$4,140,896.00	\$83,826.02	2.0 %
	\$(172,319.09)	\$0.00	\$(172,319.09)	0.0 %	\$6,435.02	\$(20,000.00)	\$26,435.02	132.2 %
	1040000000 10410000000 10420000000 10490000000 10500000000 10510000000 10640010000 10640510000 10641010000 10644110000 10661010000	1040000000 \$75,260.84 10410000000 9,259.17 10420000000 5,094.35 10490000000 1,221.42 10500000000 0.00 10510000000 0.00 \$90,835.78 10670010000 \$262,962.37 \$262,962.37 10640010000 \$0.00 10641010000 192.50 10644110000 0.00 10661010000 0.00 10780130000 0.00 \$192.50 \$263,154.87	Account Actual Budget 10400000000 \$75,260.84 \$0.00 10410000000 9,259.17 0.00 10420000000 5,094.35 0.00 10490000000 1,221.42 0.00 10500000000 0.00 0.00 10510000000 0.00 0.00 \$90,835.78 \$0.00 10670010000 \$262,962.37 \$0.00 10640010000 \$262,962.37 \$0.00 10640510000 0.00 0.00 10641010000 192.50 0.00 10641010000 0.00 0.00 10661010000 0.00 0.00 10780130000 0.00 0.00 \$263,154.87 \$0.00	1040000000 \$75,260.84 \$0.00 \$75,260.84 1041000000 9,259.17 0.00 9,259.17 1042000000 5,094.35 0.00 5,094.35 1049000000 1,221.42 0.00 1,221.42 1050000000 0.00 0.00 0.00 \$90,835.78 \$0.00 \$90,835.78 10670010000 \$262,962.37 \$0.00 \$(262,962.37) \$262,962.37 \$0.00 \$(262,962.37) 10640010000 \$0.00 0.00 0.00 10641010000 192.50 0.00 (192.50) 10641010000 0.00 0.00 0.00 10661010000 0.00 0.00 0.00 10780130000 0.00 0.00 0.00 \$192.50 \$0.00 \$(192.50) \$263,154.87 \$(263,154.87)	Account Actual Budget Variance % 10400000000 \$75,260.84 \$0.00 \$75,260.84 0.0 % 10410000000 9,259.17 0.00 9,259.17 0.0 10420000000 5,094.35 0.00 5,094.35 0.0 10490000000 1,221.42 0.00 1,221.42 0.0 10500000000 0.00 0.00 0.00 0.0 \$90,835.78 \$0.00 \$90,835.78 0.0 % 10670010000 \$262,962.37 \$0.00 \$(262,962.37) 0.0 % 10640010000 \$0.00 \$0.00 \$0.00 0.0 % 10640510000 0.00 0.00 0.0 0.0 10641010000 \$0.00 \$0.00 \$0.0 0.0 10641010000 \$0.00 0.00 0.0 0.0 10661010000 0.00 0.00 0.0 0.0 \$192.50 0.00 0.00 0.0 0.0 \$10661010000 0.00 0.00 0.0	Account Actual Budget Variance % Actual 10400000000 \$75,260.84 \$0.00 \$75,260.84 0.0 % \$3,630,080.67 10410000000 \$9,259.17 0.00 \$9,259.17 0.0 \$4,215.56 10420000000 5,094.35 0.00 5,094.35 0.0 332,613.05 10490000000 1,221.42 0.00 1,221.42 0.0 6,444.50 10500000000 0.00 0.00 0.00 0.00 0.0 0.00 10510000000 0.00 0.00 0.00 0.0 151.22 \$90,835.78 \$0.00 \$90,835.78 0.0 % \$4,063,505.00 10670010000 \$262,962.37 \$0.00 \$(262,962.37) 0.0 % \$4,043,959.50 10640010000 \$0.00 \$0.00 \$0.00 0.0 % \$4,043,959.50 10640510000 \$0.00 \$0.00 \$0.00 0.0 \$4,043,959.50 10641010000 \$0.00 \$0.00 \$0.00 \$0.0 \$0.0 \$0.0	Account Actual Budget Variance % Actual Budget 10400000000 \$75,260.84 \$0.00 \$75,260.84 0.0 % \$3,630,080.67 \$3,707,996.00 10410000000 \$259.17 0.00 9,259.17 0.0 94,215.56 0.00 1042000000 5,094.35 0.00 5,094.35 0.0 332,613.05 313,900.00 1049000000 1,221.42 0.00 1,221.42 0.0 6,444.50 0.00 1050000000 0.00 0.00 0.00 0.00 0.00 2,000.00 1051000000 0.00 0.00 0.00 0.0 151.22 97,000.00 \$90,835.78 \$0.00 \$90,835.78 0.0 % \$4,063,505.00 \$4,120,896.00 10670010000 \$262,962.37 \$0.00 \$(262,962.37) 0.0 % \$4,043,959.50 \$4,112,896.00 10640010000 \$0.00 \$0.00 \$0.00 0.0 % \$10,508.75 \$2,000.00 106401010000 \$0.00 \$0.00 0.00	Account Actual Budget Variance % Actual Budget Variance 10400000000 \$75,260.84 \$0.00 \$75,260.84 \$0.0% \$3,630,080.67 \$3,707,996.00 \$(77,915.33) 10410000000 \$9,259.17 \$0.00 \$259.17 \$0.0 \$4,215.56 \$0.00 \$4,215.56 10420000000 \$1,221.42 \$0.00 \$1,221.42 \$0.0 \$6,444.50 \$0.00 \$1,713.05 1050000000 \$0.00

7/16/18 8:29:51 AM

Chino Valley Fire District

Balance Sheet As of 6/30/2018

Fund: (10) General Fund

Assets

Current Assets Cash with Yavapai County Total Current Assets Property, Plant & Equipment Capital Outlay-Comm IT Network Upgrades Total Property, Plant & Equipment	\$(172,126.59) \$11,117.59	\$(172,126.59) 11,117.59
Total Assets		\$(161,009.00)
Liabilities at	nd Net Assets	<u>.</u>
Current Liabilities Deferred Compensation (Prop Tax) PEHP Payable Dental Insurance Payable PSPRS Payable ASRS Payable Medicare Payable Union Dues Payable State Retirement Service Purchase 1 ASRS Company Fire Chief Retirement Payable Medical Insurance Company Dental Insuranace Company	\$102,727.38 (0.01) 0.22 (0.15) (0.02) 0.06 (0.50) 0.49 (0.10) (0.24) 0.07 (0.12)	
FICA Company Total Current Liabilities	(0.12)	\$102,726.96
Total Liabilities	_	\$102,726.96
Net Assets Fund Balance Current Year Net Assets Total Net Assets	\$(2,330,024.27) 6,435.02	(2,323,589.25)
Total Liabilities and Net Assets	-	\$(2,220,862.29)

7/16/18 8:37:11 AM

Chino Valley Fire District

GL Account Ledger - Detail By Date Range (Current and History)

06/01/2018 through 06/30/2018

Batch	Journal	Entry #	Date	Job	Document	Description	Debits	Credits	Balance
10.1100.	0.0.000		CASH V	NITH YAVAPA	AI COUNTY		•	···	\$382,761.57
1958	CD	142842	06/04/18	3	79024371	Kendhammer and Partners, LLP - Cash Disbursement KENDH1	•	192.50	382,569.07
1962	GJ	142863	06/30/18	3	Cash w/County	Tax & Interest Revenue	90,835.78	-	473,404.85
1963	GJ	142869	06/30/18	3	Cash w/County	Transfer to CAFMA	-	262,962.37	210,442.48
						CASH WITH YAVAPAI COUNTY TOTAL:	\$90,835.78	\$263,154.87	\$210,442.48
						TOTAL OF LEDGER:	\$90,835.78	\$263,154.87	\$210,442.48

^{*} indicates a batch in the History file (batches in a closed General Ledger year)

Chino Valley Fire District

GL Trial Balance by Date Range (Current and History)

05/01/2018 through 05/31/2018

Balances

Page: 1

Account	Description	_	Beginning	Debits	Credits	Ending	Adjustments
10.1100.0.0.000	Cash with Yavapai County		\$978,270.92	\$262,962.27	\$858,471.62	\$382,761.57	
		TOTAL OF LEDGER:	\$978,270.92	\$262,962.27	\$858,471.62	\$382,761.57	

CHINO VALLEY FIRE DISTRICT

BOND DEBT SERVICE ACCOUNT: 6-65640-7000

BANK RECONCILIATION JUNE, 2018

Reconciliation:			Bank Statement Balar	ice:	
Beginning Balance (CVFD):	\$	513,362.82	Balance Per Bank:	\$	141,546.19
Deposits:	\$	9,587.74			
Disbursements:	\$	-			
Interest Income:	\$	1,261.00			
Principal and Interest payments	\$	(382,665.37)			
Ending Balance:	\$	141,546.19	Ending Balance:	\$	141,546.19
Difference Between Balances:	\$				
Deposits Per Bank Statement	gi san				
Fire District Deposits:	\$	•			
Real Estate Taxes:	\$	8,531.41			
Personal Property Taxes:	\$	1,056.33			
ADOT Game/Fish In Lieu:	\$	•			
Ending Balance:	\$	9,587.74			
Reconciliation Approved By:	Scott Fre	nitag, Fire Chilet		116/2	8
Reconciliation Reviewed By:	David Th	arp, Assistant Chief of Administra	7/16 ation	/18	
Reconciliation Prepared By:	Debbie S	Spingola, Finance Manager	1900e 7/6	·B	

7/05/18 16:10:19		Yavapai County Treasurer Monthly Statement				TR046DSR C00623	
16:10:19 * Account Number: 6-65640-7000 Chino '************************************	Valley Fire Dist	BDS	Date Rang	e: 6/01/2018 *******	to 6/30/2018	Page: 4	
Begin Balance: Income : LOC Advance .: Expense : LOC Bayments :	Period) 513,362.82 10,848.74 .00 382,665.3700 141,546.19	(Y-T-D) 147,773.17 443,101.29 .00 449,328.27- .00 141,546.19	LOC : Out : End :	.00 .00 141,546.19	Levy: Coll: Adj: Out:	420,512.90 409,596.82 227.71- 10,688.37	
Transaction Summary By Source Source Description		Beginning Balance:	:	513,362.82 Monthly	147,773.1 Yearly		
20071 2007 UPP Taxes 20081 2008 UPP Taxes 20091 2009 UPP Taxes 20092 2009 RE Taxes 20101 2010 UPP Taxes 20102 2010 RE Taxes 20111 2011 UPP Taxes 20112 2011 RE Taxes 20121 2012 UPP Taxes 20122 2012 RE Taxes 20131 2013 UPP Taxes 20132 2013 RE Taxes 20141 2014 UPP Taxes 20141 2014 UPP Taxes 20142 2014 RE Taxes 20141 2014 UPP Taxes 20142 2014 RE Taxes 20151 2015 UPP Taxes 20152 2015 RE Taxes 20161 2016 UPP Taxes 20161 2016 UPP Taxes 20171 2017 UPP Taxes 20172 2017 RE Taxes 20172 2017 RE Taxes 20171 2017 UPP Taxes	S			.00 .00 .00 .00 .00 1.61 .00 2.09 .00 265.15 .00 380.25 .00 7.17 .00 8.59 .00 27.51 .00 363.96 8,531.41 170.33 1,090.67 67,665.37	21.0 6.9 5.3 33 5.1 36.0 42 290.2 402.8 13.1 57.1 64.2 133.4 140.7 486.1 11,269.0 9,170.1 400,426.7 5,278.2 15,193.0 134,328.2 315,000.0	1 3 3 3 3 5 4 4 3 5 5 9 7 7 0 2 8 8 3 7 7 -	
		Ending Balances	s:	141,546.19	141,546.1	9	
upp taxes #	1,056.33			BOND Payme Interest	ent \$	315,000.00	

7/05/18 Yavapai County Treasurer TR046DSR C00623 Monthly Statement C00623

TR A N S A C T I O N S Description Notes Description Debits/Credits	* Account Num	per: 6-65640-7000	Chino Valley Fire D	ist BDS	*****	Date Range:	6/01/2018 to 6/30/	2018 Page:
Color					Notes	5	-	513,362.82 Debits/Credits
6/18 20172 2017 RE Taxes 6/19 20171 2017 UPP Taxes 6/19 20172 2017 RE Taxes 6/20 20171 2017 UPP Taxes 6/20 20172 2017 RE Taxes 6/20 20172 2017 RE Taxes 6/21 20171 2017 UPP Taxes 6/21 20172 2017 RE Taxes 7AX DISTRIBUTION 0004814 5.86 6/21 20172 2017 RE Taxes 7AX DISTRIBUTION 0004814 449.43 6/22 20171 2017 UPP Taxes 7AX DISTRIBUTION 0004815 22.90	Date Source 6/01 20172 6/04 20172 6/05 20171 6/05 20172 6/06 20172 6/07 20101 6/07 20121 6/07 20121 6/07 20172 6/08 20141 6/08 20141 6/08 20151 6/08 20172 6/18 20171 6/11 20172 6/12 20172 6/12 20172 6/13 20171 6/12 20172 6/13 20171 6/14 20172 6/13 20171 6/14 20172 6/15 20171 6/15 20172 6/18 20161 6/18 20161 6/18 20161 6/18 20161 6/18 20171 6/18 20171	Description 2017 RE Taxes 2017 RE Taxes 2017 UPP Taxes 2017 RE Taxes 2017 RE Taxes 2017 RE Taxes 2017 RE Taxes 2010 UPP Taxes 2011 UPP Taxes 2011 UPP Taxes 2012 UPP Taxes 2017 RE Taxes 2017 UPP Taxes 2017 UPP Taxes 2016 UPP Taxes 2017 UPP Taxes 2017 UPP Taxes 2017 UPP Taxes 2017 RE Taxes 2017 UPP Taxes 2016 UPP Taxes 2016 UPP Taxes 2016 UPP Taxes 2017 UPP Taxes 2016 UPP Taxes 2017 UPP Taxes 2017 UPP Taxes 2017 UPP Taxes			TAX I	DISTRIBUTION	-	Debits/Credits 167.64 170.44 9.43 283.58 .87 213.54 1.61 2.09 1.11 6.80 245.97 2.18 6.56 2.20 12.27 289.77 1.30 927.55 119.23 305.97 16.47 612.26 .51 14.82 1,376.12 4.63 189.74 4.99 1.37 21.93 1.36 28.93
6/21 20172 2017 RE Taxes 6/22 20171 2017 UPP Taxes TAX DISTRIBUTION 0004814 449.43 170 110 110 110 110 110 110 110 110 110	6/19 20171 6/19 20172 6/20 20171 6/20 20172	2017 UPP Taxes 2017 RE Taxes 2017 UPP Taxes 2017 RE Taxes 2017 UPP Taxes			TAX I TAX I TAX I TAX I	DISTRIBUTION DISTRIBUTION DISTRIBUTION DISTRIBUTION DISTRIBUTION DISTRIBUTION	0004812 0004812 0004813 0004813	266.49
Debit Page locais: .00 Cledit Page locais. 0,515.52 14g0 256 156415.	6/21 20172	2017 RE Taxes	.00	Credit Page	TAX I	DISTRIBUTION DISTRIBUTION 6,349.92	0004814 0004815 Page End Totals	449.43 22.90 : 519,712.74

7/05/18 16:10:19

* Account Number: 6-65640-7000 Chino Valley Fire Dist BDS

Ending Debit Totals:

TR046DSR Yavapai County Treasurer C00623 Monthly Statement

Ending Balance:

10,848.74

141,546.19

00 Chino Valley Fire Dist BDS Date Range: 6/01/2018 to 6/30/2018 Page:

T R A Date		T I O N S Description	Notes		Debits/Credits
6/00	20172	2017 RE Taxes	TAX DISTRIBUTION	0004815	354.05
6/22	20172	2017 RE TAXES 2015 UPP Taxes	TAX DISTRIBUTION	0004816	2.03
6/25	20151	2016 UPP Taxes	TAX DISTRIBUTION	0004816	1.96
6/25	20161	2017 UPP Taxes	TAX DISTRIBUTION	0004816	27.78
6/25	20171		MAY DICTRIPTON	0004816	180.81
6/25	20172	2017 RE TAXES	TAX DISTRIBUTION	0004817	29.58
6/26	20171	2017 UPP Taxes	TAX DISTRIBUTION	0004817	366.71
6/26	20172	2017 RE Taxes	TAX DISTRIBUTION	0004818	2.34
6/27	20171	2017 UPP Taxes	TAX DISTRIBUTION	0004818	157.55
6/27	20172	2017 RE Taxes	TAX DISTRIBUTION	0004819	10.72
6/28	20131	2013 UPP Taxes	TAX DISTRIBUTION	0004819	.05
6/28	20161	2016 UPP Taxes	TAX DISTRIBUTION	0004819	6.96
6/28	20171	2017 UPP Taxes 2017 RE Taxes	TAX DISTRIBUTION	0004819	1,105.50
6/28	20172	ZUI/ RE Taxes	INVESTMENT INTEREST	1000015350	18.66
6/28	38108	Interest on Investments ICM Interest on Investments ICM	INVESTMENT INTEREST	1000015350	5.36
6/28	38108	Interest on Investments ICM	INVESTMENT INTEREST	1000015350	8.49
6/28	38108	Interest on Investments ICM	INVESTMENT INTEREST	1000015351	
6/28	38108	Interest on Investments ICM	INVESTMENT INTEREST	1000015351	
6/28	38108	Interest on Investments ICM Interest on Investments ICM	INVESTMENT INTEREST	1000015352	20.79
6/28	38108	Interest on Investments ICM	INVESTMENT INTEREST	1000015352 1000015353	8.75
6/28	38108 38108	Interest on Investments ICM	INVESTMENT INTEREST	1000015353	19.83
6/28	38108	Interest on Investments ICM	INVESTMENT INTEREST	1000015353	9.32
6/28		Interest on Investments ICM	INVESTMENT INTEREST	1000015354	14.18
6/28	38108 38108	Interest on Investments ICM	INVESTMENT INTEREST	1000015354	9.91
6/28	38108	Interest on Investments ICM	INVESTMENT INTEREST	1000015355	12.45
6/28	38108	Interest on Investments ICM	INVESTMENT INTEREST	1000015355	10.54
6/28	38108	Interest on Investments St Treas	INVESTMENT INTEREST	1000015348	1.28
6/28 6/28	38109	Interest on Investments St Treas	INVESTMENT INTEREST	1000015348	1.08
6/28	38109	Interest on Investments St Treas	INVESTMENT INTEREST	1000015349	589.33
6/28	38109	Interest on Investments St Treas	INVESTMENT INTEREST	1000015349	498.98
6/28	92190	Bond Interest Payment	CAPITAL ONE DEBT SVC WIRE#494	0004687	60,420.00-
6/28	92190	Bond Interest Payment	US BANK DEBT SVC WIRE#4948087	0004690	7,245.37-
6/28	92195	Bond Redemption Payment	CAPITAL ONE DEBT SVC WIRE#494	0004687	25,000.00-
6/20	92195	Bond Redemption Payment	US BANK DEBT SVC WIRE#4948087	0004690	250,000.00
6/28	20121	2017 RE Taxes 2017 UPP Taxes 2017 RE Taxes 2017 UPP Taxes 2017 RE Taxes 2018 UPP Taxes 2018 UPP Taxes 2019 UPP Taxes 2019 UPP Taxes 2017 RE Taxes 2018 Interest on Investments ICM Interest on Investments St Treas Interest on Investments Investme	TAX DISTRIBUTION	0004820	264.04
6/29	20121	2012 OFF Taxes 2013 UPP Taxes	TAX DISTRIBUTION	0004820	369.02
6/29 6/29	20131	2017 UPP Taxes	TAX DISTRIBUTION	0004820	32.74
6/29	20171	2017 OFF Taxes 2017 RE Taxes	TAX DISTRIBUTION	0004820	325.98
6/29	ZU1/Z	ZOI! VE TAYER			

382,665.37- Ending Credit Totals:

7/05/18 16:10:19	Yavapai County Treasu Monthly Statement	rer		TR046DSR C00623
* Account Number: 6-65640-7000 Chino Valley F	Fire Dist BDS	Date Range: 6/01/2	018 to 6/30/2018	Page: :
Account Fund Stat Payee	Warrant		ue Date Date	_
Status Subtotal : Fund Subtotal :	.00			
Total Paid Warrants: Total Outstanding.: Total Void Warrants: Total Registered .:	.00 .00 .00			

Bank Reconciliation Summary

For the Bank Statement ending: 6/30/2018

BANK CONTROL ID: BDS - YAVAPAI COUNTY TREAS	SURER	DESC: BOND DEBT SERVICE	ACCOUNT NO: 6-65640-7000
Beginning Balance:	06/01/18		\$513,362.82
Deposits and Credits:			\$10,848.74
Checks and Charges:			(\$382,665.37)
Adjustments:			\$0.00
Ending Balance Per Reconciliation:			\$141,546.19
Ending Balance Per Bank Statement:	06/30/18		\$141,546.19
* Outstanding Deposits and Credits:	06/30/18		\$0.00
* Outstanding Checks and Charges:	06/30/18		\$0.00
Ending Book Balance:	06/30/18		\$141,546.19

^{*} Outstanding amounts are all outstanding credits and charges dated prior or equal to the Reconciliation date.

BR Checks and Charges Cleared

For the Bank Statement ending: 6/30/18

BDS	Yavapai Cour	nty Treasurer	Bond Debt Service	6-65640-7000		
Date	Document	Description	Mo	dule	Company	Amount
06/30/18	Cash/BDS	Bond & Interest Payment	GL		CHINOV	\$382,665.37
			TOTAL CHECKS	AND C	HARGES CLEARED:	\$382,665.37

7/16/18 9:32:44 AM

Chino Valley Fire District

Page: 1

BR Checks and Charges Outstanding

For the Bank Statement ending:

Date	Document	Description	Module	Company	Amount

TOTAL CHECKS AND CHARGES OUTSTANDING:

7/16/18 9:32:45 AM

Chino Valley Fire District

Page: 1

BR Deposits and Credits Cleared

For the Bank Statement ending: 6/30/18

BDS	Yavapai County Ti	reasurer	Bond Debt Service	Bond Debt Service		
Date	Document	Description		Module	Company	Amount
06/30/18	BDS Cash	Tax & Interest Revenue		GL	CHINOV	\$10,848.74
			TOTAL DEP	OSITS AND C	REDITS CLEARED:	\$10,848.74

7/16/18 9:32:47 AM

Chino Valley Fire District

Page: 1

BR Deposits and Credits Outstanding

For the Bank Statement ending:

Data.	B	Bara dat		•	
Date	Document	Description	Module	Company	Amount

TOTAL DEPOSITS AND CREDITS OUTSTANDING:

7/16/18 9:32:41 AM

Chino Valley Fire District

Bank Reconciliation Register

Document Number	Date	BR Status	Void?	Description	Date Cleared	Amount
MODULE: JOURNAL E	NTRIES FROM	GENERAL L	EDGER			1 <
BANK CONTROL ID: BE	S - YAVAPAI CO	UNTY TREASU	RER			
BDS Cash	06/30/18	Marked	No	Tax & Interest Revenue	07/16/18	\$10,848.74
Cash/BDS	06/30/18	Marked	No	Bond & Interest Payment	07/16/18	\$382,665.37
					SUB TOTAL FOR BANK:	\$393,514.11
					TOTAL FOR MODULE:	\$393.514.11

Page: 1

7/16/18 9:32:39 AM

Chino Valley Fire District

Page: 1

BR Adjustments Report

For the Bank Statement ending:

 Date
 Document
 Description
 GL Account
 Offset Amt
 Adj. Amt

DOCUMENT:

ADJUSTMENT DOCUMENT " TOTAL:

TOTAL FOR ALL ADJUSTMENTS:

Chino Valley Fire District Income Statement

(Original Budget to Actual Comparison) For the period of 6/1/2018 Through 6/30/2018

Fund: (40) Bond Service Fund

			Current Perio	od		Year To Date			
	Account	Actual	Budget	Variance	%	Actual	Budget	Variance	<u>%</u>
Revenues				-					
Real Estate Tax	40420000002	\$8,531.41	\$0.00	\$8,531.41	0.0 %	\$411,915.61	\$0.00	\$411,915.61	0.0 %
Personal Tax Revenue	40420500000	1,056.33	0.00	1,056.33	0.0	10,714.37	0.00	10,714.37	0.0
Net Revenues		\$9,587.74	\$0.00	\$9,587.74	0.0 %	\$422,629.98	\$0.00	\$422,629.98	0.0 %
Income (Loss) from Operation	ns	\$9,587.74	\$0.00	\$9,587.74	0.0 %	\$422,629.98	\$0.00	\$422,629.98	0.0 %
Other Income (Expense)									
Bond Debt Service Interest Revenue	40430000000	\$1,261.00	\$0.00	\$1,261.00	0.0 %	\$20,471.31	\$0.00	\$20,471.31	0.0 %
ADOT & Fish and Game In-Lieu	40435000002	0.00	0.00	0.00	0.0	0.38	0.00	0.38	0.0
Bond Debt Service Principle Payment	40600000000	(315,000.00)	0.00	(315,000.00)	0.0	(315,000.00)	0.00	(315,000.00)	0.0
Bond Debt Service Interest Expense	40610000000	(67,665.37)	0.00	(67,665.37)	0.0	(134,328.27)	0.00	(134,328.27)	0.0
Capital Outlay-Building - OPS	40772030000	(5,310.92)	0.00	(5,310.92)	0.0	(22,889.35)	0.00	(22,889.35)	0.0
Capital OutLay-Vehicles/OPS	40773030000	(208.55)	0.00	(208.55)	0.0	(259,190.97)	0.00	(259,190.97)	0.0
Capital Outlay-Vehicles/OPS Non Capital	40773130000	0.00	0.00	0.00	0.0	(609,867.97)	0.00	(609,867.97)	0.0
Total Other Income (Expense)	_	\$(386,923.84)	\$0.00	\$(386,923.84)	0.0 %	\$(1,320,804.87)	\$0.00	\$(1,320,804.87)	0.0 %
Net Income (Loss)	_	\$(377,336.10)	\$0.00	\$(377,336.10)	0.0 %	\$(898,174.89)	\$0.00	\$(898,174.89)	0.0 %

7/16/18 9:32:54 AM

Chino Valley Fire District

Balance Sheet As of 6/30/2018

Fund: (40) Bond Service Fund Account: (1105) Not Defined

Assets

Current Assets Bond Debt Service	\$141,546.19	
Total Current Assets		,546.19
Total Assets	\$141	,546.19
Total Liabilities and Net Assets		\$0.00

GL Account Ledger - Detail By Period

6/1/2018 through 6/30/2018

Batch	Journal	Entry #	Date	Job	Document	Description	Debits	Credits	Balance
40.1105.	0.0.000		BOND D	EBT SERVIC					\$513,362.82
1964	GJ	142870	06/30/18	}	BDS Cash	Tax & Interest Revenue	10,848.74	-	524,211.56
1965	GJ	142874	06/30/18	}	Cash/BDS	Bond & Interest Payment		382,665.37	141,546.19
						BOND DEBT SERVICE TOTALS:	\$10,848.74	\$382,665.37	\$141,546.19
						TOTAL OF LEDGER:	\$10,848.74	\$382,665.37	\$141,546.19

GL Trial Balance Worksheet For The Period of 6/1/2018 through 6/30/2018

Balances

Account	Description		Beginning	Debits	Credits	Ending	Adjustments
10.1100.0.0.000	Cash with Yavapai County		\$0.00	\$90,835.78	\$263,154.87	(\$172,319.09)	
		TOTALS:	\$0.00	\$90,835.78	\$263,154.87	(\$172,319.09)	

^{*} Inactive accounts are marked and appear in grey.

CHINO VALLEY FIRE DISTRICT BOND 2007 ACCOUNT: 6-65640-0000 BANK RECONCILIATIONJUNE \$4, 2018

Reconciliation:	enter de la company	Call To Control	Bank Statement Bal	ance:	
Beginning Balance (CVFD):	\$	584,874.76	Balance Per Bank:	\$	582,005.29
Deposits:	\$	•	Outstanding checks		
Disbursements:	\$	(2,869.47)			
Interest Income:	\$	-			
Checks:	\$	•			
Transfer from Investment Account:	\$	-			
Ending Balance:	\$	582,005.29	Ending Balance:	\$	582,005.29
Difference Between Balances:	\$	•			
Deposits Per Bank Statement:					
Deposits:					
Real Estate Taxes:	\$	-			
Personal Property Taxes:	\$	-			
Bond Proceeds:	\$	-			
ADOT & Fish & Game In Lieu	\$	-			
Ending Balance:	\$	•			
Reconciliation Approved By:	Scott Freitag, Fl	re Chief		7/10	-/18
Reconciliation Reviewed By:	David Tharp, As	sistant Chief of Admir	January atton	7/16	/18
Reconciliation Prepared By:	Desplie Spingol	a. Finance Manager	porncello	7:/(6.18

7/05/18 16:10:19		Yavapai County Treasus Monthly Statement	er		ac 5820	TR046DSR C00623
* Account Number: 6-65640-0000	Chino Valley Fire Dis	t Bond Fund	Date Ran	ge: 6/01/2018 ******	to 6/30/2018	Page: 3
Begin Balance: Income : LOC Advance .: Expense : LOC Payments : Cash Balance :	(Period) 584,874.76 .00 .00 2,869.47- .00 582,005.29	(Y-T-D) 71,303.20 1,400,000.38 .00 889,298.29- .00 582,005.29	LOC : Out : End :	.00 .00 582,005.29		180,403.54 161,785.98 311.74- 18,305.82
Transaction Summary By Source Source Description		Beginning Balance	:	584,874.76 Monthly	71,303.20 Yearly	
07376 Transfer in 37130 ADOT & Fish and Game in- 91032 Warrants Redeemed	lieu			.00 .00 2,869.47-	1,400,000.00 .38 889,298.29	
		Ending Balance	s:	582,005.29	582,005.29	8

7/05/18				Yavapai County Treasurer Monthly Statement						TR046DSR C00623
* Accour	nt Numbe	r: 6-65640-0000	Chino Valley	Fire Dist	Bond Fun	d Date R	ange: 6	/01/2018 *****	to 6/30/	/2018 Page: 1
		T I O N S Description				Notes		Begin	Balance:	584,874.76 Debits/Credits
6/25	91032	Warrants Redeemed Warrants Redeemed Warrants Redeemed				PAID WARRANTS PAID WARRANTS PAID WARRANTS		ī	.000015327 .000015339 .000015342	208.55- 10.92- 2,650.00-
	End	ling Debit Totals:	2,869.	47- Endi	ng Credit	Totals:	.00	Ending	Balance:	582,005.29

7/05/18 16:10:19	Yavapai County Treasurer Monthly Statement							
* Account Number: 6-	-65640-0000 C	hino Valley F:	ire Dist Bond F	und ******	Date Range: 6	/01/2018 to	6/30/2018 *******	Page: 2
Account Fund Sta	at Payee			Warrant	Amount	Issue Date	Date	Voucher
6-65640-0000 656 PAI 6-65640-0000 656 PAI 6-65640-0000 656 PAI Status Subtotal : Fund Subtotal :	ID /	3 3	2,869.47 2,869.47	00000343 00000344 00000345	2,650.00 10.92 208.55	6/04/2018 6/18/2018 6/16/2018	6/26/2018 6/25/2018 6/19/2018	
Total Paid Warrants: Total Outstanding. : Total Void Warrants: Total Registered . :		3 1	2,869.47 2,650.00 .00					

Bank Reconciliation Summary

For the Bank Statement ending: 6/30/2018

BANK CONTROL ID: BF - YAVAPAI COUNTY TREASU	JRER	DESC: BOND FUND WARRANT 2007	ACCOUNT NO: 6-65640-0000
Beginning Balance:	06/01/18		\$584,874.76
Deposits and Credits:			\$0.00
Checks and Charges:			(\$2,869.47)
Adjustments:			\$0.00
Ending Balance Per Reconciliation:			\$582,005.29
Ending Balance Per Bank Statement:	06/30/18		\$582,005.29
* Outstanding Deposits and Credits:	06/30/18		\$0.00
* Outstanding Checks and Charges:	06/30/18		(\$2,650.00)
Ending Book Balance:	06/30/18		\$579,355.29

^{*} Outstanding amounts are all outstanding credits and charges dated prior or equal to the Reconciliation date.

BR Checks and Charges Cleared

For the Bank Statement ending: 6/30/18

BF	Yavapai County Treasurer		ond Fund Warrant 2007		6-65640-0000	
Date	Document	Description	Module	Company	Amount	
06/04/18	79000343	Engineering & Testing Consult	AP	CHINOV	\$2,650.00	
06/18/18	79000344	A&E Reprographics	AP	CHINOV	\$10.92	
06/18/18	79000345	Chase Card Services	AP	CHINOV	\$208.55	
			TOTAL CHECKS AND C	HARGES CLEARED:	\$2,869.47	

Yavapai County Treasurer

BF

Page: 1

6-65640-0000

Chino Valley Fire District

BR Checks and Charges Outstanding

For the Bank Statement ending: 6/30/18

			•	,	·
Date	Document	Description	Module Module	Company	Amount
06/18/18	79000346	Headwaters Architecture, P.C.	AP	CHINOV	\$2,650.00
			TOTAL CHECKS AND CHA	RGES OUTSTANDING:	\$2,650.00

Bond Fund Warrant 2007

BR Deposits and Credits Cleared For the Bank Statement ending:

D-4-	D	-		•	
Date	Document	Description	Module	Company	Amount

TOTAL DEPOSITS AND CREDITS CLEARED:

7/16/18 9:44:00 AM

Chino Valley Fire District

Page: 1

BR Deposits and Credits Outstanding

For the Bank Statement ending:

Date Document Description Module Company Amount

TOTAL DEPOSITS AND CREDITS OUTSTANDING:

Bank Reconciliation Register

Document Number	Date	BR Status	Void?	Description	Date Cleared	Amount
MODULE: CHECKS FR	OM ACCOUNT	S PAYABLE				
BANK CONTROL ID: BF	- YAVAPAI COU	NTY TREASUR	ER			
79000343	06/04/18	Marked	No	Engineering & Testing Consult	07/16/18	\$2,650.00
79000344	06/18/18	Marked	No	A&E Reprographics	07/16/18	\$10.92
79000345	06/18/18	Marked	No	Chase Card Services	07/16/18	\$208.55
79000346	06/18/18	Retrieved	No	Headwaters Architecture, P.C.		\$2,650.00
					SUB TOTAL FOR BANK:	\$5,519.47
					TOTAL FOR MODULE:	\$5,519,47

Page: 1

7/16/18 9:43:53 AM

Chino Valley Fire District

BR Adjustments Report For the Bank Statement ending:

GL Account Offset Amt Adj. Amt

Page: 1

DOCUMENT:

Document

Description

Date

ADJUSTMENT DOCUMENT " TOTAL:

TOTAL FOR ALL ADJUSTMENTS:

Income Statement

(Original Budget to Actual Comparison)
For the period of 6/1/2018 Through 6/30/2018

Fund: (40) Bond Service Fund

	Current Period					Year To Date				
	Account	Actual	Budget	Variance	%	Actual	Budget	Variance	%	
Revenues										
Real Estate Tax	40420000002	\$8,531.41	\$0.00	\$8,531.41	0.0 %	\$411,915.61	\$0.00	\$411,915.61	0.0 %	
Personal Tax Revenue	40420500000	1,056.33	0.00	1,056.33	0.0	10,714.37	0.00	10,714.37	0.0	
Net Revenues		\$9,587.74	\$0.00	\$9,587.74	0.0 %	\$422,629.98	\$0.00	\$422,629.98	0.0 %	
Income (Loss) from Operation	ns	\$9,587.74	\$0.00	\$9,587.74	0.0 %	\$422,629.98	\$0.00	\$422,629.98	0.0 %	
Other Income (Expense)										
Bond Debt Service Interest Revenue	40430000000	\$1,261.00	\$0.00	\$1,261.00	0.0 %	\$20,471.31	\$0.00	\$20,471.31	0.0 %	
ADOT & Fish and Game In-Lieu	40435000002	0.00	0.00	0.00	0.0	0.38	0.00	0.38	0.0	
Bond Debt Service Principle Payment	40600000000	(315,000.00)	0.00	(315,000.00)	0.0	(315,000.00)	0.00	(315,000.00)	0.0	
Bond Debt Service Interest Expense	40610000000	(67,665.37)	0.00	(67,665.37)	0.0	(134,328.27)	0.00	(134,328.27)	0.0	
Capital Outlay-Building - OPS	40772030000	(5,310.92)	0.00	(5,310.92)	0.0	(22,889.35)	0.00	(22,889.35)	0.0	
Capital OutLay-Vehicles/OPS	40773030000	(208.55)	0.00	(208.55)	0.0	(259,190.97)	0.00	(259,190.97)	0.0	
Capital Outlay-Vehicles/OPS Non Capital	40773130000	0.00	0.00	0.00	0.0	(609,867.97)	0.00	(609,867.97)	0.0	
Total Other Income (Expense)		\$(386,923.84)	\$0.00	\$(386,923.84)	0.0 %	\$(1,320,804.87)	\$0.00	\$(1,320,804.87)	0.0 %	
Net Income (Loss)	_	\$(377,336.10)	\$0.00	\$(377,336.10)	0.0 %	\$(898,174.89)	\$0.00	\$(898,174.89)	0.0 %	

7/16/18 9:44:08 AM

Chino Valley Fire District

Balance Sheet As of 6/30/2018

Fund: (40) Bond Service Fund Account: (1250) Not Defined

Assets

Current Assets Bond Fund Account	\$ 579.355.29		
Total Current Assets	<u></u>	\$579,355.29	
Total Assets		\$579,355.29	
Total Liabilities and Net Assets		\$0.00	

GL Account Ledger - Detail By Period

6/1/2018 through 6/30/2018

Batch	Journal	Entry #	Date	Job	Document	Description	Debits	Credits	Balance
40.1250.	0.0.000		BOND F	UND ACCOU	INT				\$584,874.76
1958	CD	142840	06/04/18	ı	79000343	Engineering & Testing Consult - Cash Disbursement ENTECO	-	2,650.00	582,224.76
1961	CD	142853	06/18/18	i	79000344	A&E Reprographics - Cash Disbursement AEREPR	-	10.92	582,213.84
1961	CD	142857	06/18/18	:	79000345	Chase Card Services - Cash Disbursement CHCASE	-	208.55	582,005.29
1961	CD	142861	06/18/18	i e	79000346	Headwaters Architecture, P.C Cash Disbursement HEAARC	•	2,650.00	579,355.29
						BOND FUND ACCOUNT TOTALS:	\$0.00	\$5,519.47	\$579,355.29
						TOTAL OF LEDGER:	\$0.00	\$5,519.47	\$579,355.29

GL Trial Balance Worksheet For The Period of 6/1/2018 through 6/30/2018

Balances

Account	Description	Begi	ning Debits	Credits	Ending	Adjustments		
40.1250.0.0.000	Bond Fund Account	\$584,8	4.76 \$0.00	\$5,519.47	\$579,355.29			
		TOTALS: \$584,8	4.76 \$0.00	\$5,519.47	\$579,355.29			

^{*} Inactive accounts are marked and appear in grey.

Bids for Auditing Services - CAFMA, CYFD and CVFD

Auditing Company	F	iscal Year 2018	Fiscal Year 2019		Fiscal Year 2020	Fire Organization	Total Agency Cost	
Henry + Horne	\$	24,000.00	\$ 24,000.00	\$	24,000.00	CAFMA	\$	72,000
Henry + Horne	\$	4,000.00	\$ 4,000.00	\$	4,000.00	CVFD	\$	12,000
Henry + Horne	\$	4,000.00	\$ 4,000.00	\$	4,000.00	CYFD	\$	12,000
				Total 3 year auditing cost for all Agencies			\$	96,000
ATLAS CPAs	\$	24,000	\$ 25,000	\$	26,000	CAFMA	\$	75,000
ATLAS CPAs	\$	4,000	\$ 4,200	\$	4,500	CVFD	\$	12,700
ATLAS CPAs	\$	5,500	\$ 5,700	\$	6,000	CYFD	\$	17,200
				Т	Total 3 year auditing cost for all Agencies			104,900
Hinton Burdick	\$	22,200	\$ 22,866	\$	23,552	CAFMA	\$	68,618
Hinton Burdick	\$	6,900	\$ 7,107	\$	7,320	CVFD	\$	21,327
Hinton Burdick	\$	6,900	\$ 7,107	\$	7,320	CYFD	\$	21,327
				Total 3 year auditing cost for all Agencies		\$	111,272	

WHEN RECORDED, MAIL TO:

Chino Valley Fire District 8603 E. Eastridge Drive Prescott Valley, Arizona 86314

CAPTION OF DOCUMENT:

RESOLUTION 2018-04

ANNEXATION OF SUNDT PROPERTY

PARCEL 305-01-005S

CHINO VALLEY FIRE DISTRICT

Resolution No. 2018-04

Annexation – Sundt - Parcel 305-01-005S – 1650 E Prescott Ranch Road

A FORMAL RESOLUTION OF THE ELECTED BOARD OF THE CHINO VALLEY FIRE DISTRICT ORDERING A CHANGE OF THE FIRE DISTRICT BOUNDARIES TO INCLUDE THAT PROPERTY DESCRIBED IN EXHIBIT "A" AS ATTACHED HERETO;

WHEREAS, Chino Valley Fire District Governing Board has been presented with a valid request for annexation of the area of the property described in Exhibit "A" as attached hereto, requesting that said property be annexed into the jurisdictional boundaries of the District; and

WHEREAS, the subject property is located within Yavapai County and is contiguous to the boundaries of Chino Valley Fire District as shown on the map attached hereto as Exhibit "B"; and

WHEREAS, all other pertinent requirements of A.R.S. § 48-262 have been addressed and met according to law; and

WHEREAS, the Chino Valley Fire District Board has determined that the inclusion of the subject property within the boundaries of the Chino Valley Fire District will benefit the Chino Valley Fire District and the property owner.

NOW THEREFORE, BE IT RESOLVED that the Fire District Board of Directors does hereby find that the proposed annexation satisfies the requirements of A.R.S. § 48-262(I), and does herby order the change to its boundaries to include the area described above, as more specifically set forth in the attached legal description Exhibit "A" and map Exhibit "B".

APPROVED AND ADOPTED this 23rd day of July, 2018

Fire Board Chairperson	Fire Board Clerk	-
Chino Valley Fire District	Chino Valley Fire District	

Exhibit A

All that portion of Section 26, Township 18 North, Range 2 West of the Gila and Salt River Base and Meridian, Yavapai County, Arizona, described as follows:

COMMENCING at the North quarter corner of Section 26 marked with a General Land Office brass capped monument;

thence South 89°48'26" East, 688.00 feet along the North line of Section 26;

thence South 00°00'25" East, 493.91 feet to a point;

thence South 26°41'26" West, 1299.68 feet to the TRUE POINT OF BEGINNING;

thence South 26°41'26" West, 177.59 feet to a point;

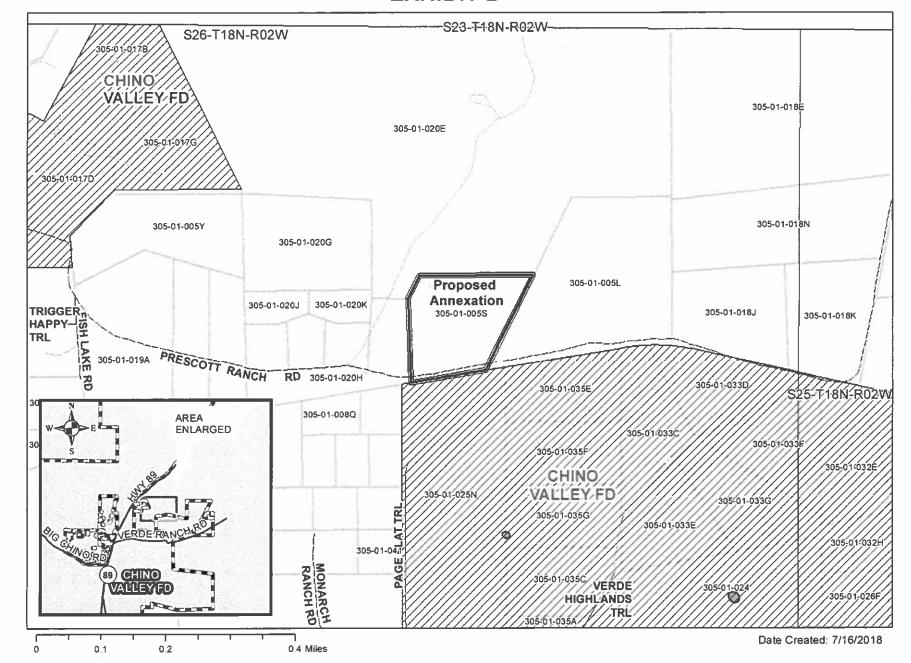
thence South 02°18'01" East, 555.44 feet to a point on the Northerly right of way of the abandoned Atchison, Topeka and Santa Fe Railroad;

thence North 79°40'14" East, 509.50 feet along said Northerly right of way to a point;

thence North 26°41'26" East, 696.63 feet to a point;

thence South 89°59'35" West, 756.67 feet to the TRUE POINT OF BEGINNING.

EXHIBIT B



JUN 1 4 2018 Chino Valley Fire District Governing Board 8555 E. Yavapai Road Prescott Valley, AZ 86314 Dear Chairman, As per A.R.S. §48-262(H), I would like to request my property to be included into the boundaries of the Chino Valley Fire District. My property is adjacent to your current boundaries and is more specifically described as: Parcel # 305010055 Section/Township/Range Prescott Ranch Rd, F Physical Address: 1650 E I appreciate your consideration on this matter and look forward to hearing from you. eter D. & Syndt L. Syndt Print Name Mailing Address: PO Paulden AZ 86334 Number of people living in this home: A copy of the legal description of this property must be included with application. Signature of Applicant Signature of Co-Applicant For Office Use Only Verification: Is property contiguous to current CVFD property?

Date application received: