AGENDA

Central Arizona Fire and Medical Authority Central Yavapai Fire District Board of Directors CY Regular Meeting Tuesday, March 5, 2019, 4:00 pm - 5:00 pm Central Arizona Fire and Medical Authority, Administration, 8603 E. Eastridge Drive, Prescott Valley

NOTICE OF MEETING

Pursuant to A.R.S. § 38-431.02, notice is hereby given to the members of the Central Yavapai Fire District Board of Directors and the general public that the **Central Yavapai Fire District** will hold a meeting open to the public on **Tuesday**, **March 5, 2019 at 4:00 p.m.** The meeting will be held at **Central Arizona Fire and Medical Authority, Administration**, **8603 E. Eastridge Drive, Prescott Valley, Arizona.** The Board may vote to go into Executive Session on any agenda item, pursuant to A.R.S. §38-431.03(A)(3) for discussion and consultation for legal advice with the District's Attorney on matters as set forth in the agenda item. The following topics and any variables thereto, will be subject to Board consideration, discussion, approval, or other action. All items are set for possible action.

- 1. CALL TO ORDER / ROLL CALL OF BOARD MEMBERS
- 2. PLEDGE OF ALLEGIANCE
- 3. CALL TO THE PUBLIC

In accordance with A.R.S. §38-431.01(H) and as a matter of policy, the Central Yavapai Fire District Board has decided to allow public comments as time permits. Therefore, those wishing to address the Board regarding an issue within the jurisdiction of this public body may do so in an orderly manner that includes completing a Call to the Public Form and submitting it to staff for the record. If a written statement is being read, please provide a copy to ensure it is entered into the record accurately. Individuals will be limited to speak for three (3) minutes and Call to the Public shall not exceed 15 minutes per meeting.

4. CONSENT AGENDA

All matters listed under consent agenda are considered to be routine by the Central Yavapai Fire District Board and will be enacted by one motion. There will be no separate discussion on these items. Any item may be removed by a Board member and will be considered separately for motion, discussion and action.

- A. Approve Regular Session Minutes January 28, 2019
- B. Approve General Fund Financial Statements
- C. Approve Bond Debt Service Financial Statements
- D. Approve Transfer of January Revenues from Central Yavapai Fire District to Central Arizona Fire and Medical Authority in the Amount of \$430,836.52
- 5. VOTE TO GO INTO EXECUTIVE SESSION
 - A. Personnel Matters Pursuant to A.R.S. §38-431.03(A)(1) Re: Interview Board of Director Candidates
 - John Aten Michael Ellegood Cynthia Gentle Kathryn Giles Chris Kuknyo Jacob Smith Michael Whiting
- 6. NEW BUSINESS
 - A. Motion, Discussion, and Action Related to Selection of New Board Member
- 7. ADJOURNMENT

Disabled persons needing reasonable accommodations should call 928-772-7711 prior to the scheduled meeting.

MINUTES

Central Arizona Fire and Medical Authority Central Yavapai Fire District Board of Directors CY Regular Meeting Monday, January 28, 2019, 4:30 pm - 5:00 pm Central Arizona Fire and Medical Authority, Administration, 8603 E. Eastridge Drive, Prescott Valley

** REVISED **

In Attendance

Dane Beck; Darlene Packard; Dave Tharp; Jeff Wasowicz; Laura Mowrer; Matt Zurcher; Nicolas Cornelius; Scott A Freitag; Susanne Dixson

NOTICE OF MEETING

Pursuant to A.R.S. § 38-431.02, notice is hereby given to the members of the Central Yavapai Fire District Board of Directors and the general public that the **Central Yavapai Fire District** will hold a meeting open to the public on **Monday, January 28, 2019 at 4:30 p.m.** The meeting will be held at **Central Arizona Fire and Medical Authority, Administration, 8603 E. Eastridge Drive, Prescott Valley, Arizona.** The Board may vote to go into Executive Session on any agenda item, pursuant to A.R.S. §38-431.03(A)(3) for discussion and consultation for legal advice with the District's Attorney on matters as set forth in the agenda item. The following topics and any variables thereto, will be subject to Board consideration, discussion, approval, or other action. All items are set for possible action.

1. CALL TO ORDER / ROLL CALL OF BOARD MEMBERS

Chair Zurcher called the Central Yavapai Fire District Board meeting to order on January 28, 2019 at 4:30 p.m. Attorney Cornelius attended telephonically.

Attorney comends attended telephonik

2. PLEDGE OF ALLEGIANCE

Chair Zurcher led the Pledge of Allegiance.

3. CALL TO THE PUBLIC

In accordance with A.R.S. §38-431.01(H) and as a matter of policy, the Central Yavapai Fire District Board has decided to allow public comments as time permits. Therefore, those wishing to address the Board regarding an issue within the jurisdiction of this public body may do so in an orderly manner that includes completing a Call to the Public Form and submitting it to staff for the record. If a written statement is being read, please provide a copy to ensure it is entered into the record accurately. Individuals will be limited to speak for three (3) minutes and Call to the Public shall not exceed 15 minutes per meeting.

No public comments.

4. CONSENT AGENDA

All matters listed under consent agenda are considered to be routine by the Central Yavapai Fire District Board and will be enacted by one motion. There will be no separate discussion on these items. Any item may be removed by a Board member and will be considered separately for motion, discussion and action.

- A. Approve Regular Session Minutes December 20, 2018
- B. Approve General Fund Financial Statements
- C. Approve Bond Debt Service Financial Statements
- D. Approve Transfer of \$1,000,000 from Central Yavapai Fire District to Central Arizona Fire and Medical Authority. Due to unbudgeted expenses related to the ACE lawsuit, \$90,873.64 is being withheld from transfer.
- E. Approve Annexation and Resolution 2019-01, Kerr Parcel 306-01-078D

- F. Approve Annexation and Resolution 2019-02 LLM IRA Investments Parcel 306-01-078E
- G. Approve Annexation and Resolution 2019-03 Faisst Enterprises Parcel 306-01-078A
- H. Approve Annexation and Resolution 2019-04 Santa Fe Springs Investments Parcel 306-01-078B

Director Wasowicz asked that Item D. be removed.

Motion to approve Consent Agenda Items A, B, C, E, F, G, and H.

Move: Darlene Packard Second: Jeff Wasowicz Status: Passed

Yes: Darlene Packard, Jeff Wasowicz, Matt Zurcher, Dane Beck

Item D. Approve Transfer of \$1,000,000 from Central Yavapai Fire District to Central Arizona Fire and Medical Authority. Due to unbudgeted expenses related to the ACE lawsuit, \$90,873.64 is being withheld from transfer.

Director Wasowicz explained that he has not been attending the meetings related to the ACE lawsuit; therefore, he wants to abstain from the vote.

Attorney Cornelius advised that Director Wasowicz has not been attending the meetings, because he is connected to Fain, one of the parties.

Chief Tharp explained that the collected revenue is normally transferred directly to CAFMA. We only had \$5,000 budgeted for legal expenses and have exceeded that by \$32,385 related to the ACE lawsuit. The amount that is being withheld becomes a liability; however, it is needed to pay the legal expenses in order to not overdraw the account. Chief Tharp stated that we are hopeful that the ACE lawsuit will end soon, and then the funds would be included in a future transfer.

Attorney Cornelius advised that there was a substantial outlay last year for legal expenses; however, we expect a large portion of expenses to be reimbursed upon the lawsuit being settled.

Chief Tharp explained that routine legal expenses should be much less; Chino Valley's legal expenses last year were only \$3,800.

Motion for Item D.

Move: Darlene Packard Second: Dane Beck Status: Passed

Yes: Darlene Packard, Matt Zurcher, Dane Beck

Abstain: Jeff Wasowicz

5. VOTE TO GO INTO EXECUTIVE SESSION

A. Legal Advice Pursuant to A.R.S. §38-431.03(A)(3) and Instruction to District Legal Counsel Pursuant to A.R.S. §38-431.03(A)(4) Re: Training Center Drainage

The Board stayed in Public Session.

Attorney Cornelius advised the Board that the Army Corps of Engineers approved the Erie Plan for remediation. The Corps is requesting the parties purchase one acre of habitat in Yavapai County, and they provided contact information for ACE/BlueScope to pursue that. The matter should move rapidly for final resolution. The legal fees and costs should go down substantially once we have a final agreement. If something goes wrong under the agreement, that is a separate law suit.

B. Legal Advice Pursuant to A.R.S. §38-431.03(A)(3) Regarding Filling Board Vacancy

The Board remained in Public Session.

Attorney Cornelius advised the Board that they can provide guidance to staff and counsel about how they want to proceed. He mentioned there might be a Board quorum issue next month that needs to be considered.

6. OLD BUSINESS

A. Motion, Discussion, and Action Related to Training Center Drainage Issues

Chair Zurcher directed Attorney Cornelius to proceed.

- 7. NEW BUSINESS
 - A. Presentation, Discussion and Acceptance of Fiscal Year 2018 Audit Report as Presented by Henry+Horne

Brian Hemmerle with Henry+Horne presented the Fiscal Year ending June 30, 2018 Audit. He explained that the District has materially stated their financial statements in accordance with generally accepted general and governmental accounting standards. The tax levied compared to related debt expenditures were reviewed. There were no findings; it was a clean report, unmodified opinion. There were no noted weaknesses or inefficiencies.

Chief Tharp advised the Board that if they have questions, they may present them to him. He also stated that the District's CPA will provide a financial overview at the next Board meeting.

Mr. Hemmerle confirmed that if fraud is found during the audit, it is reported to the Arizona State Auditor General. He stated that there was no fraud or waste found. He explained that there was a new accounting standard this year that required reporting of other post employment health benefits; this caused an additional \$270,000 liability.

Motion to accept the Fiscal Year 2018 Audit report as presented.

Move: Jeff Wasowicz Second: Darlene Packard Status: Passed

Yes: Darlene Packard, Jeff Wasowicz, Matt Zurcher, Dane Beck

B. Motion, Discussion, and Action Related to Filling Board Vacancy

The Board discussed the process for filling the Board vacancy and directed staff to make applications available on the website and at Administration. The deadline for applications to be submitted is 5:00 p.m. February 26, 2019. The Board will hold a Board meeting and conduct interviews on Tuesday, March 5, 2019 at 4:00 p.m. at the Administration building on Eastridge Drive.

Applicants must live within Central Yavapai Fire District boundaries and be a registered voter.

Attorney Cornelius advised the Board that they may meet quarterly as long as the public is notified that the February meeting is cancelled due lack of a Board quorum.

C. *Motion, Discussion, and Action Related to Appointing Reserve Pension Board Member

Chief Tharp informed the Board that due to the vacancy created by Director Tom Steele, another Board member needs to be appointed to the Reserve Pension Board. He explained that the bylaws require two CYFD Board members, and Director Packard is currently on the Board. Chief Tharp shared the requirements and average time required; the Board meets quarterly on the third Thursday of the month at 10:00 am, and the meetings are relatively short with the next meeting scheduled for April.

Director Wasowicz volunteered for the position.

Motion to appoint Director Wasowicz to the Reserve Pension Board.

Move: Darlene Packard Second: Dane Beck Status: Passed

Yes: Darlene Packard, Jeff Wasowicz, Matt Zurcher, Dane Beck

8. ADJOURNMENT

Motion to adjourn at 5:04 p.m.

Move: Darlene Packard Second: Dane Beck Status: Passed

Yes: Dane Beck, Darlene Packard, Jeff Wasowicz, Matt Zurcher

Clerk / Date

The Central Yavapai Fire District Board of Directors have reviewed and approved the following financial documents to include Income Statements, Balance Sheets, and Bank Reconciliations with supporting documents, Revenue and Expenditure Graphs, and Cash Flow Projections in compliance with A.R.S. § 48-805, 807.

CYFD General Fund

CYFD Bond Debt Service

Fire Board Chairperson

Date

Fire Board Clerk

Date

CENTRAL YAVAPAI FIRE DISTRICT CHECK RECONCILIATION JANUARY, 2019

Reconciliation:	
Beginning Balance:	\$ 1,067,528.98
Deposits:	\$ 427,947.46
Transfer Out - Fire Authority:	\$ (1,000,000.00)
Transfer In - CAFMA:	\$ -
Disbursements:	\$ (3,174.61)
Fire District Deposit	\$ 2,889.06
Error made by County Treasurer	
Ending Balance:	\$ 495,190.89
Difference Between Balances:	\$ -

Bank Statement Balance:	
Balance Per Bank:	\$ 497,211.89
Outstanding Checks:	\$ (2,021.00)
Outstanding Deposits:	\$ -
Adjustments: Treasurer's Error 8/31	
Voided Checks:	\$ -
Ending Balance:	\$ 495,190.89
G/L Ending Balance:	\$ 495,190.89

Deposits Per Bank Statement:	
Real Estate Taxes:	\$ 409,939.01
Personal Property Taxes:	\$ 6,818.05
Fire District Assistance Tax:	\$ 11,148.67
Interest Income:	\$ 41.73
Transfer to CAFMA:	\$ 1,000,000.00
NSF Check Returned:	\$ -
Adjustments (Warrants Issued):	\$ -
Error made by County Treasurer	

Ending Balance:

\$ 1,427,947.46

Bank Reconciliation Register:		
Checks From Accounts Payable:	\$	3,174.61
Checks From Payroll:	\$	-
Total Checks:	¢	2 174 41
Total Checks.	Þ	3,174.61
Deposits From Accounts Receivable:	\$	2,889.06
Journal Entries From General Ledger:	\$	1,427,947.46
Outstanding Transfer		
Outstanding Deposit:		
Ending Balance:	\$	1,427,947.46

Reconciliation Approved By:

Scott Freitag, Fire Chief

Scott A Freitag

Reconciliation Reviewed By:

Dave Tharp

Digitally signed by Dave Tharp Date: 2019.02.11 15:29:59 -07'00'

Digitally signed by Scott A Freitag

Date: 2019.02.11 17:39:51 -07'00'

David Tharp, Assistant Chief of Administration

Reconciliation Prepared By:

Debbie Spingola, Finance Manager

Digitally signed by Debbie S. Spingola Date: 2019.02.11 12:21:26 -07'00'

Central Yavapai Fire District General Fund Tax Collection Information

	FY 07-08	FY 08-09	FY 09-10	FY 10-11	FY 11-12	FY 12-13	FY 13-14	FY 14-15	FY 15-16	FY 16-17	FY 17-18	FY 18-19
Total Levy	\$11,846,174	\$13,463,373	\$13,408,327	\$13,409,077	\$12,030,906	\$11,565,704	\$11,463,180	\$12,355,859	\$13,284,318	\$14,116,233	\$16,282,904	\$16,529,780
Month	Collected											
July	\$87,156	\$110,039	\$132,171	\$160,816	\$97,118	\$98,218	\$49,130	\$52,496	\$78,757	\$50,468	\$47,993	\$48,809
%	1.8561%	0.8173%	0.986%	1.199%	0.807%	0.849%	0.429%	0.425%	0.593%	0.358%	0.295%	0.295%
% To Date	1.8561%	0.8173%	0.9857%	1.1993%	0.8072%	0.8492%	0.4286%	0.4249%	0.5929%	0.3575%	0.2947%	0.2953%
August	\$29,493	\$43,363	\$54,230	\$67,211	\$67,725	\$53,505	\$31,390	\$16,334	\$33,291	\$26,519	\$25,442	\$29,028
%	0.8204%	0.3221%	0.404%	0.501%	0.563%	0.463%	0.274%	0.132%	0.251%	0.188%	0.156%	0.176%
% To Date	2.6765%	1.1394%	1.3902%	1.7005%	1.3702%	1.3118%	0.7024%	0.5571%	0.8435%	0.5454%	0.4510%	0.4709%
September	\$43,626	\$107,451	\$54,153	\$117,450	\$77,250	\$838,823	\$648,107	\$1,095,501	\$1,245,953	\$789,429	\$768,730	\$136,335
%	0.6101%	0.7981%	0.404%	0.876%	0.642%	7.253%	5.654%	8.866%	9.379%	5.592%	4.721%	0.825%
% To Date	3.2866%	1.9375%	1.7941%	2.5764%	2.0123%	8.5645%	6.3562%	9.4233%	10.2226%	6.1377%	5.1721%	1.2957%
October	\$4,532,443	\$5,218,751	\$4,889,830	\$4,830,888	\$3,857,770	\$4,051,242	\$3,652,128	\$4,537,288	\$4,753,774	\$3,589,494	\$6,179,209	\$6,735,649
%	29.4660%	38.763%	36.469%	36.027%	32.065%	35.028%	31.860%	36.722%	35.785%	25.428%	37.949%	40.749%
% To Date	32.7526%	40.7001%	38.2627%	38.6034%	34.0777%	43.5926%	38.2159%	46.1451%	46.0074%	31.5659%	43.1211%	42.0442%
November	\$1,445,614	\$1,464,437	\$1,810,813	\$1,771,286	\$2,173,940	\$1,136,001	\$1,662,046	\$776,001	\$1,053,509	\$3,154,358	\$1,286,322	\$2,208,068
%	23.1259%	10.877%	13.505%	13.210%	18.070%	9.822%	14.499%	6.280%	7.930%	22.346%	7.900%	13.358%
% To Date	55.8785%	51.5773%	51.7678%	51.8130%	52.1474%	53.4147%	52.7149%	52.4255%	53.9379%	53.9115%	51.0210%	55.4024%
December	\$518,402	\$653,937	\$804,068	\$703,572	\$598,094	\$657,523	\$682,390	\$822,849	\$847,617	\$896,697	\$987,194	\$1,064,960
%	2.8328%	4.8572%	5.9968%	5.2470%	4.9713%	5.6851%	5.9529%	6.6596%	6.3806%	6.3522%	6.0628%	6.4427%
% To Date	58.7113%	56.4344%	57.7646%	57.0600%	57.1187%	59.0998%	58.6678%	59.0851%	60.3185%	60.2637%	57.0837%	61.8450%
January	\$418,982	\$429,557	\$418,693	\$440,523	\$471,527	\$316,971	\$345,369	\$323,603	\$302,609	\$368,574	\$609,745	\$416,757
%	2.5007%	3.1906%	3.1226%	3.2853%	3.9193%	2.7406%	3.0129%	2.6190%	2.2779%	2.6110%	3.7447%	2.5212%
% To Date	61.2120%	59.6250%	60.8872%	60.3453%	61.0380%	61.8405%	61.6806%	61.7041%	62.5964%	62.8747%	60.8284%	64.3663%
February	\$364,994	\$418,260	\$491,337	\$579,652	\$452,569	\$404,624	\$354,364	\$337,873	\$351,342	\$394,891	\$350,747	\$0
%	2.5771%	3.1067%	3.6644%	4.3228%	3.7617%	3.4985%	3.0913%	2.7345%	2.6448%	2.7974%	2.1541%	0.0000%
% To Date	63.7891%	62.7317%	64.5516%	64.6681%	64.7997%	65.3389%	64.7719%	64.4386%	65.2412%	65.6721%	62.9825%	64.3663%
March	\$535,404	\$589,848	\$622,420	\$585,713	\$469,035	\$388,803	\$444,942	\$486,368	\$526,700	\$606,436	\$629,128	\$0
%	2.2141%	4.3811%	4.6420%	4.3680%	3.8986%	3.3617%	3.8815%	3.9363%	3.9648%	4.2960%	3.8637%	0.0000%
% To Date	66.0032%	67.1128%	69.1937%	69.0361%	68.6983%	68.7006%	68.6534%	68.3749%	69.2061%	69.9681%	66.8462%	64.3663%
April	\$2,612,277	\$3,055,585	\$3,015,293	\$3,016,004	\$2,866,023	\$2,744,532	\$2,658,334	\$3,204,400	\$3,444,316	\$3,343,070	\$3,414,235	\$0
%	21.1757%	22.6955%	22.4882%	22.4923%	23.8222%	23.7299%	23.1902%	25.9343%	25.9277%	23.6824%	20.9682%	0.0000%
% To Date	87.1789%	89.8083%	91.6819%	91.5284%	92.5205%	92.4305%	91.8436%	94.3092%	95.1337%	93.6506%	87.8145%	64.3663%
May	\$793,414	\$879,374	\$916,959	\$947,777	\$798,148	\$740,157	\$716,914	\$380,081	\$416,552	\$678,353	\$813,680	\$0
%	11.3797%	6.5316%	6.8387%	7.0682%	6.6341%	6.3996%	6.2541%	3.0761%	3.1357%	4.8055%	4.9971%	0.0000%
% To Date	98.5586%	96.3399%	98.5206%	98.5966%	99.1546%	98.8301%	98.0977%	97.3853%	98.2694%	98.4561%	92.8116%	64.3663%
June	\$136,155	\$145,703	\$170,884	\$174,933	\$177,193	\$161,596	\$161,606	\$181,986	\$200,523	\$183,806	\$187,184	\$0
%	0.9877%	1.0822%	1.2745%	1.3046%	1.4728%	1.3972%	1.4098%	1.4729%	1.5095%	1.3021%	1.1496%	0.0000%
% To Date	99.5463%	97.4221%	99.7951%	99.9012%	100.6274%	100.2273%	99.5075%	98.8582%	99.7789%	99.7582%	93.9612%	64.3663%
TOTALS	\$9,813,450	\$13,116,306	\$13,380,852	\$13,395,823	\$12,106,390	\$11,591,996	\$11,406,720	\$12,214,780	\$13,254,943	\$14,082,095	\$15,299,608	\$10,639,607
Delinquency	0.4537%	2.5779%	0.2049%	0.0988%	-0.6274%	-0.2273%	0.4925%	1.1418%	0.2211%	0.2418%	6.0388%	35.6337%

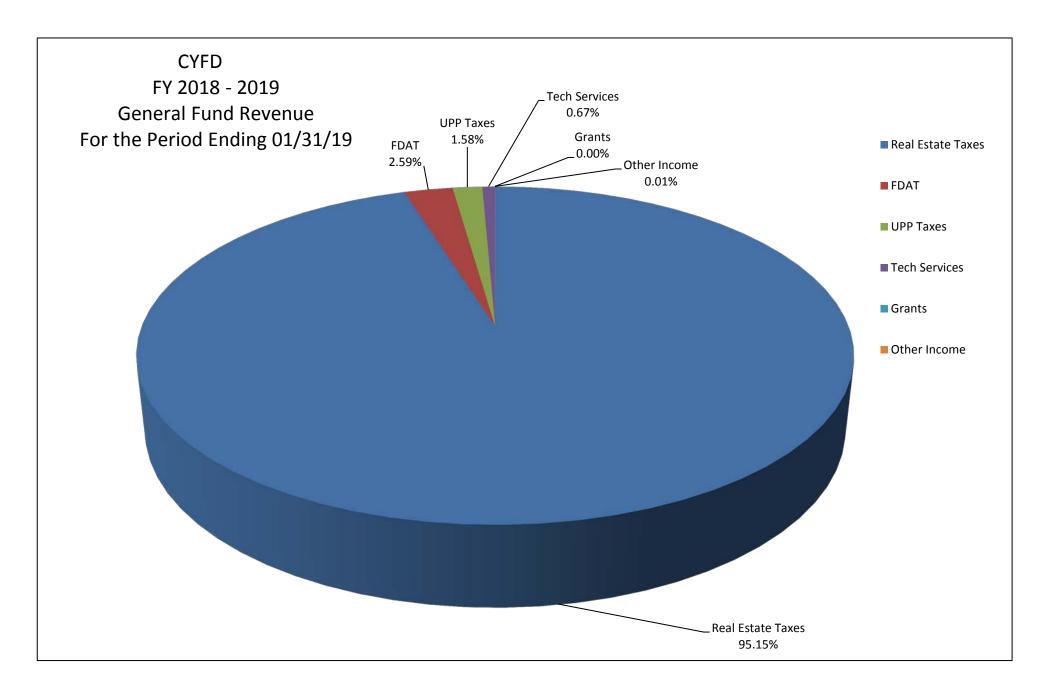
Central Yavapai Fire District FDAT Collection Information

	FY 07-08	FY 08-09	FY 09-10	FY 10-11	FY 11-12	FY 12-13	FY 13-14	FY 14-15	FY 15-16	FY 16-17	FY 17-18	FY 18-19
Total Levy	\$300,000	\$300,000	\$300,000	\$300,000	\$300,000	\$338,000	\$309,352	\$313,900	\$313,900	\$313,900	\$333,290	\$333,290
Month	Collected											
July	\$2,464	\$1,301	\$3,143	\$3,697	\$2,595	\$3,064	\$1,979	\$1,836	\$2,501	\$1,423	\$1,630	\$1,238
%	2.1203%	0.4338%	1.048%	1.232%	0.865%	0.907%	0.640%	0.585%	0.797%	0.453%	0.489%	0.371%
% To Date	2.1203%	0.4338%	1.0476%	1.2324%	0.8651%	0.9066%	0.6398%	0.5848%	0.7966%	0.4533%	0.4890%	0.3715%
August	\$1,258	\$1,226	\$1,248	\$1,915	\$1,736	\$1,536	\$902	\$823	\$1,456	\$661	\$534	\$707
%	1.0461%	0.4085%	0.416%	0.638%	0.579%	0.455%	0.291%	0.262%	0.464%	0.211%	0.160%	0.212%
% To Date	3.1664%	0.8423%	1.4636%	1.8709%	1.4439%	1.3611%	0.9312%	0.8471%	1.2606%	0.6638%	0.6491%	0.5835%
September	\$868	\$1,745	\$1,257	\$2,388	\$1,448	\$19,621	\$15,016	\$25,478	\$26,332	\$8,777	\$12,654	\$3,182
%	0.5869%	0.582%	0.419%	0.796%	0.483%	5.805%	4.854%	8.117%	8.389%	2.796%	3.797%	0.955%
% To Date	3.7533%	1.4240%	1.8825%	2.6670%	1.9266%	7.1662%	5.7853%	8.9637%	9.6492%	3.4600%	4.4456%	1.5383%
October	\$97,685	\$101,806	\$99,555	\$96,016	\$93,006	\$101,218	\$95,055	\$78,715	\$97,909	\$86,411	\$93,081	\$139,813
%	28.7499%	33.9354%	33.185%	32.005%	31.002%	29.946%	30.727%	25.076%	31.191%	27.528%	27.928%	41.949%
% To Date	32.5032%	35.3594%	35.0674%	34.6725%	32.9286%	37.1125%	36.5125%	34.0402%	40.8405%	30.9882%	32.3735%	43.4876%
November	\$56,540	\$50,916	\$52,928	\$50,646	\$59,997	\$53,327	\$50,582	\$58,108	\$43,410	\$75,219	\$74,651	\$59,861
%	26.5042%	16.9722%	17.6426%	16.8819%	19.9989%	15.7772%	16.3508%	18.5116%	13.8292%	23.9628%	22.3983%	17.9606%
% To Date	59.0074%	52.3315%	52.7100%	51.5544%	52.9274%	52.8897%	52.8633%	52.5518%	54.6697%	54.9510%	54.7717%	61.4482%
December	\$14,149	\$14,552	\$17,550	\$19,555	\$15,865	\$18,751	\$17,866	\$19,303	\$20,201	\$24,923	\$21,663	\$25,413
%	2.6880%	4.8505%	5.8501%	6.5184%	5.2883%	5.5476%	5.7753%	6.1494%	6.4354%	7.9398%	6.4997%	7.6250%
% To Date	61.6954%	57.1821%	58.5602%	58.0728%	58.2157%	58.4373%	58.6386%	58.7012%	61.1051%	62.8908%	61.2715%	69.0732%
January	\$12,416	\$11,850	\$12,187	\$11,920	\$12,904	\$12,073	\$20,052	\$11,243	\$10,565	\$11,762	\$11,312	\$11,149
%	3.2227%	3.9501%	4.0624%	3.9733%	4.3013%	3.5719%	6.4819%	3.5817%	3.3658%	3.7471%	3.3939%	3.3450%
% To Date	64.9180%	61.1321%	62.6225%	62.0461%	62.5170%	62.0092%	65.1205%	62.2829%	64.4709%	66.6378%	64.6654%	72.4183%
February	\$10,562	\$9,794	\$11,387	\$10,332	\$10,894	\$11,450	\$8,863	\$7,979	\$7,946	\$8,291	\$8,056	\$0
%	2.8210%	3.265%	3.796%	3.444%	3.631%	3.388%	2.865%	2.542%	2.531%	2.641%	2.417%	0.000%
% To Date	67.7390%	64.3968%	66.4183%	65.4902%	66.1482%	65.3968%	67.9857%	64.8248%	67.0023%	69.2790%	67.0825%	72.4183%
March	\$12,305	\$12,699	\$13,595	\$14,808	\$12,280	\$11,003	\$10,149	\$12,656	\$12,018	\$12,638	\$12,174	\$0
%	2.2914%	4.2329%	4.5315%	4.9361%	4.0932%	3.2554%	3.2808%	4.0319%	3.8284%	4.0261%	3.6528%	0.0000%
% To Date	70.0304%	68.6297%	70.9498%	70.4262%	70.2414%	68.6522%	71.2665%	68.8567%	70.8307%	73.3051%	70.7354%	72.4183%
April	\$33,339	\$39,613	\$55,561	\$57,997	\$43,738	\$56,579	\$58,042	\$65,056	\$35,416	\$62,586	\$63,209	\$0
%	17.9575%	13.2045%	18.5203%	19.3324%	14.5794%	16.7394%	18.7624%	20.7249%	11.2825%	19.9382%	18.9651%	0.0000%
% To Date	87.9878%	81.8342%	89.4701%	89.7587%	84.8208%	85.3916%	90.0289%	89.5816%	82.1132%	93.2433%	89.7005%	72.4183%
May	\$50,251	\$44,834	\$31,295	\$25,244	\$44,155	\$43,984	\$31,386	\$22,095	\$51,376	\$23,662	\$23,731	\$0
%	13.5009%	14.9446%	10.4317%	8.4146%	14.7184%	13.0130%	10.1458%	7.0389%	16.3671%	7.5381%	7.1201%	0.0000%
% To Date	101.4887%	96.7788%	99.9019%	98.1733%	99.5391%	98.4046%	100.1747%	96.6206%	98.4803%	100.7814%	96.8206%	72.4183%
June	\$3,396	\$3,537	\$3,134	\$4,100	\$4,540	\$5,694	\$4,028	\$4,150	\$6,266	\$4,682	\$5,094	\$0
%	0.9351%	1.1790%	1.0447%	1.3665%	1.5132%	1.6847%	1.3019%	1.3221%	1.9962%	1.4916%	1.5285%	0.0000%
% To Date	102.4238%	97.9578%	100.9465%	99.5398%	101.0524%	100.0894%	101.4767%	97.9427%	100.4765%	102.2729%	98.3491%	72.4183%
TOTALS	\$307,271	\$293,873	\$302,840	\$298,619	\$303,157	\$338,302	\$313,920	\$307,442	\$315,396	\$321,035	\$327,788	\$241,363
Delinquency	-2.4238%	2.0422%	-0.9465%	0.4602%	-1.0524%	-0.0894%	-1.4767%	2.0573%	-0.4765%	-2.2729%	1.6509%	27.5817%



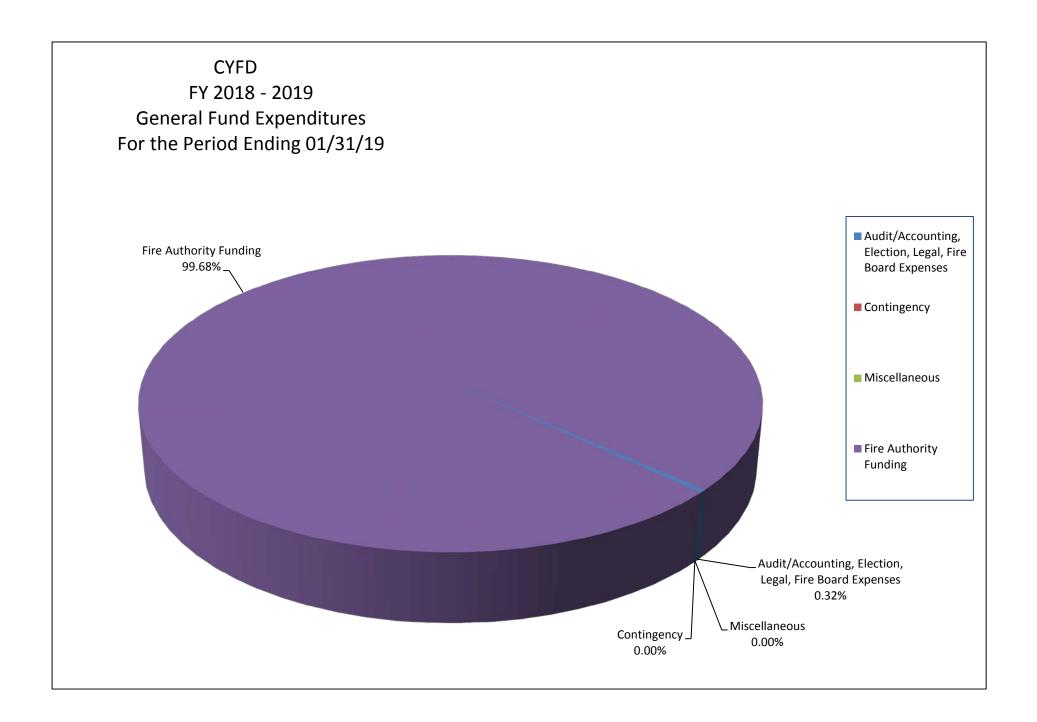
2018 - 2019 Cash Flow by Month : January

Γ				Actual						Projected		
-	July	Aug.	Sept.	Oct.	Nov.	Dec.	Jan.	Feb.	March	April	May	June
Revenues:												
Property Taxes	48,809	29,028	136,335	6,735,649	2,208,068	1,064,960	416,757	1,377,482	1,377,482	1,377,482	1,377,482	1,377,482
FDAT	1,238	707	3,182	139,813	59,861	25,413	11,149	27,774	27,774	27,774	27,774	27,774
Fee for Service	6,568	6,568	2,889	2,889	2,889	2,889	2,889	3,167	3,167	3,167	3,167	3,167
Interest Income	788	-	244	(88)	(461)		42	-	-	-	-	-
Grants	-	-	-	-	-	-	-	-	-	-	-	-
Misc. Non Levy	-	-	-	-	-	-	-	-	-	-	-	344
RevenueTotals:	57,403	36,304	142,650	6,878,263	2,270,357	1,093,263	430,837	1,408,422	1,408,422	1,408,422	1,408,422	1,408,766
Expenditures:												
Acct, Election, Legal, Fire Boa	2,976	5,351	220	14,058	5,790	8,513	3,175	7,417	7,417	7,417	7,417	7,417
Fire Authority Funding	179,696	53,919	36,304	-	-	9,291,270	1,000,000	1,399,339	1,399,339	1,399,339	1,399,339	1,399,339
Misc	-											
ExpenditureTotals:	182,671	59,270	36,524	14,058	5,790	9,299,783	1,003,175	1,406,756	1,406,756	1,406,756	1,406,756	1,406,756
Monthly Net Cash	(125,268)	(22,966)	106,126	6,864,205	2,264,567	(8,206,520)	(572,338)	1,667	1,667	1,667	1,667	2,010
Cumulative Net Cash	(125,268)	(148,234)	(42,108)	6,822,098	9,086,665	880,145	307,807	309,473	311,140	312,806	314,473	316,484
Cash Balance - NO Carryover Capital Reserve \$0.00	-	-	-	-	-	-	-	-	-	-	-	-



CENTRAL YAVAPAI FIRE DISTRICT REVENUE

	(Current	YTD	
	Month Revenue		Budget	
Real Estate Taxes	\$	409,939	\$ 16,529,780	95.15
FDAT	\$	11,149	\$ 333,290	2.59
UPP Taxes	\$	6,818	\$ -	1.58
Tech Services	\$	2,889	\$ 38,000	0.67
Grants	\$	-	\$ -	0.00
Other Income	\$	42	\$ -	0.01
	\$	430,836	\$ 16,901,070	99.99




CENTRAL YAVAPAI FIRE DISTRICT EXPENSES

	Cu	irrent Month Actual	YTD Budget	
Audit/Accounting, Election, Legal, Fire Board Expenses	\$	3,175	\$ 89,000	0.32
Contingency	\$	-	\$ 20,000	0.00
Miscellaneous Fire Authority Funding	\$	1,000,000	\$ 16,792,070	0.00 99.68
	\$	1,003,175	\$ 16,901,070	100.00



Monthly Statement





Monthly Statement



		YTD	Period	Account
		GF	Central Yavapai Fire Dist (6060040000
		198,191.96	1,073,767.98	Begin Balance:
		10,906,105.61	430,870.49	Income:
		.00	.00	LOC Advance:
.00	LOC:	(10,607,085.68)	(1,007,426.58)	Expense:
.00	Warrants Outstanding:	.00	.00	LOC Payments:
497,211.89	End:	497,211.89	497,211.89	Cash Balance:



Monthly Statement

Date Range: 1/1/2019 to 1/31/2019

DAmount	MTDAmount YT	e Description	Source Co
198,191.96	1,073,767.98	Yavapai Fire Dist GF Beginning Balance:	060040000 Cent
4.65	.00	2008 Real Estate Taxes	11100.2008
2.38	.00	2009 Real Estate Taxes	11100.2009
2.70	.00	2010 Real Estate Taxes	11100.2010
5.94	.00	2011 Real Estate Taxes	11100.2011
11.19	.00	2012 Real Estate Taxes	11100.2012
11.99	.00	2013 Real Estate Taxes	11100.2013
12.88	.00	2014 Real Estate Taxes	11100.2014
8.17	.00	2015 Real Estate Taxes	11100.2015
86.57	3.76	2016 Real Estate Taxes	11100.2016
145,811.15	12,8 36.71	2017 Real Estate Taxes	11100.2017
10,265,033.29	397,0 98.54	2018 Real Estate Taxes	11100.2018
14.74	.00	2005 Personal Property Taxes	12100.2005
25.5	.00	2006 Personal Property Taxes	12100.2006
39.7	14.12	2007 Personal Property Taxes	12100.2007
46.7	.00	2008 Personal Property Taxes	12100.2008
84.5	.00	2009 Personal Property Taxes	12100.2009
100.50	.00	2010 Personal Property Taxes	12100.2010
68.14	3.24	2011 Personal Property Taxes	12100.2011
53.0	.00	2012 Personal Property Taxes	12100.2012
2,191.04	.00	2013 Personal Property Taxes	12100.2013
333.8	39.44	2014 Personal Property Taxes	12100.2014
467.08	40.66	2015 Personal Property Taxes	12100.2015
1,241.7	40.46	2016 Personal Property Taxes	12100.2016
4,249.98	178.89	2017 Personal Property Taxes	12100.2017
219,698.99	6,501 .24	2018 Personal Property Taxes	12100.2018
2,889.00	.00	School Deposit	37121.0
21,013.7	2,889.06	Fire District Deposit	37122.0
241,558.1	11,148.67	FDAT Distributions	37150.0
1,038.1	75.70	Interest on Investments St Treas	38109.0
(513.49	(33.97)	Interest Pd on Tax Roll Corrections	90002.0
(45,383.69	(7,392.61)	Warrants Redeemed	91032.0
(10,561,188.50	(1,000,000.00)	Transfer out	91702.0
497,211.8	497,211. 89	Ending Balance:	

٠



Monthly Statement

1100.2016 2016 Real Estate Taxes	1. A 1. A 1.	Source Code Total:	: 3.7
01/08 Tax Distribution	0	1.88	С
01/10 Tax Distribution	0	1.88	С
1100.2017 2017 Real Estate Taxes		Source Code Total: 12,8	36.7
01/02 Tax Distribution	0	306,59	С
01/03 Tax Distribution	0	1,294.09	С
01/04 Tax Distribution	0	210.50	С
01/04 Tax Distribution	0	109.72	С
01/08 Tax Distribution	0	26,59	С
01/09 Tax Distribution	0	315.75	С
01/09 Tax Distribution	0	34,65	С
01/09 Tax Distribution	0	157,15	С
01/09 Tax Distribution	0	2.93	С
01/10 Tax Distribution	0	109.08	С
01/10 Tax Distribution	0	1.92	С
01/11 Tax Distribution	0	.78	С
01/14 Tax Distribution	0	405.07	С
01/14 Tax Distribution	0	359,94	С
01/14 Tax Distribution	0	46.7	С
01/16 Tax Distribution	0	480.5	C
01/16 Tax Distribution	0	60.6	С
01/17 Tax Distribution	0	6.2	C
01/17 Tax Distribution	0	32.4	C
01/18 Tax Distribution	0	51,41	C
01/22 Tax Distribution	0	1,725.16	C
01/22 Tax Distribution	0	414.2	C
01/23 Tax Distribution	0	713.5	C
01/23 Tax Distribution	0	25 1.4	
01/23 Tax Distribution	0	.8	C
01/23 Tax Distribution	0	24.28	C
01/24 Tax Distribution	0	41.02	C
01/25 Tax Distribution	0	2,062.71	C
01/25 Tax Distribution	0	351.8	C
01/28 Tax Distribution	0	674.6	C
01/28 Tax Distribution	0	2.7	C
01/29 Tax Distribution	0	121.3	
01/29 Tax Distribution	0	42.9	C
01/29 Tax Distribution	0	144.9	C
01/30 Tax Distribution	0	504.3	C
01/30 Tax Distribution	0	696.9	
01/30 Tax Distribution	0	1.9	C
01/31 Tax Distribution	0	873.45	C



Monthly Statement

01/31 Tax Distribution	0	A REAL PROPERTY AND A REAL	С_
00.2018 2018 Real Estate Taxes		Source Code Total: 397,098	3,5
01/02 Tax Distribution	0	2,251.91	C
01/02 Tax Distribution	0	3,4 23.91	С
01/02 Tax Distribution	0	5,676.35	С
01/02 Tax Distribution	0	7,316.47	C _
01/02 Tax Distribution	0	4,582.59	С
01/02 Tax Distribution	0	465.72	Ç
01/02 Tax Distribution	0	4,304.63	С
01/02 Tax Distribution	0	5,947.47	С
01/02 Tax Distribution	0	8,509.43	C.
01/02 Tax Distribution	0	13,612.07	C
01/03 Tax Distribution	0	623,44	С
01/03 Tax Distribution	0	6, 188.17	С
01/03 Tax Distribution	0	3, 541.93	C
01/03 Tax Distribution	0	6,245.91	С
01/03 Tax Distribution	0	39, 737.05	С
01/03 Tax Distribution	0	31,376.41	С
01/03 Tax Distribution	0	2,833.78	С
01/03 Tax Distribution	0	6,937.75	С
01/03 Tax Distribution	0	3,429,86	С
01/04 Tax Distribution	0	2, 193.56	С
01/04 Tax Distribution	0	8,847.67	С
01/04 Tax Distribution	0	49, 563.30	С
01/04 Tax Distribution	0	210.51	С
01/04 Tax Distribution	0	2,510.05	С
01/04 Tax Distribution	0	4,003.61	С
01/04 Tax Distribution	0	3,434.88	С
01/07 Tax Distribution	0	2,131.31	С
01/07 Tax Distribution	0	2,489.19	
01/07 Tax Distribution	0	33,178.14	С
01/07 Tax Distribution	0	1,289.51	С
01/07 Tax Distribution	0	2,050.54	С
01/07 Tax Distribution	0	1,434.31	C
01/07 Tax Distribution	0	5,487.23	С
01/08 Tax Distribution	0	838.19	С
01/08 Tax Distribution	0	69.11	С
01/08 Tax Distribution	0	253.12	С
01/08 Tax Distribution	0	(365.12)	С
01/08 Tax Distribution	0	3,075.72	C
01/08 Tax Distribution	0	3,365.68	Ċ
01/08 Tax Distribution	0	4,356.73	C
01/09 Tax Distribution	0	1,009.21	С



Monthly Statement

01/09 Tax Distribution	0	4,376.88
01/09 Tax Distribution	0	579,56
01/09 Tax Distribution	0	1,116.59
01/09 Tax Distribution	0	2,347,24
01/10 Tax Distribution	0	1,360.23
01/10 Tax Distribution	0	622,00
01/10 Tax Distribution	0	826.48
01/10 Tax Distribution	0	1,859.90
01/10 Tax Distribution	0	1,006.92
01/11 Tax Distribution	0	760.62
01/11 Tax Distribution	0	840.33
01/11 Tax Distribution	0	2,165.87
01/11 Tax Distribution	0	1,049.61
01/14 Tax Distribution	0	2,177.33
01/14 Tax Distribution	0	4,032.44
01/14 Tax Distribution	0	983.68
01/14 Tax Distribution	0	294.79
01/15 Tax Distribution	0	308.62
01/15 Tax Distribution	0	1,800.19
01/15 Tax Distribution	0	134.78
01/15 Tax Distribution	0	936.41
01/15 Tax Distribution	0	2,077.26
01/16 Tax Distribution	0	2,600.5 6
01/16 Tax Distribution	0	678.83
01/16 Tax Distribution	0	456.76
01/16 Tax Distribution	0	1,052.86
01/16 Tax Distribution	0	(47.73)
01/16 Tax Distribution	0	3,078.17
01/17 Tax Distribution	0	1,659.38-
01/17 Tax Distribution	0	1,225.90
01/17 Tax Distribution	0	224.10
01/17 Tax Distribution	0	319.37
01/18 Tax Distribution	0	157.06
01/18 Tax Distribution	0	1,362.69
01/18 Tax Distribution	0	77.87
01/18 Tax Distribution	0	319.81
01/18 Tax Distribution	0	(2.98)
01/18 Tax Distribution	0	1,798.40
01/22 Tax Distribution	0	1,020.01
01/22 Tax Distribution	0	3,600.13
01/22 Tax Distribution	0	608,80
01/22 Tax Distribution	0	518.78
01/22 Tax Distribution	0	1,945.23



Monthly Statement

01/23 Tax Distribution	0	1,175.89 C
01/23 Tax Distribution	0	3,061.56 C
01/23 Tax Distribution	0	755.72 C
01/23 Tax Distribution	0	243.30 C
01/23 Tax Distribution	0	4, 253.45 C
01/24 Tax Distribution	0	517.51 C
01/24 Tax Distribution	0	1,199.30 C
01/24 Tax Distribution	0	(296.53) C
01/24 Tax Distribution	0	(1 97.41) C
01/24 Tax Distribution	0	2,189.6 6 C
01/25 Tax Distribution	0	2, 789.22 C
01/25 Tax Distribution	0	989.63 C
01/25 Tax Distribution	0	765.26 C
01/25 Tax Distribution	0	1,962.62 C
01/25 Tax Distribution	0	593.77 C
01/28 Tax Distribution	0	2,997 .25 C
01/28 Tax Distribution	0	607.39 C
01/28 Tax Distribution	0	2,705.24 C
01/28 Tax Distribution	0	1,638.24 C
01/28 Tax Distribution	0	(776.87) C
01/28 Tax Distribution	0	673.08 C
01/28 Tax Distribution	0	579.01 C
01/28 Tax Distribution	0	1,086.81 C
01/29 Tax Distribution	0	2, 769.02 C
01/29 Tax Distribution	0	6,474.11 C
01/29 Tax Distribution	0	1,728.68 C
01/29 Tax Distribution	0	1,270.01 C
01/30 Tax Distribution	0	3, 317.66 C
01/30 Tax Distribution	0	873 .96 C
01/30 Tax Distribution	0	1,158.34 C
01/30 Tax Distribution	0	1,445.64 C
01/31 Tax Distribution	0	723.02 C
01/31 Tax Distribution	0	1,484.42 C
01/31 Tax Distribution	0	3, 597.55 C
12100.2007 2007 Personal Property Taxes		Source Code Total: 14.12
01/16 Tax Distribution	0	14.12 C
12100.2011 2011 Personal Property Taxes	Maria I	Source Code Total: 3.24
01/11 Tax Distribution	0	3.24 C
12100.2014 2014 Personal Property Taxes		Source Code Total: 39,44
01/10 Tax Distribution	0	39. 44 C
12100.2015 2015 Personal Property Taxes		Source Code Total: 40.66
01/10 Tax Distribution	0	40.66 C



Monthly Statement

12100.2016 2016 Personal Property Taxes		Source Code Total: 40.4
01/10 Tax Distribution	0	40.46 C
12100.2017 2017 Personal Property Taxes		Source Code Total: 178.8
01/03 Tax Distribution	0	28.22 C
01/04 Tax Distribution	0	23.98 C
01/10 Tax Distribution	0	41.11 C
01/11 Tax Distribution	0	59.44 C
01/16 Tax Distribution	0	2.16 C
01/30 Tax Distribution	0	23.98 C
12100.2018 2018 Personal Property Taxes		Source Code Total: 6,501.
01/02 Tax Distribution	0	163.62 C
01/02 Tax Distribution	0	84.78 C
01/02 Tax Distribution	0	75.52 C
01/02 Tax Distribution	0	473.49 C
01/03 Tax Distribution	0	35.26 C
01/03 Tax Distribution	0	15.11 C
01/03 Tax Distribution	0	39.06 C
01/03 Tax Distribution	0	698.67 C
01/03 Tax Distribution	0	76.00 C
01/03 Tax Distribution	0	163.95 C
01/03 Tax Distribution	0	544.38 C
01/04 Tax Distribution	0	414.75 C
01/04 Tax Distribution	0	851.29 C
01/04 Tax Distribution	0	324.46 C
01/04 Tax Distribution	0	337.29 C
01/07 Tax Distribution	0	141.95 C
01/07 Tax Distribution	0	966.93 C
01/07 Tax Distribution	0	127.76 C
01/07 Tax Distribution	0	(61.21) C
01/07 Tax Distribution	0	93.74 C
01/08 Tax Distribution	0	26.14 C
01/08 Tax Distribution	0	42.22 C
01/08 Tax Distribution	0	27.20 C
01/08 Tax Distribution	0	6,63 C
01/09 Tax Distribution	0	94.32 C
01/10 Tax Distribution	0	36.81 C
01/10 Tax Distribution	0	31.08 C
01/10 Tax Distribution	0	7.06 C
01/11 Tax Distribution	0	75.56 C
01/14 Tax Distribution	0	4.15 C
01/15 Tax Distribution	0	105.40 C
01/17 Tax Distribution	0	12.52
01/18 Tax Distribution	0	49.12



Monthly Statement

01/18 Tax Distribution	0	91.50	С
01/22 Tax Distribution	0	31,26	С
01/22 Tax Distribution	0	86.83	С
01/23 Tax Distribution	0	94.10	С
01/23 Tax Distribution	0	86.18	С
01/24 Tax Distribution	0	. 64	С
01/25 Tax Distribution	0	29.27	С
01/25 Tax Distribution	0	73.45	C
01/28 Tax Distribution	0	145.35	С
01/28 Tax Distribution	0	54.23	С
01/29 Tax Distribution	0	25.85	С
01/30 Tax Distribution	0	42.04	C
01/31 Tax Distribution	0	(3 90.55)	С
01/31 Tax Distribution	0	45.98	С
37122.0 Fire District Deposit	1.10	Source Code Total: 2,8	89.06
01/10 CENTRAL YAVAPAI FIRE DIST.	0	2,889.06	С
37150.0 FDAT Distributions	Nei Zei zu	Source Code Total: 11,1	48.67
01/02 Fire Dist Assistance Tax 0.141068	0	1,361.72	С
01/03 Fire Dist Assistance Tax 0.141068	0	2,746.46	С
01/04 Fire Dist Assistance Tax 0.141068	0	2,185.93	C
01/07 Fire Dist Assistance Tax 0.141068	0	1,330.81	С
01/08 Fire Dist Assistance Tax 0.141068	0	529.31	С
01/09 Fire Dist Assistance Tax 0.141068	0	200.39	С
01/10 Fire Dist Assistance Tax 0.141068	0	186.02	C
01/11 Fire Dist Assistance Tax 0.141068	0	176.67	С
01/14 Fire Dist Assistance Tax 0.141068	0	169.23	C
01/15 Fire Dist Assistance Tax 0.141068	0	128.72	С
01/16 Fire Dist Assistance Tax 0.141068	0	151.06	С
01/17 Fire Dist Assistance Tax 0.141068	0	84.80	C
01/18 Fire Dist Assistance Tax 0.141068	0	162.18	С
01/22 Fire Dist Assistance Tax 0.141068	0	210.64	C
01/23 Fire Dist Assistance Tax 0.141068	0	183.61	С
01/24 Fire Dist Assistance Tax 0.141068	0	152.57	С
01/25 Fire Dist Assistance Tax 0.141068	0	224.30	C
01/28 Fire Dist Assistance Tax 0.141068	0	446.45	С
01/29 Fire Dist Assistance Tax 0.141068	0	159.27	С
01/30 Fire Dist Assistance Tax 0.141068	0	175.62	C
01/31 Fire Dist Assistance Tax 0.141068	0	1.83.50	C
01/31 Correcting FDAT	0	(.59)	С
38109.0 Interest on Investments St Treas		Source Code Total:	75. 7
01/31 Investment Interest Correction for 9-12-2018	0	6.66	С
01/31 Correcting June 2018 Int Apportionment	0	(1.55)	С
01/31 Investment Interest for August 2018	0	70.59	С



Monthly Statement

90002.0 I	nterest Pd on Tax Roll Corrections				Source	e Code Total: (33.9 7)
01/24	69156 402-02-432N3 2018 Adjustment/Corr Ref	und	69156			(6.23)	D
01/29	69184 103-58-06305 2018 Adjustment/Corr Ref	und	69184			(17.24)	D
01/31	69254 068-03-19013 2018 Adjustment/Corr Ref	und	69254			(10.50)	D
91032.0 W	Varrants Redeemed				Source Co	ode Total: (7,3	92.61)
01/10	Paid Warrants		0			(1,934.00)	D
01/14	Paid Warrants		0			(2,698.75)	D
01/17	Paid Warrants		0			(873.75)	D
01/23	Correcting warrant #706001004 fund fr 601 to 6	00	0			(1,606.25)	D
01/29	01/29 Paid Warrants					(279.86)	D
91702.0 T	Fransfer out			Sou	rce Code	Total: (1,000,0	00.00
01/30	01/30 Central AZ Fire & Med Auth email transfer 1/30/19				(1,000, 000.00)	D
	606004000	0 Central	Yavapai	Fire Dist GF	Ending B	alance: 497,2	211.89
	War	rant D	etail				
Payee	e Name	Warran	it A	mount	Issue Dt	Status Viel Dt	•her
060040000	Central Yavapai Fire Dist GF			regission of the second se	Canadiana Canadi	Account Total: 5	5.786. 36
Fund: 0600			a manager of the second			Fund Total: 5	5.786. 36
Status: P.	AID	1.		a birmina da a		Status Total: 5	786. 36
1		0706001	008	1,934.00	12/27/18	01/10/19	
1		0706001	010	2,698.75	12 /27/18	01/14/19	
1		0706001	011	873.75	01 /14/19	01/17 /19	
		0706001	013	279.86	01/28/19	01/29/19	
1		_					
1		Count		Amount			

Bank Reconciliation Summary

BANK CONTROL ID: CYFD - GENERAL FUND	DESC: GENERAL FUND	ACCOUNT NO: 1100
Beginning Balance:	01/01/19	\$1,073,767.98
Deposits and Credits:		\$430,836.52
Checks and Charges:		(\$1,007,392.61)
Adjustments:		\$0.00
Ending Balance Per Reconciliation:		\$497,211.89
Ending Balance Per Bank Statement:	01/31/19	\$497,211.89
* Outstanding Deposits and Credits:	01/31/19	\$388,639.10
* Outstanding Checks and Charges:	01/31/19	(\$2,021.00)
Ending Book Balance:	01/31/19	\$883,829.99

BR Checks and Charges Cleared

CYFD	General Fund	Gene		1100	
Date	Document	Description	Module	Company	Amount
10/22/18	706001004	SC Audit & Accounting Solution	AP	CYFD	\$1,606.25
12/27/18	706001008	Burch & Cracchiolo, P.A.	AP	CYFD	\$1,934.00
12/27/18	706001010	SC Audit & Accounting Solution	AP	CYFD	\$2,698.75
01/14/19	706001011	SC Audit & Accounting Solution	AP	CYFD	\$873.75
01/28/19	706001013	Chase Card Services	AP	CYFD	\$279.86
01/31/19	Cash w/County	Transfer to CAFMA	GL	CYFD	\$1,000,000.00
			TOTAL CHECKS AN	D CHARGES CLEARED:	\$1,007,392.61

BR Checks and Charges Outstanding

CYFD	General Fund		General Fund		1100
Date	Document	Description	Module	Company	Amount
01/28/19	706001012	Burch & Cracchiolo, P.A.	AP	CYFD	\$2,021.00
			TOTAL CHECKS AND	CHARGES OUTSTANDING:	\$2,021.00

BR Deposits and Credits Cleared

CYFD	General Fund	G	eneral Fund		1100
Date	Document	Description	Module	Company	Amount
01/10/19	5086	Deposit	AR	CYFD	\$2,889.06
01/31/19	Cash w/County	Tax & Interesst Revenue	GL	CYFD	\$427,947.46
			TOTAL DEPOSITS AN	ID CREDITS CLEARED:	\$430,836.52

BR Deposits and Credits Outstanding

CYFD	General Fund	G	General Fund				
Date	Document	Description	Module	Company	Amount		
06/30/17	2017 Audit Balances	To record adjustment to agree	GL	CYFD	\$388,639.10		
			TOTAL DEPOSITS AND C	\$388,639.10			

2/11/19 12:24:45 PM

CENTRAL YAVAPAI FIRE DISTRICT

Bank Reconciliation Register

Document Number	Date	BR Status	Void?	Description	Date Cleared	Amount
MODULE: CHECKS FROM	ACCOUNTS PAY	ABLE				
BANK CONTROL ID: CYFD	- GENERAL FUND					
706001011	01/14/19	Marked	No	SC Audit & Accounting Solution	02/11/19	\$873.75
706001012	01/28/19	Retrieved	No	Burch & Cracchiolo, P.A.		\$2,021.00
706001013	01/28/19	Marked	No	Chase Card Services	02/11/19	\$279.86
					SUB TOTAL FOR BANK:	\$3,174.61
					TOTAL FOR MODULE:	\$3,174.61
MODULE: DEPOSITS FRO	M ACCOUNTS R	ECEIVABLE				
BANK CONTROL ID: CYFD	- GENERAL FUND					
5086	01/10/19	Marked	No	Deposit	02/11/19	\$2,889.06
					SUB TOTAL FOR BANK:	\$2,889.06
					TOTAL FOR MODULE:	\$2,889.06
MODULE: JOURNAL ENTR		ERAL LEDGER	l			
BANK CONTROL ID: CYFD	- GENERAL FUND					
Cash w/County	01/31/19	Marked	No	Transfer to CAFMA	02/11/19	\$1,000,000.00
Cash w/County	01/31/19	Marked	No	Tax & Interesst Revenue	02/11/19	\$427,947.46
					SUB TOTAL FOR BANK:	\$1,427,947.46
					TOTAL FOR MODULE:	\$1,427,947.46

Page: 1

BR Adjustments Report

For the Bank Statement ending:

Date	Document	Description	GL Account	Offset Amt	Adj. Amt
DOCUME	INT:				

ADJUSTMENT DOCUMENT " TOTAL:

TOTAL FOR ALL ADJUSTMENTS:

Income Statement

(Original Budget to Actual Comparison) For the period of 1/1/2019 Through 1/31/2019

	Current Period			Year To Date					
	Account	Actual	Budget	Variance	%	Actual	Budget	Variance	%
<u>Revenues</u>									
Real Estate Tax	40000000	\$409,939.01	\$0.00	\$409,939.01	0.0%	\$10,410,990.91	\$16,529,780.00	\$(6,118,789.09)	(37.0)%
Personal Property Tax	410000000	6,818.05	0.00	6,818.05	0.0	228,615.64	0.00	228,615.64	0.0
Fire District Assistance Tax	420000000	11,148.67	0.00	11,148.67	0.0	241,362.91	333,290.00	(91,927.09)	(27.6)
Cell Tower Lease Revenue	477500000	0.00	0.00	0.00	0.0	3,987.19	38,000.00	(34,012.81)	(89.5)
Interest Income-General Fund	49000000	41.73	0.00	41.73	0.0	524.63	0.00	524.63	0.0
Communications Contracting Revenue	514041000	2,889.06	0.00	2,889.06	0.0	20,223.42	0.00	20,223.42	0.0
Net Revenues	-	\$430,836.52	\$0.00	\$430,836.52	0.0 %	\$10,905,704.70	\$16,901,070.00	\$(5,995,365.30)	(35.5)%
Personnel Expenses									
Fire Authority Funding	670010000	\$1,000,000.00	\$0.00	\$(1,000,000.00)	0.0%	\$10,561,188.50	\$16,792,070.00	\$6,230,881.50	37.1%
Total Personnel Expenses	-	\$1,000,000.00	\$0.00	\$(1,000,000.00)	0.0 %	\$10,561,188.50	\$16,792,070.00	\$6,230,881.50	37.1 %
Service Expenses									
Audit & Accounting	640010000	\$873.75	\$0.00	\$(873.75)	0.0%	\$5,178.75	\$3,000.00	\$(2,178.75)	(72.6)%
Other Prof Services/Admin	640510000	0.00	0.00	0.00	0.0	0.00	80,000.00	80,000.00	100.0
Legal Services - Routine	641010000	0.00	0.00	0.00	0.0	8,088.00	5,000.00	(3,088.00)	(61.8)
Legal Services - Non-Routine	641010600	2,021.00	0.00	(2,021.00)	0.0	26,318.27	0.00	(26,318.27)	0.0
Fire Board Expenses	644110000	279.86	0.00	(279.86)	0.0	496.67	1,000.00	503.33	50.3
Total Service Expenses	-	\$3,174.61	\$0.00	\$(3,174.61)	0.0 %	\$40,081.69	\$89,000.00	\$48,918.31	55.0 %
Total Expenses	_	\$1,003,174.61		\$(1,003,174.61)	_	\$10,601,270.19	\$16,881,070.00	\$6,279,799.81	37.2%
Income (Loss) from Operations		\$(572,338.09)	\$0.00	\$(572,338.09)	0.0%	\$304,434.51	\$20,000.00	\$284,434.51	1422.2%
Contingency									
Funded Contingency/Admin	780010000	\$0.00	\$0.00	\$0.00	0.0%	\$0.00	\$(20,000.00)	\$20,000.00	100.0%
Total Contingency	-	\$0.00	\$0.00	\$0.00	0.0 %	\$0.00	\$(20,000.00)	\$20,000.00	100.0 %
Net Income (Loss)	-	\$(572,338.09)	\$0.00	\$(572,338.09)	0.0%	\$304,434.51	\$0.00	\$304,434.51	0.0%

2/11/19 12:26:15 PM

CENTRAL YAVAPAI FIRE DISTRICT

Balance Sheet

As of 1/31/2019

Account: (1100) Not Defined

Assets

Current Assets\$495,190.89Cash with Yavapai County\$495,190.89Total Current Assets\$495,190.89Total Assets\$495,190.89Total Liabilities and Net Assets\$0.00

2/11/19 12:26:22 PM

CENTRAL YAVAPAI FIRE DISTRICT

GL Account Ledger - Detail By Period

1/1/2019 through 1/31/2019

Batch	Journal	Entry #	Date	Job	Document	Description	Debits	Credits	Balance
1100.0.0.	000		CASH WIT	TH YAVAPAI C	OUNTY				\$1,067,528.98
4716	CR	1488650	01/10/19		3322274571	AT&T MOBILITY, LLC -	2,889.06	-	1,070,418.04
4715	CD	1488648	01/14/19		706001011	SC Audit & Accounting Solution - Cash Disbursement SCAUD1	-	873.75	1,069,544.29
4719	CD	1488659	01/28/19		706001012	Burch & Cracchiolo, P.A Cash Disbursement BURCH1	-	2,021.00	1,067,523.29
4719	CD	1488661	01/28/19		706001013	Chase Card Services - Cash Disbursement CHCASE	-	279.86	1,067,243.43
4722	А	1488671	01/31/19		Cash w/County	Transfer to CAFMA	-	1,000,000.00	67,243.43
4725	А	1488690	01/31/19		Cash w/County	Tax & Interesst Revenue	427,947.46	-	495,190.89
						CASH WITH YAVAPAI COUNTY TOTALS:	\$430,836.52	\$1,003,174.61	\$495,190.89

TOTAL OF LEDGER: \$430,836.52 \$1,003,174.61 \$495,190.89

CENTRAL YAVAPAI FIRE DISTRICT	YAVAPAI FIRE DISTRICT
-------------------------------	-----------------------

2/11/19 12:26:30 PM

GL Trial Balance Worksheet

For The Period of 1/1/2019 through 1/31/2019

				Balan	ces		
Account	Description		Beginning	Debits	Credits	Ending	Adjustments
1100.0.0.000	Cash with Yavapai County		\$1,067,528.98	\$430,836.52	\$1,003,174.61	\$495,190.89	
		TOTALS:	\$1,067,528.98	\$430,836.52	\$1,003,174.61	\$495,190.89	

CENTRAL YAVAPAI FIRE DISTRICT BOND DEBT SERVICE ACCOUNT 6-60240-0000 CHECK RECONCILIATION JANUARY, 2019

Reconciliation:			Bank Statement Bala	2000
Beginning Balance (CYFD):	\$	1,087,782.29	Balance Per Bank:	\$ 1,121,381.04
Deposits:	э \$	33,209.75	Balance Fei Balik.	φ 1,121,301.04
Bank Administration Fees:	φ	33,209.75		
Interest Income:	¢	389.00		
	\$	389.00		
Bank Principal/Interest Payments	\$	-		
Adj by County	\$	-	Ex l'an Delana	* 4 404 004 04
Ending Balance:	\$	1,121,381.04	Ending Balance:	\$ 1,121,381.04
Difference Between Balances:	\$	-		
Deposits Per Bank Statement:				
Deposits:	\$			
Real Estate Taxes:	\$	32,664.10		
Personal Property Taxes:	\$	545.65		
Ending Balance:	\$	33,209.75		
Reconciliation Approved By:				
	Seott Freitag	, Fire Chief	Digitally signed by S	Scott Freitag
	SCOI	Freitag	Date: 2019.02.11 1	
Reconciliation Reviewed By:	Dave Tha	arp	Digitally signed by Dave Tharp Date: 2019.02.11 15:51:12 -07'00'	
-	David Tharp	, Assistant Chief of Administra	ation	

Digitally signed by Debbie S. Spingola Date: 2019.02.11 14:43:01 -07'00'

Reconciliation Prepared By:

Debbie S. Spingola

Debbie Spingola, Finance Manager



Monthly Statement

Central Yavapai Fire Dist BDS Fund: 6060240000		
Real Estate TATES UPP TOYPS INTEREST Total	\$ 32,6604.70, \$ 545,65 \$ 389.00 \$ 33,598.75	



Monthly Statement

	and the state of the second second	YTD	Period	Account
		DS	Central Yavapai Fire Dist B	6060240000
		321,401.13	1,087,782.29	Begin Balance:
		933,778.76	33,601.44	Income:
		.00	.00	LOC Advance:
.00	LOC:	(133,798.85)	(2.69)	Expense:
.00	Warrants Outstanding:	.00	.00	LOC Payments:
1,121,381.04	End:	1,121,381.04	1,121,381.04	Cash Balance:



Monthly Statement

Source C	Monthly Statement Summar	and the second sec	YTDAmoun
			321,401.13
ACCOUNT OF A LOCAL PROPERTY OF ANY ADDRESS	tral Yavapai Fire Dist BDS Beginning Balance 2008 Real Estate Taxes	.00	.47
11100.2008	2009 Real Estate Taxes	.00	23
11100.2009	2009 Real Estate Taxes	.00	30
11100.2010	2010 Real Estate Taxes	.00	.70
11100.2011	2012 Real Estate Taxes	.00	1.35
11100.2012	2012 Real Estate Taxes	.00	1.33
11100.2013	2013 Real Estate Taxes	.00	1.36
11100.2014	2015 Real Estate Taxes	.00	.81
11100.2015	2015 Real Estate Taxes	.36	8.07
	2017 Real Estate Taxes	1,097.13	12,462.59
11100.2017		31,566.61	816,005.18
11100.2018	2018 Real Estate Taxes	.00	1.68
12100.2005	2005 Personal Property Taxes 2006 Personal Property Taxes	.00	2.73
12100.2006		1.20	3.38
12100.2007	2007 Personal Property Taxes	.00	4.71
12100.2008	2008 Personal Property Taxes	.00	8,28
12100.2009	2009 Personal Property Taxes	.00	11.09
12100.2010	2010 Personal Property Taxes	.00	8.16
12100.2011	2011 Personal Property Taxes		6.40
12100.2012	2012 Personal Property Taxes	00. 00.	267.15
12100.2013	2013 Personal Property Taxes		
12100.2014	2014 Personal Property Taxes	4.14	35.10
12100.2015	2015 Personal Property Taxes	4.08	46.90
12100.2016	2016 Personal Property Taxes	3.76	115.40
12100.2017	2017 Personal Property Taxes	15.30	363.24
12100.2018	2018 Personal Property Taxes	516.78	17,464.82
37111.0	Miscellaneous	.00	81,725.00
37122.0	Fire District Deposit	.00	3,157.59
38109.0	Interest on Investments St Treas	391.69	2,074.60
90002.0	Interest Pd on Tax Roll Corrections	(2.69)	
92185.0	Paying Agent Fees	.00	(330.00)
92190.0	Bond Interest Payment	.00	(133,425.00)
	Ending Balance	1,121,381.0 4	1,121,381.04
	Monthly Statement Detail		
Date Note	es Doc #		Amorn C/D
and the second se	tral Yavapai Fire Dist BDS	Beginning B	alance: 1,087,782.29
	6 Real Estate Taxes		Source Code Total: .36
01/08 Tax D	Distribution 0		.18 C



Monthly Statement

01/10 Tax Dis	tribution	0	.18	С
100.2017 2017	Real Estate Taxes	2	Source Code Total: 1,0	97.1
01/02 Tax Dis	tribution	0	26.20	Ċ,
01/03 Tax Dis	tribution	0	110.60	С
01/04 Tax Dis	tribution	0	18.00	С
01/04 Tax Dis	tribution	0	9,38	С
01/08 Tax Dis	tribution	0	2.27	С
01/09 Tax Dis	tribution	0	26.99	С
01/09 Tax Dis	tribution	0	2.96	С
01/09 Tax Dis	tribution	0	13.43	С
01/09 Tax Dis	tribution	0	.25	С
01/10 Tax Dis	tribution	0	9,32	С
01/10 Tax Dis	tribution	0	.16	С
01/11 Tax Dis	tribution	0	.07	Ċ
01/14 Tax Dis	tribution	0	34.62	С
01/14 Tax Dis	tribution	0	30.76	С
01/14 Tax Dis	tribution	0	4.00	С
01/16 Tax Dis	tribution	0	41.07	С
01/16 Tax Dis	tribution	0	5.18	С
01/17 Tax Dis	tribution	0	.54	С
01/17 Tax Dis	tribution	0	2.78	С
01/18 Tax Dis	tribution	0	4,40	С
01/22 Tax Dis	tribution	0	147.46	С
01/22 Tax Dis	tribution	0	35.40	С
01/23 Tax Dis		0	60.99	C
01/23 Tax Dis		0	21.75	C
01/23 Tax Dis		0	.07	С
01/23 Tax Dis		0	2.07	С
01/24 Tax Dis	······································	0	3.51	С
01/25 Tax Dis		0	176.29	С
01/25 Tax Dis		0	30.08	С
01/28 Tax Dis		0	57.66	С
01/28 Tax Dis	······································	0	.24	С
01/29 Tax Dis		0	10.36	C
01/29 Tax Dis		0	3.67	С
01/29 Tax Dis		0	12.39	С
01/30 Tax Dis		0	43.10	С
01/30 Tax Dis		0	59.57	С
01/30 Tax Dis		0	.16	C
01/31 Tax Dis		0	74.65	C
01/31 Tax Dis		0	14.73	C
the second s	Real Estate Taxes		Source Code Total: 31,5	
01/02 Tax Dis		0	179.01	с



Monthly Statement

01/02 Tax Distribution	0	2 72.16 C
01/02 Tax Distribution	0	451.23 C
01/02 Tax Distribution	0	581 2 C
01/02 Tax Distribution	0	3 64.28 C
01/02 Tax Distribution	0	37.02 C
01/02 Tax Distribution	0	3 42.18 C
01/02 Tax Distribution	0	4 72.77 C
01/02 Tax Distribution	0	6 76.41 C
01/02 Tax Distribution	0	1,082.07 C
01/03 Tax Distribution	0	49,56 C
01/03 Tax Distribution	0	4 91.90 C
01/03 Tax Distribution	0	2 81.57 C
01/03 Tax Distribution	0	496 49 C
01/03 Tax Distribution	0	3,1 58.85 C
01/03 Tax Distribution	0	2,4 94.23 C
01/03 Tax Distribution	0	2 25.27 C
01/03 Tax Distribution	0	551.1) C
01/03 Tax Distribution	0	2 72.64 C
01/04 Tax Distribution	0	174 ≧ C
01/04 Tax Distribution	0	700.1 C
01/04 Tax Distribution	0	3,939. C
01/04 Tax Distribution	0	1.5 C
01/04 Tax Distribution	0	199 C
01/04 Tax Distribution	0	3 18. C
01/04 Tax Distribution	0	273 C
01/07 Tax Distribution	0	16°
01/07 Tax Distribution	0	197 . C
01/07 Tax Distribution	0	2,6 37. C
01/07 Tax Distribution	0	10: C
01/07 Tax Distribution	0	163 C
01/07 Tax Distribution	0	11-1. i C
01/07 Tax Distribution	0	4 36. C
01/08 Tax Distribution	0	60 C
01/08 Tax Distribution	0	.) C
01/08 Tax Distribution	0	20 C
01/08 Tax Distribution	0	(29.) C
01/08 Tax Distribution	0	244 · C
01/08 Tax Distribution	0	267.35 C
01/08 Tax Distribution	0	346. I C
01/09 Tax Distribution	0	80 . C
01/09 Tax Distribution	0	347.5 C
01/09 Tax Distribution	0	46.C C
01/09 Tax Distribution	0	88. C



Monthly Statement

01/09 Tax Distribution	0	186,62 C
01/10 Tax Distribution	0	108.13 C
01/10 Tax Distribution	0	49.44 C
01/10 Tax Distribution	0	65.71 C
01/10 Tax Distribution	0	147.86 C
01/10 Tax Distribution	0	80.04 C
01/11 Tax Distribution	0	60.46 C
01/11 Tax Distribution	0	66.80 C
01/11 Tax Distribution	0	172.18 C
01/11 Tax Distribution	0	83.44 C
01/14 Tax Distribution	0	173.09 C
01/14 Tax Distribution	0	320.56 C
01/14 Tax Distribution	0	78.18 C
01/14 Tax Distribution	0	23,44 C
01/15 Tax Distribution	0	24.53 C
01/15 Tax Distribution	0	143.09 C
01/15 Tax Distribution	0	10.73 C
01/15 Tax Distribution	0	74.43 C
01/15 Tax Distribution	0	165.12 C
01/16 Tax Distribution	0	206 .73 C
01/16 Tax Distribution	0	53.97 C
01/16 Tax Distribution	0	36.30 C
01/16 Tax Distribution	0	83.69 C
01/16 Tax Distribution	0	(3,79) C
01/16 Tax Distribution	0	244.70 C
01/17 Tax Distribution	0	131.91 C
01/17 Tax Distribution	0	97.45 C
01/17 Tax Distribution	0	17.82 C
01/17 Tax Distribution	0	25.39 C
01/18 Tax Distribution	0	12.49 C
01/18 Tax Distribution	0	108.33 C
01/18 Tax Distribution	0	6,19 C
01/18 Tax Distribution	0	25.42 C
01/18 Tax Distribution	0	(,24) C
01/18 Tax Distribution	0	142.96 C
01/22 Tax Distribution	0	81.09 C
01/22 Tax Distribution	0	286 .19 C
01/22 Tax Distribution	0	.48,46 C
01/22 Tax Distribution	0	41.24 C
01/22 Tax Distribution	0	154.62 C
01/23 Tax Distribution	0	93.47 C
01/23 Tax Distribution	0	243 .37 C
01/23 Tax Distribution	0	60.07 C



Monthly Statement

01/23 Tax Distribution	0	19.5 C
01/23 Tax Distribution	0	338.11 C
01/24 Tax Distribution	0	41.
01/24 Tax Distribution	0	95.'. C
01/24 Tax Distribution	0	(23.57) C
01/24 Tax Distribution	0	(15.6°) C
01/24 Tax Distribution	0	174.C C
01/25 Tax Distribution	0	221.7 C
01/25 Tax Distribution	0	76 C
01/25 Tax Distribution	0	60 1
01/25 Tax Distribution	0	156.0 C
01/25 Tax Distribution	0	47.2 C
01/28 Tax Distribution	0	238.2. C
01/28 Tax Distribution	0	48.2 C
01/28 Tax Distribution	0	215.6. C
01/28 Tax Distribution	0	120.2. C
01/28 Tax Distribution	0	(61.7 C
01/28 Tax Distribution	0	5
01/28 Tax Distribution	0	4.0. C
01/28 Tax Distribution	0	85.39 C
01/29 Tax Distribution	0	220.11 C
01/29 Tax Distribution	0	514.65 C
01/29 Tax Distribution	0	137.42 C
01/29 Tax Distribution	0	100.96 C
01/30 Tax Distribution	0	263.75 C
01/30 Tax Distribution	0	69,46 C
01/30 Tax Distribution	0	92.07 C
01/30 Tax Distribution	0	114.94 C
01/31 Tax Distribution	0	57.47 C
01/31 Tax Distribution	0	118.01 C
01/31 Tax Distribution	0	286.00 C
12100.2007 2007 Personal Property Taxes		Source Code Total: 1.2
01/16 Tax Distribution	0	1.20 C
12100.2011 2011 Personal Property Taxes	Skozna u	Source Code Total: .3
01/11 Tax Distribution	0	.39 C
12100.2014 2014 Personal Property Taxes	69276	Source Code Total: 4.1
01/10 Tax Distribution	0	4.11 C
12100.2015 2015 Personal Property Taxes		Source Code Total: 4.0
01/10 Tax Distribution	0	4.08 C
12100.2016 2016 Personal Property Taxes		Source Code Total: 3.7
01/10 Tax Distribution	0	3.76 C
12100.2017 2017 Personal Property Taxes		Source Code Total: 15.3
01/03 Tax Distribution	0	2.42. C



Monthly Statement

01/04	Tax Distribution	0	2.05	C
01/10	Tax Distribution	0	3,51	С
01/11	Tax Distribution	0	5.08	С
01/16	Tax Distribution	0	.19	С
01/30	Tax Distribution	0	2.05	C
12100.201	8 2018 Personal Property Taxes		Source Code Total: 5	16.78
01/02	Tax Distribution	0	13.00	C
01/02	Tax Distribution	0	6.74	С
01/02	Tax Distribution	0	6.00	C
01/02	Tax Distribution	0	37.03	C
01/03	Tax Distribution	0	2.80	C
01/03	Tax Distribution	0	1,20	C
01/03	Tax Distribution	0	3.10	С
01/03	Tax Distribution	0	55.53	C
01/03	Tax Distribution	0	6.04	C
01/03	Tax Distribution	0	13.03	С
01/03	Tax Distribution	0	43.28	C
01/04	Tax Distribution	0	32.97	C
01/04	Tax Distribution	0	67.67	C
01/04	Tax Distribution	0	25.79	C
01/04	Tax Distribution	0	26.81	C
01/07	Tax Distribution	0	11.29	Ç
01/07	Tax Distribution	0	76.85	С
01/07	Tax Distribution	0	10.10	Ċ
01/07	Tax Distribution	0	(4.87)	С
01/07	Tax Distribution	0	7.46	Ċ
01/08	Tax Distribution	0	Z.08	C
01/08	Tax Distribution	0	3.30	C
01/08	Tax Distribution	0	2.16	C
01/08	Tax Distribution	0	.63	C
01/09	Tax Distribution	0	7.50	C
	Tax Distribution	0	2.93	C
01/10	Tax Distribution	0	2.47	C
01/10	Tax Distribution	0	.50	C
01/11	Tax Distribution	0	6.01	C
01/14	Tax Distribution	0	.32	C
01/15	Tax Distribution	0	8.38	C
01/17	Tax Distribution	0	1.00	C
01/18	Tax Distribution	0	3.91	C
	Tax Distribution	0	7.28	C
	Tax Distribution	0	2.48	C
	Tax Distribution	0	6.90	C
	Tax Distribution	0	7.48	



Monthly Statement

	Count		Am	ount	
Payee	e Name Wari	ant	Amount	Issue Dt Status Dt	- Contract
	Warrant	Detail			
	6060240000 Central `	Yavapai Fir	e Dist BDS	Ending Balance: 1,121,38	1.0
01/31	69254 068-03-19013 2018 Adjustment/Corr Refund	6925	4	(.85)	D
01/29	69184 103-58-06305 2018 Adjustment/Corr Refund	6918	4	(1.37)	Ð
01/24	69156 402-02-432N3 2018 Adjustment/Corr Refund	6915	6	(9)	Ð
90002.0 Ir	nterest Pd on Tax Roll Corrections		-	Source Code Total: (1	2.6
01/31	Investment Interest for August 2018	1	0	37.68	С
01/31	Correcting June 2018 Int Apportionment	1	0	(2.62)	С
01/31	Investment Interest Correction for 9-12-2018		D	20.63	С
38109.0 Ir	nterest on Investments St Treas			Source Code Total: 39	1.6
01/31	Tax Distribution	1	0	2.66	С
	Tax Distribution		0	(31.05)	С
	Tax Distribution	(0	5.34.	С
	Tax Distribution	1	0		С
	Tax Distribution	(D		С
	Tax Distribution	(D	11.55	С
	Tax Distribution	(D	Г. &4	C
	Tax Distribution	(D	2.33	С
	Tax Distribution Tax Distribution	(D	.05	C

Bank Reconciliation Summary

For the Bank Statement ending: 1/31/2019

BANK CONTROL ID: CYFDA - CASH/BOND BUILDING FUND	DESC: CASH/BOND BUILDING FUND	ACCOUNT NO: 1100
Beginning Balance:	01/01/19	\$1,087,782.29
Deposits and Credits:		\$33,598.75
Checks and Charges:		\$0.00
Adjustments:		\$0.00
Ending Balance Per Reconciliation:		\$1,121,381.04
Ending Balance Per Bank Statement:	01/31/19	\$1,121,381.04
* Outstanding Deposits and Credits:	01/31/19	\$0.00
* Outstanding Checks and Charges:	01/31/19	\$0.00
Ending Book Balance:	01/31/19	\$1,121,381.04

BR Checks and Charges Cleared

For the Bank Statement ending:

 Date
 Document
 Description
 Module
 Company
 Amount

TOTAL CHECKS AND CHARGES CLEARED:

BR Checks and Charges Outstanding

For the Bank Statement ending:

Date Document Description

Company

TOTAL CHECKS AND CHARGES OUTSTANDING:

Module

Amount

BR Deposits and Credits Cleared

For the Bank Statement ending: 1/31/19

CYFDA	Cash/Bond Build	ing Fund	Cash/Bond Building Fu	ind		1100
Date	Document	Description	,	Module	Company	Amount
01/31/19	Cash w/County	Tax & Intestest Revenue	(GL	CYFBDS	\$33,598.75
			TOTAL DE	POSITS A	ND CREDITS CLEARED:	\$33,598.75

BR Deposits and Credits Outstanding

For the Bank Statement ending:

Date Document Description Module Company Amoun						
Date Document Description Module Company Amoun	_	_				
	Date		Description	Module	Company	Amount

TOTAL DEPOSITS AND CREDITS OUTSTANDING:

Bank Reconciliation Register

Document Number	Date	BR Status	Void?	Description	Date Cleared	Amount
MODULE: JOURNAL ENT	RIES FROM GEN	ERAL LEDGER				
BANK CONTROL ID: CYFI	DA - CASH/BOND B	UILDING FUND				
Cash w/County	01/31/19	Marked	No	Tax & Intestest Revenue	02/11/19	\$33,598.75
					SUB TOTAL FOR BANK:	\$33,598.75
					TOTAL FOR MODULE:	\$33,598.75

BR Adjustments Report

For the Bank Statement ending:

Date	Document	Description	GL Account	Offset Amt	Adj. Amt

DOCUMENT:

ADJUSTMENT DOCUMENT " TOTAL:

TOTAL FOR ALL ADJUSTMENTS:

Income Statement

(Original Budget to Actual Comparison) For the period of 1/1/2019 Through 1/31/2019

		Current Period					Year To Date	e	
	Account	Actual	Budget	Variance	%	Actual	Budget	Variance	%
General & Administrative Expenses									
Bond Debt Service Interest Expense	610000	\$0.00	\$0.00	\$0.00	0.0%	\$133,425.00	\$0.00	\$(133,425.00)	0.0%
Professional Services	640500	0.00	0.00	0.00	0.0	330.00	0.00	(330.00)	0.0
Total General & Administrative Exp	enses —	\$0.00	\$0.00	\$0.00	0.0 %	\$133,755.00	\$0.00	\$(133,755.00)	0.0 %
Total Expenses					_	\$133,755.00	_	\$(133,755.00)	
Income (Loss) from Operation	s	\$0.00	\$0.00	\$0.00	0.0%	\$(133,755.00)	\$0.00	\$(133,755.00)	0.0%
Other Income (Expense)									
Interest Income - Investment Fund	410000	\$0.00	\$0.00	\$0.00	0.0%	\$0.02	\$0.00	\$0.02	0.0%
Bond Debt Service Tax Revenue	420000	33,209.75	0.00	33,209.75	0.0	846,821.55	0.00	846,821.55	0.0
Bond Proceeds	425000	0.00	0.00	0.00	0.0	84,882.59	0.00	84,882.59	0.0
Bond Debt Service Interest Revenue	430000	389.00	0.00	389.00	0.0	2,030.75	0.00	2,030.75	0.0
Total Other Income (Expense)	-	\$33,598.75	\$0.00	\$33,598.75	0.0 %	\$933,734.91	\$0.00	\$933,734.91	0.0 %
Net Income (Loss)	-	\$33,598.75	\$0.00	\$33,598.75	0.0%	\$799,979.91	\$0.00	\$799,979.91	0.0%

Balance Sheet

As of 1/31/2019

Assets

Current Assets		
Cash / Bond Debt Service	\$1,121,381.04	
Property Tax Receivable	32,311.00	
Deferred Revenue - Prop Tax	(25,498.00)	
Total Current Assets	\$1,12	28,194.04
Total Assets	\$1,12	28,194.04
Net Assets		
Retained Earnings	\$328,214.13	
Current Year Net Assets	799,979.91	
Total Net Assets	1,12	28,194.04
Total Liabilities and Net Assets	\$1,12	28,194.04

2/11/19 12:47:43 PM

Central Yavapai Fire Bond Debt Service

GL Account Ledger - Detail By Period

1/1/2019 through 1/31/2019

Batch	Journal	Entry #	Date	Job	Document	Description	Debits	Credits	Balance
1100.00			CASH / B	OND DEBT SEI	RVICE				\$1,087,782.29
175	R	608	01/31/19		Cash w/County	Tax & Intestest Revenue	33,598.75	-	1,121,381.04
						CASH / BOND DEBT SERVICE TOTALS:	\$33,598.75	\$0.00	\$1,121,381.04
						TOTAL OF LEDGER:	\$33,598.75	\$0.00	\$1,121,381.04

Page: 1

Central Yav	apai Fire E	Bond Debt	Service
--------------------	-------------	-----------	---------

2/11/19 12:47:51 PM

GL Trial Balance Worksheet

For The Period of 1/1/2019 through 1/31/2019

			Balances				
Account	Description		Beginning	Debits	Credits	Ending	Adjustments
1100.00	Cash / Bond Debt Service		\$1,087,782.29	\$33,598.75	\$0.00	\$1,121,381.04	
		TOTALS:	\$1,087,782.29	\$33,598.75	\$0.00	\$1,121,381.04	