AGENDA

Central Arizona Fire and Medical Authority Chino Valley Fire District Board of Directors CV Regular Meeting Monday, March 23, 2020, 4:00 pm - 4:30 pm Central Arizona Fire and Medical Authority, Administration, 8603 E. Eastridge Drive, Prescott Valley

NOTICE OF MEETING

Pursuant to A.R.S. § 38-431.02, notice is hereby given to the members of the Chino Valley Fire District Board of Directors and the general public that the **Chino Valley Fire District** will hold a meeting open to the public on **Monday, March 23, 2020 at 4:00 p.m.** The meeting will be held at the **Central Arizona Fire and Medical Authority, Administration, 8603 E. Eastridge Drive, Prescott Valley, Arizona.** The Board may vote to go into Executive Session on any agenda item, pursuant to A.R.S. §38-431.03(A)(3) for discussion and consultation for legal advice with the District's Attorney on matters as set forth in the agenda item. The following topics and any variables thereto, will be subject to Board consideration, discussion, approval, or other action. All items are set for possible action.

- 1. CALL TO ORDER / ROLL CALL OF BOARD MEMBERS
- 2. PLEDGE OF ALLEGIANCE
- 3. CALL TO THE PUBLIC

In accordance with A.R.S. §38-431.01(H) and as a matter of policy, the Chino Valley Fire District Board has decided to allow public comments as time permits. Therefore, those wishing to address the Board regarding an issue within the jurisdiction of this public body may do so in an orderly manner that includes completing a Call to the Public Form and submitting it to staff for the record. If a written statement is being read, please provide a copy to ensure it is entered into the record accurately. Individuals will be limited to speak for three (3) minutes and Call to the Public shall not exceed 15 minutes per meeting.

4. CONSENT AGENDA

All matters listed under consent agenda are considered to be routine by the Chino Valley Fire District Board and will be enacted by one motion. There will be no separate discussion on these items. Any item may be removed by a Board member and will be considered separately for motion, discussion and action.

- A. Approve Regular Session Minutes December 19, 2020 and PSPRS Work Study Session Minutes February 24, 2020
- B. Approve December 2019 General Fund Statements, Bond Debt Service, and Bond Fund 2007 Financials
- C. Approve January 2020 General Fund Statements, Bond Debt Service, and Bond Fund 2007 Financials
- D. Approve February 2020 General Fund Statements, Bond Debt Service, and Bond Fund 2007 Financials
- E. Approve Annexation and Resolution 2020-01, Richardson, Parcel 305-01-019A

- F. Approve Annexation and Resolution 2020-02, Town of Chino Valley, Parcel 306-02-293A
- G. Approve Annexation and Resolution 2020-03, Town of Chino Valley, Parcel 306-02-294
- H. Approve Annexation and Resolution 2020-04, Town of Chino Valley, Parcel 306-02-295
- I. Approve Annexation and Resolution 2020-05, Town of Chino Valley, Parcel 306-02-296
- J. Approve Annexation and Resolution 2020-06, Town of Chino Valley, Parcel 306-02-296A
- K. Approve Annexation and Resolution 2020-07, Town of Chino Valley, Parcel 800-13-031V
- L. Approve Annexation and Resolution 2020-08, Town of Chino Valley, Parcel 800-13-032P
- 5. NEW BUSINESS
 - A. Discussion and Direction to Staff Regarding Scheduling the Budget Workshop
- 6. ADJOURNMENT

Disabled persons needing reasonable accommodations should call 928-772-7711 prior to the scheduled meeting.

MINUTES

Central Arizona Fire and Medical Authority Chino Valley Fire District Board of Directors CV Regular Meeting Thursday, December 19, 2019, 4:00 pm - 4:30 pm Chino Valley Town Hall, 202 N. State Route 89, Chino Valley, Arizona

In-Person Attendance

Cyndy Dicus; Dave Dobbs; Julie Pettit; Kathy Goodman; Rick Mayday; Scott A Freitag; Susanne Dixson; Todd League

Remote Attendance

Nicolas Cornelius

NOTICE OF MEETING

Pursuant to A.R.S. § 38-431.02, notice is hereby given to the members of the Chino Valley Fire District Board of Directors and the general public that the **Chino Valley Fire District** will hold a meeting open to the public on **Thursday, December 19, 2019 at 4:00 p.m.** The meeting will be held at the **Chino Valley Town Hall, 202 N. State Route 89, Chino Valley, Arizona.** The Board may vote to go into Executive Session on any agenda item, pursuant to A.R.S. §38-431.03(A)(3) for discussion and consultation for legal advice with the District's Attorney on matters as set forth in the agenda item. The following topics and any variables thereto, will be subject to Board consideration, discussion, approval, or other action. All items are set for possible action.

1. CALL TO ORDER / ROLL CALL OF BOARD MEMBERS

Chair Dicus called the meeting to order at 4:02 p.m. Attorney Cornelius attended telephonically.

2. PLEDGE OF ALLEGIANCE

Chair Dicus led the Pledge of Allegiance.

- 3. NEW BUSINESS
 - A. Motion, Discussion, and Action Regarding Election of Fire Board Chairperson and Board Clerk

Motion to continue with the Chair and Clerk as they are.

Move: Julie Pettit Second: Todd League Status: Passed

Yes: Dave Dobbs, Cyndy Dicus, Julie Pettit, Todd League, Rick Mayday

4. CALL TO THE PUBLIC

In accordance with A.R.S. §38-431.01(H) and as a matter of policy, the Chino Valley Fire District Board has decided to allow public comments as time permits. Therefore, those wishing to address the Board regarding an issue within the jurisdiction of this public body may do so in an orderly manner that includes completing a Call to the Public Form and

submitting it to staff for the record. If a written statement is being read, please provide a copy to ensure it is entered into the record accurately. Individuals will be limited to speak for three (3) minutes and Call to the Public shall not exceed 15 minutes per meeting.

No public comments.

5. CONSENT AGENDA

All matters listed under consent agenda are considered to be routine by the Chino Valley Fire District Board and will be enacted by one motion. There will be no separate discussion on these items. Any item may be removed by a Board member and will be considered separately for motion, discussion and action.

- A. Approve Regular Session Minutes September 23, 2019
- B. Approve September 2019 General Fund Statements, Bond Debt Service, and Bond Fund 2007 Financials
- C. Approve October 2019 General Fund Statements, Bond Debt Service, and Bond Fund 2007 Financials
- D. Approve November 2019 General Fund Statements, Bond Debt Service, and Bond Fund 2007 Financials

Motion to accept the consent agenda as presented.

Move: Todd League Second: Dave Dobbs Status: Passed

Yes: Dave Dobbs, Cyndy Dicus, Julie Pettit, Todd League, Rick Mayday

6. NEW BUSINESS CONTINUED

A. Presentation, Discussion, and Acceptance of FY 2019 Audit Report as Presented by Henry & Horne

Andrew Gill, Henry+Horne Government Group Manager, presented the Fiscal Year 2019 Audit Report. All statements in reports are management statements that are tested by the auditors to determine if they are materially accurate and fair. Henry+Horne found that statements are presented fairly and have reported a clean opinion.

Motion to accept the audit report that has been presented.

Move: Julie Pettit Second: Rick Mayday Status: Passed

Yes: Dave Dobbs, Cyndy Dicus, Julie Pettit, Todd League, Rick Mayday

B. Motion, Discussion, and Action Regarding Approval of Fiscal Year 2021 Budget Development Schedule

Motion to accept the Budget Development Schedule.

Move: Todd League Second: Julie Pettit Status: Passed

Yes: Dave Dobbs, Cyndy Dicus, Julie Pettit, Todd League, Rick Mayday

C. Discussion and Direction to Staff Regarding Scheduling the Public Safety Personnel

Retirement System (PSPRS) Unfunded Liability Workshop

Chief Tharp stated that the actuarial reports came out for the State and CAFMA and they are being reviewed. He explained the need for a workshop to provide data and clarification regarding CAFMA's PSPRS position.

Chief Freitag requested reviewing the reports in the month of February.

Chief Tharp and the Board agreed that reports could be reviewed at a workshop prior to the February 24th Board meeting.

Director Dobbs asked to go back to the Budget Development schedule item as the date is incorrect for the March 2020 Board meeting.

Chief Tharp agreed that it should be March 23rd and stated it will be fixed.

7. ADJOURNMENT

Chair Dicus motion to adjourn at 4:21 p.m.

Move: Julie Pettit Second: Dave Dobbs Status: Passed

Yes: Dave Dobbs, Cyndy Dicus, Julie Pettit, Todd League, Rick Mayday

Disabled persons needing reasonable accommodations should call 928-772-7711 prior to the scheduled meeting.

MINUTES

Central Arizona Fire and Medical Authority Central Yavapai / Chino Valley / Central Arizona Fire and Medical Work Study Session Monday, February 24, 2020, 4:00 pm - 5:00 pm Chino Valley Town Hall, 202 N. State Route 89, Chino Valley

In Attendance

Cynthia Gentle; Dane Beck; Darlene Packard; Dave Dobbs; Dave Tharp; Jeff Wasowicz; Julie Pettit; Kathy Goodman; Matt Zurcher; Scott A Freitag; Susanne Dixson

Not In Attendance

Cyndy Dicus; Nicolas Cornelius; Rick Mayday; Todd League

NOTICE OF MEETING

Pursuant to A.R.S. § 38-431.02, notice is hereby given to the members of the Chino Valley Fire District, Central Yavapai Fire District, and Central Arizona Fire and Medical Authority Board of Directors and the general public that the Chino Valley Fire District, Central Yavapai Fire District, and Central Arizona Fire and Medical Authority will hold a special meeting open to the public on **Monday, February 24, 2020 at 4:00 p.m.** The meeting will be held at **Chino Valley Town Hall, 202 N. State Route 89, Chino Valley, Arizona.** The Board(s) may vote to go into Executive Session on any agenda item, pursuant to A.R.S. §38-431.03(A)(3) for discussion and consultation for legal advice with Agencies' Attorney on matters as set forth in the agenda item. The following topics and any variables thereto, will be subject to Board consideration, discussion, approval, or other action. All items are set for possible action.

1. CALL TO ORDER / ROLL CALL OF BOARD MEMBERS - CHINO VALLEY FIRE DISTRICT

Clerk Dobbs called the Chino Valley Fire District (CVFD) Board to order at 4:02 p.m. There was not a quorum present.

2. CALL TO ORDER / ROLL CALL OF BOARD MEMBERS - CENTRAL YAVAPAI FIRE DISTRICT

Chair Zurcher called the Central Yavapai Fire District (CYFD) Board to order at 4:03 p.m. There was a Board quorum present.

3. CALL TO ORDER / ROLL CALL OF BOARD MEMBERS - CENTRAL ARIZONA FIRE AND MEDICAL AUTHORITY

Chair Pettit called the Central Arizona Fire and Medical Authority (CAFMA) Board to order at 4:03 p.m. There was a Board quorum present.

4. PLEDGE OF ALLEGIANCE

Chair Pettit led the Pledge of Allegiance.

- 5. NEW BUSINESS
 - A. Discussion and Direction to Staff Regarding Public Safety Personnel Retirement System

(PSPRS) Unfunded Liability for FY 20-21

Chief Tharp delivered a Public Safety Personnel Retirement System (PSPRS) Unfunded Liability presentation which included informational disclosures, a review of the Foster & Foster Actuarial Report for Fiscal Year 2019, a review of the current funding plan, and three possible funding plans. He noted that the current Board can affect the upcoming Fiscal Year 2020-2021 budget, but cannot obligate future Boards. He stated that future Boards will require education in PSPRS.

Chief Freitag expanded upon the lack of feasibility of the \$8.5 million one-time payment potential plan.

Chair Pettit stated that going into debt to pay off a debt to an uncertain creditor makes no sense.

There was an inquiry as to whether the \$8.5 million figure is the correct amount, or could it contain a lower amount of \$1 million or two million dollars in a combination of plans #2 and #3, to achieve the same goal. Chief Tharp stated that there are many combinations that the agency can consider, but a plan to replenish the Capital Reserve account will need to be taken into account.

Chief Tharp indicated that IRS 115 Trusts may be initiated for all Arizona agencies as it is currently going through legislation. This would allow the agency to control where the monies are invested rather than hoping for the 7.3% PSPRS forecasts.

There was a query as to whether the Board could be provided with plans that include lower amounts, including \$275,000.00 and \$300,000.00. Chief Tharp responded that the actuarial software could run those numbers, and that is the reason it was purchased.

There was an inquiry as to where money for these PSPRS funding plans will come from. Chief Bliss reported that increases in payments have been included in projections over the next five years. He stated that \$500,000.00 is tough, but \$250,000 has already been included for the next four years. He noted that he is still working on projections, because the agency cannot be sure what PSPRS will do in the coming years.

Chair Pettit stated that dipping into the Capital Reserve has the potential to harm the agency and Board in the future, and that is not acceptable.

Chief Bliss recommended moving forward with the \$250,000.00 Escalating Plan.

Chair Zurcher requested that the Board be shown an escalating plan with \$300,000.00.

Director Wasowicz would like to view the impact on the CYFD tax rate. Chief Bliss responded that he is focused on the tax rate.

The presentation is included at the end of these minutes.

B. Presentation and Discussion Regarding 40-Hour Engine Concept

Chief Polacek presented the 40-Hour Engine Concept, which includes hiring four personnel so that the agency is able to staff an additional Engine 40 hours per week during peak utilization in Battalion 3, Prescott Valley. The goal is to improve the steadily decreasing Reliability Rating due to increased call volume, as well as cover stations during training. He reported that this concept is less expensive than hiring 12 to staff a new station; also, running one academy instead of two is more cost-effective as each academy costs approximately \$20,000.00. He stated that running two academies is burdensome on agency personnel. He reported that there would be a \$0.6 increase to the Central Yavapai Fire District tax rate.

There was an inquiry by Chair Zurcher as to whether or not this is a stop-gap until a new station is built.

Chief Freitag responded that it is not a stop-gap as a new station would not be built in such a place as to increase the Reliability Rating where it is most needed, in the heart of Prescott Valley.

Chief Polacek stated that this idea is driven by data.

There was an inquiry by Director Gentle as to whether the agency would need to purchase an engine. Chief Polacek responded that CAFMA already has a surplus engine available, and that this 40-hour engine will be run out of the Central Arizona Regional Training Academy (CARTA).

Chief Freitag stated that this is a resource specifically for CYFD and its citizens. He noted that the agency has hired five new personnel, but the testing process supplied four other qualified people, and he would like to have an agreement in principle to hire the additional four personnel immediately.

There was an inquiry by Director Beck as to when the 40-hour engine would need to go into effect to meet reliability standards. Chief Freitag replied that the plan is to put the 40-hour engine in place by in July 1st, 2020. He stated that the new academy class would graduate in May. He continued by saying that the agency currently has employees with injuries out for light duty, which means that their positions are being back-filled with overtime, and the agency would like to offset those costs as well.

There was a query by Director Beck that if the agency is looking at a budget of \$450,000.00 annually to run the 40-hour engine, and if the new hires come on board in July versus December, then that is an extra \$200,000.00 to that budget, which is large in comparison to the \$20,000.00 to run another academy.

Chief Polacek responded that the agency has already seen the Reliability Rating decrease in 2019 to below 70%, that call volume continues to increase, and the Board should consider the low Reliability Rating.

Chief Freitag noted that the agency has already seen further increased call

volume in 2020.

There was an inquiry by Director Beck about alternative response units. Chief Polacek stated that the advantage of the 40-hour engine is that it runs the same calls as a station crew, whereas alternative response units would only handle low acuity calls. He stated that CAFMA has 260 square miles and that alternative units would not be as cost-effective as a 40-hour engine.

Chief Freitag expressed that the data points to the 40-hour engine being the best option right now, but in the event that more people move to the area, an alternative response unit may be appropriate.

Director Wasowicz stated that he would like to see what this will do the tax rate.

See presentation included at the end of the minutes.

6. ADJOURNMENT

Meeting adjourned at 5:12 p.m.

Disabled persons needing reasonable accommodations should call 928-772-7711 prior to the scheduled meeting.

CHINO VALLEY FIRE DISTRICT CHECK RECONCILIATION DECEMBER, 2019

Reconciliation:	
Beginning Balance:	\$ 511,085.72
Deposits:	\$ 402,057.37
Transfer Out - Fire Authority:	\$ (404,571.75)
	\$ -
Disbursements:	\$ (1,712.50)
Reverseing Entry: SC CPA 2017	\$ -
Interest Correction - County	
Ending Balance:	\$ 506,858.84
Difference Between Balances:	\$ _

Bank Statement Balance:	
Balance Per Bank:	\$ 508,571.34
Outstanding Checks:	\$ (1,712.50)
Outstanding Deposits:	\$ -
	\$ -
Reversing Entry: SC CPA FY 2017	
	\$ -
Ending Balance:	\$ 506,858.84
G/L Ending Balance:	\$ 506,858.84
	\$ 506,858.84

Deposits Per Bank Statement:	
Real Estate Taxes:	\$ 274,295.03
Personal Property Taxes:	\$ 12,465.46
Fire District Assistance Tax:	\$ 112,035.11
Fire District Deposit:	\$ -
Transfer Out-Fire Authority:	\$ 404,571.75
ADOT & Fish and Game In Lieu:	\$ -
NSF Check Returned:	\$ -
Adjustments (WarrantsIssued):	\$ -
Interest Income:	\$ 3,261.77
Correct errors made by County	\$
Ending Balance:	\$ 806,629.12

Bank Reconciliation Register:	
Checks From Accounts Payable:	\$ -
Checks From Payroll:	
Total Checks:	\$ -
Deposits From Accounts Receivable:	\$ -
Journal Entries From General Ledger:	\$ 806,629.12
	\$ -
	\$ -
Ending Balance:	\$ 806,629.12

Scott A Freitag Digitally signed by Scott A Freitag Date: 2020.01.20 10:22:46 -07'00'

Reconciliation Approved By:

Reconciliation Reviewed By:

Scott Freitag, Fire Chief

David Tharp

Digitally signed by David Tharp Date: 2020.01.20 09:06:31 -07'00'

Digitally signed by Debbie S. Spingola

Date: 2020.01.16 13:22:46 -07'00'

David Tharp, Assistant Chief of Administration

Reconciliation Prepared By:

Debbie S. Spingola

Debbie Spingola, Finance Manager

Chino Valley Fire District General Fund Tax Collection Information

	FY 15-16	FY 16-17	FY 17-18	FY 18-19	FY 19-20
Total Levy	\$3,481,052	\$3,547,699	\$3,707,996	\$3,926,501	\$4,190,442
Month	Collected	Collected	Collected	Collected	Collected
July	\$32,572	\$10,160	\$24,936	\$21,890	\$14,597
%	0.936%	0.286%	0.672%	0.557%	0.348
% To Date	0.9357%	0.2864%	0.6725%	0.5575%	0.3483
August	\$26,909	\$18,803	\$10,622	\$12,226	\$10,746
%	0.773%	0.530%	0.286%	0.311%	0.256
% To Date	1.7087%	0.8164%	0.9590%	0.8688%	0.6048
September	\$296,716	\$182,315	\$178,141	\$25,209	\$30,89
%	8.524%	5.139%	4.804%	0.642%	0.737
% To Date	10.2324%	5.9553%	5.7632%	1.5109%	1.3420
October	\$1,237,993	\$834,512	\$1,503,325	\$1,610,381	\$1,807,74
%	35.564%	23.523%	40.543%	41.013%	43.140
% To Date	45.7962%	29.4779%	46.3060%	42.5240%	44.4817
November	\$289,817	\$866,615	\$290,266	\$498,787	\$373,90
%	8.326%	24.428%	7.828%	12.703%	8.923
% To Date	54.1218%	53.9055%	54.1341%	55.2271%	53.4046
December	\$220,662	\$227,672	\$223,661	\$236,727	\$286,760
%	6.3389%	6.4175%	6.0319%	6.0289%	6.8432
% To Date	60.4607%	60.3229%	60.1659%	61.2560%	60.2478
January	\$76,744	\$89,048	\$153,278	\$117,994	\$(
%	2.2046%	2.5100%	4.1337%	3.0051%	0.0000
% To Date	62.6653%	62.8330%	64.2997%	64.2611%	60.2478
February	\$87,184	\$94,094	\$95,262	\$54,476	\$1
%	2.5045%	2.6523%	2.5691%	1.3874%	0.0000
% To Date	65.1698%	65.4852%	66.8688%	65.6485%	60.2478
March	\$124,511	\$141,015	\$127,298	\$138,910	\$1
%	3.5768%	3.9748%	3.4331%	3.5377%	0.0000
% To Date	68.7467%	69.4600%	70.3018%	69.1863%	60.2478
April	\$910,876	\$821,855	\$794,289	\$955,634	\$1
%	26.1667%	23.1659%	21.4210%	24.3380%	0.0000
% To Date	94.9134%	92.6259%	91.7228%	93.5243%	60.2478
May	\$125,156	\$195,151	\$238,700	\$189,925	ć
%	3.5954%	5.5008%	6.4374%	4.8370%	0.0000
% To Date	98.5087%	98.1267%	98.1602%	98.3613%	60.2478
June	\$66,848	\$66,097	\$80,520	\$84,895	\$
%	1.9203%	1.8631%	2.1715%	2.1621%	0.0000
% To Date	100.4290%	99.9898%	100.3318%	100.5234%	60.2478
TOTALS	\$3,495,987	\$3,547,337	\$3,720,297	\$3,947,053	\$2,524,64
Delinguency	-0.4290%	0.0102%	-0.3318%	-0.5234%	39.7522

Chino Valley Fire District FDAT Collection Information

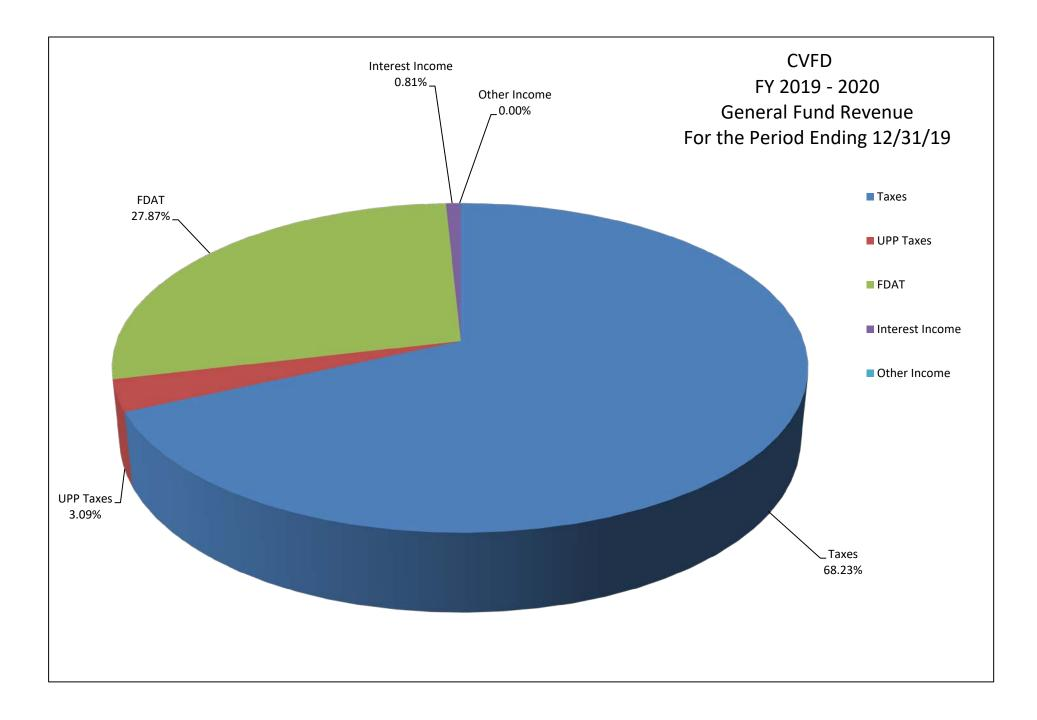
	FY 15-16	FY 16-17	FY 17-18	FY 18-19	FY 19-20
Total Levy	\$313,900	\$313,900	\$333,290	\$333,290	\$366,547
Month	Collected	Collected	Collected	Collected	Collected
July	\$2,501	\$1,423	\$1,630	\$1,238	\$1,47
%	0.797%	0.453%	0.489%	0.371%	0.403
% To Date	0.7966%	0.4533%	0.4891%	0.3715%	0.4025
August	\$1,456	\$661	\$554	\$707	\$65
%	0.464%	0.211%	0.166%	0.212%	0.178
% To Date	1.2606%	0.6638%	0.6553%	0.5835%	0.5806
September	\$26,332	\$8,777	\$12,654	\$3,182	\$1,85
%	8.389%	2.796%	3.797%	0.955%	0.505
% To Date	9.6492%	3.4600%	4.4520%	1.5382%	1.0861
October	\$97,909	\$86,411	\$93,081	\$139,813	\$107,27
%	31.191%	27.528%	27.928%	41.949%	29.265
% To Date	40.8405%	30.9881%	32.3799%	43.4877%	30.3510
November	\$43,410	\$75,219	\$74,651	\$59,861	\$30,66
%	13.8292%	23.9628%	22.3983%	17.9606%	8.3663
% To Date	54.6697%	54.9510%	54.7782%	61.4483%	38.7172
December	\$20,201	\$24,923	\$21,663	\$25,413	\$112,03
%	6.4354%	7.9398%	6.4997%	7.6250%	30.5650
% To Date	61.1052%	62.8907%	61.2779%	69.0733%	69.2822
January	\$10,565	\$11,762	\$16,138	\$11,149	\$
%	3.3658%	3.7471%	4.8420%	3.3450%	0.0000
% To Date	64.4710%	66.6378%	66.1199%	72.4183%	69.2822
February	\$7,946	\$8,291	\$8,056	\$7,409	\$
%	2.531%	2.641%	2.417%	2.223%	0.000
% To Date	67.0024%	69.2790%	68.5368%	74.6413%	69.2822
March	\$12,018	\$12,638	\$12,174	\$13,713	\$
%	3.8286%	4.0263%	3.6528%	4.1143%	0.0000
% To Date	70.8310%	73.3052%	72.1897%	78.7556%	69.2822
April	\$35,416	\$62,586	\$63,209	\$79,859	\$
%	11.2825%	19.9382%	18.9651%	23.9607%	0.0000
% To Date	82.1134%	93.2434%	91.1548%	102.7164%	69.2822
May	\$51,376	\$23,662	\$23,731	\$18,881	\$
%	16.3671%	7.5381%	7.1201%	5.6650%	0.0000
% To Date	98.4805%	100.7815%	98.2749%	108.3813%	69.2822
June	\$6,266	\$4,682	\$5,094	\$5,726	\$
%	1.9962%	1.4917%	1.5285%	1.7181%	0.0000
% To Date	100.4767%	102.2732%	99.8034%	110.0995%	69.2822
TOTALS	\$315,396	\$321,035	\$332,635	\$366,951	\$253,95
Delinquency	-0.4767%	-2.2732%	0.1966%	-10.0995%	30.7178
	100.0000%	100.0000%	100.0000%	100.0000%	100.0000



2019 - 2020 Cash Flow by Month : November

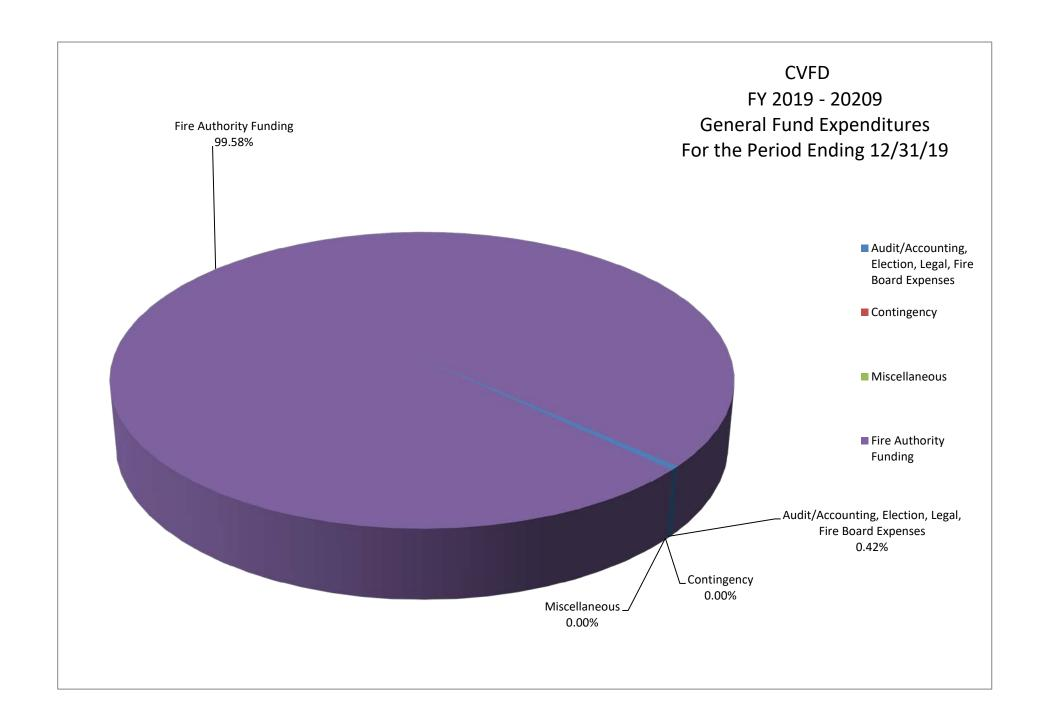
Γ	Actual			Projected								
	July	Aug.	Sept.	Oct.	Nov.	Dec.	Jan.	Feb.	March	April	May	June
Revenues:												
Taxes	14,597	10,706	30,894	1,807,742	373,908	286,760	349,203	349,203	349,203	349,203	349,203	349,203
FDAT	1,475	692	1,853	107,270	30,666	112,035	30,546	30,546	30,546	30,546	30,546	30,546
Interest Income	410	897	990	118	(2)	3,262	-	-	-	-	-	-
Other Income	-	-	-	-	-	-	167	167	167	167	167	167
RevenueTotals:	16,483	12,296	33,737	1,915,130	404,572	402,057	379,916	379,916	379,916	379,916	379,916	379,916
Expenditures:												
Audit/ acct, Election, Legal, Fire Board Exp	305	126	1,970	-	-	1,713	916	916	916	916	916	916
Contingency	-	-	-	-	-	-	-	-	-	-	-	-
Fire Authority Funding	92,435	-	28,779	33,737	1,915,130	404,572	379,000	379,000	379,000	379,000	379,000	379,000
Misc	-	-	-	-	-	-	-	-	-	-	-	-
ExpenditureTotals:	92,740	126	30,749	33,737	1,915,130	406,284	379,916	379,916	379,916	379,916	379,916	379,916
Monthly Net Cash	(76,257)	12,170	2,988	1,881,394	(1,510,558)	(4,227)	0	0	0	0	0	0
Cumulative Net Cash	(76,257)	(64,087)	(61,099)	1,820,294	309,736	305,509	305,509	305,509	305,509	305,509	305,509	305,509

Cash Balance



CHINO VALLEY FIRE DISTRICT REVENUE

	Current		YTD	
	Mont	h Revenue	Budget	
Taxes	\$	274,295	\$ 4,190,442	68.23
UPP Taxes	\$	12,465	\$ -	3.09
FDAT	\$	112,035	\$ 366,547	27.87
Interest Income	\$	3,262	\$ -	0.81
Other Income	\$	-	\$ 2,000	0.00
	\$	402,057	\$ 4,558,989	100.00



CHINO VALLEY FIRE DISTRICT EXPENSES

	С	Current Month Actual E		YTD Budget	
Audit/Accounting, Election, Legal, Fire Board Expenses Contingency Miscellaneous Fire Authority Funding	\$ \$ \$	1,713 - 404,572	\$\$ \$\$ \$\$	11,000 20,000 - 4,547,989	0.42 - - 99.58
	\$	406,284	\$	4,578,989	100

CHINO VALLEY FIRE GENERAL FUND December 2019

Real Estate Taxes	\$ 274,295.03
UPP Taxes	\$ 12,465.46
FDAT	\$ 112,035.11
Interest	\$ 3,261.77
TOTAL	\$ 402,057.37
Transferred to CAFMA	\$ 404,571.75



Monthly Statement

Chino Valley Fire Dist	GF			
Fund: 6065540000				
,	a la companya da companya d			A State Acres
Account	Period	YTD		
6065540000	Chino Valley Fire Dist GF			
Begin Balance:	511,085.72	201,574.02		
Income:	402,057.37	2,784,340.33		
LOC Advance:	.00	.00		
Expense:	(404,571.75)	(2,477,343.01)	LOC:	.00
LOC Payments:	.00	.00	Warrants Outstanding:	.00
Cash Balance:	508,571.34	508,571.34	End:	508,571.34

	Monthly Sta	itement Summary		
Source Code	Description		MTDAmount	YTDAmount
6065540000 Chino V	alley Fire Dist GF	Beginning Balance:	511,085.72	201,574.02
11100.2008	2008 Real Estate Taxes		.00	3.04
11100.2016	2016 Real Estate Taxes		.00	(163.70)
11100.2017	2017 Real Estate Taxes		.00	(155.22)
11100.2018	2018 Real Estate Taxes		11,879.27	54,383.31
11100.2019	2019 Real Estate Taxes		262,415.76	2,402,460.10
12100.2004	2004 Personal Property Taxes		.00	13.22
12100.2007	2007 Personal Property Taxes		.00	132.89
12100.2009	2009 Personal Property Taxes		4.62	52.60
12100.2010	2010 Personal Property Taxes		.00	20.16
12100.2014	2014 Personal Property Taxes		2.86	43.26
12100.2015	2015 Personal Property Taxes	99979999999999999999999999999999999999	.00	108.86
12100.2016	2016 Personal Property Taxes		35.74	233.43
12100.2017	2017 Personal Property Taxes		112.42	364.87
12100.2018	2018 Personal Property Taxes		716.50	2,480.05
12100.2019	2019 Personal Property Taxes		11,593.32	64,670.85
37150.0	FDAT Distributions		112,035.11	253,951.94
38108.0	Interest on Investments ICM		549.87	2,048.72
38109.0	Interest on Investments St Treas		2,711.90	3,691.95
90002.0	Interest Pd on Tax Roll Corrections	.00	(65.58)	
91032.0	Warrants Redeemed		.00	(2,625.53)
91702.0	Transfer out		(404,571.75)	(2,474,651.90)
		Ending Balance:	- 508,571.34	508,571.34
	Monthly S	statement Detail		
Date Notes		Doc #		Amount C/D



Monthly Statement

79.2	Source Code Total: 11,8	100.2018 2018 Real Estate Taxes Source Code Total:		1100.201
С	35.84	0	Tax Distribution	
C	522.38	0	Tax Distribution	
C	1,277.42	0	Tax Distribution	
C	46.42	0	Tax Distribution	
С	1,768.38	0	Tax Distribution	
С	93.67	0	Tax Distribution	
С	54.19	0	Tax Distribution	
С	794.89	0	Tax Distribution	12/10
С	179.40	0	Tax Distribution	
С	371.62	0	Tax Distribution	12/10
С	84.31	0	Tax Distribution	
С	49.80	0	Tax Distribution	-
С	47.23	0	Tax Distribution	12/12
С	59.22	0	Tax Distribution	12/12
С	87.51	0	Tax Distribution	12/13
С	3.82	0	Tax Distribution	12/13
С	195.60	0	Tax Distribution	12/19
С	146.87	0	Tax Distribution	12/19
С	436.62	0	Tax Distribution	12/20
С	343.62	0	Tax Distribution	12/23
С	385.74	0	Tax Distribution	12/24
С	528.26	0	Tax Distribution	12/26
С	88.01	0	Tax Distribution	12/26
С	263.40	0	Tax Distribution	12/26
С	107.06	0	Tax Distribution	12/27
С	258.56	0	Tax Distribution	12/27
С	159.49	0	Tax Distribution	12/27
С	2,926.15	0	Tax Distribution	12/30
С	393.58	0	Tax Distribution	12/31
С	170.21	0	Tax Distribution	12/31
15.76	Source Code Total: 262,4		9 2019 Real Estate Taxes	100.2019
С	2,255.99	0	Tax Distribution	12/02
С	496.54	0	Tax Distribution	12/02
С	29.91	0	Tax Distribution	12/02
С	372.87	0	Tax Distribution	12/02
С	2,988.77	0	Tax Distribution	12/02
С	62.40	0	Tax Distribution	12/02
С	2,481.01	0	Tax Distribution	12/03
С	216.58	0	Tax Distribution	12/03
С	51.71	0	Tax Distribution	12/03
С	2,806.38	0	Tax Distribution	12/03



Monthly Statement

С	2.15	0	12/03 Tax Distribution
С	567.02	0	12/04 Tax Distribution
C	378.82	0	12/04 Tax Distribution
С	1,200.87	0	12/04 Tax Distribution
С	4,519.71	0	12/04 Tax Distribution
С	398.26	0	12/04 Tax Distribution
С	1,222.40	0	12/04 Tax Distribution
С	2,683.06	0	12/04 Tax Distribution
С	560.82	0	12/04 Tax Distribution
С	107.63	0	12/04 Tax Distribution
С	1,314.38	0	12/05 Tax Distribution
С	528.48	0	12/05 Tax Distribution
С	517.92	0	12/05 Tax Distribution
С	250.47	0	12/05 Tax Distribution
С	2,601.34	0	12/05 Tax Distribution
С	252.18	0	12/05 Tax Distribution
С	1,145.31	0	12/05 Tax Distribution
С	1,414.82	0	12/06 Tax Distribution
С	252.35	0	12/06 Tax Distribution
С	625.40	0	12/06 Tax Distribution
С	7,014.77	0	12/06 Tax Distribution
С	263.68	0	12/06 Tax Distribution
С	1,189.49	0	12/06 Tax Distribution
С	4,194.59	0	12/09 Tax Distribution
С	267.57	0	12/09 Tax Distribution
С	.02	0	12/09 Tax Distribution
С	3.05	0	12/09 Tax Distribution
С	639.14	0	12/09 Tax Distribution
С	154.31	0	12/09 Tax Distribution
С	1,701.68	0	12/10 Tax Distribution
С	44.35	0	12/10 Tax Distribution
С	581.60	0	12/10 Tax Distribution
С	3,284.34	0	12/10 Tax Distribution
С	2,133.76	0	12/10 Tax Distribution
С	576.35	0	12/10 Tax Distribution
С	1,541.42	0	12/11 Tax Distribution
С	788.31	0	12/11 Tax Distribution
С	449.44	0	12/11 Tax Distribution
С	2,735.22	0	12/11 Tax Distribution
C	1,632.54	0	12/11 Tax Distribution
С	1,715.27	0	12/11 Tax Distribution
C	1,250.83	0	12/11 Tax Distribution
C	4,634.94	0	12/12 Tax Distribution



Monthly Statement

С	345.91	0	12/12 Tax Distribution
С	509.92	0	12/12 Tax Distribution
С	1,181.94	0	12/12 Tax Distribution
С	77.78	0	12/12 Tax Distribution
С	1,347.78	0	12/12 Tax Distribution
С	408.49	0	12/12 Tax Distribution
С	5,253.44	0	12/13 Tax Distribution
С	288.88	0	12/13 Tax Distribution
С	1,129.38	0	12/13 Tax Distribution
С	2,064.79	0	12/13 Tax Distribution
С	882.20	0	12/13 Tax Distribution
С	220.95	0	12/13 Tax Distribution
С	627.30	0	12/13 Tax Distribution
С	1,611.68	0	12/13 Tax Distribution
С	7,524.97	0	12/16 Tax Distribution
С	482.60	0	12/16 Tax Distribution
С	1,335.36	0	12/16 Tax Distribution
С	92.21	0	12/16 Tax Distribution
С	406.23	0	12/16 Tax Distribution
С	1,171.46	0	12/16 Tax Distribution
С	1,069.58	0	12/16 Tax Distribution
С	6,046.62	0	12/17 Tax Distribution
С	3,242.41	0	12/17 Tax Distribution
С	98.92	0	2/17 Tax Distribution
С	1,394.20	0	12/17 Tax Distribution
С	833.88	0	12/17 Tax Distribution
С	1,412.79	0	12/17 Tax Distribution
С	5,776.72	0	12/18 Tax Distribution
С	58.59	0	12/18 Tax Distribution
С	2,913.92	0	12/18 Tax Distribution
С	250.80	0	12/18 Tax Distribution
С	2,479.06	0	12/18 Tax Distribution
С	2,513.17	0	12/18 Tax Distribution
С	778.59	0	12/18 Tax Distribution
С	870.60	0	12/18 Tax Distribution
С	1,704.64	0	12/19 Tax Distribution
С	3,904.06	0	12/19 Tax Distribution
С	1,353.16	0	12/19 Tax Distribution
С	1,291.77	0	12/19 Tax Distribution
С	87.10	0	12/19 Tax Distribution
С	1,104.06	0	12/19 Tax Distribution
С	432.50	0	12/19 Tax Distribution
С	3,435.05	0	12/20 Tax Distribution



Monthly Statement

12/20	Tax Distribution	0	1,200.86	С
12/20	Tax Distribution	0	8,613.01	С
12/20	Tax Distribution	0	1,227.91	С
12/20	Tax Distribution	0	833.91	С
12/20	Tax Distribution	0	1,450.80	С
12/23	Tax Distribution	0	8,040.70	С
12/23	Tax Distribution	0	530.72	С
12/23	Tax Distribution	0	3,320.34	С
12/23	Tax Distribution	0	806.94	С
12/23	Tax Distribution	0	844.65	С
12/23	Tax Distribution	0	2,855.74	С
12/23	Tax Distribution	0	958.86	С
12/23	Tax Distribution	0	440.63	С
12/24	Tax Distribution	0	1,496.73	С
12/24	Tax Distribution	0	1,281.98	С
12/24	Tax Distribution	0	2,508.95	С
12/24	Tax Distribution	0	350.64	С
12/24	Tax Distribution	0	869.34	С
12/24	Tax Distribution	0	1,246.46	С
12/26	Tax Distribution	0	6,528.18	С
12/26	Tax Distribution	0	375.58	С
12/26	Tax Distribution	0	9,758.37	С
12/26	Tax Distribution	0	558.98	С
12/26	Tax Distribution	0	409.77	С
12/26	Tax Distribution	0	94.57	С
12/27	Tax Distribution	0	3,304.95	С
12/27	Tax Distribution	0	175.03	С
12/27	Tax Distribution	0	857.57	С
12/27	Tax Distribution	0	1,129.39	С
12/27	Tax Distribution	0	13,404.88	С
12/27	Tax Distribution	0	739.99	С
12/27	Tax Distribution	0	2,325.33	С
12/30	Tax Distribution	0	8,372.67	С
12/30	Tax Distribution	0	996.96	С
12/30	Tax Distribution	0	17,081.52	С
12/30	Tax Distribution	0	29.52	С
12/30	Tax Distribution	0	115.76	С
12/30	Tax Distribution	0	217.81	С
12/30	Tax Distribution	0	328.74	С
12/30	Tax Distribution	0	91.81	С
12/30	Tax Distribution	0	148.66	С
	Tax Distribution	0	3,560.07	С
	Tax Distribution	0	451.66	С



Monthly Statement

12/31 T	ax Distribution	0	715.80	С
12/31 T	ax Distribution	0	8,376.35	С
12/31 T	ax Distribution	0	668.97	С
12/31 T	ax Distribution	0	2,644.13	С
12/31 T	ax Distribution	0	72.80	С
12/31 T	ax Distribution	0	38.94	С
12/31 T	ax Distribution	0	719.77	С
12/31 T	ax Distribution	0	124.38	С
12100.2009	2009 Personal Property Taxes		Source Code Total	: 4.62
12/27 T	ax Distribution	0	4.62	С
12100.2014	2014 Personal Property Taxes		Source Code Total	: 2.86
12/18 T	ax Distribution	0	2.86	С
12100.2016	2016 Personal Property Taxes		Source Code Total:	35.74
12/05 T	ax Distribution	0	7.80	С
12/18 T	ax Distribution	0	19.17	С
12/20 T	ax Distribution	0	8.77	С
12100.2017	2017 Personal Property Taxes		Source Code Total: 1	12.42
12/18 T	ax Distribution	0	19.17	С
12/31 T	ax Distribution	0	93.25	С
12100.2018	2018 Personal Property Taxes		Source Code Total: 7	16.50
12/02 T	ax Distribution	0	22.76	С
12/04 T	ax Distribution	0	251.29	С
12/13 T	ax Distribution	0	18.71	С
12/17 T	ax Distribution	0	34.86	С
12/18 T	ax Distribution	0	19.18	С
12/18 T	ax Distribution	0	12.86	С
12/30 T	ax Distribution	0	263.57	С
12/31 T	ax Distribution	0	93.27	С
12100.2019	2019 Personal Property Taxes		Source Code Total: 11,5	93.32
12/02 T	ax Distribution	0	76.56	С
12/03 T	ax Distribution	0	116.24	С
12/03 T	ax Distribution	0	240.35	С
12/04 T	ax Distribution	0	39.48	С
12/05 T	ax Distribution	0	62.57	С
12/05 Ta	ax Distribution	0	203.84	С
12/05 Ta	ax Distribution	0	39.23	С
12/06 T	ax Distribution	0	7.28	С
12/06 T	ax Distribution	0	500.19	С
12/06 T	ax Distribution	0	104.72	С
12/09 T	ax Distribution	0	37.41	С
	ax Distribution	0	9.10	С
12/10 T	ax Distribution	0	39.71	С
	ax Distribution	0	107.46	С



Monthly Statement

12/11 Tax Distribution	0	22.92	С
12/12 Tax Distribution	0	250.10	С
12/12 Tax Distribution	0	30.43	С
12/13 Tax Distribution	0	50.45	С
12/13 Tax Distribution	0	80.28	С
12/16 Tax Distribution	0	2,644.61	С
12/16 Tax Distribution	0	49.44	С
12/17 Tax Distribution	0	471.20	С
12/18 Tax Distribution	0	186.20	С
12/19 Tax Distribution	0	81.86	С
12/19 Tax Distribution	0	73.26	С
12/20 Tax Distribution	0	186.35	С
12/20 Tax Distribution	0	202.26	С
12/20 Tax Distribution	0	49.59	С
12/23 Tax Distribution	0	40.91	С
12/23 Tax Distribution	0	213.47	С
12/23 Tax Distribution	0	298.68	С
12/23 Tax Distribution	0	69.05	С
12/24 Tax Distribution	0	86.24	С
12/24 Tax Distribution	0	82.28	С
12/26 Tax Distribution	0	373.16	С
12/26 Tax Distribution	0	152.66	С
12/27 Tax Distribution	0	63.03	С
12/27 Tax Distribution	0	33.14	С
12/27 Tax Distribution	0	230.75	С
12/27 Tax Distribution	0	169.54	С
12/27 Tax Distribution	0	343.75	С
12/30 Tax Distribution	0	216.66	С
12/30 Tax Distribution	0	720.78	С
12/31 Tax Distribution	0	116.57	С
12/31 Tax Distribution	0	28.25	С
12/31 Tax Distribution	0	222.44	С
12/31 Tax Distribution	0	573.31	С
12/31 Tax Distribution	0	411.22	С
12/31 Tax Distribution	0	1,184.34	С
150.0 FDAT Distributions		Source Code Total: 112,0	
12/02 Fire Dist Assistance Tax 0.153822	0	985.53	С
12/03 Fire Dist Assistance Tax 0.146399	0	936.23	c
12/04 Fire Dist Assistance Tax 0.146399	0	1,266.50	c
12/05 Fire Dist Assistance Tax 0.146399	0	1,198.10	c
12/05 Corr FDAT Allocation for 8/23 thru 8/31/19	0	80.36	c
12/05 Corr FDAT Allocation for 9/1 thru 9/30/19	0	1,072.83	c
12/05 Corr FDAT Allocation for 10/1 thru 10/31/19	0	62,118.46	С



Monthly Statement

	Count	Amou	ant		
Payee Name	Warrant	Amount	Issue Dt Status Vo Dt	ouch	er
Wa	rrant Detail				
	40000 Chino Valley		Ending Balance: 508	- 1	
12/23 CAFMA email transfer request 12/23/19)	(404,571.7		D
12/30 Transfer out			Source Code Total: (404		
12/30 Investment Interest					c
12/30 Investment Interest)			т.9 С
12/30 Investment Interest 88109.0 Interest on Investments St Treas			Source Code Total:	Ł	_
12/30 Investment Interest)	140.64		c
12/30 Investment Interest		,	272.90		c
12/30 Investment Interest			27.23		c
12/30 Investment Interest)			с С
12/30 Investment Interest			32.		C C
12/30 Investment Interest		2	Source Code Tota		
12/31 Fire Dist Assistance Tax 0.146399		0	2,719.		C
12/30 Fire Dist Assistance Tax 0.146399 12/31 Fire Dist Assistance Tax 0.146399)	3,720.4		C
12/27 Fire Dist Assistance Tax 0.146399 12/30 Fire Dist Assistance Tax 0.146399			1,338.		C
12/26 Fire Dist Assistance Tax 0.146399			2,474.		C
12/24 Fire Dist Assistance Tax 0.146399			969.		C
12/23 Fire Dist Assistance Tax 0.146399			1,884.	_	C
12/20 Fire Dist Assistance Tax 0.146399		0	1,469.		C
12/19 Fire Dist Assistance Tax 0.146399)	2,028.		C
12/18 Fire Dist Assistance Tax 0.146399		0	1,391.		С
12/17 Fire Dist Assistance Tax 0.146399)	1,083.		С
12/16 Fire Dist Assistance Tax 0.146399		0	1,814.		С
12/13 Fire Dist Assistance Tax 0.146399		0	1,042.		С
12/12 Fire Dist Assistance Tax 0.146399		D	1,060.		С
12/11 Fire Dist Assistance Tax 0.146399		D	1,044.		С
12/10 Fire Dist Assistance Tax 0.146399		0	1,416.	30	С
12/09 Corr FDAT Adj for 11/25thru11/27 C#110091	0 12/6/19		(16,569.53)		
12/09 Fire Dist Assistance Tax 0.146399		D	798.	18	С
12/06 Fire Dist Assistance Tax 0.146399		ס	979.50		
12/06 Corr FDAT Allocation for 12/2/19			(47.57)		
12/05 Corr FDAT Allocation for 11/25 and 11/26/19		0	17,232.	44	С



Monthly Statement

Date Range: 12/1/2019 to 12/31/2019

Chino Valley Fire Dist Bond Fund Fund: 6065640000

Bank Reconciliation Summary

BANK CONTROL ID: GEN - GENERAL FUND	DESC: GENERAL FUND	ACCOUNT NO: 00000000000000
Beginning Balance:	12/01/19	\$511,085.72
Deposits and Credits:		\$402,057.37
Checks and Charges:		(\$404,571.75)
Adjustments:		\$0.00
Ending Balance Per Reconciliation:		\$508,571.34
Ending Balance Per Bank Statement:	12/31/19	\$508,571.34
* Outstanding Deposits and Credits:	12/31/19	\$0.00
* Outstanding Checks and Charges:	12/31/19	(\$1,712.50)
Ending Book Balance:	12/31/19	\$506,858.84

BR Checks and Charges Cleared

GEN	General Fund		General Fund		000000000000000
Date	Document	Description	Modu	le Company	Amount
12/31/19	Cash w/County	Transfer to CAFMA	GL	CHINOV	\$404,571.75
			TOTAL CHEC	KS AND CHARGES CLEARED	\$404,571.75

BR Checks and Charges Outstanding

GEN	General Fund	(General Fund		000000000000000000000000000000000000000
Date	Document	Description	Modul	e Company	Amount
12/16/19	706550012	SC Audit and Accounting	AP	CHINOV	\$1,397.50
12/30/19	706550013	Nicolas J. Cornelius	AP	CHINOV	\$315.00
			TOTAL CHECKS AN	D CHARGES OUTSTANDING:	\$1,712.50

BR Deposits and Credits Cleared

GEN	General Fund		General Fund			000000000000000
Date	Document	Description		Module	Company	Amount
12/31/19	Cash w/County	Tax & Interest Revenue		GL	CHINOV	\$402,057.37
			TOTAL DE	EPOSITS AN	D CREDITS CLEARED:	\$402,057.37

BR Deposits and Credits Outstanding

For the Bank Statement ending:

Data Daamaant	Description	Madula	0	A
Date Document	Description	Module	Company	Amount

TOTAL DEPOSITS AND CREDITS OUTSTANDING:

1/16/20 1:01:51 PM

Chino Valley Fire District

Bank Reconciliation Register

Document Number	Date	BR Status	Void?	Description	Date Cleared	Amount		
MODULE: CHECKS FROM ACCOUNTS PAYABLE								
BANK CONTROL ID: GEN - GENERAL FUND								
706550012	12/16/19	Retrieved	No	SC Audit and Accounting		\$1,397.50		
706550013	12/30/19	Retrieved	No	Nicolas J. Cornelius		\$315.00		
					SUB TOTAL FOR BANK:	\$1,712.50		
					TOTAL FOR MODULE:	\$1,712.50		
MODULE: JOURNAL ENTRIES FROM GENERAL LEDGER								
BANK CONTROL ID: GEN - GENERAL FUND								
Cash w/County	12/31/19	Marked	No	Transfer to CAFMA	01/16/20	\$404,571.75		
Cash w/County	12/31/19	Marked	No	Tax & Interest Revenue	01/16/20	\$402,057.37		
					SUB TOTAL FOR BANK:	\$806,629.12		
					TOTAL FOR MODULE:	\$806,629.12		

Page: 1

BR Adjustments Report

For the Bank Statement ending:

Date	Document	Description	GL Account	Offset Amt	Adj. Amt
DOCUMEN	Т:				

ADJUSTMENT DOCUMENT " TOTAL:

TOTAL FOR ALL ADJUSTMENTS:

Chino Valley Fire District Income Statement (Original Budget to Actual Comparison) For the period of 12/1/2019 Through 12/31/2019

Fund: (10) General Fund

			Current Perio	d			Year To Da	ate	
	Account	Actual	Budget	Variance	%	Actual	Budget	Variance	%
<u>Revenues</u>									
Real Estate Tax	1040000000	\$274,295.03	\$0.00	\$274,295.03	0.0%	\$2,456,527.53	\$4,190,442.00	\$(1,733,914.47)	(41.4)%
Personal Property Tax	10410000000	12,465.46	0.00	12,465.46	0.0	68,120.19	0.00	68,120.19	0.0
Fire District Assistance Tax	10420000000	112,035.11	0.00	112,035.11	0.0	253,951.94	366,547.00	(112,595.06)	(30.7)
Interest Income-General Fund	10490000000	3,261.77	0.00	3,261.77	0.0	5,675.09	0.00	5,675.09	0.0
Rebates/Refunds	1050000000	0.00	0.00	0.00	0.0	0.00	2,000.00	(2,000.00)	(100.0)
Net Revenues		\$402,057.37	\$0.00	\$402,057.37	0.0 %	\$2,784,274.75	\$4,558,989.00	\$(1,774,714.25)	(38.9)%
Program Expenses									
Fire Authority Funding	10670010000	\$404,571.75	\$0.00	\$(404,571.75)	0.0%	\$2,474,651.90	\$4,547,989.00	\$2,073,337.10	45.6%
Total Program Expenses		\$404,571.75	\$0.00	\$(404,571.75)	0.0 %	\$2,474,651.90	\$4,547,989.00	\$2,073,337.10	45.6 %
Fund Raising Expenses									
Audit & Accounting	10640010000	\$1,397.50	\$0.00	\$(1,397.50)	0.0%	\$2,985.00	\$5,000.00	\$2,015.00	40.3%
Legal Services - Routine	10641010000	315.00	0.00	(315.00)	0.0	1,002.50	5,000.00	3,997.50	80.0
Legal Services-Non Routine	10641010600	0.00	0.00	0.00	0.0	0.00	1,000.00	1,000.00	100.0
Fire Board Expenses	10644110000	0.00	0.00	0.00	0.0	125.53	0.00	(125.53)	0.0
Total Fund Raising Expenses		\$1,712.50	\$0.00	\$(1,712.50)	0.0 %	\$4,113.03	\$11,000.00	\$6,886.97	62.6 %
Total Expenses		\$406,284.25	_	\$(406,284.25)	_	\$2,478,764.93	\$4,558,989.00	\$2,080,224.07	45.6%
Net Income (Loss)	_	\$(4,226.88)	\$0.00	\$(4,226.88)	0.0%	\$305,509.82	\$0.00	\$305,509.82	0.0%

Balance Sheet

As of 12/31/2019

Fund: (10) General Fund

Assets

Current Assets		
Cash with Yavapai County	\$506,858.84	
Taxes Receivable	124,421.50	
Total Current Assets		\$631,280.34
Total Assets	-	\$631,280.34
Liabi	lities and Net Assets	
Current Liabilities		
Accounts Payable	\$305.00	
CAFMA Accounts Payable	92,434.52	
Total Current Liabilities		\$92,739.52
Total Liabilities	-	\$92,739.52
Net Assets		
Fund Balance	\$(3,430,633.98)	
Current Year Net Assets	305,509.82	
Total Net Assets		(3,125,124.16)
Total Liabilities and Net Assets		\$(3,032,384.64)

1/16/20 1:03:35 PM

Chino Valley Fire District GL Account Ledger - Detail By Period 12/1/2019 through 12/31/2019

Batch	Journal	Entry #	Date	Job	Document	Description	Debits	Credits	Balance
10.1100.0	0.0.000		CASH WI	TH YAVAPAI CO	DUNTY				\$511,085.72
2086	CD	143424	12/16/19		706550012	SC Audit and Accounting - Cash Disbursement SCAUD1	-	1,397.50	509,688.22
2089	CD	143436	12/30/19		706550013	Nicolas J. Cornelius - Cash Disbursement CORNIC	-	315.00	509,373.22
2088	GJ	143435	12/31/19		Cash w/County	Transfer to CAFMA	-	404,571.75	104,801.47
2091	GJ	143447	12/31/19		Cash w/County	Tax & Interest Revenue	402,057.37	-	506,858.84
						CASH WITH YAVAPAI COUNTY TOTALS:	\$402,057.37	\$406,284.25	\$506,858.84
						TOTAL OF LEDGER:	\$402,057.37	\$406,284.25	\$506,858.84

Page: 1

1/16/20 1:03:54 PM

Chino Valley Fire District

Page: 1

GL Trial Balance Worksheet

For The Period of 12/1/2019 through 12/31/2019

		_	Balances					
Account	Description		Beginning	Debits	Credits	Ending	Adjustments	
10.1100.0.0.000	Cash with Yavapai County		\$511,085.72	\$402,057.37	\$406,284.25	\$506,858.84		
		TOTALS:	\$511,085.72	\$402,057.37	\$406,284.25	\$506,858.84		

CHINO VALLEY FIRE DISTRICT BOND DEBT SERVICE ACCOUNT: 6-65640-7000 BANK RECONCILIATION DECEMBER, 2019

Reconciliation:			Bank Statement E
Beginning Balance (CVFD):	\$	357,930.57	Balance Per Bank:
Deposits:	\$	28,623.36	Outstanding Audit a
Disbursements:	\$	-	
Interest Income:	\$	1,452.93	
Principal and Interest payments	\$	(55,716.25)	
County Adj Interest Correction	\$	-	
Ending Balance:	\$	332,290.61	Ending Balance:
Deposits Per Bank Statement:			
Fire District Deposits:	\$	-	
Real Estate Taxes:	\$	27,375.47	
Personal Property Taxes:	\$	1,247.89	
ADOT Game/Fish In Lieu:	\$	-	
Ending Balance:	¢	28,623.36	

Scott	Α	Freitag
-------	---	---------

Reconciliation Approved By:

Scott Freitag, Fire Chief

David Tharp

Digitally signed by David Tharp Date: 2020.01.20 09:09:19 -07'00'

Digitally signed by Debbie S. Spingola

Date: 2020.01.16 13:47:45 -07'00'

Digitally signed by Scott A Freitag Date: 2020.01.20 10:21:50 -07'00'

\$

\$

\$

332,290.61

332,290.61

Reconciliation Reviewed By:

David Tharp, Assistant Chief of Administration

Reconciliation Prepared By:

Debbie S. Spingola

Debbie Spingola, Finance Manager

CHINO VALLEY FIRE BOND DEBT SERVICE December 2019

Real Estate Taxes	\$ 27,375.47
UPP Taxes	\$ 1,247.89
Interest	\$ 1,452.93
TOTAL	\$ 30,076.29

Monthly Statement

		D		Perio	Account
			Dist BDS	Chino Valley	6065640700
		129,476.11	930.57	3	Begin Balance:
		258,958.26	076.29		Income:
		.00	.00		LOC Advance:
	LOC:	(56,143.76)	16.25)	(5	Expense:
	s Outstanding:	.00	.00		LOC Payments:
332,290	End:	332,290.61	290.61	3	Cash Balance:
		nent Sumi	lonthly Sta		
TDAmount	MTDAmount Y		a a a a a a a a a a a a a a a a a a a	Description	Source Code
129,470	357,930.57	Beginning Ba		lley Fire Dist	6065640700 Chino Val
	.00		axes	2008 Real Esta	11100.2008
(19	.00		axes	2016 Real Esta	11100.2016
(17	.00		axes	2017 Real Esta	11100.2017 2
5,833	1,274.17		axes	2018 Real Esta	11100.2018
238,960	26,101.30		axes	2019 Real Esta	11100.2019
10	.00		erty Taxes	2007 Personal	12100.2007
(.58		erty Taxes	2009 Personal	12100.2009
	.00		erty Taxes	2010 Personal	12100.2010
	.38		erty Taxes	2014 Personal	12100.2014
1:	.00		erty Taxes	2015 Personal	12100.2015
27	4.19		erty Taxes	2016 Personal	12100.2016
4:	12.74		erty Taxes	2017 Personal	12100.2017
260	76.86		erty Taxes	2018 Personal	12100.2018
6,432	1,153.14		erty Taxes	2019 Personal	12100.2019
3,470	581.07		nents ICM	Interest on Inv	38108.0
3,924	871.86		nents St Treas	Interest on Inv	38109.0
(7	.00	Interest Pd on Tax Roll Corrections		90002.0 1	
(420	.00			Paying Agent F	92185.0 F
(55,716	(55,716.25)		nent	Bond Interest P	92190.0 E
	332,290.61	Ending Ba			

Date	Date Notes Doc #		Amount	C/D
606564070	0 Chino Valley Fire Dist BDS		Beginning Balance: 357,93	30.57
11100.201	.8 2018 Real Estate Taxes		Source Code Total: 1,2	74.17
12/02	Tax Distribution	0	3.84	С
12/02	Tax Distribution	0	56.03	С
12/03	Tax Distribution	0	137.02	С
12/04	Tax Distribution	0	4.98	С
12/05	Tax Distribution	0	189.67	С





Monthly Statement

12/05 T	ax Distribution	0	10.05	С
12/09 T	ax Distribution	0	5.81	С
12/10 T	ax Distribution	0	85.26	С
12/10 T	ax Distribution	0	19.24	С
12/10 T	ax Distribution	0	39.86	С
12/11 T	ax Distribution	0	9.04	С
12/12 T	ax Distribution	0	5.34	С
12/12 T	ax Distribution	0	5.07	С
12/12 T	ax Distribution	0	6.35	С
12/13 T	ax Distribution	0	9.39	С
12/13 T	ax Distribution	0	.41	С
12/19 T	ax Distribution	0	20.98	С
12/19 T	ax Distribution	0	15.75	С
12/20 T	ax Distribution	0	46.83	С
12/23 T	ax Distribution	0	36.86	С
12/24 T	ax Distribution	0	41.38	С
12/26 T	ax Distribution	0	56.66	С
12/26 T	ax Distribution	0	9.44	С
12/26 T	ax Distribution	0	28.25	С
12/27 T	ax Distribution	0	11.48	С
12/27 T	ax Distribution	0	27.74	С
12/27 T	ax Distribution	0	17.11	С
12/30 T	ax Distribution	0	313.87	С
12/31 T	ax Distribution	0	42.21	С
12/31 T	ax Distribution	0	18.25	С
1100.2019	2019 Real Estate Taxes		Source Code Total: 26,1	01.3
12/02 T	ax Distribution	0	224.37	С
12/02 T	ax Distribution	0	49.39	С
12/02 T	ax Distribution	0	2.98	С
12/02 T	ax Distribution	0	37.09	С
12/02 T	ax Distribution	0	297.28	С
12/02 T	ax Distribution	0	6.21	С
12/03 T	ax Distribution	0	246.79	С
12/03 T	ax Distribution	0	21.55	С
12/03 T	ax Distribution	0	5.14	С
12/03 T	ax Distribution	0	279.12	С
	ax Distribution	0	.21	С
12/04 T	ax Distribution	0	56.40	С
12/04 T	ax Distribution	0	37.68	С
	ax Distribution	0	119.45	С
	ax Distribution	0	449.55	С
	ax Distribution	0	39.60	С
	ax Distribution	0	121.59	С



Monthly Statement

С	266.87	0	12/04 Tax Distribution
С	55.78	0	12/04 Tax Distribution
С	10.71	0	12/04 Tax Distribution
С	130.74	0	12/05 Tax Distribution
С	52.56	0	12/05 Tax Distribution
С	51.52	0	12/05 Tax Distribution
С	24.91	0	12/05 Tax Distribution
С	258.75	0	12/05 Tax Distribution
С	25.08	0	12/05 Tax Distribution
С	113.92	0	12/05 Tax Distribution
С	140.73	0	12/06 Tax Distribution
С	25.11	0	12/06 Tax Distribution
С	62.21	0	12/06 Tax Distribution
С	697.73	0	12/06 Tax Distribution
С	26.22	0	12/06 Tax Distribution
С	118.32	0	12/06 Tax Distribution
С	417.21	0	12/09 Tax Distribution
С	26.61	0	12/09 Tax Distribution
С	.30	0	12/09 Tax Distribution
С	63.57	0	12/09 Tax Distribution
С	15.35	0	12/09 Tax Distribution
С	169.25	0	12/10 Tax Distribution
С	4.41	0	12/10 Tax Distribution
С	57.85	0	12/10 Tax Distribution
С	326.68	0	12/10 Tax Distribution
С	212.23	0	12/10 Tax Distribution
С	57.33	0	12/10 Tax Distribution
С	153.32	0	12/11 Tax Distribution
С	78.41	0	12/11 Tax Distribution
С	44.70	0	12/11 Tax Distribution
С	272.29	0	12/11 Tax Distribution
С	162.38	0	12/11 Tax Distribution
С	170.61	0	12/11 Tax Distribution
С	124.41	0	12/11 Tax Distribution
С	461.02	0	12/12 Tax Distribution
С	34.41	0	12/12 Tax Distribution
С	50.72	0	12/12 Tax Distribution
С	117.56	0	12/12 Tax Distribution
С	7.74	0	12/12 Tax Distribution
С	134.06	0	12/12 Tax Distribution
С	40.63	0	12/12 Tax Distribution
С	522.54	0	12/13 Tax Distribution
С	28.73	0	12/13 Tax Distribution



Monthly Statement

С	112.33	0	12/13 Tax Distribution
С	205.37	0	12/13 Tax Distribution
С	87.74	0	12/13 Tax Distribution
С	21.97	0	12/13 Tax Distribution
С	62.40	0	12/13 Tax Distribution
С	160.30	0	12/13 Tax Distribution
С	748.47	0	12/16 Tax Distribution
С	48.00	0	12/16 Tax Distribution
С	132.82	0	12/16 Tax Distribution
C	9.17	0	12/16 Tax Distribution
С	40.41	0	12/16 Tax Distribution
С	116.52	0	12/16 Tax Distribution
С	106.38	0	12/16 Tax Distribution
С	601.41	0	12/17 Tax Distribution
C	322.51	0	12/17 Tax Distribution
C	9.84	0	12/17 Tax Distribution
C	138.68	0	12/17 Tax Distribution
C	82.94	0	12/17 Tax Distribution
C	140.53	0	12/17 Tax Distribution
C	574.58	0	12/18 Tax Distribution
C	5.83	0	12/18 Tax Distribution
C	289.82	0	12/18 Tax Distribution
C	24.94	0	12/18 Tax Distribution
C	246.58	0	12/18 Tax Distribution
C	249.98	0	12/18 Tax Distribution
C	77.45	0	12/18 Tax Distribution
C	86.60	0	12/18 Tax Distribution
C	169.54	0	12/19 Tax Distribution
C	388.33	0	12/19 Tax Distribution
C	134.59	0	12/19 Tax Distribution
C	128.49	0	12/19 Tax Distribution
C	8.66	0	12/19 Tax Distribution
C	109.82	0	12/19 Tax Distribution
C	43.02	0	12/19 Tax Distribution
C	341.67	0	12/20 Tax Distribution
C	119.44	0	12/20 Tax Distribution
C	856.72	0	12/20 Tax Distribution
C	122.13	0	12/20 Tax Distribution
C	82.95	0	12/20 Tax Distribution
C	144.30	0	12/20 Tax Distribution
C	799.74	0	12/23 Tax Distribution
C	52.78	0	12/23 Tax Distribution
С	330.28	0	12/23 Tax Distribution



Monthly Statement

C	80.27	0	12/23 Tax Distribution
C	84.01	0	12/23 Tax Distribution
C	284.04	0	12/23 Tax Distribution
(95.38	0	12/23 Tax Distribution
C	43.83	0	12/23 Tax Distribution
(148.86	0	12/24 Tax Distribution
(127.52	0	12/24 Tax Distribution
(249.55	0	12/24 Tax Distribution
(34.88	0	12/24 Tax Distribution
(86.46	0	12/24 Tax Distribution
(123.97	0	12/24 Tax Distribution
(649.32	0	12/26 Tax Distribution
(37.36	0	12/26 Tax Distribution
(970.59	0	12/26 Tax Distribution
(55.59	0	12/26 Tax Distribution
. (40.75	0	12/26 Tax Distribution
(9.41	0	12/26 Tax Distribution
	328.70	0	12/27 Tax Distribution
	17.41	0	12/27 Tax Distribution
	85.30	0	12/27 Tax Distribution
(112.32	0	12/27 Tax Distribution
(1,333.32	0	12/27 Tax Distribution
(73.60	0	12/27 Tax Distribution
(231.29	0	12/27 Tax Distribution
(832.79	0	12/30 Tax Distribution
(99.17	0	12/30 Tax Distribution
(1,699.02	0	12/30 Tax Distribution
	2.94	0	12/30 Tax Distribution
	11.52	0	12/30 Tax Distribution
4	21.67	0	12/30 Tax Distribution
1	32.70	0	12/30 Tax Distribution
	9.13	0	12/30 Tax Distribution
	14.78	0	12/30 Tax Distribution
(354.09	0	12/31 Tax Distribution
(44.92	0	12/31 Tax Distribution
(71.19	0	12/31 Tax Distribution
(833.13	0	12/31 Tax Distribution
(66.54	0	12/31 Tax Distribution
(262.99	0	12/31 Tax Distribution
(7.24	0	12/31 Tax Distribution
(3.87	0	12/31 Tax Distribution
(71.59	0	12/31 Tax Distribution
(12.38	0	12/31 Tax Distribution



Monthly Statement

12100.2009 2009 Personal Property Taxes		Source Code Tot	
12/27 Tax Distribution	0	.58	С
12100.2014 2014 Personal Property Taxes		Source Code Tot	· · ·
12/18 Tax Distribution	0	.38	
12100.2016 2016 Personal Property Taxes		Source Code Tota	l: 4.19
12/05 Tax Distribution	0	.91	С
12/18 Tax Distribution	0	2.25	С
12/20 Tax Distribution	0	1.03	С
12100.2017 2017 Personal Property Taxes		Source Code Total:	12.74
12/18 Tax Distribution	0	2.17	С
12/31 Tax Distribution	0	10.57	С
12100.2018 2018 Personal Property Taxes		Source Code Total:	76.8
12/02 Tax Distribution	0	2.44	С
12/04 Tax Distribution	0	26.95	С
12/13 Tax Distribution	0	2.01	С
12/17 Tax Distribution	0	3.74	С
12/18 Tax Distribution	0	2.06	С
12/18 Tax Distribution	0	1.38	С
12/30 Tax Distribution	0	. 28.27	С
12/31 Tax Distribution	0	10.01	С
12100.2019 2019 Personal Property Taxes		Source Code Total: 1,1	153.14
12/02 Tax Distribution	0	7.62	С
12/03 Tax Distribution	0	11.56	С
12/03 Tax Distribution	0	23.91	С
12/04 Tax Distribution	0	3.93	С
12/05 Tax Distribution	0	6.23	С
12/05 Tax Distribution	0	20.28	С
12/05 Tax Distribution	0	3.91	С
12/06 Tax Distribution	0	.72	С
12/06 Tax Distribution	0	49.75	С
12/06 Tax Distribution	0	10.42	С
12/09 Tax Distribution	0	3.72	С
12/10 Tax Distribution	0	.90	С
12/10 Tax Distribution	0	3.95	С
12/11 Tax Distribution	0	10.69	C
12/11 Tax Distribution	0	2.28	C
12/12 Tax Distribution	0	24.88	C
12/12 Tax Distribution	0	3.03	C
12/13 Tax Distribution	0	5.01	c
12/13 Tax Distribution	0	7.98	c
12/16 Tax Distribution	0	263.05	c
12/16 Tax Distribution	0	4.92	c
12/17 Tax Distribution	0	4.92	c



Monthly Statement

12/18 Tax Distribution		0	18.52	С
12/19 Tax Distribution		0	8.14	С
12/19 Tax Distribution		0	7.28	С
12/20 Tax Distribution		0	18.53	С
12/20 Tax Distribution		0	20.12	С
12/20 Tax Distribution		0	4.93	С
12/23 Tax Distribution		0	4.07	С
12/23 Tax Distribution		0	21.23	С
12/23 Tax Distribution		0	29.70	С
12/23 Tax Distribution		0	6.87	С
12/24 Tax Distribution		0	8.58	С
12/24 Tax Distribution		0	8.18	С
12/26 Tax Distribution		0	37.12	С
12/26 Tax Distribution		0	15.18	С
12/27 Tax Distribution		0	6.27	С
12/27 Tax Distribution		0	3.30	С
12/27 Tax Distribution		0	22.95	С
12/27 Tax Distribution		0	16.86	С
12/27 Tax Distribution		0	34.19	С
12/30 Tax Distribution		0	21.56	С
12/30 Tax Distribution		0	71.69	С
12/31 Tax Distribution		0	11.59	С
12/31 Tax Distribution		0	2.81	С
12/31 Tax Distribution		0	22.12	С
12/31 Tax Distribution		0	57.03	С
12/31 Tax Distribution		0	40.90	С
12/31 Tax Distribution		0	117.80	С
8108.0 Interest on Invest	ments ICM		Source Code Total: 5	81.07
12/30 Investment Inte	rest	0	73.99	С
12/30 Investment Inte	rest	0	22.23	С
12/30 Investment Inte	rest	0	71.07	С
12/30 Investment Inte	rest	0	24.59	С
12/30 Investment Inte	rest	0	67.38	С
12/30 Investment Inte	rest	0	29.14	С
12/30 Investment Inte	rest	0	75.78	С
12/30 Investment Inte	rest	0	72.19	С
12/30 Investment Inte	rest	0	19.67	С
12/30 Investment Inte	rest	0	45.92	С
12/30 Investment Inte		0	41.21	С
12/30 Investment Inte		0	37.90	С
88109.0 Interest on Invest	· · · · · · · · · · · · · · · · · · ·		Source Code Total: 8	71.86
12/30 Investment Inte	rest	0	146.24	С
12/30 Investment Inte		0	341.34	С



Monthly Statement

		Count		Amount	Dt			
Pavee	Name	Warra	nt Amo	unt Issue	Dt Status	Vouci	her	
		Warrant D	etail					
	606	5640700 Chine	Valley Fire D	ist BDS Ending	g Balance: 3	332,29	0.6	
12/30	Capital One Bond Pymt Wire#69927483		0	(55,716.25) D				
2190.0 Bo	ond Interest Payment			Source	Code Total:	(55,71	6.2	
12/30	Investment Interest		0		18	34.10	С	
12/30	Investment Interest		0		20	0.18	C	

Bank Reconciliation Summary

For the Bank Statement ending: 12/31/2019

BANK CONTROL ID: BDS - YAVAPAI COUNTY TREASURER	DESC: BOND DEBT SERVICE	ACCOUNT NO: 6-65640-7000
Beginning Balance:	12/01/19	\$357,930.57
Deposits and Credits:		\$30,076.29
Checks and Charges:		(\$55,716.25)
Adjustments:		\$0.00
Ending Balance Per Reconciliation:		\$332,290.61
Ending Balance Per Bank Statement:	12/31/19	\$332,290.61
* Outstanding Deposits and Credits:	12/31/19	\$0.00
* Outstanding Checks and Charges:	12/31/19	\$0.00
Ending Book Balance:	12/31/19	\$332,290.61

BR Checks and Charges Cleared

For the Bank Statement ending: 12/31/19

BDS	DS Yavapai County Treasurer E		Bond Debt Service	Bond Debt Service				
Date	Document	Description		Module	Company	Amount		
12/31/19	Cash w/County	BDS Bond interest payment		GL	CHINOV	\$55,716.25		
			TOTAL	CHECKS ANI	D CHARGES CLEARED:	\$55,716.25		

BR Checks and Charges Outstanding

For the Bank Statement ending:

 Date
 Document
 Description
 Module
 Company
 Amount

TOTAL CHECKS AND CHARGES OUTSTANDING:

BR Deposits and Credits Cleared

For the Bank Statement ending: 12/31/19

BDS	Yavapai County	Yavapai County Treasurer		Bond Debt Service			
Date	Document	Description	N	Nodule	Company	Amount	
12/31/19	BDS Cash	Tax & Interest Revenue		GL	CHINOV	\$30,076.29	
			TOTAL DE	POSITS AN	ID CREDITS CLEARED:	\$30,076.29	

BR Deposits and Credits Outstanding

For the Bank Statement ending:

_	_				
Date	Document	Description	Module	Company	Amount

TOTAL DEPOSITS AND CREDITS OUTSTANDING:

Bank Reconciliation Register

Document Number	Date	BR Status	Void?	Description	Date Cleared	Amount			
MODULE: JOURNAL ENT	RIES FROM GEN	ERAL LEDGER	2 C						
BANK CONTROL ID: BDS - YAVAPAI COUNTY TREASURER									
BDS Cash	12/31/19	Marked	No	Tax & Interest Revenue	01/16/20	\$30,076.29			
Cash w/County	12/31/19	Marked	No	BDS Bond interest payment	01/16/20	\$55,716.25			
					SUB TOTAL FOR BANK:	\$85,792.54			
					TOTAL FOR MODULE:	\$85,792.54			

BR Adjustments Report

For the Bank Statement ending:

Date	Document	Description	GL Account	Offset Amt	Adj. Amt
DOCUMEN	IT:				

ADJUSTMENT DOCUMENT " TOTAL:

TOTAL FOR ALL ADJUSTMENTS:

Chino Valley Fire District Income Statement (Original Budget to Actual Comparison) For the period of 12/1/2019 Through 12/31/2019

Fund: (40) Bond Service Fund

			Current Period				Year To Dat	e	
	Account	Actual	Budget	Variance	%	Actual	Budget	Variance	%
<u>Revenues</u>									
Bond Fund Revenue	40402000000	\$0.00	\$0.00	\$0.00	0.0%	\$312.95	\$0.00	\$312.95	0.0%
Real Estate Tax	40420000002	27,375.47	0.00	27,375.47	0.0	244,757.40	0.00	244,757.40	0.0
Personal Tax Revenue	40420500000	1,247.89	0.00	1,247.89	0.0	6,805.74	0.00	6,805.74	0.0
Net Revenues		\$28,623.36	\$0.00	\$28,623.36	0.0 %	\$251,876.09	\$0.00	\$251,876.09	0.0 %
Fund Raising Expenses									
BDS - Bank Agent Fees	40640500000	\$0.00	\$0.00	\$0.00	0.0%	\$420.00	\$0.00	\$(420.00)	0.0%
Total Fund Raising Expenses		\$0.00	\$0.00	\$0.00	0.0 %	\$420.00	\$0.00	\$(420.00)	0.0 %
Total Expenses					_	\$420.00	_	\$(420.00)	
Income (Loss) from Operations		\$28,623.36	\$0.00	\$28,623.36	0.0%	\$251,456.09	\$0.00	\$251,456.09	0.0%
Other Income (Expense)									
Bond Debt Service Interest Revenue	40430000000	\$1,452.93	\$0.00	\$1,452.93	0.0%	\$7,387.61	\$0.00	\$7,387.61	0.0%
Bond Debt Service Interest Expense	40610000000	(55,716.25)	0.00	(55,716.25)	0.0	(55,716.25)	0.00	(55,716.25)	0.0
Capital Outlay-Building - OPS	40772030000	0.00	0.00	0.00	0.0	(343,998.80)	0.00	(343,998.80)	0.0
Total Other Income (Expense)		\$(54,263.32)	\$0.00	\$(54,263.32)	0.0 %	\$(392,327.44)	\$0.00	\$(392,327.44)	0.0 %
Net Income (Loss)	_	\$(25,639.96)	\$0.00	\$(25,639.96)	0.0%	\$(140,871.35)	\$0.00	\$(140,871.35)	0.0%

Balance Sheet As of 12/31/2019

Fund: (40) Bond Service Fund Account: (1105) Not Defined

Assets

Current Assets		
Bond Debt Service	\$332,290.61	
Total Current Assets		\$332,290.61
Total Assets	-	\$332,290.61
Total Liabilities and Net Assets	-	\$0.00

1/16/20 1:42:26 PM

Chino Valley Fire District GL Account Ledger - Detail By Period 12/1/2019 through 12/31/2019

Batch	Journal	Entry #	Date	Job	Document	Description		Debits	Credits	Balance
40.1105.0	.0.000		BOND DE	BT SERVICE						\$357,930.57
2092 2093	GJ GJ	143452 143457	12/31/19 12/31/19		BDS Cash Cash w/County	Tax & Interest Revenue BDS Bond interest payment		30,076.29	- 55,716.25	388,006.86 332,290.61
							BOND DEBT SERVICE TOTALS:	\$30,076.29	\$55,716.25	\$332,290.61
							TOTAL OF LEDGER:	\$30,076.29	\$55,716.25	\$332,290.61

Page: 1

1/16/20 1:42:35 PM

Chino Valley Fire District

Page: 1

GL Trial Balance Worksheet

For The Period of 12/1/2019 through 12/31/2019

			J.				
Account	Description		Beginning	Debits	Credits	Ending	Adjustments
40.1105.0.0.000	Bond Debt Service		\$357,930.57	\$30,076.29	\$55,716.25	\$332,290.61	
		TOTALS:	\$357,930.57	\$30,076.29	\$55,716.25	\$332,290.61	

CHINO VALLEY FIRE DISTRICT BOND 2007 ACCOUNT: 6-65640-0000 BANK RECONCILIATION DECEMBER, 2019

Reconciliation:			Bank Statement Balance	e:	
Beginning Balance (CVFD):	\$	91,354.55	Balance Per Bank:	\$	91,354.55
Deposits:	\$	-	Outstandingchecks		
Disbursements:	\$	-			
Interest Income:			FY 17Correction		
Outstanding Checks:	\$	-			
Adj	\$	-			
Ending Balance:	¢	91,354.55	Ending Balance:	¢	01 254 55
Ending Balance:	\$	91,304.00	Ending Balance:	\$	91,354.55
Difference Between Balances:	\$	-			
Binerende Between Balanees.	Ψ				
Deposits Per Bank Statement:					
Deposits:					
Real Estate Taxes:	\$	-			
Personal Property Taxes:	\$	-			
Bond Proceeds:	\$	-			
ADOT & Fish & Game In Lieu	\$	-			
Ending Balance:	\$	-			
			Digitally signed by S	Scott A F	Freitag
Deconciliation Approved Dy	SCOTT A	Freitag	Date: 2020.01.20 1		
Reconciliation Approved By:	Scott Freitag,	Fire Chief			
	scon nenag,				
		orn	Digitally signed by Dav	/id Tharp	
Reconciliation Reviewed By:	David Th	laip	Date: 2020.01.20 09:1	1:26 -07'	00'
2	David Tharp,	Assistant Chief of Admir	nistration		
					Onings
	Debbie	S. Sping			
Reconciliation Prepared By:		1 0	Date: 2020.01.16 14	4:07:47 -	07'00'
	Debbie Sping	ola, Finance Manager			

Monthly Statement

Account	Period	YTD								
6065640000	Chino Valley Fire Dist Bon	d Fund								
Begin Balance:	149,588.95	499,51	4.28			1				
Income	.00	31	2.95							
LOC Advance:	.00		.00							
Expense:	(58,234.40)	(408,47)	2.68)			LOC:		.00		
LOC Payments:	.00		.00	Warrant	s Outstar	nding:		.00		
Cash Balance:	91,354.55	91,35	64.55			End:		91,354.55		
	Monthly	Statement	Sum	mary						
Source Code				·	MTDAm	ount	YTDAmou	nt		
6065640000 Chino Va	Illey Fire Dist Bond Fund	Begin	ning B	alance:	149	,588.95		499,514.28		
37111.0	Miscellaneous		and a state		1000000	.00		312.95		
91032.0	Warrants Redeemed				(58,	234.40)	(408,472.68)		
		Ene	ling B	alance:		354.55		91,354.55		
	Monthl	y Statemei	ıt De	etail						
Date Notes		1	Doc #				Am	ount C/D		
6065640000 Chino Va	lley Fire Dist Bond Fund	ALPER ALL PROPERTY		New Stores	Be	ginning	Balance:	L49,588.95		
91032.0 Warrants Red	ieemed				:	Source C	ource Code Total: (58,234.40)			
12/24 Paid Warra	nts			0			(58,234.40) D			
	606564	0000 Chino Vall	ey Fire	Dist Bor	nd Fund	Ending	g Balance:	91,354.55		
		Warrant D	etai	I						
Payee Name		Warra	nt	Amou	nt	Issue D	t Status Dt	Voucher		
6065640000 Chino Valley	Fire Dist Bond Fund	and dealers					Account Tota	al: 116,468.80		
Fund: 0656					a de la consectión	in the traditional second	Fund Tota	ai: 116,468.80		
Status: PAID							Status To	tal: 58,234.40		
1		0706560	0013	8	58,234.40	12/17/19	12/24/19			
Status: STOP						Status To	tal: 58,234.40			
STOP PAYMENT		0706560	0012	5	58,234.40	11/18/19	12/16/19			
		Count			Amount	t				
Total PAID:		1			58,234.40	1				
Total STOP:		1			58,234.40	-				



Bank Reconciliation Summary

For the Bank Statement ending: 12/31/2019

BANK CONTROL ID: BF - YAVAPAI COUNTY TREASURER		DESC: BOND FUND WARRANT 2007	ACCOUNT NO: 6-65640-0000
Beginning Balance:	12/01/19		\$149,588.95
Deposits and Credits:			\$0.00
Checks and Charges:			(\$58,234.40)
Adjustments:			\$0.00
Ending Balance Per Reconciliation:			\$91,354.55
Ending Balance Per Bank Statement:	12/31/19		\$91,354.55
* Outstanding Deposits and Credits:	12/31/19		\$0.00
* Outstanding Checks and Charges:	12/31/19		\$0.00
Ending Book Balance:	12/31/19		\$91,354.55

BR Checks and Charges Cleared

For the Bank Statement ending: 12/31/19

BF	Yavapai County Treasurer		Bond Fund Warrant 2007		6-65640-0000	
Date	Document	Description	Module	Company	Amount	
11/18/19	706560012	Haley Consruction Company	AP	CHINOV	\$58,234.40	
12/17/19	706560012	Haley Consruction Company	AP	CHINOV	(\$58,234.40)	
12/17/19	706560013	Haley Consruction Company	AP	CHINOV	\$58,234.40	
			TOTAL CHECKS AN	CHARGES CLEARED:	\$58,234.40	

BR Checks and Charges Outstanding

For the Bank Statement ending:

Date	Document	Description	Module	Company	Amount

TOTAL CHECKS AND CHARGES OUTSTANDING:

BR Deposits and Credits Cleared

For the Bank Statement ending:

 Date
 Document
 Description
 Module
 Company
 Amount

TOTAL DEPOSITS AND CREDITS CLEARED:

BR Deposits and Credits Outstanding

For the Bank Statement ending:

Data Daamaant	Description	Madula	0	A
Date Document	Description	Module	Company	Amount

TOTAL DEPOSITS AND CREDITS OUTSTANDING:

Bank Reconciliation Register

Document Number	Date	BR Status	Void?	Description	Date Cleared	Amount		
MODULE: CHECKS FROM ACCOUNTS PAYABLE								
BANK CONTROL ID: BF -	YAVAPAI COUNTY	REASURER						
706560012	12/17/19	Marked	Yes	Haley Consruction Company	01/16/20	(\$58,234.40)		
706560013	12/17/19	Marked	No	Haley Consruction Company	01/16/20	\$58,234.40		
					SUB TOTAL FOR BANK:	\$0.00		
					TOTAL FOR MODULE:	\$0.00		

BR Adjustments Report

For the Bank Statement ending:

Date	Document	Description	GL Account	Offset Amt	Adj. Amt
DOCUMEN	IT:				

ADJUSTMENT DOCUMENT " TOTAL:

TOTAL FOR ALL ADJUSTMENTS:

Chino Valley Fire District Income Statement (Original Budget to Actual Comparison) For the period of 12/1/2019 Through 12/31/2019

Fund: (40) Bond Service Fund

			Current Period				Year To Dat	e	
	Account	Actual	Budget	Variance	%	Actual	Budget	Variance	%
<u>Revenues</u>									
Bond Fund Revenue	40402000000	\$0.00	\$0.00	\$0.00	0.0%	\$312.95	\$0.00	\$312.95	0.0%
Real Estate Tax	40420000002	27,375.47	0.00	27,375.47	0.0	244,757.40	0.00	244,757.40	0.0
Personal Tax Revenue	40420500000	1,247.89	0.00	1,247.89	0.0	6,805.74	0.00	6,805.74	0.0
Net Revenues		\$28,623.36	\$0.00	\$28,623.36	0.0 %	\$251,876.09	\$0.00	\$251,876.09	0.0 %
Fund Raising Expenses									
BDS - Bank Agent Fees	40640500000	\$0.00	\$0.00	\$0.00	0.0%	\$420.00	\$0.00	\$(420.00)	0.0%
Total Fund Raising Expenses		\$0.00	\$0.00	\$0.00	0.0 %	\$420.00	\$0.00	\$(420.00)	0.0 %
Total Expenses					_	\$420.00	_	\$(420.00)	
Income (Loss) from Operations		\$28,623.36	\$0.00	\$28,623.36	0.0%	\$251,456.09	\$0.00	\$251,456.09	0.0%
Other Income (Expense)									
Bond Debt Service Interest Revenue	40430000000	\$1,452.93	\$0.00	\$1,452.93	0.0%	\$7,387.61	\$0.00	\$7,387.61	0.0%
Bond Debt Service Interest Expense	40610000000	(55,716.25)	0.00	(55,716.25)	0.0	(55,716.25)	0.00	(55,716.25)	0.0
Capital Outlay-Building - OPS	40772030000	0.00	0.00	0.00	0.0	(343,998.80)	0.00	(343,998.80)	0.0
Total Other Income (Expense)		\$(54,263.32)	\$0.00	\$(54,263.32)	0.0 %	\$(392,327.44)	\$0.00	\$(392,327.44)	0.0 %
Net Income (Loss)	_	\$(25,639.96)	\$0.00	\$(25,639.96)	0.0%	\$(140,871.35)	\$0.00	\$(140,871.35)	0.0%

Balance Sheet As of 12/31/2019

Fund: (40) Bond Service Fund Account: (1250) Not Defined

Assets

Current Assets		
Bond Fund Account	\$91,354.55	
Total Current Assets		\$91,354.55
Total Assets		\$91,354.55
Total Liabilities and Net Assets		\$0.00

1/16/20 1:53:03 PM

Chino Valley Fire District GL Account Ledger - Detail By Period 12/1/2019 through 12/31/2019

Batch	Journal	Entry #	Date	Job	Document	Description	Debits	Credits	Balance
40.1250.0	.0.000		BOND FU	ND ACCOUNT					\$91,354.55
2086 2086	CD CD	143426 143428	12/17/19 12/17/19		706560012 706560013	Haley Consruction Company - Void Check HACOCO Haley Consruction Company - Cash Disbursement HACOCO	58,234.40	- 58,234.40	149,588.95 91,354.55
						BOND FUND ACCOUNT TOTALS:	\$58,234.40 \$58,234.40	\$58,234.40	\$91,354.55 \$91,354.55

Page: 1

1/16/20 1:53:13 PM

Chino Valley Fire District

Page: 1

GL Trial Balance Worksheet

For The Period of 12/1/2019 through 12/31/2019

			C C				
Account	Description		Beginning	Debits	Credits	Ending	Adjustments
40.1250.0.0.000	Bond Fund Account		\$91,354.55	\$58,234.40	\$58,234.40	\$91,354.55	
		TOTALS:	\$91,354.55	\$58,234.40	\$58,234.40	\$91,354.55	

The Chino Valley Fire District Board of Directors have reviewed and approved the following monthly financial documents to include Income Statements, Balance Sheets, and Bank Reconciliations with supporting documents, Revenue and Expenditure Graphs, and Cash Flow Projections in compliance with ARS §48-805, 807:

CVFD General Fund

CVFD Bond Debt Service

CVFD Bond Fund, 2007

Fire Board Chairperson

Date

Fire Board Clerk

Date

CHINO VALLEY FIRE DISTRICT CHECK RECONCILIATION JANUARY, 2020

Reconciliation:		
Beginning Balance:	\$	506,858.84
Deposits:	\$	127,613.16
Transfer Out - Fire Authority:	\$	(357,057.37)
	\$	-
Disbursements:	\$	(4,000.00)
Reverseing Entry: SC CPA 2017	\$	-
Interest Correction - County		
Ending Balance:	\$	273,414.63
	۴	
Difference Between Balances:	\$	-

Bank Statement Balance:	
Balance Per Bank:	\$ 273,414.63
Outstanding Checks:	\$ -
Outstanding Deposits:	\$ -
	\$ -
Reversing Entry: SC CPA FY 2017	
	\$ -
Ending Balance:	\$ 273,414.63
G/L Ending Balance:	\$ 273,414.63
-	
	\$ 273,414.63

Deposits Per Bank Statement:	
Real Estate Taxes:	\$ 112,374.82
Personal Property Taxes:	\$ 3,054.19
Fire District Assistance Tax:	\$ 11,446.07
Fire District Deposit:	\$ -
Transfer Out-Fire Authority:	\$ 357,057.37
ADOT & Fish and Game In Lieu:	\$ 149.65
NSF Check Returned:	\$ -
Adjustments (Warrants Issued):	\$ -
Interest Income:	\$ 588.43
Correct errors made by County	\$ -
Ending Balance:	\$ 484,670.53

Bank Reconciliation Register:		
Checks From Accounts Payable:	\$	4,000.00
Checks From Payroll:		
Total Checks:	\$	4,000.00
Doposits From Accounts Pocolyable:	\$	
Deposits From Accounts Receivable:	+	-
Journal Entries From General Ledger:	\$	484,670.53
	\$	-
	\$	-
Ending Balance:	\$	484,670.53

Scott A Freitag Digitally signed by Scott A Freitag Date: 2020.02.19 10:00:29 -07'00'

Reconciliation Approved By:

Reconciliation Reviewed By:

Reconciliation Prepared By:

Scott Freitag, Fire Chief



Digitally signed by David Tharp Date: 2020.02.18 10:32:24 -07'00'

David Tharp, Assistant Chief of Administration

Debbie S. Spingola Digitally signed by Debbie S. Spingola Date: 2020.02.19 10:17:50 -07'00'

Debbie Spingola, Finance Manager

Chino Valley Fire District General Fund Tax Collection Information

	FY 15-16	FY 16-17	FY 17-18	FY 18-19	FY 19-20
Total Levy	\$3,481,052	\$3,547,699	\$3,707,996	\$3,926,501	\$4,190,442
Month	Collected	Collected	Collected	Collected	Collected
July	\$32,572	\$10,160	\$24,936	\$21,890	\$14,597
%	0.936%	0.286%	0.672%	0.557%	0.348
% To Date	0.9357%	0.2864%	0.6725%	0.5575%	0.3483
August	\$26,909	\$18,803	\$10,622	\$12,226	\$10,746
%	0.773%	0.530%	0.286%	0.311%	0.256
% To Date	1.7087%	0.8164%	0.9590%	0.8688%	0.6048
September	\$296,716	\$182,315	\$178,141	\$25,209	\$30,894
%	8.524%	5.139%	4.804%	0.642%	0.737
% To Date	10.2324%	5.9553%	5.7632%	1.5109%	1.3420
October	\$1,237,993	\$834,512	\$1,503,325	\$1,610,381	\$1,807,742
%	35.564%	23.523%	40.543%	41.013%	43.140
% To Date	45.7962%	29.4779%	46.3060%	42.5240%	44.48179
November	\$289,817	\$866,615	\$290,266	\$498,787	\$373,90
%	8.326%	24.428%	7.828%	12.703%	8.923
% To Date	54.1218%	53.9055%	54.1341%	55.2271%	53.4046
December	\$220,662	\$227,672	\$223,661	\$236,727	\$286,760
%	6.3389%	6.4175%	6.0319%	6.0289%	6.8432
% To Date	60.4607%	60.3229%	60.1659%	61.2560%	60.2478
January	\$76,744	\$89,048	\$153,278	\$117,994	\$115,429
%	2.2046%	2.5100%	4.1337%	3.0051%	2.7546
% To Date	62.6653%	62.8330%	64.2997%	64.2611%	63.0023
February	\$87,184	\$94,094	\$95,262	\$54,476	\$(
%	2.5045%	2.6523%	2.5691%	1.3874%	0.0000
% To Date	65.1698%	65.4852%	66.8688%	65.6485%	63.0023
March	\$124,511	\$141,015	\$127,298	\$138,910	\$1
%	3.5768%	3.9748%	3.4331%	3.5377%	0.0000
% To Date	68.7467%	69.4600%	70.3018%	69.1863%	63.0023
April	\$910,876	\$821,855	\$794,289	\$955,634	\$1
%	26.1667%	23.1659%	21.4210%	24.3380%	0.0000
% To Date	94.9134%	92.6259%	91.7228%	93.5243%	63.0023
May	\$125,156	\$195,151	\$238,700	\$189,925	ç
%	3.5954%	5.5008%	6.4374%	4.8370%	0.0000
% To Date	98.5087%	98.1267%	98.1602%	98.3613%	63.0023
June	\$66,848	\$66,097	\$80,520	\$84,895	\$
%	1.9203%	1.8631%	2.1715%	2.1621%	0.0000
% To Date	100.4290%	99.9898%	100.3318%	100.5234%	63.0023
TOTALS	\$3,495,987	\$3,547,337	\$3,720,297	\$3,947,053	\$2,640,07
Delinguency	-0.4290%	0.0102%	-0.3318%	-0.5234%	36.9977

Chino Valley Fire District FDAT Collection Information

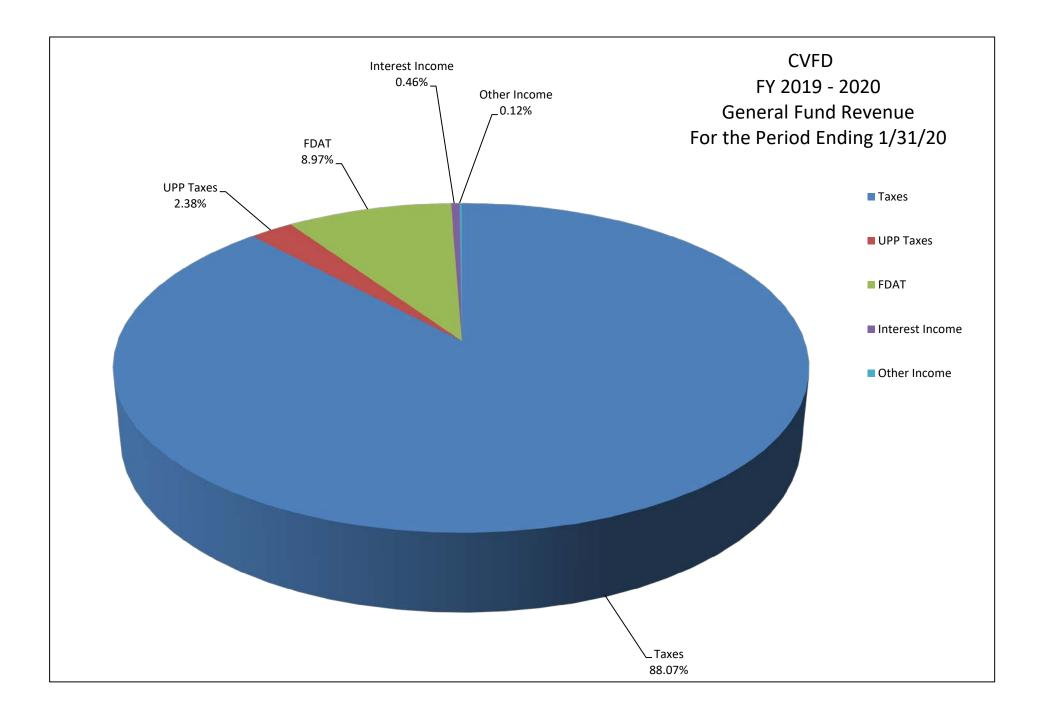
	FY 15-16	FY 16-17	FY 17-18	FY 18-19	FY 19-20
Total Levy	\$313,900	\$313,900	\$333,290	\$333,290	\$366,547
Month	Collected	Collected	Collected	Collected	Collected
July	\$2,501	\$1,423	\$1,630	\$1,238	\$1,47
%	0.797%	0.453%	0.489%	0.371%	0.403
% To Date	0.7966%	0.4533%	0.4891%	0.3715%	0.4025
August	\$1,456	\$661	\$554	\$707	\$65
%	0.464%	0.211%	0.166%	0.212%	0.178
% To Date	1.2606%	0.6638%	0.6553%	0.5835%	0.5806
September	\$26,332	\$8,777	\$12,654	\$3,182	\$1,85
%	8.389%	2.796%	3.797%	0.955%	0.505
% To Date	9.6492%	3.4600%	4.4520%	1.5382%	1.0861
October	\$97,909	\$86,411	\$93,081	\$139,813	\$107,27
%	31.191%	27.528%	27.928%	41.949%	29.265
% To Date	40.8405%	30.9881%	32.3799%	43.4877%	30.3510
November	\$43,410	\$75,219	\$74,651	\$59,861	\$30,66
%	13.8292%	23.9628%	22.3983%	17.9606%	8.3663
% To Date	54.6697%	54.9510%	54.7782%	61.4483%	38.7172
December	\$20,201	\$24,923	\$21,663	\$25,413	\$112,03
%	6.4354%	7.9398%	6.4997%	7.6250%	30.5650
% To Date	61.1052%	62.8907%	61.2779%	69.0733%	69.2822
January	\$10,565	\$11,762	\$16,138	\$11,149	\$11,44
%	3.3658%	3.7471%	4.8420%	3.3450%	3.1227
% To Date	64.4710%	66.6378%	66.1199%	72.4183%	72.4049
February	\$7,946	\$8,291	\$8,056	\$7,409	\$
%	2.531%	2.641%	2.417%	2.223%	0.000
% To Date	67.0024%	69.2790%	68.5368%	74.6413%	72.4049
March	\$12,018	\$12,638	\$12,174	\$13,713	\$
%	3.8286%	4.0263%	3.6528%	4.1143%	0.0000
% To Date	70.8310%	73.3052%	72.1897%	78.7556%	72.4049
April	\$35,416	\$62,586	\$63,209	\$79,859	\$
%	11.2825%	19.9382%	18.9651%	23.9607%	0.0000
% To Date	82.1134%	93.2434%	91.1548%	102.7164%	72.4049
May	\$51,376	\$23,662	\$23,731	\$18,881	\$
%	16.3671%	7.5381%	7.1201%	5.6650%	0.0000
% To Date	98.4805%	100.7815%	98.2749%	108.3813%	72.4049
June	\$6,266	\$4,682	\$5,094	\$5,726	\$
%	1.9962%	1.4917%	1.5285%	1.7181%	0.0000
% To Date	100.4767%	102.2732%	99.8034%	110.0995%	72.4049
TOTALS	\$315,396	\$321,035	\$332,635	\$366,951	\$265,39
Delinquency	-0.4767%	-2.2732%	0.1966%	-10.0995%	27.5951
	100.0000%	100.0000%	100.0000%	100.0000%	100.0000



2019 - 2020 Cash Flow by Month : November

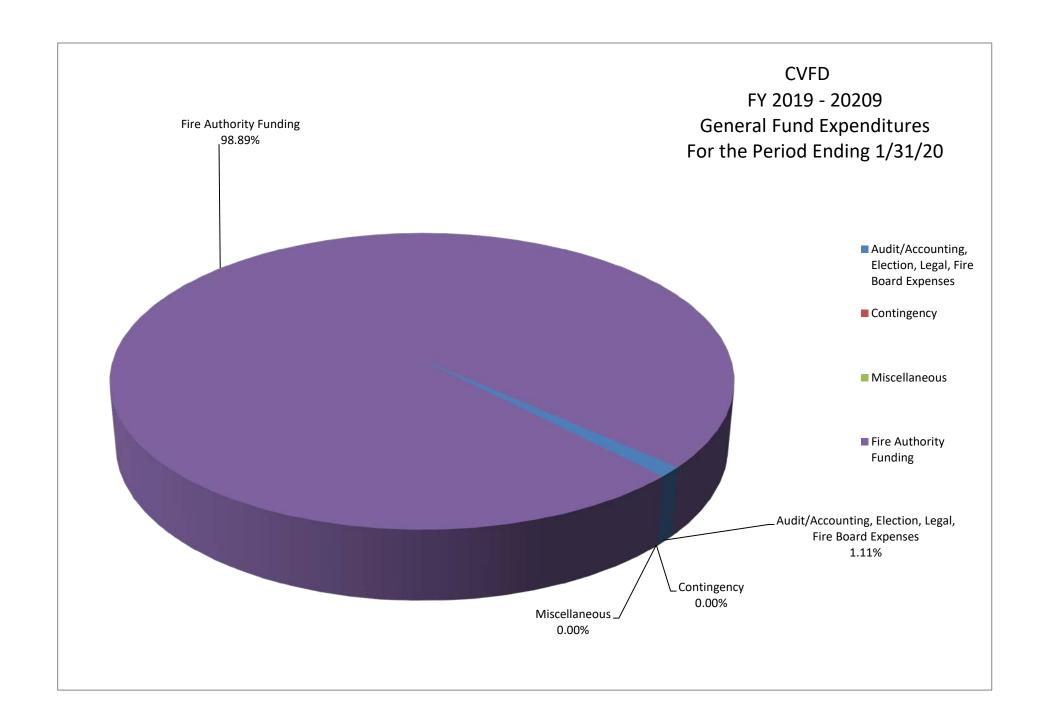
	Actual					Projected						
	July	Aug.	Sept.	Oct.	Nov.	Dec.	Jan.	Feb.	March	April	May	June
Revenues:												
Taxes	14,597	10,706	30,894	1,807,742	373,908	286,760	115,429	349,203	349,203	349,203	349,203	349,203
FDAT	1,475	692	1,853	107,270	30,666	112,035	11,446	30,546	30,546	30,546	30,546	30,546
Interest Income	410	897	990	118	(2)	3,262	588	-	-	-	-	-
Other Income	-	-	-	-	-	-	150	167	167	167	167	167
RevenueTotals:	16,483	12,296	33,737	1,915,130	404,572	402,057	127,613	379,916	379,916	379,916	379,916	379,916
Expenditures:												
Audit/ acct, Election, Legal, Fire Board Exp	305	126	1,970	-	-	1,713	4,000	916	916	916	916	916
Contingency	-	-	-	-	-	-	-	-	-	-	-	-
Fire Authority Funding	92,435	-	28,779	33,737	1,915,130	404,572	357,057	379,000	379,000	379,000	379,000	379,000
Misc	-	-	-	-	-	-	-	-	-	-	-	-
ExpenditureTotals:	92,740	126	30,749	33,737	1,915,130	406,284	361,057	379,916	379,916	379,916	379,916	379,916
Monthly Net Cash	(76,257)	12,170	2,988	1,881,394	(1,510,558)	(4,227)	(233,444)	0	0	0	0	0
Cumulative Net Cash	(76,257)	(64,087)	(61,099)	1,820,294	309,736	305,509	72,065	72,065	72,065	72,065	72,065	72,065

Cash Balance



CHINO VALLEY FIRE DISTRICT REVENUE

	(Current	YTD	
	Mont	th Revenue	Budget	
Taxes	\$	112,375	\$ 4,190,442	88.07
UPP Taxes	\$	3,054	\$ -	2.38
FDAT	\$	11,446	\$ 366,547	8.97
Interest Income	\$	588	\$ -	0.46
Other Income	\$	150	\$ 2,000	0.12
	\$	127,613	\$ 4,558,989	100.00



CHINO VALLEY FIRE DISTRICT EXPENSES

	С	urrent Month Actual		YTD Budget	
Audit/Accounting, Election, Legal, Fire Board Expenses Contingency Miscellaneous Fire Authority Funding	\$ \$	4,000 - 357,057	\$ \$ \$	11,000 20,000 - 4,547,989	1.11 - - 98.89
	\$	361,057	\$	4,578,989	100

CHINO VALLEY FIRE GENERAL FUND January 2020

Real Estate Taxes	\$ 112,374.82
UPP Taxes	\$ 3,054.19
FDAT	\$ 11,446.07
Interest	\$ 588.43
ADOT & Fish and Game	\$ 149.65
TOTAL	\$ 127,613.16
Transferred to CAFMA	\$ 357,057.37



Monthly Statement

Date Range: 1/1/2020 to 1/31/2020

Chino Valley Fire Dist GF Fund: 6065540000



Monthly Statement

Account	Period	YTD			
6065540000	Chino Valley Fire Dist GF		A BARR	and the second second second	
Begin Balance	: 508,571.34	201,574.02			
Income	: 127,613.16	2,911,953.49			
LOC Advance:	.00	.00			
Expense	: (362,769.87)	(2,840,112.88)		LOC:	.00
LOC Payments:		.00	Warrant	s Outstanding:	.00
Cash Balance:	273,414.63	273,414.63		End:	273,414.63
	Monthly	Statement Sun	nmary		
Source Code	Description			MTDAmount	YTDAmount
6065540000 Chino Va	alley Fire Dist GF	Beginning E	alance:	508,571.34	201,574.02
11100.2008	2008 Real Estate Taxes			.00	3.04
11100.2016	2016 Real Estate Taxes			.00	(163.70)
11100.2017	2017 Real Estate Taxes			.00	(155.22)
11100.2018	2018 Real Estate Taxes			7,604.76	61,988.07
11100.2019	2019 Real Estate Taxes			104,770.06	2,507,230.16
12100.2004	2004 Personal Property Taxes			.00	13.22
12100.2007	2007 Personal Property Taxes			.00	132.89
12100.2009	2009 Personal Property Taxes			4.29	56.89
12100.2010	2010 Personal Property Taxes			63.23	83.39
12100.2011	2011 Personal Property Taxes			30.71	30.71
12100.2014	2014 Personal Property Taxes			3.55	46.81
12100.2015	2015 Personal Property Taxes			.00	108.86
12100.2016	2016 Personal Property Taxes			17.74	251.17
12100.2017	2017 Personal Property Taxes			17.75	382.62
12100.2018	2018 Personal Property Taxes			.00	2,480.05
12100.2019	2019 Personal Property Taxes			2,916.92	67,587.77
37130.0	ADOT & Fish and Game in-lieu			149.65	149.65
37150.0	FDAT Distributions			11,446.07	265,398.01
38108.0	Interest on Investments ICM			.00	2,048.72
38109.0	Interest on Investments St Tre	eas		588.43	4,280.38
90002.0	Interest Pd on Tax Roll Correct	tions		.00	(65.58)
91032.0	Warrants Redeemed			(5,712.50)	(8,338.03)
91702.0	Transfer out			(357,057.37)	(2,831,709.27)
		Ending B	alance:	273,414.63	273,414.63
	Monthly	y Statement De	etail		
Date Notes		Doc #			Amount C/D
6065540000 Chino Va	lley Fire Dist GF			Beginning	Balance: 508,571.34

Date Notes Doc #		Amount	C/D	
6065540000 Chino Valley Fire Dist GF		Beginning Balance: 508,571.34		
11100.2018 2018 Real Estate Taxes		Source Code Total: 7,6	504.76	
01/02 Tax Distribution	0	689.66	С	





Monthly Statement

01/02 Tax Distribution	0	1,028.32	С
01/03 Tax Distribution	0	58.59	С
01/03 Tax Distribution	0	2.90	С
01/03 Tax Distribution	0	1,181.63	С
01/03 Tax Distribution	0	333.06	С
01/03 Tax Distribution	0	32.86	С
01/03 Tax Distribution	0	514.05	С
01/06 Tax Distribution	0	540.00	С
01/06 Tax Distribution	0	81.06	С
01/07 Tax Distribution	0	48.88	С
01/07 Tax Distribution	0	2.36	С
01/10 Tax Distribution	0	115.16	С
01/10 Tax Distribution	0	72.58	С
01/13 Tax Distribution	0	24.01	С
01/14 Tax Distribution	0	51.61	С
01/14 Tax Distribution	0	200.07	С
01/14 Tax Distribution	0	437.20	С
01/15 Tax Distribution	0	106.53	С
01/17 Tax Distribution	0	340.86	С
01/17 Tax Distribution	0	57.07	С
01/21 Tax Distribution	0	116.08	С
01/22 Tax Distribution	0	325.47	С
01/23 Tax Distribution	0	153.34	С
01/29 Tax Distribution	0	687.15	С
01/30 Tax Distribution	0	45.83	С
01/30 Tax Distribution	0	40.79	С
01/30 Tax Distribution	0	114.73	С
01/30 Tax Distribution	0	60.69	С
01/31 Tax Distribution	0	142.22	С
100.2019 2019 Real Estate Taxes		Source Code Total: 104,7	70.06
01/02 Tax Distribution	0	718.15	С
01/02 Tax Distribution	0	96.47	С
01/02 Tax Distribution	0	7,688.18	С
01/02 Tax Distribution	0	351.51	С
01/02 Tax Distribution	0	9,500.40	С
01/02 Tax Distribution	0	1,006.29	С
01/02 Tax Distribution	0	104.03	С
01/02 Tax Distribution	0	241.97	С
01/02 Tax Distribution	0	1,682.50	C
01/03 Tax Distribution	0	663.84	С
01/03 Tax Distribution	0	2,543.61	С
01/03 Tax Distribution	0	10,506.52	С
01/03 Tax Distribution	0	262.07	С



Monthly Statement

С	8,579.68	0	Tax Distribution	01/03
С	1,326.47	0	Tax Distribution	01/03
С	894.30	0	Tax Distribution	01/03
С	456.75	0	Tax Distribution	01/03
С	877.16	0	Tax Distribution	01/03
С	100.96	0	Tax Distribution	01/06
С	1,134.03	0	Tax Distribution	01/06
С	5,807.35	0	Tax Distribution	01/06
С	2,930.60	0	Tax Distribution	01/06
С	306.76	0	Tax Distribution	01/06
С	700.61	0	Tax Distribution	01/06
С	309.15	0	Tax Distribution	01/06
С	2,686.95	0	Tax Distribution	01/06
С	121.94	0	Tax Distribution	01/06
С	88.52	0	Tax Distribution	01/07
С	2,151.13	0	Tax Distribution	01/07
С	594.20	0	Tax Distribution	01/07
С	1,631.54	0	Tax Distribution	01/07
С	496.23	0	Tax Distribution	01/07
С	11.37	0	Tax Distribution	01/07
С	698.51	0	Tax Distribution	01/07
С	281.99	0	Tax Distribution	01/08
С	1,550.95	0	Tax Distribution	01/08
С	518.41	0	Tax Distribution	01/08
С	215.12	0	Tax Distribution	01/08
С	7.46	0	Tax Distribution	01/08
С	54.21	0	Tax Distribution	01/08
С	311.38	0	Tax Distribution	01/08
С	271.90	0	Tax Distribution	01/09
С	195.05	0	Tax Distribution	01/09
С	1,295.45	0	Tax Distribution	01/09
С	1,569.01	0	Tax Distribution	01/10
С	730.31	0	Tax Distribution	01/10
С	1,099.40	0	Tax Distribution	01/10
С	1,952.29	0	Tax Distribution	01/10
С	60.97	0	Tax Distribution	01/10
С	1,922.93	0	Tax Distribution	01/13
С	63.49	0	Tax Distribution	
С	91.92	0	Tax Distribution	
C	610.27	0	Tax Distribution	
C	1,994.09	0	Tax Distribution	
C	22.88	0	Tax Distribution	
C	566.63	0	Tax Distribution	



Monthly Statement

С	126.11	0	01/14 Tax Distribution
С	1,949.18	0	01/14 Tax Distribution
C	543.93	0	01/15 Tax Distribution
С	218.81	0	01/15 Tax Distribution
С	206.48	0	01/15 Tax Distribution
С	48.91	0	01/16 Tax Distribution
С	84.15	0	01/16 Tax Distribution
С	583.99	0	01/16 Tax Distribution
С	463.62	0	01/16 Tax Distribution
С	(482.16)	0	01/16 Tax Distribution
С	.75	0	01/17 Tax Distribution
С	101.99	0	01/17 Tax Distribution
С	232.05	0	01/17 Tax Distribution
С	219.33	0	01/17 Tax Distribution
С	189.31	0	01/17 Tax Distribution
C	379.90	0	01/21 Tax Distribution
C	372.25	0	01/21 Tax Distribution
C	111.03	0	01/21 Tax Distribution
C	719.84	0	01/22 Tax Distribution
C	443.34	0	01/22 Tax Distribution
C	557.85	0	01/22 Tax Distribution
C	411.37	0	01/22 Tax Distribution
C	33.64	0	01/23 Tax Distribution
C	170.98	0	01/23 Tax Distribution
C	75.05	0	01/23 Tax Distribution
C	1,193.72	0	01/28 Tax Distribution
C	1,034.37	0	01/29 Tax Distribution
C	4,754.51	0	01/29 Tax Distribution
C	45.47	0	01/29 Tax Distribution
C	442.80	0	01/29 Tax Distribution
C	282.61	0	01/29 Tax Distribution
C	495.86	0	01/30 Tax Distribution
c	142.70	0	01/30 Tax Distribution
C	116.31	0	01/30 Tax Distribution
c	423.01	0	01/30 Tax Distribution
C	21.42	0	01/30 Tax Distribution
C	616.94	0	01/30 Tax Distribution
C	2,036.85	0	01/30 Tax Distribution
C	146.08	0	01/30 Tax Distribution
C	659.04	0	01/31 Tax Distribution
C	224.10	0	01/31 Tax Distribution
C	1,716.71	0	01/31 Tax Distribution



Monthly Statement

12100.2009 2009 Personal Property Taxes		Source Code Total	1: 4.29
01/29 Tax Distribution	0	4.29	С
12100.2010 2010 Personal Property Taxes		Source Code Total:	63.23
01/29 Tax Distribution	0	63.23	С
12100.2011 2011 Personal Property Taxes		Source Code Total:	30.71
01/29 Tax Distribution	0	30.71	С
12100.2014 2014 Personal Property Taxes		Source Code Total	l: 3.55
01/10 Tax Distribution	0	3.55	С
12100.2016 2016 Personal Property Taxes		Source Code Total:	17.74
01/16 Tax Distribution	0	17.74	С
12100.2017 2017 Personal Property Taxes		Source Code Total:	17.75
01/16 Tax Distribution	0	17.75	С
12100.2019 2019 Personal Property Taxes		Source Code Total: 2,9	916.92
01/02 Tax Distribution	0	6.99	С
01/02 Tax Distribution	0	116.18	С
01/02 Tax Distribution	0	200.43	С
01/03 Tax Distribution	0	26.19	С
01/03 Tax Distribution	0	287.52	С
01/03 Tax Distribution	0	200.61	С
01/03 Tax Distribution	0	269.72	С
01/03 Tax Distribution	0	142.51	С
01/06 Tax Distribution	0	23.64	С
01/06 Tax Distribution	0	59.77	С
01/06 Tax Distribution	0	99.61	С
01/06 Tax Distribution	0	286.03	С
01/07 Tax Distribution	0	316.19	С
01/08 Tax Distribution	0	31.07	С
01/08 Tax Distribution	0	88.74	С
01/13 Tax Distribution	0	42.37	С
01/14 Tax Distribution	0	107.93	С
01/15 Tax Distribution	0	182.29	С
01/17 Tax Distribution	0	22.91	С
01/22 Tax Distribution	0	113.35	С
01/22 Tax Distribution	0	248.70	С
01/29 Tax Distribution	0	44.17	C
37130.0 ADOT & Fish and Game in-lieu		Source Code Total: 1	49.65
01/21 GFA 2019 In-Lieu of Tax	0	149.65	С
37150.0 FDAT Distributions		Source Code Total: 11,4	
01/02 Fire Dist Assistance Tax 0.146399	0	1,475.32	C
01/03 Fire Dist Assistance Tax 0.146399	0	3,198.12	c
01/06 Fire Dist Assistance Tax 0.146399	0	1,347.22	c
01/07 Fire Dist Assistance Tax 0.146399	0	823.18	c
01/08 Fire Dist Assistance Tax 0.146399	0	503.67	c



Monthly Statement

01/09 F	ire Dist Assistance Tax 0.14639	0			122	2.49	С	
01/10 F	ire Dist Assistance Tax 0.14639	9	0	282.46			2.46	С
01/13 F	re Dist Assistance Tax 0.14639	9	0			357	7.94	С
01/14 Fi	ire Dist Assistance Tax 0.14639	0			896	5.29	С	
01/15 Fi	re Dist Assistance Tax 0.14639	9	0			139	9.84	С
01/16 Fi	re Dist Assistance Tax 0.14639	9	0			159	9.59	С
01/17 Fi	re Dist Assistance Tax 0.14639	9	0			303	3.12	С
01/21 Fi	re Dist Assistance Tax 0.14639	9	0			87	7.07	С
01/22 Fi	re Dist Assistance Tax 0.14639	9	0			296	5.48	С
01/23 Fi	re Dist Assistance Tax 0.14639	9	0			124	4.10	С
01/28 Fi	re Dist Assistance Tax 0.14639	9	0			28	3.63	С
01/29 Fi	re Dist Assistance Tax 0.14639	9	0			770	0.26	С
01/30 Fi	re Dist Assistance Tax 0.14639	9	0			321	1.63	С
01/31 Fi	re Dist Assistance Tax 0.14639	9	0			208	3.66	С
38109.0 Inte	erest on Investments St Treas				Sourc	ce Code To	tal: 5	88.43
01/30 Ir	vestment Interest		0	0 588.4			3.43	С
90002.0 Inte	rest Pd on Tax Roll Corrections				S	ource Code	: Tota	il: .00
01/29 V	OID Check #69278		69278	16.06			D	
01/29 7	1939 306-00-01300 2017 Adjus	stment/Corr Refund	71939	(16.06)			D	
91032.0 War	rants Redeemed				Source C	ode Total:	(5,71	.2.50)
01/03 Pa	aid Warrants		0	(1,397.50)			D	
01/21 Pa	aid Warrants		0	(4,315.00)			[•] D	
91702.0 Trai	nsfer out			S	ource Cod	e Total: (3	57,05	57.37)
01/29 C	entral AZ Fire & Medical Auth e	mail trans request	0			(357,057.	.37)	D
		6065540000 Ch	nino Valley F	Fire Dist GF	Ending B	alance: 22	73,41	14.63
		Warrant	Detail					
Payee N	ame	Warra	ant A	mount	Issue Dt	Status \ Dt	ouc	her
6065540000 Chi	no Valley Fire Dist GF					Account To	tal: 5,	712.50
Fund: 0655						Fund To	tal: 5,7	712.50
Status: PAID)					Status To	tal: 5,1	712.50
1		070655	50012	1,397.50	12/16/19	01/03/20		
1		070655	50013	315.00	12/30/19	01/21/20		
1		070655	50014	4,000.00	01/13/20	01/21/20		
		Count	h_2	Amount		· · · · · · · · · · · · · · · · · · ·		
Total PAID:		3		5,712.50	<u>e</u>			

Bank Reconciliation Summary

For the Bank Statement ending: 1/31/2020

BANK CONTROL ID: GEN - GENERAL FUND	DESC: GENERAL FUND	ACCOUNT NO: 000000000000000
Beginning Balance:	01/01/20	\$508,571.34
Deposits and Credits:		\$127,613.16
Checks and Charges:		(\$362,769.87)
Adjustments:		\$0.00
Ending Balance Per Reconciliation:		\$273,414.63
Ending Balance Per Bank Statement:	01/31/20	\$273,414.63
* Outstanding Deposits and Credits:	01/31/20	\$0.00
* Outstanding Checks and Charges:	01/31/20	\$0.00
Ending Book Balance:	01/31/20	\$273,414.63

BR Checks and Charges Cleared

For the Bank Statement ending: 1/31/20

GEN	General Fund	G	eneral Fund		0000000000000000
Date	Document	Description	Module	Company	Amount
12/16/19	706550012	SC Audit and Accounting	AP	CHINOV	\$1,397.50
12/30/19	706550013	Nicolas J. Cornelius	AP	CHINOV	\$315.00
01/13/20	706550014	Henry & Horne, LLP	AP	CHINOV	\$4,000.00
01/31/20	Cash w/County	Transfer to CAFMA	GL	CHINOV	\$357,057.37
			TOTAL CHECKS AN	D CHARGES CLEARED:	\$362,769.87

Page: 1

BR Checks and Charges Outstanding

For the Bank Statement ending:

Date	Document	Description	Module	Company	Amount

TOTAL CHECKS AND CHARGES OUTSTANDING:

BR Deposits and Credits Cleared

For the Bank Statement ending: 1/31/20

GEN	General Fund	General Fund			000000000000000	
Date	Document	Description	Module	Company	Amount	
01/31/20	Cash w/County	Tax & Interest Revenue	GL	CHINOV	\$127,613.16	
			TOTAL DEPOSITS AND CREDITS CLEARED:			

BR Deposits and Credits Outstanding

For the Bank Statement ending:

Data Daamaant	Description	Madula	0	A
Date Document	Description	Module	Company	Amount

TOTAL DEPOSITS AND CREDITS OUTSTANDING:

Bank Reconciliation Register

Document Number	Date	BR Status	Void?	Description	Date Cleared	Amount			
MODULE: CHECKS FROM ACCOUNTS PAYABLE									
BANK CONTROL ID: GEN	- GENERAL FUND								
706550014	01/13/20	Marked	No	Henry & Horne, LLP	02/17/20	\$4,000.00			
					SUB TOTAL FOR BANK:	\$4,000.00			
					TOTAL FOR MODULE:	\$4,000.00			
MODULE: JOURNAL ENT	RIES FROM GEN	ERAL LEDGER	1						
BANK CONTROL ID: GEN	- GENERAL FUND								
Cash w/County	01/31/20	Marked	No	Transfer to CAFMA	02/17/20	\$357,057.37			
Cash w/County	01/31/20	Marked	No	Tax & Interest Revenue	02/17/20	\$127,613.16			
					SUB TOTAL FOR BANK:	\$484,670.53			
					TOTAL FOR MODULE:	\$484,670.53			

BR Adjustments Report

For the Bank Statement ending:

Date	Document	Description	GL Account	Offset Amt	Adj. Amt
DOCUMEN	IT:				

ADJUSTMENT DOCUMENT " TOTAL:

TOTAL FOR ALL ADJUSTMENTS:

Balance Sheet

As of 1/31/2020

Fund: (10) General Fund

Assets

Current Assets		
Cash with Yavapai County	\$273,414.63	
Taxes Receivable	124,421.50	
Total Current Assets		\$397,836.13
Total Assets		\$397,836.13
Liabilitie	es and Net Assets	
Current Liabilities		
Accounts Payable	\$305.00	
CAFMA Accounts Payable	92,434.52	
Total Current Liabilities		\$92,739.52
Total Liabilities	_	\$92,739.52
Net Assets		
Fund Balance	\$(3,430,633.98)	
Current Year Net Assets	72,065.61	
Total Net Assets		(3,358,568.37)
Total Liabilities and Net Assets		\$(3,265,828.85)

2/17/20 2:00:44 PM

Chino Valley Fire District

Page: 1

GL Trial Balance Worksheet

For The Period of 1/1/2020 through 1/31/2020

			-	Balanc	ces		
Account	Description		Beginning	Debits	Credits	Ending	Adjustments
10.1100.0.000	Cash with Yavapai County		\$506,858.84	\$127,613.16	\$361,057.37	\$273,414.63	
		TOTALS:	\$506,858.84	\$127,613.16	\$361,057.37	\$273,414.63	

2/17/20 2:00:33 PM

Chino Valley Fire District GL Account Ledger - Detail By Period 1/1/2020 through 1/31/2020

Batch	Journal	Entry #	Date	Job	Document	Description	Debits	Credits	Balance
10.1100.0	0.0.000		CASH WI	TH YAVAPAI CO	OUNTY				\$506,858.84
2090 2094 2095	CD GJ GJ	143438 143460 143461	01/13/20 01/31/20 01/31/20		706550014 Cash w/County Cash w/County	Henry & Horne, LLP - Cash Disbursement HENHOR Transfer to CAFMA Tax & Interest Revenue CASH WITH YAVAPAI COUNTY TOTALS:	- 127,613.16 \$127,613.16	4,000.00 357,057.37 - \$361,057.37	502,858.84 145,801.47 273,414.63 \$273,414.63
						TOTAL OF LEDGER:	\$127,613.16	\$361,057.37	\$273,414.63

Page: 1

Chino Valley Fire District Income Statement (Original Budget to Actual Comparison) For the period of 1/1/2020 Through 1/31/2020

Fund: (10) General Fund

			Current Period	d			Year To Da	te	
	Account	Actual	Budget	Variance	%	Actual	Budget	Variance	%
Revenues									
Real Estate Tax	1040000000	\$112,374.82	\$0.00	\$112,374.82	0.0%	\$2,568,902.35	\$4,190,442.00	\$(1,621,539.65)	(38.7)%
Personal Property Tax	10410000000	3,054.19	0.00	3,054.19	0.0	71,174.38	0.00	71,174.38	0.0
Fire District Assistance Tax	10420000000	11,446.07	0.00	11,446.07	0.0	265,398.01	366,547.00	(101,148.99)	(27.6)
Interest Income-General Fund	10490000000	588.43	0.00	588.43	0.0	6,263.52	0.00	6,263.52	0.0
Rebates/Refunds	1050000000	0.00	0.00	0.00	0.0	0.00	2,000.00	(2,000.00)	(100.0)
Misc. Revenues	10510000000	149.65	0.00	149.65	0.0	149.65	0.00	149.65	0.0
Net Revenues		\$127,613.16	\$0.00	\$127,613.16	0.0 %	\$2,911,887.91	\$4,558,989.00	\$(1,647,101.09)	(36.1)%
Program Expenses									
Fire Authority Funding	10670010000	\$357,057.37	\$0.00	\$(357,057.37)	0.0%	\$2,831,709.27	\$4,547,989.00	\$1,716,279.73	37.7%
Total Program Expenses		\$357,057.37	\$0.00	\$(357,057.37)	0.0 %	\$2,831,709.27	\$4,547,989.00	\$1,716,279.73	37.7 %
Fund Raising Expenses									
Audit & Accounting	10640010000	\$4,000.00	\$0.00	\$(4,000.00)	0.0%	\$6,985.00	\$5,000.00	\$(1,985.00)	(39.7)%
Legal Services - Routine	10641010000	0.00	0.00	0.00	0.0	1,002.50	5,000.00	3,997.50	80.0
Legal Services-Non Routine	10641010600	0.00	0.00	0.00	0.0	0.00	1,000.00	1,000.00	100.0
Fire Board Expenses	10644110000	0.00	0.00	0.00	0.0	125.53	0.00	(125.53)	0.0
Total Fund Raising Expenses		\$4,000.00	\$0.00	\$(4,000.00)	0.0 %	\$8,113.03	\$11,000.00	\$2,886.97	26.2 %
Total Expenses		\$361,057.37	_	\$(361,057.37)	_	\$2,839,822.30	\$4,558,989.00	\$1,719,166.70	37.7%
Net Income (Loss)	_	\$(233,444.21)	\$0.00	\$(233,444.21)	0.0%	\$72,065.61	\$0.00	\$72,065.61	0.0%

CHINO VALLEY FIRE DISTRICT BOND DEBT SERVICE ACCOUNT: 6-65640-7000 **BANK RECONCILIATION JANUARY, 2020**

Reconciliation:	
Beginning Balance (CVFD):	\$ 332,290.61
Deposits:	\$ 11,541.77
Disbursements:	\$ -
Interest Income:	\$ 489.41
Principal and Interest payments	\$ -
County Adj Interest Correction	\$ -
Ending Balance:	\$ 344,321.79
Difference Between Balances:	\$ -
Deposits Per Bank Statement:	
Fire District Deposits:	\$ -
Real Estate Taxes:	\$ 11,235.56
Personal Property Taxes:	\$ 305.67
ADOT Game/Fish In Lieu:	\$ 0.54
Ending Balance:	\$ 11,541.77

Bank Statement Balance:	
Balance Per Bank:	\$ 344,321.79
Outstanding Audit adj	\$ -
Ending Balance:	\$ 344,321.79

Ending Balance:	\$	11,541.77
ADOT Game/Fish In Lieu:	\$	0.54
Personal Property Taxes:	\$	305.67
Real Estate Taxes:	\$	11,235.56
Fire District Deposits:	\$	-
Deposits Per Bank Statemen	it:	

Scott	Α	Freitag	
		inchag	

Digitally signed by Scott A Freitag Date: 2020.02.18 22:37:04 -07'00'

Reconciliation Approved By:

Scott Freitag, Fire Chief

Reconciliation Reviewed By:

David Tharp

Digitally signed by David Tharp Date: 2020.02.18 10:41:46 -07'00'

Digitally signed by Debbie S. Spingola

Date: 2020.02.17 14:58:34 -07'00'

David Tharp, Assistant Chief of Administration

Debbie S. Spingola

Reconciliation Prepared By:

Debbie Spingola, Finance Manager

CHINO VALLEY FIRE BOND DEBT SERVICE January 2020

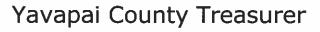
Real Estate Taxes	\$ 11,235.56
UPP Taxes	\$ 305.67
Interest	\$ 489.41
ADOT & Fish and Game	\$ 0.54
TOTAL	\$ 12,031.18



Monthly Statement


Date Range: 1/1/2020 to 1/31/2020

Chino Valley Fire Dist BDS Fund: 6065640700



Monthly Statement

Account	Period	YTD			
6065640700	Chino Valley Fire Dist BDS			ANTEL A TO ANTE	
Begin Balance	332,290.61	129,476.11			
Income	12,031.18	270,989.44			
LOC Advance:	.00	.00			
Expense	.00	(56,143.76)		LOC:	.00
LOC Payments:	.00	.00	Warrants	Outstanding:	.00
Cash Balance:	344,321.79	344,321.79		End:	344,321.79
	Monthly S	statement Sun	ımary		
Source Code	Description			MTDAmount YTI	DAmount
6065640700 Chino Va	alley Fire Dist BDS	Beginning E	Balance:	332,290.61	129,476.11
11100.2008	2008 Real Estate Taxes			.00	.36
11100.2016	2016 Real Estate Taxes			.00	(19.20)
11100.2017	2017 Real Estate Taxes			.00	(17.60)
11100.2018	2018 Real Estate Taxes			815.66	6,648.95
11100.2019	2019 Real Estate Taxes			10,419.90	249,380.45
12100.2007	2007 Personal Property Taxes			.00	10.13
12100.2009	2009 Personal Property Taxes			.54	7.21
12100.2010	2010 Personal Property Taxes			6.78	8.94
12100.2011	2011 Personal Property Taxes			3.68	3.68
12100.2014	2014 Personal Property Taxes			.47	6.26
12100.2015	2015 Personal Property Taxes			.00	13.77
12100.2016	2016 Personal Property Taxes			2.08	29.46
12100.2017	2017 Personal Property Taxes			2.01	43.36
12100.2018	2018 Personal Property Taxes			.00	266.02
12100.2019	2019 Personal Property Taxes			290.11	6,722.58
37130.0	ADOT & Fish and Game in-lieu			.54	.54
38108.0	Interest on Investments ICM			.00	3,470.83
38109.0	Interest on Investments St Trea	as		489.41	4,413.70
90002.0	Interest Pd on Tax Roll Correcti	ons		.00	(7.51)
92185.0	Paying Agent Fees			.00	(420.00)
92190.0	Bond Interest Payment			.00	(55,716.25)
		Ending E	alance:	344,321.79	344,321.79
	Monthly	Statement Do	etail		
Date Notes		Doc #			Amount C/D
6065640700 Chino Va				Beginning Bal	ance: 332,290.61
11100.2018 2018 Rea	and the second sec			Source	Code Total: 815.66
01/02 Tax Distrib	ution		0		73.98 C







Monthly Statement

01/03 Tax Distribution	0	.31	С
01/03 Tax Distribution	0	126.74	С
01/03 Tax Distribution	0	35.72	С
01/03 Tax Distribution	0	3.52	С
01/03 Tax Distribution	0	55.13	С
01/06 Tax Distribution	0	57.92	С
01/06 Tax Distribution	0	8.70	С
01/07 Tax Distribution	0	5.24	С
01/07 Tax Distribution	0	.24	С
01/10 Tax Distribution	0	12.35	С
01/10 Tax Distribution	0	7.78	С
01/13 Tax Distribution	0	2.57	С
01/14 Tax Distribution	0	5.54	С
01/14 Tax Distribution	0	21.45	С
01/14 Tax Distribution	0	46.90	С
01/15 Tax Distribution	0	11.43	С
01/17 Tax Distribution	0	36.56	С
01/17 Tax Distribution	0	6.12	С
01/21 Tax Distribution	0	12.45	С
01/22 Tax Distribution	0	34.91	С
01/23 Tax Distribution	0	16.45	С
01/29 Tax Distribution	0	73.71	С
01/30 Tax Distribution	0	4.92	С
01/30 Tax Distribution	0	4.37	С
01/30 Tax Distribution	0	12.31	С
01/30 Tax Distribution	0	6.50	С
01/31 Tax Distribution	0	15.26	С
1100.2019 2019 Real Estate Taxes		Source Code Total: 10,4	19.9
01/02 Tax Distribution	0	71.43	С
01/02 Tax Distribution	0	9.59	С
01/02 Tax Distribution	0	763.68	С
01/02 Tax Distribution	0	34.96	С
01/02 Tax Distribution	0	944.95	С
01/02 Tax Distribution	0	100.09	С
01/02 Tax Distribution	0	10.35	С
01/02 Tax Distribution	0	24.07	С
01/02 Tax Distribution	0	167.34	С
01/03 Tax Distribution	0	66.03	C
01/03 Tax Distribution	0	252.97	C
01/03 Tax Distribution	0	1,045.06	C
01/03 Tax Distribution	0	26.07	C
01/03 Tax Distribution	0	853.37	c
01/03 Tax Distribution	0	131.94	C



Monthly Statement

С	88.94	0	01/03 Tax Distribution
С	45.44	0	01/03 Tax Distribution
С	87.26	0	01/03 Tax Distribution
С	10.04	0	01/06 Tax Distribution
С	112.80	0	01/06 Tax Distribution
С	577.62	0	01/06 Tax Distribution
С	291.50	0	01/06 Tax Distribution
С	30.52	0	01/06 Tax Distribution
С	69.69	0	01/06 Tax Distribution
С	30.75	0	01/06 Tax Distribution
С	267.25	0	01/06 Tax Distribution
С	12.10	0	01/06 Tax Distribution
С	8.81	0	01/07 Tax Distribution
С	213.98	0	01/07 Tax Distribution
С	59.10	0	01/07 Tax Distribution
С	162.28	0	01/07 Tax Distribution
С	49.35	0	01/07 Tax Distribution
С	1.13	0	01/07 Tax Distribution
С	69.49	0	01/07 Tax Distribution
C	28.05	0	01/08 Tax Distribution
С	154.26	0	01/08 Tax Distribution
C	51.57	0	01/08 Tax Distribution
С	21.39	0	01/08 Tax Distribution
C	.74	0	01/08 Tax Distribution
C	5.39	0	01/08 Tax Distribution
C	30.98	0	01/08 Tax Distribution
С	27.04	0	01/09 Tax Distribution
C	19.40	0	01/09 Tax Distribution
C	128.85	0	01/09 Tax Distribution
C	156.06	0	01/10 Tax Distribution
C	72.63	0	01/10 Tax Distribution
C	109.35	0	01/10 Tax Distribution
C	194.18	0	01/10 Tax Distribution
С	6.07	0	01/10 Tax Distribution
С	191.26	0	01/13 Tax Distribution
C	6.31	0	01/13 Tax Distribution
С	9.14	0	01/13 Tax Distribution
C	60.70	0	01/13 Tax Distribution
C	198.34	0	01/13 Tax Distribution
C	2.28	0	01/13 Tax Distribution
C	56.36	0	01/14 Tax Distribution
C	12.54	0	01/14 Tax Distribution
C	193.87	0	01/14 Tax Distribution



Monthly Statement

01/15 Tax Distribution	0	54.10	С
01/15 Tax Distribution	0	21.77	c
01/15 Tax Distribution	0	20.54	c
01/16 Tax Distribution	0	4.87	C
01/16 Tax Distribution	0	8.37	c
01/16 Tax Distribution	0	58.08	c
01/16 Tax Distribution	0	46.12	С
01/16 Tax Distribution	0	(47.96)	C
01/17 Tax Distribution	0	.08	С
01/17 Tax Distribution	0	10.14	C
01/17 Tax Distribution	0	23.08	С
01/17 Tax Distribution	0	21.82	C
01/17 Tax Distribution	0	18.83	С
01/21 Tax Distribution	0	37.80	С
01/21 Tax Distribution	0	37.03	С
01/21 Tax Distribution	0	11.05	С
01/22 Tax Distribution	0	71.60	С
01/22 Tax Distribution	0	44.10	С
01/22 Tax Distribution	0	55.48	С
01/22 Tax Distribution	0	40.91	С
01/23 Tax Distribution	0	3.34	С
01/23 Tax Distribution	0	17.01	С
01/23 Tax Distribution	0	7.46	С
01/28 Tax Distribution	0	118.74	С
01/29 Tax Distribution	0	102.88	С
01/29 Tax Distribution	0	472.92	С
01/29 Tax Distribution	0	4.52	С
01/29 Tax Distribution	0	44.05	С
01/29 Tax Distribution	0	28.11	С
01/30 Tax Distribution	0	49.32	С
01/30 Tax Distribution	0	14.20	С
01/30 Tax Distribution	0	11.56	С
01/30 Tax Distribution	0	42.08	С
01/30 Tax Distribution	0	2.13	С
01/30 Tax Distribution	0	61.37	С
01/30 Tax Distribution	0	202.58	С
01/30 Tax Distribution	0	14.53	С
01/31 Tax Distribution	0	65.55	С
01/31 Tax Distribution	0	22.29	С
01/31 Tax Distribution	0	170.74	С
12100.2009 2009 Personal Property Taxes		Source Code Tota	ıl: .54
01/29 Tax Distribution	0	.54	С



Monthly Statement

12100.2010 2010 Personal Property Taxes		Source Code Total:	6.78
01/29 Tax Distribution	0	6.78	С
12100.2011 2011 Personal Property Taxes		Source Code Total:	3.6
01/29 Tax Distribution	0	3.68	С
12100.2014 2014 Personal Property Taxes		Source Code Tota	l: .4
01/10 Tax Distribution	0	.47	С
12100.2016 2016 Personal Property Taxes		Source Code Total: 2.08	
01/16 Tax Distribution	0	2.08	С
12100.2017 2017 Personal Property Taxes		Source Code Total: 2.01	
01/16 Tax Distribution	0	2.01	С
12100.2019 2019 Personal Property Taxes		Source Code Total: 29	90.11
01/02 Tax Distribution	0	.69	С
01/02 Tax Distribution	0	11.56	С
01/02 Tax Distribution	0	19.93	С
01/03 Tax Distribution	0	2.61	С
01/03 Tax Distribution	0	28.60	С
01/03 Tax Distribution	0	19.95	С
01/03 Tax Distribution	0	26.82	С
01/03 Tax Distribution	0	14.17	С
01/06 Tax Distribution	0	2.34	С
01/06 Tax Distribution	0	5.95	С
01/06 Tax Distribution	0	9.91	С
01/06 Tax Distribution	0	28.45	С
01/07 Tax Distribution	0	31.45	С
01/08 Tax Distribution	0	3.09	С
01/08 Tax Distribution	0	8.83	С
01/13 Tax Distribution	0	4.21	С
01/14 Tax Distribution	0	10.73	С
01/15 Tax Distribution	0	18.13	С
01/17 Tax Distribution	0	2.28	С
01/22 Tax Distribution	0	11.28	С
01/22 Tax Distribution	0	24.74	С
01/29 Tax Distribution	0	4.39	С
37130.0 ADOT & Fish and Game in-lieu		Source Code Tota	l: .54
01/21 GFA 2019 In-Lieu of Tax	0	.54	С
38109.0 Interest on Investments St Treas		Source Code Total: 48	39.41
01/30 Investment Interest	0	131.38	С
01/30 Investment Interest	0	358.03	С
90002.0 Interest Pd on Tax Roll Corrections		Source Code Tota	
01/29 VOID Check #69278	69278	1.82	D
01/29 71939 306-00-01300 2017 Adjustment/Corr Refund	71939	(1.82)	D



Yavapai County Treasurer

Monthly Statement

Date Range: 1/1/2020 to 1/31/2020

	Warrant Deta	hil			
Payee Name	Warrant	Amount	Issue Dt	Status Dt	Voucher
	Count	Amo	ount		

Bank Reconciliation Summary

BANK CONTROL ID: BDS - YAVAPAI COUNTY TREASURER	DESC: BOND DEBT SERVICE	ACCOUNT NO: 6-65640-7000
Beginning Balance:	01/01/20	\$332,290.61
Deposits and Credits:		\$12,031.18
Checks and Charges:		\$0.00
Adjustments:		\$0.00
Ending Balance Per Reconciliation:		\$344,321.79
Ending Balance Per Bank Statement:	01/31/20	\$344,321.79
* Outstanding Deposits and Credits:	01/31/20	\$0.00
* Outstanding Checks and Charges:	01/31/20	\$0.00
Ending Book Balance:	01/31/20	\$344,321.79

BR Checks and Charges Cleared

For the Bank Statement ending:

Date	Document	Description	Module	Company	Amount

TOTAL CHECKS AND CHARGES CLEARED:

BR Checks and Charges Outstanding

For the Bank Statement ending:

Date	Document	Description	Module	Company	Amount

TOTAL CHECKS AND CHARGES OUTSTANDING:

BR Deposits and Credits Cleared

BDS	Yavapai County	Bond Debt Service	Bond Debt Service			
Date	Document	Description		Module	Company	Amount
01/31/20	BDS Cash	Tax & Interest Revenue		GL	CHINOV	\$12,031.18
			TOTAL	ID CREDITS CLEARED:	\$12,031.18	

BR Deposits and Credits Outstanding

For the Bank Statement ending:

_	_				
Date	Document	Description	Module	Company	Amount

TOTAL DEPOSITS AND CREDITS OUTSTANDING:

Bank Reconciliation Register

Document Number	Date	BR Status	Void?	Description	Date Cleared	Amount
MODULE: JOURNAL ENTR	RIES FROM GENI	ERAL LEDGER				
BANK CONTROL ID: BDS -	YAVAPAI COUNTY	TREASURER				
BDS Cash	01/31/20	Marked	No	Tax & Interest Revenue	02/17/20	\$12,031.18
					SUB TOTAL FOR BANK:	\$12,031.18
					TOTAL FOR MODULE:	\$12,031.18

BR Adjustments Report

For the Bank Statement ending:

Date	Document	Description	GL Account	Offset Amt	Adj. Amt
DOCUMEN	NT:				

ADJUSTMENT DOCUMENT " TOTAL:

TOTAL FOR ALL ADJUSTMENTS:

Balance Sheet As of 1/31/2020

Fund: (40) Bond Service Fund Account: (1105) Not Defined

Assets

Current Assets		
Bond Debt Service	\$344,321.79	
Total Current Assets		\$344,321.79
Total Assets		\$344,321.79
Total Liabilities and Net Assets		\$0.00

2/17/20 2:54:12 PM

Chino Valley Fire District

Page: 1

GL Trial Balance Worksheet

For The Period of 1/1/2020 through 1/31/2020

			Balances				
Account	Description		Beginning	Debits	Credits	Ending	Adjustments
40.1105.0.0.000	Bond Debt Service		\$332,290.61	\$12,031.18	\$0.00	\$344,321.79	
		TOTALS:	\$332,290.61	\$12,031.18	\$0.00	\$344,321.79	

2/17/20 2:54:02 PM

Chino Valley Fire District GL Account Ledger - Detail By Period 1/1/2020 through 1/31/2020

Batch	Journal	Entry #	Date	Job	Document	Description		Debits	Credits	Balance
40.1105.0	.0.000		BOND DE	BT SERVICE						\$332,290.61
2096	GJ	143467	01/31/20		BDS Cash	Tax & Interest Revenue		12,031.18	-	344,321.79
							BOND DEBT SERVICE TOTALS:	\$12,031.18	\$0.00	\$344,321.79
							TOTAL OF LEDGER:	\$12,031.18	\$0.00	\$344,321.79

Page: 1

Chino Valley Fire District Income Statement (Original Budget to Actual Comparison) For the period of 1/1/2020 Through 1/31/2020

Fund: (40) Bond Service Fund

			Current Period				Year To Dat	e	
	Account	Actual	Budget	Variance	%	Actual	Budget	Variance	%
Revenues									
Bond Fund Revenue	40402000000	\$0.00	\$0.00	\$0.00	0.0%	\$312.95	\$0.00	\$312.95	0.0%
Real Estate Tax	40420000002	11,235.56	0.00	11,235.56	0.0	255,992.96	0.00	255,992.96	0.0
Personal Tax Revenue	40420500000	305.67	0.00	305.67	0.0	7,111.41	0.00	7,111.41	0.0
Net Revenues		\$11,541.23	\$0.00	\$11,541.23	0.0 %	\$263,417.32	\$0.00	\$263,417.32	0.0 %
Fund Raising Expenses									
BDS - Bank Agent Fees	40640500000	\$0.00	\$0.00	\$0.00	0.0%	\$420.00	\$0.00	\$(420.00)	0.0%
Total Fund Raising Expenses		\$0.00	\$0.00	\$0.00	0.0 %	\$420.00	\$0.00	\$(420.00)	0.0 %
Total Expenses					_	\$420.00	_	\$(420.00)	
Income (Loss) from Operations		\$11,541.23	\$0.00	\$11,541.23	0.0%	\$262,997.32	\$0.00	\$262,997.32	0.0%
Other Income (Expense)									
Bond Debt Service Interest Revenue	40430000000	\$489.41	\$0.00	\$489.41	0.0%	\$7,877.02	\$0.00	\$7,877.02	0.0%
ADOT & Fish and Game In-Lieu	40435000002	0.54	0.00	0.54	0.0	0.54	0.00	0.54	0.0
Bond Debt Service Interest Expense	4061000000	0.00	0.00	0.00	0.0	(55,716.25)	0.00	(55,716.25)	0.0
Capital Outlay-Building - OPS	40772030000	(265.00)	0.00	(265.00)	0.0	(344,263.80)	0.00	(344,263.80)	0.0
Capital OutLay-Vehicles/OPS	40773030000	(247.51)	0.00	(247.51)	0.0	(247.51)	0.00	(247.51)	0.0
Total Other Income (Expense)		\$(22.56)	\$0.00	\$(22.56)	0.0 %	\$(392,350.00)	\$0.00	\$(392,350.00)	0.0 %
Net Income (Loss)		\$11,518.67	\$0.00	\$11,518.67	0.0%	\$(129,352.68)	\$0.00	\$(129,352.68)	0.0%

CHINO VALLEY FIRE DISTRICT BOND 2007 ACCOUNT: 6-65640-0000 BANK RECONCILIATION JANUARY, 2020

Reconciliation:			Bank Statement Balance	ce:	
Beginning Balance (CVFD):	\$	91,354.55	Balance Per Bank:	\$	91,013.27
Deposits:	\$	-	Outstanding checks	\$	(171.23)
Disbursements:	\$	(512.51)			
Interest Income:			FY 17 Correction		
Outstanding Checks:	\$	-			
Adj	\$	-			
Ending Balance:	\$	90,842.04	Ending Balance:	\$	90,842.04
Difference Between Balances:	\$	-			
Deposits Per Bank Statement:					
Deposits:					
Real Estate Taxes:	\$	-			
Personal Property Taxes:	\$	-			
Bond Proceeds:	\$	-			
ADOT & Fish & Game In Lieu	\$	-			
Ending Balance:	\$	-			
Reconciliation Approved By:	Scott A	Freitag	Digitally signed by Date: 2020.02.18		-
	Scott Freitag, Fire	Chief			
Reconciliation Reviewed By:	David Tha	arp	Digitally signed by D Date: 2020.02.18 10		
	David Tharp, Assis	stant Chief of Admini.	stration		
Reconciliation Prepared By:	Debbie S	. Spingol	a Digitally signed by D Date: 2020.02.17 15		
1 5	Debbie Spingola,	Finance Manager			

2/17/20 3:15:33 PM

Chino Valley Fire District

Page: 1

GL Trial Balance Worksheet

For The Period of 1/1/2020 through 1/31/2020

			Balances				
Account	Description		Beginning	Debits	Credits	Ending	Adjustments
40.1250.0.0.000	Bond Fund Account		\$91,354.55	\$0.00	\$512.51	\$90,842.04	
		TOTALS:	\$91,354.55	\$0.00	\$512.51	\$90,842.04	



Yavapai County Treasurer

Monthly Statement

Date Range: 1/1/2020 to 1/31/2020

Chino Valley Fire Dist Bond Fund Fund: 6065640000



Monthly Statement

Date Range: 1/1/2020 to 1/31/2020

Account	Period	YTD						
6065640000	Chino Valley Fire Dist Bond	d Fund	and the second second		Charles and the second	Sec. Carlo	Sound - 1	
Begin Balance:	91,354.55	499,514.2	28					
Income:	.00	312.9	95					
LOC Advance:	.00	.(00					
Expense:	(341.28)	(408,813.9	5)		LOC:			.00
LOC Payments:	.00	.(0 Warran	nts Outstan	nding:			.00
Cash Balance:	91,013.27	91,013.2	27		End:		91,01	3.27
	Monthly 9	Statement Si	ummary	7				
Source Code	Description	Instantistus		MTDAm	iount Y	TDAmoun	t	
6065640000 Chino Va	lley Fire Dist Bond Fund	Beginnin	g Balance	91	,354.55	4	499,51	4.28
37111.0	Miscellaneous				.00		31	12.95
91032.0	Warrants Redeemed			((341.28) (408,813.90			3.96)
		Endin	g Balance	91,	013.27	1	91,01	3.27
	Monthly	y Statement	Detail					
Date Notes	w <i>kelle</i> nsing fillingsvol	Do	:#			Amo	unt	C/D
6065640000 Chino Va	lley Fire Dist Bond Fund			В	eginning	Balance:	91,35	4.55
91032.0 Warrants Rec	leemed				Source	Code Tota	I: (34:	1.28)
01/23 Paid Warra	nts		0			(76	.28)	D
01/28 Paid Warra	nts		0			(265	.00)	D
	606564	0000 Chino Valley	Fire Dist Bo	ond Fund	Ending	Balance: 9	91,01	3.27
		Warrant Det	ail					
Payee Name		Warrant	Amo	unt	Issue Dt	Status V Dt	Vouch	ier
6065640000 Chino Valley	Fire Dist Bond Fund					Account 1	fotal: 3	41.28
Fund: 0656						Fund 1	rotal: 3	41.28
Status: PAID						Status 1	Fotal: 3	41.28
1		0706560014	1	76.28	01/13/20	01/23/20		
1		0706560010	3	265.00	01/13/20	01/28/20		
		Count		Amount	1			
Total PAID:		2		341.28				

Bank Reconciliation Summary

BANK CONTROL ID: BF - YAVAPAI COUNTY TREASURER		DESC: BOND FUND WARRANT 2007	ACCOUNT NO: 6-65640-0000
Beginning Balance:	01/01/20		\$91,354.55
Deposits and Credits:			\$0.00
Checks and Charges:			(\$341.28)
Adjustments:			\$0.00
Ending Balance Per Reconciliation:			\$91,013.27
Ending Balance Per Bank Statement:	01/31/20		\$91,013.27
* Outstanding Deposits and Credits:	01/31/20		\$0.00
* Outstanding Checks and Charges:	01/31/20		(\$171.23)
Ending Book Balance:	01/31/20		\$90,842.04

BR Checks and Charges Cleared

BF	Yavapai County	/ Treasurer	Bond Fund Warrant 2007		6-65640-0000
Date	Document	Description	Module	Company	Amount
01/13/20	706560014	AZ General/Ace Hardware	AP	CHINOV	\$76.28
01/13/20	706560016	Headwaters Architecture, P.C.	AP	CHINOV	\$265.00
			TOTAL CHECKS AN	ID CHARGES CLEARED:	\$341.28

BR Checks and Charges Outstanding

BF	Yavapai County	Yavapai County Treasurer Bond Fund Warrant 2007			
Date	Document	Description	Module	Company	Amount
01/13/20	706560015	Chase Card Services	AP	CHINOV	\$171.23
			TOTAL CHECKS AND CH	ARGES OUTSTANDING:	\$171.23

BR Deposits and Credits Cleared

For the Bank Statement ending:

 Date
 Document
 Description
 Module
 Company
 Amount

TOTAL DEPOSITS AND CREDITS CLEARED:

BR Deposits and Credits Outstanding

For the Bank Statement ending:

Data Daamaant	Description	Madula	0	A
Date Document	Description	Module	Company	Amount

TOTAL DEPOSITS AND CREDITS OUTSTANDING:

Bank Reconciliation Register

Document Number	Date	BR Status	Void?	Description	Date Cleared	Amount			
MODULE: CHECKS FROM ACCOUNTS PAYABLE									
BANK CONTROL ID: BF -	YAVAPAI COUNTY	REASURER							
706560014	01/13/20	Marked	No	AZ General/Ace Hardware	02/17/20	\$76.28			
706560015	01/13/20	Retrieved	No	Chase Card Services		\$171.23			
706560016	01/13/20	Marked	No	Headwaters Architecture, P.C.	02/17/20	\$265.00			
					SUB TOTAL FOR BANK:	\$512.51			
					TOTAL FOR MODULE:	\$512.51			

BR Adjustments Report

For the Bank Statement ending:

Date	Document	Description	GL Account	Offset Amt	Adj. Amt
DOCUMEN	Т:				

ADJUSTMENT DOCUMENT " TOTAL:

TOTAL FOR ALL ADJUSTMENTS:

Balance Sheet As of 1/31/2020

Fund: (40) Bond Service Fund Account: (1250) Not Defined

Assets

Current Assets Bond Fund Account	\$90.842.04
Total Current Assets	\$90,842.04
Total Assets	\$90,842.04
Total Liabilities and Net Assets	\$0.00

2/17/20 3:15:22 PM

Chino Valley Fire District GL Account Ledger - Detail By Period 1/1/2020 through 1/31/2020

Batch	Journal	Entry #	Date	Job	Document	Description	Debits	Credits	Balance
40.1250.0	.0.000		BOND FU	IND ACCOUNT					\$91,354.55
2090	CD	143440	01/13/20		706560014	AZ General/Ace Hardware - Cash Disbursement AZGEN1	-	76.28	91,278.27
2090	CD	143443	01/13/20		706560015	Chase Card Services - Cash Disbursement CHCASE	-	171.23	91,107.04
2090	CD	143445	01/13/20		706560016	Headwaters Architecture, P.C Cash Disbursement HEAARC	-	265.00	90,842.04
						BOND FUND ACCOUNT TOTALS:	\$0.00	\$512.51	\$90,842.04
						TOTAL OF LEDGER:	\$0.00	\$512.51	\$90,842.04

Page: 1

Chino Valley Fire District Income Statement (Original Budget to Actual Comparison) For the period of 1/1/2020 Through 1/31/2020

Fund: (40) Bond Service Fund

			Current Period				Year To Dat	e	
	Account	Actual	Budget	Variance	%	Actual	Budget	Variance	%
Revenues									
Bond Fund Revenue	40402000000	\$0.00	\$0.00	\$0.00	0.0%	\$312.95	\$0.00	\$312.95	0.0%
Real Estate Tax	40420000002	11,235.56	0.00	11,235.56	0.0	255,992.96	0.00	255,992.96	0.0
Personal Tax Revenue	40420500000	305.67	0.00	305.67	0.0	7,111.41	0.00	7,111.41	0.0
Net Revenues		\$11,541.23	\$0.00	\$11,541.23	0.0 %	\$263,417.32	\$0.00	\$263,417.32	0.0 %
Fund Raising Expenses									
BDS - Bank Agent Fees	40640500000	\$0.00	\$0.00	\$0.00	0.0%	\$420.00	\$0.00	\$(420.00)	0.0%
Total Fund Raising Expenses		\$0.00	\$0.00	\$0.00	0.0 %	\$420.00	\$0.00	\$(420.00)	0.0 %
Total Expenses					_	\$420.00	_	\$(420.00)	
Income (Loss) from Operations		\$11,541.23	\$0.00	\$11,541.23	0.0%	\$262,997.32	\$0.00	\$262,997.32	0.0%
Other Income (Expense)									
Bond Debt Service Interest Revenue	40430000000	\$489.41	\$0.00	\$489.41	0.0%	\$7,877.02	\$0.00	\$7,877.02	0.0%
ADOT & Fish and Game In-Lieu	40435000002	0.54	0.00	0.54	0.0	0.54	0.00	0.54	0.0
Bond Debt Service Interest Expense	4061000000	0.00	0.00	0.00	0.0	(55,716.25)	0.00	(55,716.25)	0.0
Capital Outlay-Building - OPS	40772030000	(265.00)	0.00	(265.00)	0.0	(344,263.80)	0.00	(344,263.80)	0.0
Capital OutLay-Vehicles/OPS	40773030000	(247.51)	0.00	(247.51)	0.0	(247.51)	0.00	(247.51)	0.0
Total Other Income (Expense)		\$(22.56)	\$0.00	\$(22.56)	0.0 %	\$(392,350.00)	\$0.00	\$(392,350.00)	0.0 %
Net Income (Loss)		\$11,518.67	\$0.00	\$11,518.67	0.0%	\$(129,352.68)	\$0.00	\$(129,352.68)	0.0%

CHINO VALLEY FIRE DISTRICT CHECK RECONCILIATION FEBRUARY, 2020

Reconciliation:	
Beginning Balance:	\$ 273,414.63
Deposits:	\$ 115,409.67
Transfer Out - Fire Authority:	\$ (127,613.16)
	\$ -
Disbursements:	\$ (29,977.23)
Reverseing Entry: SC CPA 2017	\$ -
Interest Correction - County	
Ending Balance:	\$ 231,233.91
Difference Between Balances:	\$ -

Bank Statement Balance:	
Balance Per Bank:	\$ 261,211.14
Outstanding Checks:	\$ (29,977.23)
Outstanding Deposits:	\$ -
	\$ -
Reversing Entry: SC CPA FY 2017	
	\$ -
Ending Balance:	\$ 231,233.91
G/L Ending Balance:	\$ 231,233.91
	\$ 231,233.91

Real Estate Taxes:\$Personal Property Taxes:\$Fire District Assistance Tax:\$Fire District Deposit:\$	\$ 2,494.04 \$ 10,418.87
Fire District Assistance Tax: \$	\$ 10,418.87
Fire District Deposit: \$	†
	Þ -
Transfer Out-Fire Authority: \$	\$ 127,613.16
ADOT & Fish and Game In Lieu: \$	\$-
NSF Check Returned: \$	\$-
Adjustments (Warrants Issued): \$	\$-
Interest Income: \$	\$-
Correct errors made by County \$	\$-
Ending Balance: \$	\$ 243,022.83

Bank Reconciliation Register:		
Checks From Accounts Payable:	\$	29,977.23
Checks From Payroll:		0
Total Checks:	\$	29,977.23
Deposits From Accounts Receivable:	\$	
1	÷	-
Journal Entries From General Ledger:	\$	243,022.83
	\$	-
	\$	-
Ending Balance:	\$	243,022.83

Reconciliation Approved By:

Scott Freitag

Scott Freitag, Fire Chief

Reconciliation Reviewed By:

Reconciliation Prepared By:

Dave Tharp

Date: 2020.03.17 09:38:05 -07'00' Digitally signed by Dave Tharp

Date: 2020.03.16 14:39:09 -07'00'

Digitally signed by Scott Freitag

David Tharp, Assistant Chief of Administration

Karen Butler

Karen Butler, Finance Specialist III

Digitally signed by Karen Butler Date: 2020.03.12 16:00:58 -07'00'

Chino Valley Fire District General Fund Tax Collection Information

	FY 15-16	FY 16-17	FY 17-18	FY 18-19	FY 19-20
Total Levy	\$3,481,052	\$3,547,699	\$3,707,996	\$3,926,501	\$4,190,442
Month	Collected	Collected	Collected	Collected	Collected
July	\$32,572	\$10,160	\$24,936	\$21,890	\$14,59
%	0.936%	0.286%	0.672%	0.557%	0.348
% To Date	0.9357%	0.2864%	0.6725%	0.5575%	0.3483
August	\$26,909	\$18,803	\$10,622	\$12,226	\$10,74
%	0.773%	0.530%	0.286%	0.311%	0.256
% To Date	1.7087%	0.8164%	0.9590%	0.8688%	0.6048
September	\$296,716	\$182,315	\$178,141	\$25,209	\$30,89
%	8.524%	5.139%	4.804%	0.642%	0.737
% To Date	10.2324%	5.9553%	5.7632%	1.5109%	1.3420
October	\$1,237,993	\$834,512	\$1,503,325	\$1,610,381	\$1,807,74
%	35.564%	23.523%	40.543%	41.013%	43.140
% To Date	45.7962%	29.4779%	46.3060%	42.5240%	44.4817
November	\$289,817	\$866,615	\$290,266	\$498,787	\$373,9
%	8.326%	24.428%	7.828%	12.703%	8.923
% To Date	54.1218%	53.9055%	54.1341%	55.2271%	53.4046
December	\$220,662	\$227,672	\$223,661	\$236,727	\$286,76
%	6.3389%	6.4175%	6.0319%	6.0289%	6.8432
% To Date	60.4607%	60.3229%	60.1659%	61.2560%	60.2478
January	\$76,744	\$89,048	\$153,278	\$117,994	\$115,42
%	2.2046%	2.5100%	4.1337%	3.0051%	2.7546
% To Date	62.6653%	62.8330%	64.2997%	64.2611%	63.0023
February	\$87,184	\$94,094	\$95,262	\$54,476	\$104,99
%	2.5045%	2.6523%	2.5691%	1.3874%	2.5055
% To Date	65.1698%	65.4852%	66.8688%	65.6485%	65.5078
March	\$124,511	\$141,015	\$127,298	\$138,910	¢
%	3.5768%	3.9748%	3.4331%	3.5377%	0.0000
% To Date	68.7467%	69.4600%	70.3018%	69.1863%	65.5078
April	\$910,876	\$821,855	\$794,289	\$955,634	\$
%	26.1667%	23.1659%	21.4210%	24.3380%	0.0000
% To Date	94.9134%	92.6259%	91.7228%	93.5243%	65.5078
May	\$125,156	\$195,151	\$238,700	\$189,925	
%	3.5954%	5.5008%	6.4374%	4.8370%	0.0000
% To Date	98.5087%	98.1267%	98.1602%	98.3613%	65.5078
June	\$66,848	\$66,097	\$80,520	\$84,895	\$
%	1.9203%	1.8631%	2.1715%	2.1621%	0.0000
% To Date	100.4290%	99.9898%	100.3318%	100.5234%	65.5078
TOTALS	\$3,495,987	\$3,547,337	\$3,720,297	\$3,947,053	\$2,745,06
Delinguency	-0.4290%	0.0102%	-0.3318%	-0.5234%	34.4922

Chino Valley Fire District FDAT Collection Information

	FY 15-16	FY 16-17	FY 17-18	FY 18-19	FY 19-20
Total Levy	\$313,900	\$313,900	\$333,290	\$333,290	\$366,547
Month	Collected	Collected	Collected	Collected	Collected
July	\$2,501	\$1,423	\$1,630	\$1,238	\$1,475
%	0.797%	0.453%	0.489%	0.371%	0.403
% To Date	0.7966%	0.4533%	0.4891%	0.3715%	0.4025
August	\$1,456	\$661	\$554	\$707	\$65
%	0.464%	0.211%	0.166%	0.212%	0.178
% To Date	1.2606%	0.6638%	0.6553%	0.5835%	0.5806
September	\$26,332	\$8,777	\$12,654	\$3,182	\$1,85
%	8.389%	2.796%	3.797%	0.955%	0.505
% To Date	9.6492%	3.4600%	4.4520%	1.5382%	1.0861
October	\$97,909	\$86,411	\$93,081	\$139,813	\$107,27
%	31.191%	27.528%	27.928%	41.949%	29.265
% To Date	40.8405%	30.9881%	32.3799%	43.4877%	30.3510
November	\$43,410	\$75,219	\$74,651	\$59,861	\$30,66
%	13.8292%	23.9628%	22.3983%	17.9606%	8.3663
% To Date	54.6697%	54.9510%	54.7782%	61.4483%	38.7172
December	\$20,201	\$24,923	\$21,663	\$25,413	\$112,03
%	6.4354%	7.9398%	6.4997%	7.6250%	30.5650
% To Date	61.1052%	62.8907%	61.2779%	69.0733%	69.2822
January	\$10,565	\$11,762	\$16,138	\$11,149	\$11,44
%	3.3658%	3.7471%	4.8420%	3.3450%	3.1227
% To Date	64.4710%	66.6378%	66.1199%	72.4183%	72.4049
February	\$7,946	\$8,291	\$8,056	\$7,409	\$10,41
%	2.531%	2.641%	2.417%	2.223%	2.842
% To Date	67.0024%	69.2790%	68.5368%	74.6413%	75.2473
March	\$12,018	\$12,638	\$12,174	\$13,713	\$
%	3.8286%	4.0263%	3.6528%	4.1143%	0.0000
% To Date	70.8310%	73.3052%	72.1897%	78.7556%	75.2473
April	\$35,416	\$62,586	\$63,209	\$79,859	\$
%	11.2825%	19.9382%	18.9651%	23.9607%	0.0000
% To Date	82.1134%	93.2434%	91.1548%	102.7164%	75.2473
May	\$51,376	\$23,662	\$23,731	\$18,881	Ś
%	16.3671%	7.5381%	7.1201%	5.6650%	0.0000
% To Date	98.4805%	100.7815%	98.2749%	108.3813%	75.2473
June	\$6,266	\$4,682	\$5,094	\$5,726	\$
%	1.9962%	1.4917%	1.5285%	1.7181%	0.0000
% To Date	100.4767%	102.2732%	99.8034%	110.0995%	75.2473
TOTALS	\$315,396	\$321,035	\$332,635	\$366,951	\$275,81
Delinguency	-0.4767%	-2.2732%	0.1966%	-10.0995%	24.7527
,	100 0000%				

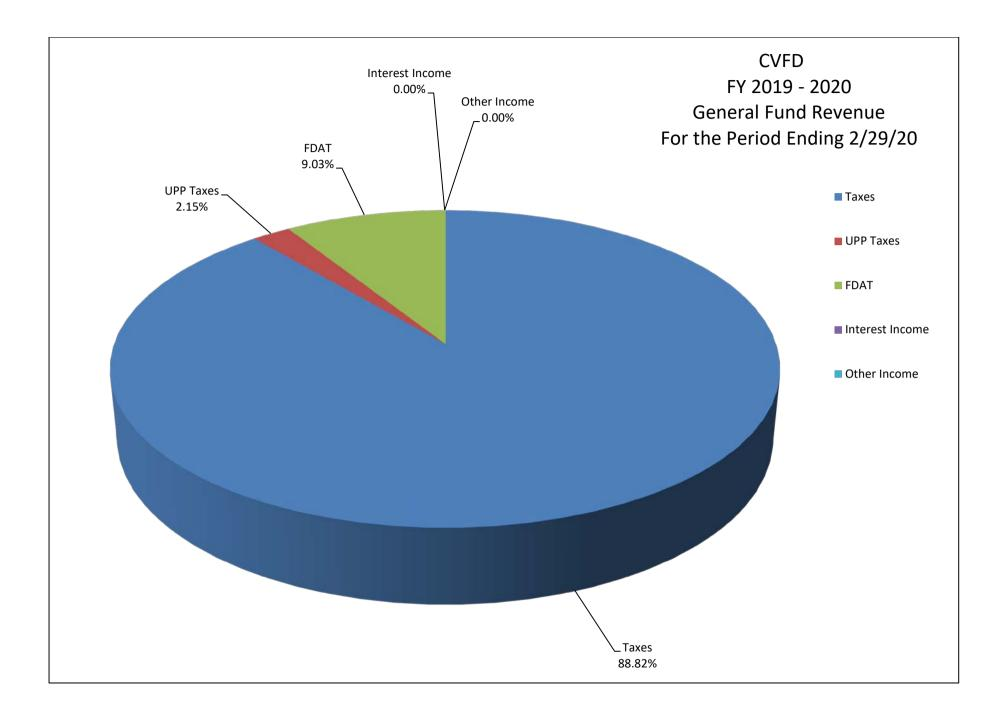
100.0000% 100.0000% 100.0000% 100.0000% 100.0000%



2019 - 2020 Cash Flow by Month : February

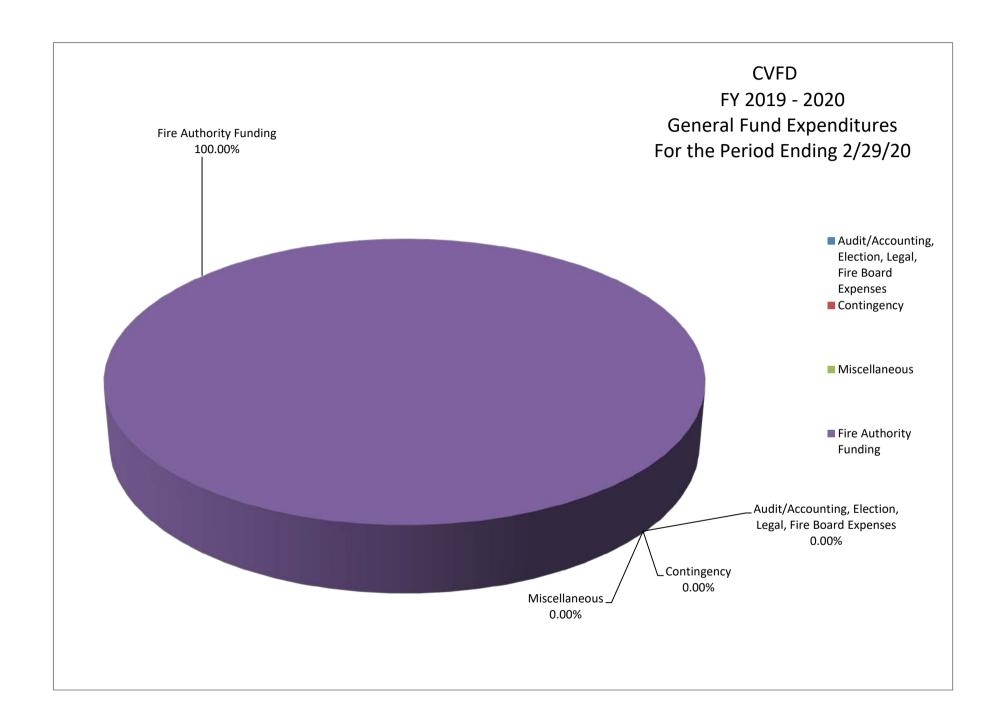
	Actual						F	rojected				
	July	Aug.	Sept.	Oct.	Nov.	Dec.	Jan.	Feb.	March	April	May	June
Revenues:												
Taxes	14,597	10,706	30,894	1,807,742	373,908	286,760	115,429	104,991	349,203	349,203	349,203	349,203
FDAT	1,475	692	1,853	107,270	30,666	112,035	11,446	10,419	30,546	30,546	30,546	30,546
Interest Income	410	897	990	118	(2)	3,262	588	-	-	-	-	-
Other Income	-	-	-	-	-	-	150	-	167	167	167	167
RevenueTotals:	16,483	12,296	33,737	1,915,130	404,572	402,057	127,613	115,410	379,916	379,916	379,916	379,916
Expenditures:]
Audit/ acct, Election, Legal, Fire Board Exp	305	126	1,970	-	-	1,713	4,000	-	916	916	916	916
Contingency	-	-	-	-	-	-	-	-	-	-	-	-
Fire Authority Funding	92,435	-	28,779	33,737	1,915,130	404,572	357,057	127,613	379,000	379,000	379,000	379,000
Misc	-	-	-	-	-	-	-	-	-	-	-	-
ExpenditureTotals:	92,740	126	30,749	33,737	1,915,130	406,284	361,057	127,613	379,916	379,916	379,916	379,916
Monthly Net Cash	(76,257)	12,170	2,988	1,881,394	(1,510,558)	(4,227)	(233,444)	(12,203)	0	0	0	0
Cumulative Net Cash	(76,257)	(64,087)	(61,099)	1,820,294	309,736	305,509	72,065	59,861	59,861	59,861	59,861	59,861

Cash Balance



CHINO VALLEY FIRE DISTRICT REVENUE

	Current		YTD		
	Month Revenue			Budget	
Taxes	\$	102,497	\$	4,190,442	88.82
UPP Taxes	\$	2,494	\$	-	2.15
FDAT	\$	10,419	\$	366,547	9.03
Interest Income	\$	-	\$	-	0.00
Other Income	\$	-	\$	2,000	0.00
	\$	115,410	\$	4,558,989	100.00



CHINO VALLEY FIRE DISTRICT EXPENSES

	Сι	Current Month Actual		YTD Budget	
Audit/Accounting, Election, Legal, Fire Board Expenses Contingency Miscellaneous Fire Authority Funding	\$ \$ \$ \$	- - - 127,613	\$\$ \$\$ \$\$	11,000 20,000 - 4,547,989	- - - 100.00
	\$	127,613	\$	4,578,989	100

CHINO VALLEY FIRE GENERAL FUND February 2020

Real Estate Taxes	Ś	102,496.76
Near Estate Taxes	~	102,490.70
UPP Taxes	\$	2,494.04
FDAT	\$	10,418.87
Interest	\$	-
ADOT & Fish and Game	\$	•
TOTAL	\$	115,409.67
Transferred to CAFMA	\$	127,613.16



Yavapai County Treasurer

Monthly Statement

Date Range: 2/1/2020 to 2/29/2020

Chino Valley Fire Dist GF Fund: 6065540000



11100.2018 2018 Real Estate Taxes

02/03 Tax Distribution

Yavapai County Treasurer

Monthly Statement

Date Range: 2/1/2020 to 2/29/2020

Source Code Total: 20,679.12

38.39 C

Account	Period	YTD			
6065540000	Chino Valley Fire Dist GF	and the second			and the second
Begin Balance	273,414.63	201,574.02			
Income	115,409.67	3,027,363.16			
LOC Advance	.00	.00			
Expense	: (127,613.16)	(2,967,726.04)		LOC:	.00
LOC Payments	.00	.00	Warrant	s Outstanding:	(29,977.23
Cash Balance	: 261,211.14	261,211.14		End:	231,233.91
	Monthly	Statement Sun	nmary		
Source Code	Description			MTDAmount	YTDAmount
6065540000 Chino V	alley Fire Dist GF	Beginning E	Balance:	273,414.63	201,574.02
11100.2008	2008 Real Estate Taxes			.00	3.04
11100.2016	2016 Real Estate Taxes			.00	(163.70)
11100.2017	2017 Real Estate Taxes		Constraint in the Walter Index States and	.00	(155.22)
11100.2018	2018 Real Estate Taxes			20,679.12	82,667.19
11100.2019	2019 Real Estate Taxes			81,817.64	2,589,047.80
12100.2004	2004 Personal Property Taxes			.00	13.22
12100.2007	2007 Personal Property Taxes			.00	132.89
12100.2009	2009 Personal Property Taxes	(ii) Quarters of the State of State of State of State of the State of the State of the State of the State of		4.60	61.49
12100.2010	2010 Personal Property Taxes			.00	83.39
12100.2011	2011 Personal Property Taxes			.00	30.71
12100.2014	2014 Personal Property Taxes			3.53	50.34
12100.2015	2015 Personal Property Taxes			.00	108.86
12100.2016	2016 Personal Property Taxes		10	19.47	270.64
12100.2017	2017 Personal Property Taxes	an mananan an ang mananana ang ang ang ang ang ang ang ang		.00	382.62
12100.2018	2018 Personal Property Taxes			274.01	2,754.06
12100.2019	2019 Personal Property Taxes			2,192.43	69,780.20
37130.0	ADOT & Fish and Game in-lieu	1997 A. M. MY A. Y. M. YAYAYA MANYA MANYA MINA MINA MINA MINA MINA MINA MINA MIN	-fordelist-inalitation between an an are summ	.00	149.65
37150.0	FDAT Distributions			10,418.87	275,816.88
38108.0	Interest on Investments ICM			.00	2,048.72
38109.0	Interest on Investments St Tre	eas		.00	4,280.38
90002.0	Interest Pd on Tax Roll Corrections			.00	(65.58)
91032.0	Warrants Redeemed			.00	(8,338.03)
91702.0	Transfer out			(127,613.16)	(2,959,322.43)
		Ending B	Balance:	261,211.14	261,211.14
	Monthly	y Statement De	etail		
Date Notes		Doc #	Statistics of Street,	Same Constant	Amount C/D
6065540000 Chino V	alley Fire Dist GF		5	Beginning	Balance: 273,414.63

0



Monthly Statement

02/03 Ta	 Distribution 	0	523.64	С
02/04 Tax	C Distribution	0	48.17	С
02/05 Tax	 Distribution 	0	121.94	С
02/06 Tax	 Distribution 	0	264.11	С
02/06 Tax	 Distribution 	0	137.18	С
02/07 Tax	 Distribution 	0	1,116.40	С
02/10 Tax	Distribution	0	450.52	С
02/10 Tax	 Distribution 	0	14.65	С
02/10 Tax	Distribution	0	582.84	С
02/10 Tax	Distribution	0	26.41	С
02/19 Tax	Distribution	0	17,354.87	С
1100.2019 2	019 Real Estate Taxes		Source Code Total: 81,8	17.6
02/03 Tax	Distribution	0	245.14	С
02/03 Tax	Distribution	0	64.34	С
02/03 Tax	Distribution	0	1,151.42	С
02/03 Tax	Distribution	0	3,831.44	С
02/03 Tax	Distribution	0	529.37	С
02/04 Tax	Distribution	0	496.50	С
02/04 Tax	Distribution	0	138.17	С
02/04 Tax	Distribution	0	50.57	С
02/05 Tax	Distribution	0	2,305.95	С
02/05 Tax	Distribution	0	15.16	С
02/05 Tax	Distribution	0	346.64	С
02/05 Tax	Distribution	0	6,971.85	С
02/05 Tax	Distribution	0	1,730.75	С
02/05 Tax	Distribution	0	103.12	С
02/06 Tax	Distribution	0	52.58	С
02/06 Tax	Distribution	0	647.39	с
02/06 Tax	Distribution	0	217.33	С
02/07 Tax	Distribution	0	292.26	С
02/07 Tax	Distribution	0	134.25	С
02/07 Tax	Distribution	0	667.44	С
	Distribution	0	153.42	С
02/10 Tax	Distribution	0	15.41	С
02/10 Tax	Distribution	0	249.58	С
02/10 Tax	Distribution	0	181.59	С
02/10 Tax	Distribution	0	399.77	С
	Distribution	0	265.17	C
	Distribution	0	482.94	С
	Distribution	0	753.21	C
	Distribution	0	179.71	C
	Distribution	0	244,12	C
	Distribution	0	42.31	C



Monthly Statement

C	386.05	0	02/11 Tax Distribution
C	1,085.86	0	02/11 Tax Distribution
C	1,029.64	0	02/12 Tax Distribution
C	428.47	0	02/12 Tax Distribution
C	1,460.71	0	02/12 Tax Distribution
C	968.39	0	02/12 Tax Distribution
(311.92	0	02/13 Tax Distribution
(791.88	0	02/13 Tax Distribution
(901.01	0	02/13 Tax Distribution
((129.47)	0	02/13 Tax Distribution
(681.65	0	02/14 Tax Distribution
(938.85	0	02/14 Tax Distribution
(173.16	0	02/14 Tax Distribution
(2,754.33	0	02/14 Tax Distribution
(3,142.96	0	02/14 Tax Distribution
(583.85	0	02/18 Tax Distribution
(292.53	0	02/18 Tax Distribution
(297.60	0	02/18 Tax Distribution
(278.56	0	02/18 Tax Distribution
(203.67	0	02/18 Tax Distribution
(141.94	0	02/19 Tax Distribution
(1,442.71	0	02/19 Tax Distribution
(2,827.82	0	02/19 Tax Distribution
(167.10	0	02/19 Tax Distribution
(1,211.88	0	02/20 Tax Distribution
(101.59	0	02/20 Tax Distribution
(91.41	0	02/20 Tax Distribution
(359.09	0	02/20 Tax Distribution
(1,184.20	0	02/21 Tax Distribution
(1,542.62	0	02/21 Tax Distribution
(373.75	0	02/21 Tax Distribution
(54.66	0	02/21 Tax Distribution
(2,518.52	0	02/21 Tax Distribution
(450.47	0	02/21 Tax Distribution
(1,276.44	0	02/24 Tax Distribution
(758.25	0	02/24 Tax Distribution
(479.76	0	02/24 Tax Distribution
C	1,489.23	0	02/24 Tax Distribution
C	328.66	0	02/24 Tax Distribution
(3,093.32	0	02/25 Tax Distribution
C	4,648.07	0	02/25 Tax Distribution
C	640.18	0	02/25 Tax Distribution
C	282.79	0	02/25 Tax Distribution



Monthly Statement

02/25 Tax Distribution	0	855.67	С
02/26 Tax Distribution	0	313.87	С
02/26 Tax Distribution	0	1,073.37	С
02/26 Tax Distribution	0	79.55	С
02/26 Tax Distribution	0	108.90	С
02/27 Tax Distribution	0	237.85	С
02/27 Tax Distribution	0	586.44	С
02/27 Tax Distribution	0	646.45	С
02/27 Tax Distribution	0	569.65	С
02/27 Tax Distribution	0	4,306.69	С
02/27 Tax Distribution	0	282.15	С
02/28 Tax Distribution	0	475.67	С
02/28 Tax Distribution	0	362.71	С
02/28 Tax Distribution	0	2,678.17	С
02/28 Tax Distribution	0	101.33	С
02/28 Tax Distribution	0	3,713.30	С
02/28 Tax Distribution	0	202.04	С
02/28 Tax Distribution	0	218.85	С
2100.2009 2009 Personal Property Taxes		Source Code Total	: 4.60
02/03 Tax Distribution	0	4.60	С
2100.2014 2014 Personal Property Taxes		Source Code Total	: 3.53
02/11 Tax Distribution	0	3.53	С
2100.2016 2016 Personal Property Taxes		Source Code Total:	19.47
02/05 Tax Distribution	0	11.48	С
02/21 Tax Distribution	0	7.99	С
2100.2018 2018 Personal Property Taxes		Source Code Total: 2	74.01
02/07 Tax Distribution	0	95.42	С
02/12 Tax Distribution	0	59.81	С
02/14 Tax Distribution	0	11.05	С
02/18 Tax Distribution	0	85.15	С
02/19 Tax Distribution	0	11.27	С
02/21 Tax Distribution	0	11.31	С
2100.2019 2019 Personal Property Taxes		Source Code Total: 2,1	
02/03 Tax Distribution	0	23.82	С
02/04 Tax Distribution	0	19.30	С
02/05 Tax Distribution	0	159.36	С
02/06 Tax Distribution	0	16.35	c
02/07 Tax Distribution	0	124.78	C
02/10 Tax Distribution	0	23.09	C
02/11 Tax Distribution	0	8.19	c
02/12 Tax Distribution	0	22.88	c
02/12 Tax Distribution	0	74.51	c
			~



Monthly Statement

02/14	Tax Distribution	0	11.04	С
	Tax Distribution	0	55.26	С
	Tax Distribution	0	86.07	c
	Tax Distribution	0	26.47	c
	Tax Distribution	0	68.23	C
02/19	Tax Distribution	0	161.01	C
	Tax Distribution	0	7.80	С
	Tax Distribution	0	72.21	С
02/21	Tax Distribution	0	11.30	С
02/21	Tax Distribution	0	225.76	C
	Tax Distribution	0	181.65	С
	Tax Distribution	0	119.92	C
	Tax Distribution	0	74.85	C
	Tax Distribution	0	17.46	C
	Tax Distribution	0	50.63	C
	Tax Distribution	0	57.12	C
	Tax Distribution	0	109.36	С
	Tax Distribution	0	171.24	С
	Tax Distribution	0	46.61	C
	Tax Distribution	0	39.21	C
	Tax Distribution	0	71.89	c
	Tax Distribution	0	46.13	С
	DAT Distributions		Source Code Total: 10,4	
02/03	Fire Dist Assistance Tax 0.146399	0	532.03	С
The star day is a local second	Fire Dist Assistance Tax 0.146399	0	113.22	С
	Fire Dist Assistance Tax 0.146399	0	403.00	C
	Fire Dist Assistance Tax 0.146399	0	127.20	С
	Fire Dist Assistance Tax 0.146399	0	394.17	C
	Fire Dist Assistance Tax 0.146399	0	975.47	C
	Fire Dist Assistance Tax 0.146399	0	408.23	C
	Fire Dist Assistance Tax 0.146399	0	547.42	C
	Fire Dist Assistance Tax 0.146399	0	156.44	c
	Fire Dist Assistance Tax 0.146399	0	358.23	c
	Fire Dist Assistance Tax 0.146399	0	295.55	C
	Fire Dist Assistance Tax 0.146399	0	1,829.85	C
	Fire Dist Assistance Tax 0.146399	0	221.09	C
	Fire Dist Assistance Tax 0.146399	0	537.46	c
	Fire Dist Assistance Tax 0.146399	0	648.11	c
	Fire Dist Assistance Tax 0.146399	0	887.52	С
	······································			
	Fire Dist Assistance Tax 0.146399	0	250 32	C
02/26	Fire Dist Assistance Tax 0.146399 Fire Dist Assistance Tax 0.146399	0	250.32 711.71	с с



Monthly Statement

91702.0 Transfer out			Source Code Total: (127,613.16)				
02/20 Central AZ Fire & Medical Auth email	transfer req	0			(127,61	3.16)	D
	6065540000 Chino	Valley Fire	e Dist GF	Ending E	Balance:	261,21	.1.14
	Warrant De	tail					
Payee Name	Warrant	Am	ount	Issue Dt	Status Dt	Voucl	ner
6065540000 Chino Valley Fire Dist GF			AL AL ARTICLE		Account To	otal: 29,9	77.23
Fund: 0655					Fund To	otal: 29,9	77.23
Status: OUTS					Status To	otal: 29,9	77.23
1 1	07065500	15	29,977.23	02/24/20	03/03/20)	
	Count		Amount				
Total OUTS:	1	1 29,977.23					

Bank Reconciliation Summary

BANK CONTROL ID: GEN - GENERAL FUND	DESC: GENERAL FUND	ACCOUNT NO: 00000000000000
Beginning Balance:	02/01/20	\$273,414.63
Deposits and Credits:		\$115,409.67
Checks and Charges:		(\$127,613.16)
Adjustments:		\$0.00
Ending Balance Per Reconciliation:		\$261,211.14
Ending Balance Per Bank Statement:	02/29/20	\$261,211.14
* Outstanding Deposits and Credits:	02/29/20	\$0.00
* Outstanding Checks and Charges:	02/29/20	(\$29,977.23)
Ending Book Balance:	02/29/20	\$231,233.91

BR Checks and Charges Cleared

GEN	General Fund		General Fund			0000000000000000
Date	Document	Description		Module	Company	Amount
02/29/20	Cash w/County	Transfer to CAFMA		GL	CHINOV	\$127,613.16
			TOTAL CHECKS AND CHARGES CLEARED:			\$127,613.16

BR Checks and Charges Outstanding

GEN	General Fund	General Fund			000000000000000	
Date	Document	Description	Module	Company	Amount	
02/24/20	706550015	Haley Consruction Company	AP	CHINOV	\$29,977.23	
			TOTAL CHECKS AND CH	TOTAL CHECKS AND CHARGES OUTSTANDING:		

BR Deposits and Credits Cleared

GEN	General Fund	General Fund			0000000000000000
Date	Document	Description	Module	Company	Amount
02/29/20	Cash With Yav Cty	Tax and Interest Revenue Feb 2	GL	CHINOV	\$115,409.67
			TOTAL DEPOSITS AN	ND CREDITS CLEARED:	\$115,409.67

BR Deposits and Credits Outstanding

For the Bank Statement ending:

Date	Document	Description	Module	Company	Amount

TOTAL DEPOSITS AND CREDITS OUTSTANDING:

Bank Reconciliation Register

Document Number	Date	BR Status	Void?	Description	Date Cleared	Amount		
MODULE: CHECKS FROM ACCOUNTS PAYABLE								
BANK CONTROL ID: GEN	- GENERAL FUND							
706550015	02/24/20	Retrieved	No	Haley Consruction Company		\$29,977.23		
					SUB TOTAL FOR BANK:	\$29,977.23		
					TOTAL FOR MODULE:	\$29,977.23		
MODULE: JOURNAL ENT	RIES FROM GENI	ERAL LEDGER	1					
BANK CONTROL ID: GEN	- GENERAL FUND							
Cash w/County	02/29/20	Marked	No	Transfer to CAFMA	03/12/20	\$127,613.16		
Cash With Yav Cty	02/29/20	Marked	No	Tax and Interest Revenue Feb 2	03/12/20	\$115,409.67		
					SUB TOTAL FOR BANK:	\$243,022.83		
					TOTAL FOR MODULE:	\$243,022.83		

BR Adjustments Report

For the Bank Statement ending:

Date	Document	Description	GL Account	Offset Amt	Adj. Amt
DOCUMEN	T:				

ADJUSTMENT DOCUMENT " TOTAL:

TOTAL FOR ALL ADJUSTMENTS:

Chino Valley Fire District Income Statement (Original Budget to Actual Comparison) For the period of 2/1/2020 Through 2/29/2020

Fund: (10) General Fund

			Current Perio	d	Year		Year To Da	To Date	
	Account	Actual	Budget	Variance	%	Actual	Budget	Variance	%
Revenues									
Real Estate Tax	1040000000	\$102,496.76	\$0.00	\$102,496.76	0.0%	\$2,671,399.11	\$4,190,442.00	\$(1,519,042.89)	(36.3)%
Personal Property Tax	10410000000	2,494.04	0.00	2,494.04	0.0	73,668.42	0.00	73,668.42	0.0
Fire District Assistance Tax	10420000000	10,418.87	0.00	10,418.87	0.0	275,816.88	366,547.00	(90,730.12)	(24.8)
Interest Income-General Fund	10490000000	0.00	0.00	0.00	0.0	6,263.52	0.00	6,263.52	0.0
Rebates/Refunds	10500000000	0.00	0.00	0.00	0.0	0.00	2,000.00	(2,000.00)	(100.0)
Misc. Revenues	10510000000	0.00	0.00	0.00	0.0	149.65	0.00	149.65	0.0
Net Revenues		\$115,409.67	\$0.00	\$115,409.67	0.0 %	\$3,027,297.58	\$4,558,989.00	\$(1,531,691.42)	(33.6)%
Program Expenses									
Fire Authority Funding	10670010000	\$127,613.16	\$0.00	\$(127,613.16)	0.0%	\$2,959,322.43	\$4,547,989.00	\$1,588,666.57	34.9%
Total Program Expenses		\$127,613.16	\$0.00	\$(127,613.16)	0.0 %	\$2,959,322.43	\$4,547,989.00	\$1,588,666.57	34.9 %
Fund Raising Expenses									
Audit & Accounting	10640010000	\$0.00	\$0.00	\$0.00	0.0%	\$6,985.00	\$5,000.00	\$(1,985.00)	(39.7)%
Legal Services - Routine	10641010000	0.00	0.00	0.00	0.0	1,002.50	5,000.00	3,997.50	80.0
Legal Services-Non Routine	10641010600	0.00	0.00	0.00	0.0	0.00	1,000.00	1,000.00	100.0
Fire Board Expenses	10644110000	0.00	0.00	0.00	0.0	125.53	0.00	(125.53)	0.0
Total Fund Raising Expenses		\$0.00	\$0.00	\$0.00	0.0 %	\$8,113.03	\$11,000.00	\$2,886.97	26.2 %
Total Expenses		\$127,613.16	_	\$(127,613.16)	_	\$2,967,435.46	\$4,558,989.00	\$1,591,553.54	34.9%
Income (Loss) from Operations		\$(12,203.49)	\$0.00	\$(12,203.49)	0.0%	\$59,862.12	\$0.00	\$59,862.12	0.0%
Other Income (Expense)									
Capital Outlay-Building OPS	10772030000	\$(29,977.23)	\$0.00	\$(29,977.23)	0.0%	\$(29,977.23)	\$0.00	\$(29,977.23)	0.0%
Total Other Income (Expense)		\$(29,977.23)	\$0.00	\$(29,977.23)	0.0 %	\$(29,977.23)	\$0.00	\$(29,977.23)	0.0 %
Net Income (Loss)		\$(42,180.72)	\$0.00	\$(42,180.72)	0.0%	\$29,884.89	\$0.00	\$29,884.89	0.0%

Balance Sheet

As of 2/29/2020

Fund: (10) General Fund

Assets

Current Assets		
Cash with Yavapai County	\$231,233.91	
Taxes Receivable	124,421.50	
Total Current Assets		\$355,655.41
Total Assets	_	\$355,655.41
L	iabilities and Net Assets	
Current Liabilities		
Accounts Payable	\$305.00	
CAFMA Accounts Payable	92,434.52	
Total Current Liabilities		\$92,739.52
Total Liabilities	—	\$92,739.52
Net Assets		
Fund Balance	\$(3,430,633.98)	
Current Year Net Assets	29,884.89	
Total Net Assets		(3,400,749.09)
Total Liabilities and Net Assets		\$(3,308,009.57)

3/12/20 3:45:19 PM

Chino Valley Fire District

GL Account Ledger - Detail By Period

2/1/2020 through 2/29/2020

Batch	Journal	Entry #	Date	Job	Document	Description	Debits	Credits	Balance
10.1100.0	.0.000		CASH WIT	ГН ҮАVАРАІ СС	DUNTY				\$273,414.63
2097	CD	143478	02/24/20		706550015	Haley Consruction Company - Cash Disbursement HACOCO	-	29,977.23	243,437.40
2098	GJ	143481	02/29/20		Cash w/County	Transfer to CAFMA	-	127,613.16	115,824.24
2099	GJ	143482	02/29/20		Cash With Yav Cty	Tax and Interest Revenue Feb 2020	115,409.67	-	231,233.91
						CASH WITH YAVAPAI COUNTY TOTALS:	\$115,409.67	\$157,590.39	\$231,233.91
						TOTAL OF LEDGER:	\$115,409.67	\$157,590.39	\$231,233.91

Chino	Valley	Fire	District
-------	--------	------	----------

3/12/20 3:45:25 PM

GL Trial Balance Worksheet

For The Period of 2/1/2020 through 2/29/2020

			-	Balanc	es		
Account	Description	_	Beginning	Debits	Credits	Ending	Adjustments
10.1100.0.0.000	Cash with Yavapai County		\$273,414.63	\$115,409.67	\$157,590.39	\$231,233.91	
		TOTALS:	\$273,414.63	\$115,409.67	\$157,590.39	\$231,233.91	

CHINO VALLEY FIRE DISTRICT BOND DEBT SERVICE ACCOUNT: 6-65640-7000 BANK RECONCILIATION FEBRUARY 2020

		Bank Statement Balance	ce:	
\$	344,321.79	Balance Per Bank:	\$	354,928.70
\$	10,606.91	Outstanding Audit adj	\$	-
\$	-			
\$	-			
\$	-			
\$	-			
\$	354,928.70	Ending Balance:	\$	354,928.70
\$				
¢				
\$	10 356 09			
\$ \$ \$	- 10,356.09 250.82			
\$ \$ \$	- 10,356.09 250.82 -			
	\$ \$ \$ \$ \$ \$	\$ 10,606.91 \$ - \$ - \$ - \$ - \$ - \$ - \$ - \$ - \$ - \$ - \$ -	\$ 344,321.79 Balance Per Bank: \$ 10,606.91 Outstanding Audit adj \$ - \$ - \$ - \$ - \$ - \$ - \$ - \$ - \$ - \$ - \$ - \$ - \$ - \$ - \$ - \$ - \$ - \$ -	\$ 344,321.79 Balance Per Bank: \$ \$ 10,606.91 Outstanding Audit adj \$ \$ - - - - \$ - - - - \$ - - - - \$ - - - - \$ - - - - \$ - - - - \$ - - - - \$ - - - - \$ - - - - \$ - - - - \$ - - - - \$ 354,928.70 Ending Balance: \$

Scott Freitag

Reconciliation Approved By:

Reconciliation Reviewed By:

Scott Freitag, Fire Chief

Dave Tharp

David Tharp, Assistant Chief of Administration

Reconciliation Prepared By:

Karen Butler, Finance Specialist III

Karen Butler

Digitally signed by Scott Freitag Date: 2020.03.17 09:38:54 -07'00'

Digitally signed by Dave Tharp Date: 2020.03.16 14:41:10 -07'00'

Digitally signed by Karen Butler Date: 2020.03.12 13:48:13 -07'00'

CHINO VALLEY FIRE BOND DEBT SERVICE February 2020

Real Estate Taxes	\$ 10,356.09
UPP Taxes	\$ 250.82
Interest	\$ -
ADOT & Fish and Game	\$ -
TOTAL	\$ 10,606.91

1



Monthly Statement

Date Range: 2/1/2020 to 2/29/2020

Chino Valley Fire Dist BDS Fund: 6065640700



Monthly Statement

			YTD	Period	Account
				ino Valley Fire Dist BDS	6065640700
		1	129,476.11	344,321.79	Begin Balance:
		5	281,596.35	10,606.91	Income:
		D	.00	.00	LOC Advance:
.00	LOC:)	(56,143.76)	.00	Expense:
.00	Outstanding:	0 Warrants	.00	.00	LOC Payments:
354,928.70	End:	0	354,928.70	354,928.70	Cash Balance:
		mmary	Statement Sun	Monthly 9	
Amount	MTDAmount YTD			scription	Source Code
129,476.11	344,321.79	Balance:	Beginning E	Fire Dist BDS	6065640700 Chino Va
.36	.00		A CONTRACTOR OF ANY	8 Real Estate Taxes	11100.2008
(19.20)	.00			6 Real Estate Taxes	11100.2016
(17.60)	.00			.7 Real Estate Taxes	11100.2017
8,867.04	2,218.09			.8 Real Estate Taxes	11100.2018
257,518.45	8,138.00			.9 Real Estate Taxes	11100.2019
10.13	.00			7 Personal Property Taxes	12100.2007
7.79	.58			9 Personal Property Taxes	12100.2009
8.94	.00			0 Personal Property Taxes	12100.2010
3.68	.00			1 Personal Property Taxes	12100.2011
6.73	.47			4 Personal Property Taxes	12100.2014
13.77	.00			5 Personal Property Taxes	12100.2015
31.75	2.29			.6 Personal Property Taxes	12100.2016
43.36	.00			7 Personal Property Taxes	12100.2017
295.42	29.40			.8 Personal Property Taxes	12100.2018
6,940.66	218.08	-		9 Personal Property Taxes	12100.2019
.54	.00			OT & Fish and Game in-lieu	37130.0
3,470.83	.00			erest on Investments ICM	38108.0
4,413.70	.00	-	as	erest on Investments St Tre	38109.0
(7.51)	.00		ons	erest Pd on Tax Roll Correct	90002.0
(420.00)	.00			ing Agent Fees	92185.0
(55,716.25)	.00			d Interest Payment	92190.0
354,928.70	354,928.70	Balance:	Ending B		

Date	Notes	Doc #	Amount	C/D
606564070	0 Chino Valley Fire Dist BDS		Beginning Balance: 344,3	21.79
11100.201	8 2018 Real Estate Taxes		Source Code Total: 2,2	18.09
02/03	Tax Distribution	0	4.12	С
02/03	Tax Distribution	0	56.16	С
02/04	Tax Distribution	0	5.17	С





Monthly Statement

С	13.08	0	Tax Distribution	
С	28.32	0	Tax Distribution	02/06
С	14.72	0	Tax Distribution	02/06
С	119.74	0	Tax Distribution	02/07
С	48.33	0	Tax Distribution	02/10
С	1.57	0	Tax Distribution	02/10
С	62.51	0	Tax Distribution	02/10
С	2.83	0	Tax Distribution	02/10
С	1,861.54	0	Tax Distribution	02/19
.38.0	Source Code Total: 8,1		9 2019 Real Estate Taxes	100.201
С	24.38	0	Tax Distribution	02/03
С	6.40	0	Tax Distribution	02/03
С	114.53	0	Tax Distribution	02/03
С	381.09	0	Tax Distribution	02/03
С	52.66	0	Tax Distribution	02/03
С	49.39	0	Tax Distribution	02/04
С	13.74	0	Tax Distribution	02/04
С	5.03	0	Tax Distribution	02/04
С	229.37	0	Tax Distribution	02/05
С	1.51	0	Tax Distribution	02/05
С	34.48	0	Tax Distribution	02/05
С	693.45	0	Tax Distribution	02/05
С	172.16	0	Tax Distribution	02/05
С	10.26	0	Tax Distribution	02/05
С	5.24	0	Tax Distribution	02/06
С	64.39	0	Tax Distribution	02/06
С	21.62	0	Tax Distribution	02/06
С	29.06	0	Tax Distribution	02/07
С	13.35	0	Tax Distribution	02/07
С	66.39	0	Tax Distribution	02/07
С	15.26	0	Tax Distribution	02/07
С	1.53	0	Tax Distribution	02/10
С	24.82	0	Tax Distribution	02/10
С	18.06	0	Tax Distribution	02/10
С	39.77	0	Tax Distribution	02/10
С	26.37	0	Tax Distribution	02/10
C	48.04	0	Tax Distribution	
C	74.92	0	Tax Distribution	
C	17.87	0	Tax Distribution	
c	24.28	0	Tax Distribution	
C	4.21	0	Tax Distribution	
c	38.40	0	Tax Distribution	
С	108.01	0	Tax Distribution	



Monthly Statement

1 (102.41	0	02/12 Tax Distribution
2 0	42.62	0	02/12 Tax Distribution
i0 C	145.30	0	02/12 Tax Distribution
3 C	96.33	0	02/12 Tax Distribution
3 0	31.03	0	02/13 Tax Distribution
7 0	78.77	0	02/13 Tax Distribution
2 0	89.52	0	02/13 Tax Distribution
3) ((12.88)	0	02/13 Tax Distribution
0 C	67.80	0	02/14 Tax Distribution
0 0	93.40	0	02/14 Tax Distribution
3 0	17.23	0	02/14 Tax Distribution
6 0	273.96	0	02/14 Tax Distribution
2 0	312.62	0	02/14 Tax Distribution
7 0	58.07	0	02/18 Tax Distribution
0 0	29.10	0	02/18 Tax Distribution
0 0	29.60	0	02/18 Tax Distribution
1 0	27.71	0	02/18 Tax Distribution
7 (20.27	0	02/18 Tax Distribution
2 0	14.12	0	02/19 Tax Distribution
0 0	143.50	0	02/19 Tax Distribution
6 C	281.26	0	02/19 Tax Distribution
2 0	16.62	0	02/19 Tax Distribution
4 C	120.54	0	02/20 Tax Distribution
1 0	10.11	0	02/20 Tax Distribution
9 0	9.09	0	02/20 Tax Distribution
2 0	35.72	0	02/20 Tax Distribution
8 0	117.78	0	02/21 Tax Distribution
3 C	153.43	0	02/21 Tax Distribution
8 C	37.18	0	02/21 Tax Distribution
	5.44	0	02/21 Tax Distribution
9 0	250.49	0	02/21 Tax Distribution
0 C	44.80	0	02/21 Tax Distribution
	126.96	0	02/24 Tax Distribution
	75.41	0	02/24 Tax Distribution
	47.73	0	02/24 Tax Distribution
	148.14	0	02/24 Tax Distribution
	32.68	0	02/24 Tax Distribution
	307.69	0	02/25 Tax Distribution
	462.34	0	02/25 Tax Distribution
	63.67	0	02/25 Tax Distribution
	28.13	0	02/25 Tax Distribution
	85.10	0	02/25 Tax Distribution
	31.22	0	02/26 Tax Distribution



Monthly Statement

С	106.76	0	02/26 Tax Distribution
С	7.92	0	02/26 Tax Distribution
С	10.83	0	02/26 Tax Distribution
С	23.66	0	02/27 Tax Distribution
С	58.34	0	02/27 Tax Distribution
С	64.30	0	02/27 Tax Distribution
С	56.66	0	02/27 Tax Distribution
С	428.36	0	02/27 Tax Distribution
С	28.07	0	02/27 Tax Distribution
С	47.31	0	02/28 Tax Distribution
С	36.07	0	02/28 Tax Distribution
С	266.39	0	02/28 Tax Distribution
С	10.08	0	02/28 Tax Distribution
С	369.33	0	02/28 Tax Distribution
С	20.10	0	02/28 Tax Distribution
С	21.77	0	02/28 Tax Distribution
ıl: .58	Source Code Tota		2100.2009 2009 Personal Property Taxes
С	.58	0	02/03 Tax Distribution
l: .47	Source Code Tota		2100.2014 2014 Personal Property Taxes
С	.47	0	02/11 Tax Distribution
2.29	Source Code Total:		2100.2016 2016 Personal Property Taxes
С	1.35	0	02/05 Tax Distribution
С	.94	0	02/21 Tax Distribution
29.40	Source Code Total: 2		2100.2018 2018 Personal Property Taxes
С	10.24	0	02/07 Tax Distribution
С	6.42	0	02/12 Tax Distribution
С	1.19	0	02/14 Tax Distribution
С	9.13	0	02/18 Tax Distribution
С	1.21	0	02/19 Tax Distribution
С	1.21	0	02/21 Tax Distribution
18.08	Source Code Total: 21		2100.2019 2019 Personal Property Taxes
С	2.37	0	02/03 Tax Distribution
С	1.92	0	02/04 Tax Distribution
С	15.85	0	02/05 Tax Distribution
С	1.63	0	02/06 Tax Distribution
С	12.41	0	02/07 Tax Distribution
С	2.30	0	02/10 Tax Distribution
С	.81	0	02/11 Tax Distribution
С	2.28	0	02/12 Tax Distribution
С	7.41	0	02/12 Tax Distribution
С	.89	0	02/12 Tax Distribution
С	1.10	0	02/14 Tax Distribution
C	5.50	0	02/14 Tax Distribution



Monthly Statement

		Count		Amount	
Payee	Name	Warran	t Amou	nt Issue Dt Status Vouc Dt	her
		Warrant D	etail		
		6065640700 Chino	Valley Fire Dis	st BDS Ending Balance: 354,9	28.7
02/28	Tax Distribution		0	4.59	С
02/28	Tax Distribution		0	7.15	С
02/27	Tax Distribution		0	3.90	С
02/27	Tax Distribution		0	4.63	С
	Tax Distribution		0	17.03	С
02/26	Tax Distribution		0	10.87	с
	Tax Distribution	muman ann an	0	5.68	C
	Tax Distribution		0	5.04	С
	Tax Distribution		0	1.74	C
	Tax Distribution		0	7.44	c
	Tax Distribution		0	11.93	С
	Tax Distribution		0	18.07	c
	Tax Distribution		0	22.45	c
	Tax Distribution		0	1.12	c
	Tax Distribution		0	7.18	C C
	Tax Distribution Tax Distribution		0	.78	C
	Tax Distribution		0	6.79	0
	Tax Distribution		0	2.63	C
	Tax Distribution		0	8.57	C

Bank Reconciliation Summary

BANK CONTROL ID: BDS - YAVAPAI COUNTY TREASURER	DESC: BOND DEBT SERVICE	ACCOUNT NO: 6-65640-7000
Beginning Balance:	02/01/20	\$344,321.79
Deposits and Credits:		\$10,606.91
Checks and Charges:		\$0.00
Adjustments:		\$0.00
Ending Balance Per Reconciliation:		\$354,928.70
Ending Balance Per Bank Statement:	02/29/20	\$354,928.70
* Outstanding Deposits and Credits:	02/29/20	\$0.00
* Outstanding Checks and Charges:	02/29/20	\$0.00
Ending Book Balance:	02/29/20	\$354,928.70

BR Checks and Charges Cleared

For the Bank Statement ending:

-					
Date	Document	Description	Module	Company	Amount

TOTAL CHECKS AND CHARGES CLEARED:

BR Checks and Charges Outstanding

For the Bank Statement ending:

Date	Document	Description	Module	Company	Amount

TOTAL CHECKS AND CHARGES OUTSTANDING:

BR Deposits and Credits Cleared

BDS	Yavapai County Treasurer Bond Debt Service				6-65640-7000
Date	Document	Description	Module	Company	Amount
02/29/20	BDS Cash	Tax and Interest Revenue Feb 2	GL	CHINOV	\$10,606.91
			TOTAL DEPOSITS	AND CREDITS CLEARED:	\$10,606.91

BR Deposits and Credits Outstanding

For the Bank Statement ending:

Date	Document	Description	Module	Company	Amount

TOTAL DEPOSITS AND CREDITS OUTSTANDING:

Bank Reconciliation Register

Document Number	Date	BR Status	Void?	Description	Date Cleared	Amount	
MODULE: JOURNAL ENTRIES FROM GENERAL LEDGER							
BANK CONTROL ID: BDS -	YAVAPAI COUNTY	TREASURER					
BDS Cash	02/29/20	Marked	No	Tax and Interest Revenue Feb 2	03/12/20	\$10,606.91	
					SUB TOTAL FOR BANK:	\$10,606.91	
					TOTAL FOR MODULE:	\$10.606.91	
						\$10,606.91	

BR Adjustments Report

For the Bank Statement ending:

Date	Document	Description	GL Account	Offset Amt	Adj. Amt
DOCUMEN	T:				

ADJUSTMENT DOCUMENT " TOTAL:

TOTAL FOR ALL ADJUSTMENTS:

Chino Valley Fire District Income Statement (Original Budget to Actual Comparison) For the period of 2/1/2020 Through 2/29/2020

Fund: (40) Bond Service Fund

			Current Period				Year To Dat	e	
	Account	Actual	Budget	Variance	%	Actual	Budget	Variance	%
Revenues									
Bond Fund Revenue	40402000000	\$0.00	\$0.00	\$0.00	0.0%	\$312.95	\$0.00	\$312.95	0.0%
Real Estate Tax	40420000002	10,356.09	0.00	10,356.09	0.0	266,349.05	0.00	266,349.05	0.0
Personal Tax Revenue	40420500000	250.82	0.00	250.82	0.0	7,362.23	0.00	7,362.23	0.0
Net Revenues		\$10,606.91	\$0.00	\$10,606.91	0.0 %	\$274,024.23	\$0.00	\$274,024.23	0.0 %
Fund Raising Expenses									
BDS - Bank Agent Fees	40640500000	\$0.00	\$0.00	\$0.00	0.0%	\$420.00	\$0.00	\$(420.00)	0.0%
Total Fund Raising Expenses		\$0.00	\$0.00	\$0.00	0.0 %	\$420.00	\$0.00	\$(420.00)	0.0 %
Total Expenses					_	\$420.00	_	\$(420.00)	
Income (Loss) from Operations		\$10,606.91	\$0.00	\$10,606.91	0.0%	\$273,604.23	\$0.00	\$273,604.23	0.0%
Other Income (Expense)									
Bond Debt Service Interest Revenue	4043000000	\$0.00	\$0.00	\$0.00	0.0%	\$7,877.02	\$0.00	\$7,877.02	0.0%
ADOT & Fish and Game In-Lieu	40435000002	0.00	0.00	0.00	0.0	0.54	0.00	0.54	0.0
Bond Debt Service Interest Expense	40610000000	0.00	0.00	0.00	0.0	(55,716.25)	0.00	(55,716.25)	0.0
Capital Outlay-Building - OPS	40772030000	(90,842.04)	0.00	(90,842.04)	0.0	(435,105.84)	0.00	(435,105.84)	0.0
Capital OutLay-Vehicles/OPS	40773030000	0.00	0.00	0.00	0.0	(247.51)	0.00	(247.51)	0.0
Total Other Income (Expense)		\$(90,842.04)	\$0.00	\$(90,842.04)	0.0 %	\$(483,192.04)	\$0.00	\$(483,192.04)	0.0 %
Net Income (Loss)		\$(80,235.13)	\$0.00	\$(80,235.13)	0.0%	\$(209,587.81)	\$0.00	\$(209,587.81)	0.0%

Balance Sheet As of 2/29/2020

Fund: (40) Bond Service Fund Account: (1105) Not Defined

Assets

\$354,928.70

\$354,928.70

Total Assets

Total Current Assets

Current Assets Bond Debt Service

Total Liabilities and Net Assets

\$354,928.70 \$0.00 3/12/20 1:29:27 PM

Chino Valley Fire District

GL Account Ledger - Detail By Period

2/1/2020 through 2/29/2020

Batch	Journal	Entry #	Date	Job	Document	Description	Debits	Credits	Balance
40.1105.0	.0.000		BOND DE	BT SERVICE					\$344,321.79
2100	GJ	143486	02/29/20		BDS Cash	Tax and Interest Revenue Feb 2020	10,606.91	-	354,928.70
						BOND DEBT SERVICE TOTALS:	\$10,606.91	\$0.00	\$354,928.70
						TOTAL OF LEDGER:	\$10,606.91	\$0.00	\$354,928.70

Chino	Valley	Fire	District
-------	--------	------	----------

GL Trial Balance Worksheet

For The Period of 2/1/2020 through 2/29/2020

Account	Description		Balances				
			Beginning	Debits	Credits	Ending	Adjustments
40.1105.0.0.000	Bond Debt Service		\$344,321.79	\$10,606.91	\$0.00	\$354,928.70	
		TOTALS:	\$344,321.79	\$10,606.91	\$0.00	\$354,928.70	

CHINO VALLEY FIRE DISTRICT BOND 2007 ACCOUNT: 6-65640-0000 BANK RECONCILIATION FEBRUARY 2020

Reconciliation:			Bank Statement Balance	<u>ک</u> و.
Beginning Balance (CVFD):	\$	90,842.04	Balance Per Bank:	\$ 90,842.04
Deposits:	\$	-	Outstanding checks	\$ (90,842.04)
Disbursements:	\$	(171.23)		
Interest Income:				
Outstanding Checks:	\$	(90,842.04)		
Void Check	\$	171.23		
Ending Balance:	\$	0.00	Ending Balance:	\$-
Difference Between Balances:	\$	0.00		
Deposits Per Bank Statement:				
Deposits:				
Real Estate Taxes:	\$	-		
Personal Property Taxes:	\$	-		
Bond Proceeds:	\$	-		
ADOT & Fish & Game In Lieu	\$	-		
Ending Balance:	\$	-		
Reconciliation Approved By:	Scott	Freitag	Digitally signed b Date: 2020.03.17	y Scott Freitag 7 09:39:52 -07'00'
	Scott Freitag, Fire			
Reconciliation Reviewed By:	Dave	Tharp	Digitally signed b Date: 2020.03.16	• •
· · · · · · · · · · · · · · · · · · ·	David Tharp, Assis	stant Chief of Administra	ation	
Reconciliation Prepared By:	Karer	Butler	Digitally signed by Date: 2020.03.12	
	Karen Butler, Financ	e Specialist III	6	



Yavapai County Treasurer

Monthly Statement

Date Range: 2/1/2020 to 2/29/2020

Chino Valley Fire Dist Bond Fund Fund: 6065640000 Yavapai County Treasurer

Monthly Statement

Date Range: 2/1/2020 to 2/29/2020

Account	Period	YTD						
6065640000	Chino Valley Fire Dist Bo	ond Fund		त्वत्र विश्व अद्भः स				
Begin Balance:	91,013.27	499	,514.28					
Income:	.00		312.95					
LOC Advance:	.00		.00					
Expense:	(171.23)	(408,	985.19)			LOC:		.00
LOC Payments:	.00		.00	Warrant	s Outstar	nding:	(90,842.04)
Cash Balance:	90,842.04	90	,842.04			End:		.00
	Monthl	y Stateme	nt Sun	nmary				
Source Code					MTDAm	ount Y	TDAmoun	it
6065640000 Chino Va	lley Fire Dist Bond Fund	Beg	inning B	alance:	91	,013.27		499,514.28
And a second	Miscellaneous		10000000		Call Stat Parate	.00		312.95
91032.0	Warrants Redeemed				(171.23)	(4	08,985.19)
			Ending B	alance:		842.04		90,842.04
	Mont	hly Statem	ent De	etail				
Date Notes			Doc #				Amo	unt C/D
6065640000 Chino Va	lley Fire Dist Bond Fund			121 253	B	eginning	Balance:	91,013.27
91032.0 Warrants Red	leemed					Source	Code Tota	l: (171.23)
02/26 Paid Warra	nts			0			(171	.23) D
	6065	640000 Chino \	/alley Fire	e Dist Bon	d Fund	Ending	Balance:	90,842.04
			Datat	1.02.200				
		Warrant	Detai	I				
Payee Name			rant	Amour	nt	Issue Dt		Voucher
Payee Name 6065640000 Chino Valley I	Fire Dist Bond Fund				ìt		Dt	
	Fire Dist Bond Fund				ıt		Dt Account Tota	al: 91,184.50
6065640000 Chino Valley I	Fire Dist Bond Fund				ıt		Dt Account Tota Fund Tota	al: 91,184.50 al: 91,184.50
6065640000 Chino Valley I Fund: 0656	Fire Dist Bond Fund	War	rant	Amour		н. ,	Dt Account Tota Fund Tota Status Tota	al: 91,184.50
6065640000 Chino Valley I Fund: 0656 Status: OUTS /	Fire Dist Bond Fund	War		Amour	nt 0,842.04		Dt Account Tota Fund Tota Status Tota 03/03/20	al: 91,184.50 al: 91,184.50 al: 90,842.04
6065640000 Chino Valley I Fund: 0656 Status: OUTS	Fire Dist Bond Fund	War 0706	rant 560018	Amour	0,842.04	02/24/20	Dt Account Tota Fund Tota Status Tota 03/03/20 Status T	al: 91,184.50 al: 91,184.50
6065640000 Chino Valley I Fund: 0656 Status: OUTS / Status: PAID /	Fire Dist Bond Fund	War 0706	rant	Amour		н. ,	Dt Account Tota Fund Tota Status Tota 03/03/20 Status T 02/26/20	al: 91,184.50 al: 91,184.50 al: 90,842.04 Fotal: 171.23
6065640000 Chino Valley I Fund: 0656 Status: OUTS / Status: PAID / Status: STOP	Fire Dist Bond Fund	War 0706 0706	rant 560018 560017	Amour	0,842.04 171.23	02/24/20 02/10/20	Dt Account Tota Fund Tota Status Tota 03/03/20 Status T 02/26/20 Status T	al: 91,184.50 al: 91,184.50 al: 90,842.04
6065640000 Chino Valley I Fund: 0656 Status: OUTS / Status: PAID /	Fire Dist Bond Fund	War 0706 0706 0706	rant 560018 560017 560015	Amour	0,842.04 171.23 171.23	02/24/20	Dt Account Tota Fund Tota Status Tota 03/03/20 Status T 02/26/20	al: 91,184.50 al: 91,184.50 al: 90,842.04 Fotal: 171.23
6065640000 Chino Valley I Fund: 0656 Status: OUTS / Status: PAID / Status: STOP STOP PAYMENT	Fire Dist Bond Fund	War 0706 0706 0706 Count	rant 560018 560017 560015	Amour 9	0,842.04 171.23 171.23 Amount	02/24/20 02/10/20	Dt Account Tota Fund Tota Status Tota 03/03/20 Status T 02/26/20 Status T	al: 91,184.50 al: 91,184.50 al: 90,842.04 Fotal: 171.23
6065640000 Chino Valley I Fund: 0656 Status: OUTS / Status: PAID / Status: STOP	Fire Dist Bond Fund	War 0706 0706 0706	560018 560017 560015	Amour 9	0,842.04 171.23 171.23	02/24/20 02/10/20 01/13/20	Dt Account Tota Fund Tota Status Tota 03/03/20 Status T 02/26/20 Status T	al: 91,184.50 al: 91,184.50 al: 90,842.04 Fotal: 171.23



Bank Reconciliation Summary

For the Bank Statement ending: 2/29/2020

BANK CONTROL ID: BF - YAVAPAI COUNTY TREASURER		DESC: BOND FUND WARRANT 2007	ACCOUNT NO: 6-65640-0000
Beginning Balance:	02/01/20		\$91,013.27
Deposits and Credits:			\$0.00
Checks and Charges:			(\$171.23)
Adjustments:			\$0.00
Ending Balance Per Reconciliation:			\$90,842.04
Ending Balance Per Bank Statement:	02/29/20		\$90,842.04
* Outstanding Deposits and Credits:	02/29/20		\$0.00
* Outstanding Checks and Charges:	02/29/20		\$0.00
Ending Book Balance:	02/29/20		\$90,842.04

BR Checks and Charges Cleared

For the Bank Statement ending: 2/29/20

BF	Yavapai County Treasurer		Bond Fund Warrant 2007		6-65640-0000	
Date	Document	Description	Module	Company	Amount	
01/13/20	706560015	Chase Card Services	AP	CHINOV	\$171.23	
02/10/20	706560015	Chase Card Services	AP	CHINOV	(\$171.23)	
02/10/20	706560017	Chase Card Services	AP	CHINOV	\$171.23	
			TOTAL CHECKS AN	D CHARGES CLEARED:	\$171.23	

BR Checks and Charges Outstanding

For the Bank Statement ending:

 Date
 Document
 Description
 Module
 Company
 Amount

TOTAL CHECKS AND CHARGES OUTSTANDING:

BR Deposits and Credits Cleared

For the Bank Statement ending:

Date	Document	Description	Module	Company	Amount

TOTAL DEPOSITS AND CREDITS CLEARED:

BR Deposits and Credits Outstanding

For the Bank Statement ending:

Date	Document	Description	Module	Company	Amount

TOTAL DEPOSITS AND CREDITS OUTSTANDING:

Bank Reconciliation Register

Document Number	Date	BR Status	Void?	Description	Date Cleared	Amount			
MODULE: CHECKS FROM	MODULE: CHECKS FROM ACCOUNTS PAYABLE								
BANK CONTROL ID: BF -	YAVAPAI COUNTY	TREASURER							
706560015	01/13/20	Marked	No	Chase Card Services	03/12/20	\$171.23			
					SUB TOTAL FOR BANK:	\$171.23			
					TOTAL FOR MODULE:	\$171.23			

BR Adjustments Report

For the Bank Statement ending:

Date	Document	Description	GL Account	Offset Amt	Adj. Amt
DOCUME	ENT:				

ADJUSTMENT DOCUMENT " TOTAL:

TOTAL FOR ALL ADJUSTMENTS:

Chino Valley Fire District Income Statement (Original Budget to Actual Comparison) For the period of 2/1/2020 Through 2/29/2020

Fund: (40) Bond Service Fund

			Current Period				Year To Dat	e	
	Account	Actual	Budget	Variance	%	Actual	Budget	Variance	%
Revenues									
Bond Fund Revenue	40402000000	\$0.00	\$0.00	\$0.00	0.0%	\$312.95	\$0.00	\$312.95	0.0%
Real Estate Tax	40420000002	10,356.09	0.00	10,356.09	0.0	266,349.05	0.00	266,349.05	0.0
Personal Tax Revenue	40420500000	250.82	0.00	250.82	0.0	7,362.23	0.00	7,362.23	0.0
Net Revenues		\$10,606.91	\$0.00	\$10,606.91	0.0 %	\$274,024.23	\$0.00	\$274,024.23	0.0 %
Fund Raising Expenses									
BDS - Bank Agent Fees	40640500000	\$0.00	\$0.00	\$0.00	0.0%	\$420.00	\$0.00	\$(420.00)	0.0%
Total Fund Raising Expenses		\$0.00	\$0.00	\$0.00	0.0 %	\$420.00	\$0.00	\$(420.00)	0.0 %
Total Expenses					_	\$420.00	_	\$(420.00)	
Income (Loss) from Operations		\$10,606.91	\$0.00	\$10,606.91	0.0%	\$273,604.23	\$0.00	\$273,604.23	0.0%
Other Income (Expense)									
Bond Debt Service Interest Revenue	4043000000	\$0.00	\$0.00	\$0.00	0.0%	\$7,877.02	\$0.00	\$7,877.02	0.0%
ADOT & Fish and Game In-Lieu	40435000002	0.00	0.00	0.00	0.0	0.54	0.00	0.54	0.0
Bond Debt Service Interest Expense	40610000000	0.00	0.00	0.00	0.0	(55,716.25)	0.00	(55,716.25)	0.0
Capital Outlay-Building - OPS	40772030000	(90,842.04)	0.00	(90,842.04)	0.0	(435,105.84)	0.00	(435,105.84)	0.0
Capital OutLay-Vehicles/OPS	40773030000	0.00	0.00	0.00	0.0	(247.51)	0.00	(247.51)	0.0
Total Other Income (Expense)		\$(90,842.04)	\$0.00	\$(90,842.04)	0.0 %	\$(483,192.04)	\$0.00	\$(483,192.04)	0.0 %
Net Income (Loss)		\$(80,235.13)	\$0.00	\$(80,235.13)	0.0%	\$(209,587.81)	\$0.00	\$(209,587.81)	0.0%

Balance Sheet As of 2/29/2020

Fund: (40) Bond Service Fund Account: (1250) Not Defined

Total Liabilities and Net Assets

3/12/20 2:05:47 PM

Chino Valley Fire District

GL Account Ledger - Detail By Period

2/1/2020 through 2/29/2020

Batch	Journal	Entry #	Date	Job	Document	Description	Debits	Credits	Balance
40.1250.0	0.0.000		BOND FU	IND ACCOUNT					\$90,842.04
2097	CD	143472	02/10/20		706560015	Chase Card Services - Void Check CHCASE	171.23	-	91,013.27
2097	CD	143474	02/10/20		706560017	Chase Card Services - Cash Disbursement CHCASE	-	171.23	90,842.04
2097	CD	143476	02/24/20		706560018	Haley Consruction Company - Cash Disbursement HACOCO	-	90,842.04	-
						BOND FUND ACCOUNT TOTALS:	\$171.23	\$91,013.27	\$0.00
						TOTAL OF LEDGER:	\$171.23	\$91,013.27	\$0.00

Chino \	Valley	Fire	District
---------	--------	------	----------

3/12/20 2:05:52 PM

GL Trial Balance Worksheet

For The Period of 2/1/2020 through 2/29/2020

		Balances					
Account	Description		Beginning	Debits	Credits	Ending	Adjustments
40.1250.0.0.000	Bond Fund Account		\$90,842.04	\$171.23	\$91,013.27	\$0.00	
		TOTALS:	\$90,842.04	\$171.23	\$91,013.27	\$0.00	

Recorded at the request of: CHINO VALLEY FIRE DISTRICT

When recorded, mail to: Chino Valley Fire District 8603 E. Eastridge Drive Prescott Valley, AZ 86314

CAPTION OF DOCUMENT:

RESOLUTION NO. 2020-01

ANNEXATION -RICHARDSON PROPERTY PARCEL 305-01-019A

CHINO VALLEY FIRE DISTRICT

Resolution No. 2020-01 Annexation – Richardson - Parcel 305-01-019A – Vacant Land, No Physical Address

A FORMAL RESOLUTION OF THE ELECTED BOARD OF THE CHINO VALLEY FIRE DISTRICT ORDERING A CHANGE OF THE FIRE DISTRICT BOUNDARIES TO INCLUDE THAT PROPERTY DESCRIBED IN EXHIBIT "A" AS ATTACHED HERETO;

WHEREAS, Chino Valley Fire District Governing Board has been presented with a valid request for annexation of the area of the property described in Exhibit "A" as attached hereto, requesting that said property be annexed into the jurisdictional boundaries of the District; and

WHEREAS, the subject property is located within Yavapai County and is contiguous to the boundaries of Chino Valley Fire District as shown on the map attached hereto as Exhibit "B"; and

WHEREAS, all other pertinent requirements of A.R.S. § 48-262 have been addressed and met according to law; and

WHEREAS, the Chino Valley Fire District Board has determined that the inclusion of the subject property within the boundaries of the Chino Valley Fire District will benefit the Chino Valley Fire District and the property owner.

NOW THEREFORE, BE IT RESOLVED that the Fire District Board of Directors does hereby find that the proposed annexation satisfies the requirements of A.R.S. § 48-262(I), and does herby order the change to its boundaries to include the area described above, as more specifically set forth in the attached legal description Exhibit "A" and map Exhibit "B".

APPROVED AND ADOPTED this 23 day of March, 2020.

Fire Board Chairperson Chino Valley Fire District Fire Board Clerk Chino Valley Fire District

EXHIBIT A

Parcel 1:

All that portion of Section 26, Township 18, Range 2 West of the Gila and Salt River Base and Meridian, Yavapai County, Arizona, described as follows:

Beginning at the Northwest corner of section 26 marked with a general Land office brass capped pipe monument;

Thence South 89 degrees, 57 minutes, 12 seconds East 1719.72 feet along the section line to a one half inch rebar;

Thence South 26 degrees, 45 minutes, 35 Seconds East, 1236.92 feet to a one half inch rebar;

Thence South 02 degrees, 18 minutes, 01 seconds East, 567.62 feet to a one half inch rebar;

Thence North 69 degrees, 24 minutes, 53 seconds West, 483.63 feet to a one half inch rebar and the TRUE POINT OF BEGINNING;

Thence South 03 degrees, 01 minutes, 39 seconds west, 1200.34 feet to a one half inch rebar on the Northerly right of way of the abandoned C.A.S.F.R.R.;

Thence South 72 degrees, 40 minutes, 14 seconds West, 551.75 feet along the abandoned right of way to a one half inch rebar;

Thence North 04 degrees, 38 minutes, 45 seconds West, 1265.06 feet to a one half inch rebar;

Thence North 71 degrees, 09 minutes, 36 seconds East, 533.95 feet to a one half inch rebar;

Thence South 69 degrees, 24 minutes, 53 seconds East, 200.00 feet to the TRUE POINT OF BEGINNING.

Parcel II:

A 30.00 foot roadway and utility easement lying 15 feet on each side of the following described line:

Beginning at the Northwest corner of Section 26;

Thence South 00 degrees12 minutes, 41 seconds West, 1162.61 feet along the West line of section 26 to a one half inch rebar in the centerline of the abandoned US Highway 89;

Thence North 29 degrees, 09 minutes, 42 seconds East, 150.00 feet along the centerline of the abandoned highway to the beginning of the centerline of a 50.00 foot roadway and utility easement;

Thence following the centerline of the 50.00 easement, South 69 degrees, 20 minutes, 28 seconds East, 1148.91 feet;

Thence South 02 degrees, 07 minutes, 43 seconds West, 252.13 feet;

Thence South 31 degrees, 28 minutes, 53 Seconds East, 270.48 feet;

Thence South 52 degrees, 45 minutes, 59 seconds East, 241.97 feet;

Thence South 83 degrees, 32 minutes, 40 seconds East, 47.64 feet to the True Point of Beginning of this 30.00 foot easement;

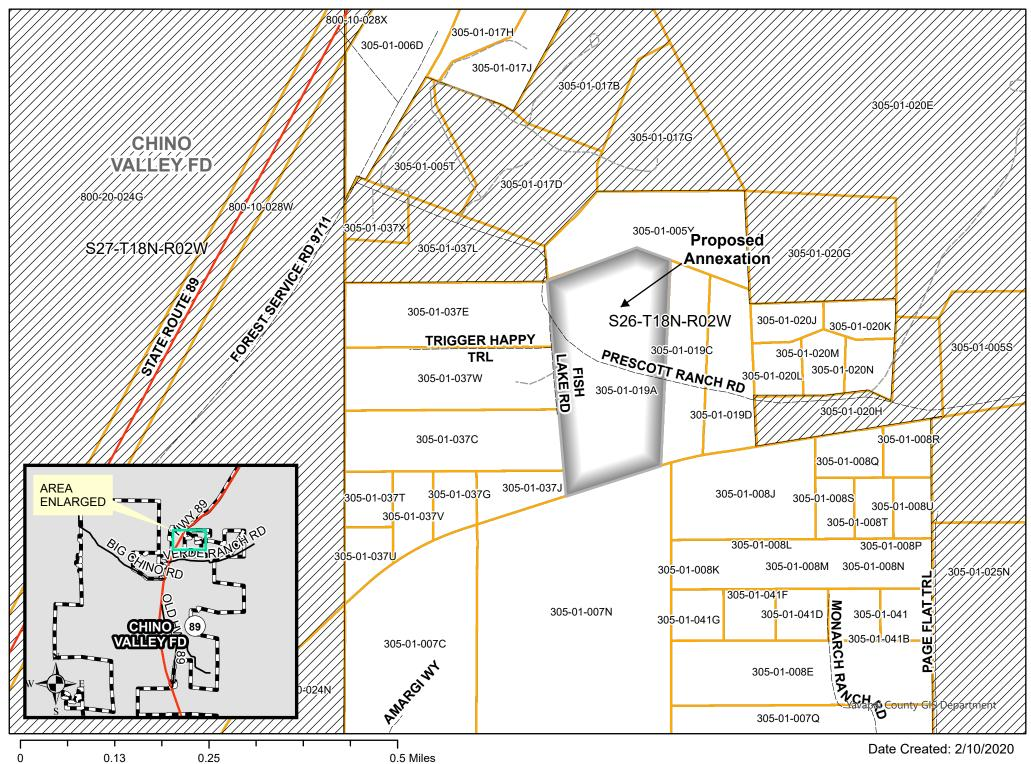
Thence Northeasterly 329.81 feet along a curve to the left with a radius 532.75 feet and a delta of 35 degrees, 28 minutes, 12 seconds;

Thence North 42 degrees, 41 minutes, 03 seconds East 165.05 feet;

Thence North 26 degrees, 12 minutes, 52 seconds East, 211.05 feet;

Thence North 18 degrees, 16 minutes, 30 seconds East, 61.31 feet to the End of this Easement.

EXHIBIT B



Date: JUN. 26, 2020

Chino Valley Fire District Governing Board 8603 E. Eastridge Drive Prescott Valley, Arizona 86314

Dear Board Chairman,

As per A.R.S. § 48-262(H), I would like to request my property be annexed into the boundaries of the Central Yavapai Fire District.

My property is adjacent to your current boundaries and is more specifically described as:

Parcel #: 305-01-019A Section/Township/Range: 526 - TIBN - ROZW
Physical Address: N/A
I appreciate your consideration on this matter and look forward to hearing from you.
Print Name: MARKA. + DONNA H. RICHARDSON
Mailing Address: 792 N SHOOTING STAR LANC
VALILLIAMS AZ 86046
Number of people living in this home: <u>CURRENT - VACANT LAND</u>
<u>A copy of the legal description of this property must be included with application. Please include exact legal description without a header, footer-title, page numbers, or other excess information.</u>
Signature of Owner: Mart
Signature of Co-Owner: Dorum Al Call,
For Office Use Only
Date Received: 01/29/2020 By: Kg
Is property contiguous to current CVFD boundaries?
Date Reviewed: 01/29/2020 By: 49

q:\administration\office\annexations\annex cvfd forms\annex cvfd annex request single parcel.docx

Recorded at the request of: CHINO VALLEY FIRE DISTRICT

When recorded, mail to: Chino Valley Fire District 8603 E. Eastridge Drive Prescott Valley, AZ 86314

CAPTION OF DOCUMENT:

RESOLUTION NO. 2020-02

ANNEXATION -TOWN OF CHINO VALLEY PROPERTY PARCEL 306-02-293A

CHINO VALLEY FIRE DISTRICT

Resolution No. 2020-02

Annexation – Town of Chino Valley - Parcel 306-02-293A – Vacant Land, No Physical Address

A FORMAL RESOLUTION OF THE ELECTED BOARD OF THE CHINO VALLEY FIRE DISTRICT ORDERING A CHANGE OF THE FIRE DISTRICT BOUNDARIES TO INCLUDE THAT PROPERTY DESCRIBED IN EXHIBIT "A" AS ATTACHED HERETO;

WHEREAS, Chino Valley Fire District Governing Board has been presented with a valid request for annexation of the area of the property described in Exhibit "A" as attached hereto, requesting that said property be annexed into the jurisdictional boundaries of the District; and

WHEREAS, the subject property is located within Yavapai County and is contiguous to the boundaries of Chino Valley Fire District as shown on the map attached hereto as Exhibit "B"; and

WHEREAS, all other pertinent requirements of A.R.S. § 48-262 have been addressed and met according to law; and

WHEREAS, the Chino Valley Fire District Board has determined that the inclusion of the subject property within the boundaries of the Chino Valley Fire District will benefit the Chino Valley Fire District and the property owner.

NOW THEREFORE, BE IT RESOLVED that the Fire District Board of Directors does hereby find that the proposed annexation satisfies the requirements of A.R.S. § 48-262(I), and does herby order the change to its boundaries to include the area described above, as more specifically set forth in the attached legal description Exhibit "A" and map Exhibit "B".

APPROVED AND ADOPTED this 23 day of March, 2020.

Fire Board Chairperson Chino Valley Fire District Fire Board Clerk Chino Valley Fire District

EXHIBIT 'A'

LAND DESCRIPTION

APN 306-02-293A

A PORTION OF TRACT 45, SECTION 13, TOWNSHIP 16 NORTH, RANGE 2 WEST OF THE GILA AND SALT RIVER BASE AND MERIDIAN, ALSO BEING A PORTION OF THE LAND DESCRIBED IN DEED TO THE TOWN OF CHINO VALLEY (PEAVINE TRAIL), RECORDED IN BOOK 2800, PAGE 832, OFFICIAL RECORDS OF YAVAPAI COUNTY, STATE OF ARIZONA, MORE PARTICULARLY DESCRIBED AS FOLLOWS.....

COMMENCING AT THE SOUTHEAST CORNER OF SAID TRACT 41,

THENCE SOUTH 89° 49' 44" EAST A DISTANCE OF 295.84 FEET ALONG THE NORTHERLY LINE OF SAID SECTION 13 TO A POINT ON THE EASTERLY RIGHT-OF-WAY OF JEROME JUNCTION (50.00 FEET WIDE) RECORDED IN INSTRUMENT 2014-0020282, OFFICIAL RECORDS OF SAID COUNTY, SAID POINT ALSO BEING THE **POINT OF BEGINNING**;

THENCE CONTINUING ALONG SAID NORTHERLY LINE SOUTH 89° 49' 44" EAST A DISTANCE OF 154.78 FEET TO A POINT ON THE EASTERLY LINE OF SAID PEAVINE TRAIL (200.00 FEET WIDE);

THENCE ALONG SAID EASTERLY LINE SOUTH 14° 06' 04" EAST A DISTANCE OF 811.19 FEET TO THE NORTHERLY RIGHT-OF-WAY OF PERKINSVILLE ROAD (66.00 FEET WIDE) RECORDED IN BOOK 9, PAGE 49, MAPS AND PLATS OF SAID COUNTY;

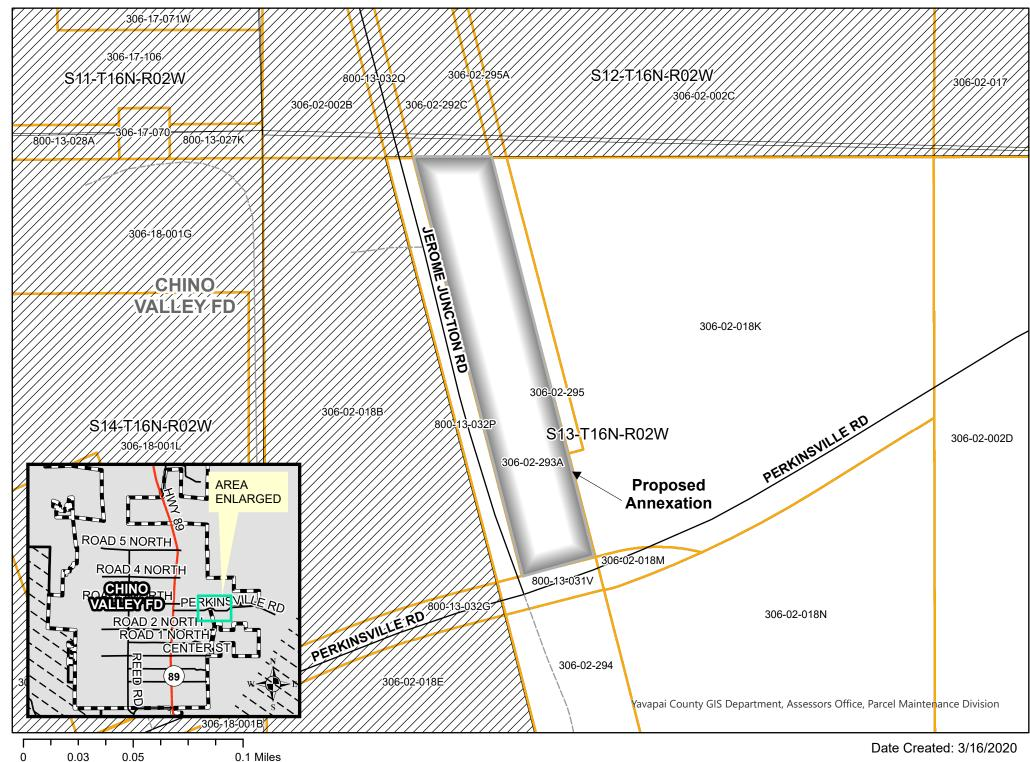
THENCE ALONG SAID NORTHERLY RIGHT-OF-WAY SOUTH 75° 08' 12" WEST A DISTANCE OF 150.01 FEET TO SAID EASTERLY RIGHT-OF-WAY OF JEROME JUNCTION;

THENCE ALONG SAID EASTERLY RIGHT-OF-WAY NORTH 14° 06' 04" WEST A DISTANCE OF 851.34 FEET TO THE **POINT OF BEGINNING.**

CONTAINING 124,710 S.F., OR 2.863 ACRES, MORE OR LESS.



EXHIBIT B



Date: (2-12-20

Chino Valley Fire District Governing Board 8603 E. Eastridge Drive Prescott Valley, Arizona 86314

Dear Board Chairman,

As per A.R.S. § 48-262(H), I would like to request my property be annexed into the boundaries of the Central Yavapai Fire District.

My property is adjacent to your current boundaries and is more specifically described as:

Parcel #: $306-02$	-293 A Section/Township/Range: Section 13 Township Ile North,
Physical Address:	-293 A Section/Township/Range: Section 13 Township Ile North, Range 2 West of the Gila and South is Base and Verilian
I appreciate your consid	deration on this matter and look forward to hearing from you.
Print Name:	Cecilia Grittman Town Manage
Mailing Address:	Town of Chino Valley, 202 U. State Ate 89
	Chino Valley, AZ 86323
Number of people livin	g in this home:

A copy of the legal description of this property must be included with application. Please include exact legal description without a header, footer, title, page numbers, or other excess information.

Signature of Owner:	Jork Dullo	
Signature of Co-Own	er	

	For	r Office Use Only	
D	ate Received:	Ву:	
Is	property contiguous to cu	urrent CVFD boundaries?	
D	ate Reviewed:	Ву:	

st administration office annexations annex evid forms annex evid annex request single parcel doex

Recorded at the request of: CHINO VALLEY FIRE DISTRICT

When recorded, mail to: Chino Valley Fire District 8603 E. Eastridge Drive Prescott Valley, AZ 86314

CAPTION OF DOCUMENT:

RESOLUTION NO. 2020-03

ANNEXATION -TOWN OF CHINO VALLEY PROPERTY PARCEL 306-02-294

CHINO VALLEY FIRE DISTRICT

Resolution No. 2020-03

Annexation – Town of Chino Valley - Parcel 306-02-294 – Vacant Land, No Physical Address

A FORMAL RESOLUTION OF THE ELECTED BOARD OF THE CHINO VALLEY FIRE DISTRICT ORDERING A CHANGE OF THE FIRE DISTRICT BOUNDARIES TO INCLUDE THAT PROPERTY DESCRIBED IN EXHIBIT "A" AS ATTACHED HERETO;

WHEREAS, Chino Valley Fire District Governing Board has been presented with a valid request for annexation of the area of the property described in Exhibit "A" as attached hereto, requesting that said property be annexed into the jurisdictional boundaries of the District; and

WHEREAS, the subject property is located within Yavapai County and is contiguous to the boundaries of Chino Valley Fire District as shown on the map attached hereto as Exhibit "B"; and

WHEREAS, all other pertinent requirements of A.R.S. § 48-262 have been addressed and met according to law; and

WHEREAS, the Chino Valley Fire District Board has determined that the inclusion of the subject property within the boundaries of the Chino Valley Fire District will benefit the Chino Valley Fire District and the property owner.

NOW THEREFORE, BE IT RESOLVED that the Fire District Board of Directors does hereby find that the proposed annexation satisfies the requirements of A.R.S. § 48-262(I), and does herby order the change to its boundaries to include the area described above, as more specifically set forth in the attached legal description Exhibit "A" and map Exhibit "B".

APPROVED AND ADOPTED this 23 day of March, 2020.

Fire Board Chairperson Chino Valley Fire District Fire Board Clerk Chino Valley Fire District

EXHIBIT 'A'

LAND DESCRIPTION

APN 306-02-294

A PORTION OF SECTION 13, TOWNSHIP 16 NORTH, RANGE 2 WEST OF THE GILA AND SALT RIVER BASE AND MERIDIAN, ALSO BEING A PORTION OF THE LAND DESCRIBED IN DEED TO THE TOWN OF CHINO VALLEY (PEAVINE TRAIL), RECORDED IN BOOK 2800, PAGE 832, OFFICIAL RECORDS OF YAVAPAI COUNTY, STATE OF ARIZONA, MORE PARTICULARLY DESCRIBED AS FOLLOWS.....

COMMENCING AT THE SOUTHEAST CORNER OF SAID TRACT 41,

THENCE SOUTH 89° 49' 44" EAST A DISTANCE OF 450.62 FEET ALONG THE NORTHERLY LINE OF SAID SECTION 13 TO A POINT ON THE EASTERLY LINE OF SAID PEAVINE TRAIL (WIDTH VARIES);

THENCE ALONG SAID EASTERLY LINE SOUTH 14° 06' 04" EAST A DISTANCE OF 877.19 FEET TO A POINT ON THE SOUTHERLY RIGHT-OF-WAY OF PERKINSVILLE ROAD (66.00 FEET WIDE) RECORDED IN BOOK 9, PAGE 49, MAPS AND PLATS OF SAID COUNTY, SAID POINT ALSO BEING THE **POINT OF BEGINNING**;

THENCE CONTINUING ALONG SAID EASTERLY LINE SOUTH 14° 06' 04" EAST A DISTANCE OF 3372.69 FEET TO THE BEGINNING OF A TANGENT CURVE, CONCAVE WESTERLY AND HAVING A RADIUS OF 1532.39 FEET;

THENCE SOUTHWESTERLY ALONG SAID CURVE AND SAID EASTERLY LINE AN ARC LENGTH OF 669.28 FEET THROUGH A CENTRAL ANGLE OF 25° 01' 27";

THENCE CONTINUING ALONG SAID EASTERLY LINE SOUTH 10° 55' 22" WEST A DISTANCE A DISTANCE OF 505.25 FEET TO THE SOUTHERLY LINE OF SAID SECTION 13;

THENCE ALONG SAID SOUTHERLY LINE NORTH 89° 50' 49" WEST A DISTANCE OF 152.69 FEET TO THE WESTERLY LINE OF SAID PEAVINE TRAIL;



THENCE ALONG SAID WESTERLY LINE NORTH 10° 55' 22" EAST A DISTANCE OF 533.78 FEET TO THE BEGINNING OF A TANGENT CURVE, CONCAVE WESTERLY AND HAVING A RADIUS OF 1382.39 FEET;

THENCE NORTHWESTERLY ALONG SAID CURVE AND SAID WESTERLY LINE AN ARC LENGTH OF 603.76 FEET THROUGH A CENTRAL ANGLE OF 25° 01' 27";

THENCE ALONG SAID WESTERLY LINE NORTH 14° 06' 04" WEST A DISTANCE OF 1564.02 FEET TO THE SOUTHERLY LINE OF TRACT 50;

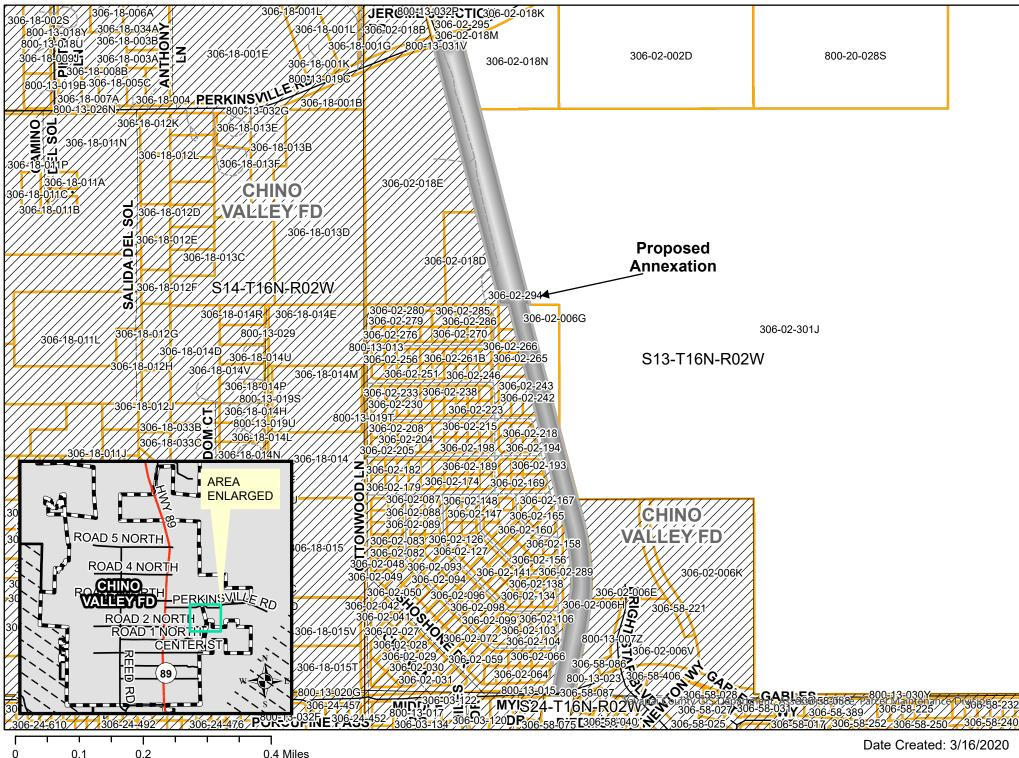
THENCE ALONG SAID SOUTHERLY LINE NORTH 89° 49' 09" WEST A DISTANCE OF 51.59 FEET TO THE WESTERLY LINE OF SAID PEAVINE TRAIL;

THENCE ALONG SAID WESTERLY LINE NORTH 14° 06' 04" WEST A DISTANCE OF 1793.28 FEET TO THE SOUTHERLY RIGHT-OF-WAY OF SAID PERKINSVILLE ROAD;

THENCE ALONG SAID SOUTHERLY LINE NORTH 75° 08' 12" EAST A DISTANCE OF 200.02 FEET TO THE **POINT OF BEGINNING**.

CONTAINING 769,170 S.F., OR 17.657 ACRES, MORE OR LESS.

EXHIBIT B



0.2 0.1 0

Date: 02-12-20

Chino Valley Fire District Governing Board 8603 E. Eastridge Drive Prescott Valley, Arizona 86314

Dear Board Chairman,

As per A.R.S. § 48-262(H), I would like to request my property be annexed into the boundaries of the Central Yavapai Fire District.

My property is adjacent to your current boundaries and is more specifically described as:

Parcel #: 306-02-29	4 Section/Township/Range: Section 13 Township 12 North, Range 2 West of the Gilaand
Physical Address:	Range 2 West of the Gila and Sait Rive Base and Meridian
I appreciate your consideration	on on this matter and look forward to hearing from you.
Print Name:	Cecilia Grittman Town Manage

1. St. St. 89, Chino Valley AZ 86323 Mailing Address:

Number of people living in this home:

A copy of the legal description of this property must be included with application. Please include exact legal description without a header, footer, title, page numbers, or other excess information.

Signature of Owner:

Signature of Co-Owner

Fo	r Office Use Only	
Date Received:	Ву:	
Is property contiguous to cu	urrent CVFD boundaries?	<u></u>
Date Reviewed:	Ву:	

quadministration/office/annexations/annex/evfd/forms/annex/evfd/annex/request single parcel/docx/

Recorded at the request of: CHINO VALLEY FIRE DISTRICT

When recorded, mail to: Chino Valley Fire District 8603 E. Eastridge Drive Prescott Valley, AZ 86314

CAPTION OF DOCUMENT:

RESOLUTION NO. 2020-04

ANNEXATION -TOWN OF CHINO VALLEY PROPERTY PARCEL 306-02-295

CHINO VALLEY FIRE DISTRICT

Resolution No. 2020-04

Annexation – Town of Chino Valley - Parcel 306-02-295 – Vacant Land, No Physical Address

A FORMAL RESOLUTION OF THE ELECTED BOARD OF THE CHINO VALLEY FIRE DISTRICT ORDERING A CHANGE OF THE FIRE DISTRICT BOUNDARIES TO INCLUDE THAT PROPERTY DESCRIBED IN EXHIBIT "A" AS ATTACHED HERETO;

WHEREAS, Chino Valley Fire District Governing Board has been presented with a valid request for annexation of the area of the property described in Exhibit "A" as attached hereto, requesting that said property be annexed into the jurisdictional boundaries of the District; and

WHEREAS, the subject property is located within Yavapai County and is contiguous to the boundaries of Chino Valley Fire District as shown on the map attached hereto as Exhibit "B"; and

WHEREAS, all other pertinent requirements of A.R.S. § 48-262 have been addressed and met according to law; and

WHEREAS, the Chino Valley Fire District Board has determined that the inclusion of the subject property within the boundaries of the Chino Valley Fire District will benefit the Chino Valley Fire District and the property owner.

NOW THEREFORE, BE IT RESOLVED that the Fire District Board of Directors does hereby find that the proposed annexation satisfies the requirements of A.R.S. § 48-262(I), and does herby order the change to its boundaries to include the area described above, as more specifically set forth in the attached legal description Exhibit "A" and map Exhibit "B".

APPROVED AND ADOPTED this 23 day of March, 2020.

Fire Board Chairperson Chino Valley Fire District Fire Board Clerk Chino Valley Fire District

EXHIBIT 'A'

LAND DESCRIPTION

APN 306-02-295

A PORTION OF TRACT 45, SECTION 13, TOWNSHIP 16 NORTH, RANGE 2 WEST OF THE GILA AND SALT RIVER BASE AND MERIDIAN, ALSO BEING A PORTION OF THE LAND DESCRIBED IN DEED TO THE TOWN OF CHINO VALLEY (PEAVINE TRAIL), RECORDED IN BOOK 2800, PAGE 832, OFFICIAL RECORDS OF YAVAPAI COUNTY, STATE OF ARIZONA, MORE PARTICULARLY DESCRIBED AS FOLLOWS.....

COMMENCING AT THE SOUTHEAST CORNER OF SAID TRACT 41,

THENCE SOUTH 89° 49' 44" EAST A DISTANCE OF 450.62 FEET ALONG THE NORTHERLY LINE OF SAID SECTION 13 TO A POINT ON THE EASTERLY LINE OF SAID PEAVINE TRAIL (200.00 FEET WIDE), SAID POINT ALSO BEING THE **POINT OF BEGINNING**;

THENCE CONTINUING ALONG SAID NORTHERLY LINE SOUTH 89° 49' 44" EAST A DISTANCE OF 30.96 FEET TO A POINT ON A LINE LYING PARALLEL WITH AND DISTANT 30.00 FEET EASTERLY OF SAID EASTERLY LINE;

THENCE ALONG SAID EASTERLY LINE SOUTH 14° 06' 04" EAST A DISTANCE OF 593.16 FEET;

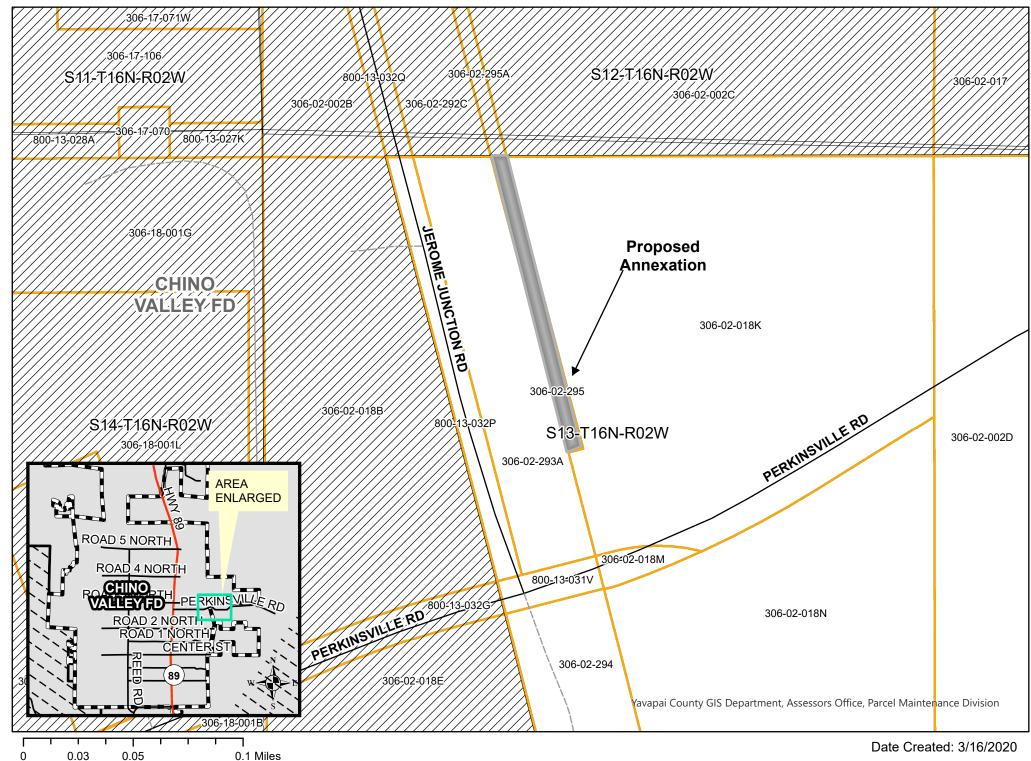
THENCE SOUTH 75° 54' 13" WEST A DISTANCE OF 30.00 FEET TO THE EASTERLY LINE OF SAID PEAVINE TRAIL;

THENCE NORTH 14° 06' 04" WEST A DISTANCE OF 600.79 FEET TO THE POINT OF BEGINNING.

CONTAINING 17,910 S.F., OR 0.411 ACRES, MORE OR LESS.



EXHIBIT B



Date: 02-12-20

Chino Valley Fire District Governing Board 8603 E. Eastridge Drive Prescott Valley, Arizona 86314

Dear Board Chairman,

As per A.R.S. § 48-262(H), I would like to request my property be annexed into the boundaries of the Central Yavapai Fire District.

My property is adjacent to your current boundaries and is more specifically described as:

Parcel #: <u>306 - 02</u>	2-295 Section/Township/Range: Sectim 13, Township (6 North,
Physical Address:	2-295 Section/Township/Range: Section 13, Township (16 North, Range Z West & the Gila and Solt River Base and Meridian
I appreciate your consid	leration on this matter and look forward to hearing from you.
Print Name:	Cecilia Grittman, Town Manager
Mailing Address:	Town of Chino Valley 202 N State Rte 89
	Chino Valley AZ 86323

Number of people living in this home:

A copy of the legal description of this property must be included with application. Please include exact legal description without a header, footer, title, page numbers, or other excess information.

Signature of Owner:	Cock Dulley	
Signature of Co-Own	er	

For	Office Use Only	
Date Received:	By:	
Is property contiguous to cu	rrent CVFD boundaries?	
Date Reviewed:	By:	

quadministration/office/annexations/annex cvfd forms/annex cvfd annex request single parcel.docx

When recorded, mail to: Chino Valley Fire District 8603 E. Eastridge Drive Prescott Valley, AZ 86314

CAPTION OF DOCUMENT:

RESOLUTION NO. 2020-05

ANNEXATION -TOWN OF CHINO VALLEY PROPERTY PARCEL 306-02-296

Resolution No. 2020-05

Annexation – Town of Chino Valley - Parcel 306-02-296 – Vacant Land, No Physical Address

A FORMAL RESOLUTION OF THE ELECTED BOARD OF THE CHINO VALLEY FIRE DISTRICT ORDERING A CHANGE OF THE FIRE DISTRICT BOUNDARIES TO INCLUDE THAT PROPERTY DESCRIBED IN EXHIBIT "A" AS ATTACHED HERETO;

WHEREAS, Chino Valley Fire District Governing Board has been presented with a valid request for annexation of the area of the property described in Exhibit "A" as attached hereto, requesting that said property be annexed into the jurisdictional boundaries of the District; and

WHEREAS, the subject property is located within Yavapai County and is contiguous to the boundaries of Chino Valley Fire District as shown on the map attached hereto as Exhibit "B"; and

WHEREAS, all other pertinent requirements of A.R.S. § 48-262 have been addressed and met according to law; and

WHEREAS, the Chino Valley Fire District Board has determined that the inclusion of the subject property within the boundaries of the Chino Valley Fire District will benefit the Chino Valley Fire District and the property owner.

NOW THEREFORE, BE IT RESOLVED that the Fire District Board of Directors does hereby find that the proposed annexation satisfies the requirements of A.R.S. § 48-262(I), and does herby order the change to its boundaries to include the area described above, as more specifically set forth in the attached legal description Exhibit "A" and map Exhibit "B".

APPROVED AND ADOPTED this 23 day of March, 2020.

Fire Board Chairperson Chino Valley Fire District

LAND DESCRIPTION

APN 306-02-296

A PORTION OF SECTION 24, TOWNSHIP 16 NORTH, RANGE 2 WEST OF THE GILA AND SALT RIVER BASE AND MERIDIAN, ALSO BEING A PORTION OF THE LAND DESCRIBED IN DEED TO THE TOWN OF CHINO VALLEY (PEAVINE TRAIL), RECORDED IN BOOK 2800, PAGE 832, OFFICIAL RECORDS OF YAVAPAI COUNTY, STATE OF ARIZONA, MORE PARTICULARLY DESCRIBED AS FOLLOWS.....

COMMENCING AT THE NORTHWEST CORNER OF SAID SECTION 24,

THENCE SOUTH 89° SO' 49" EAST A DISTANCE OF 1220.05 FEET ALONG THE NORTHERLY LINE OF SAID SECTION 24 TO A POINT ON THE WESTERLY LINE OF THE PEAVINE TRAIL (200 FEET WIDE);

THENCE CONTINUING SOUTH 89° 50' 49" EAST A DISTANCE OF 203.59 FEET ALONG SAID NORTHERLY LINE TO A POINT ON THE EASTERLY LINE OF SAID PEAVINE TRAIL;

THENCE ALONG SAID EASTERLY LINE SOUTH 10° 55' 22" WEST A DISTANCE OF 304.02 FEET TO THE POINT OF BEGINNING;

THENCE CONTINUING ALONG SAID EASTERLY LINE SOUTH 10° 55' 22" WEST A DISTANCE OF 2261.03 FEET TO THE BEGINNING OF A TANGENT CURVE, CONCAVE EASTERLY AND HAVING A RADIUS OF 2764.79 FEET;

THENCE SOUTHERLY ALONG SAID CURVE AND EASTERLY LINE AN ARC LENGTH OF 604.04 FEET THROUGH A CENTRAL ANGLE OF 12° 31' 04";

THENCE CONTINUING ALONG SAID EASTERLY LINE SOUTH 01° 35' 42" EAST A DISTANCE OF 2149.00 FEET TO THE SOUTHERLY LINE OF SAID SECTION 24;

THENCE ALONG SAID SOUTHERLY LINE NORTH 89° 30' 04" WEST A DISTANCE OF 200.13 FEET TO THE WESTERLY LINE OF SAID PEAVINE TRAIL;



THENCE ALONG SAID WESTERLY LINE NORTH 01° 35′ 42″ WEST A DISTANCE OF 2141.68 FEET TO THE BEGINNING OF A TANGENT CURVE, CONCAVE EASTERLY AND HAVING A RADIUS OF 2964.79 FEET;

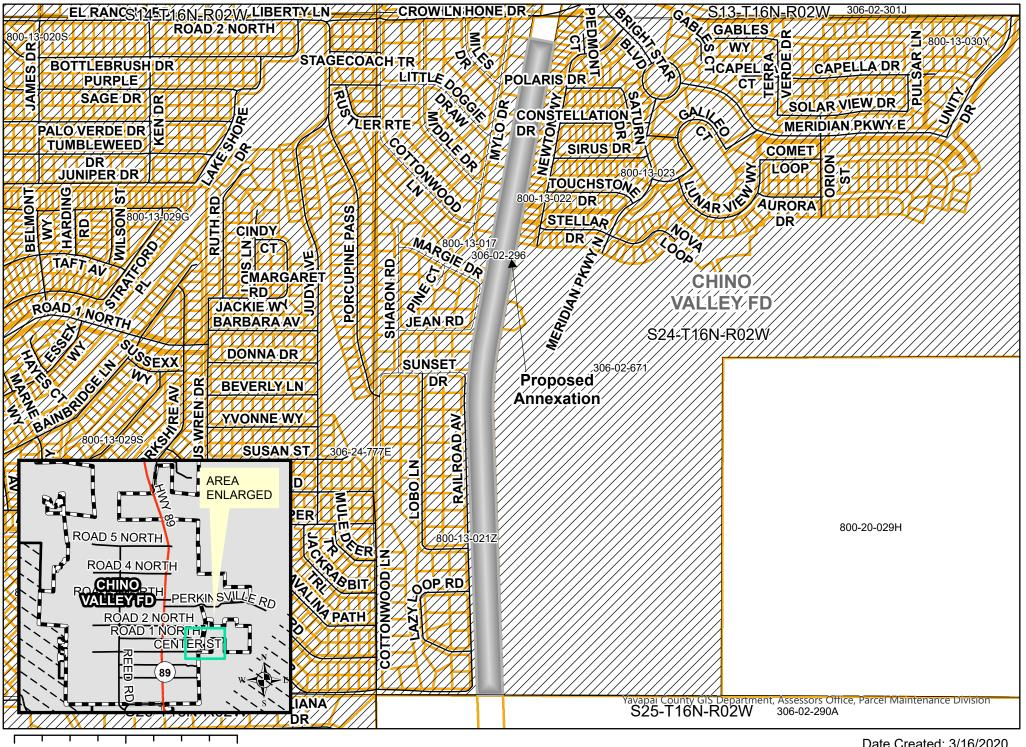
THENCE NORTHERLY ALONG SAID CURVE AND WESTERLY LINE AN ARC LENGTH OF 647.74 FEET THROUGH A CENTRAL ANGLE OF 12° 32' 04";

THENCE CONTINUING ALONG SAID WESTERLY LINE NORTH 10° 55' 22" EAST A DISTANCE OF 2261.03 FEET;

THENCE SOUTH 79° 04' 38" EAST A DISTANCE OF 200.00 FEET TO THE **POINT OF BEGINNING**.

CONTAINING 1,006,450 S.F., OR 23,105 ACRES, MORE OR LESS.

EXHIBIT B



Date Created: 3/16/2020

Date: 02-12-20

Dear Board Chairman,

As per A.R.S. § 48-262(H), I would like to request my property be annexed into the boundaries of the Central Yavapai Fire District.

My property is adjacent to your current boundaries and is more specifically described as:

Parcel #: 306-02-296	Section/Township/Range:	Section	24. Township 16 North
Physical Address:	Range	2 West	of the Gita and Sala e and Meridian

I appreciate your consideration on this matter and look forward to hearing from you.

Print Name:	Cecilia Grittman Town Manager
Mailing Address:	Town of Chino Valley, 202 U. State Pte 89
2	Chino Valley, AZ 86323

Number of people living in this home:

A copy of the legal description of this property must be included with application. Please include exact legal description without a header, footer, title, page numbers, or other excess information.

Signature of Owner:

Signature of Co-Owner:

	For	Office Use Only	
4	Date Received:	By:	
	Is property contiguous to cu	rent CVFD boundaries?	
	Date Reviewed:	By:	

quadministration office annexations annex cyld forms annex cyld annex request single parcel, docx

When recorded, mail to: Chino Valley Fire District 8603 E. Eastridge Drive Prescott Valley, AZ 86314

CAPTION OF DOCUMENT:

RESOLUTION NO. 2020-06

ANNEXATION -TOWN OF CHINO VALLEY PROPERTY PARCEL 306-02-296A

Resolution No. 2020-06

Annexation – Town of Chino Valley - Parcel 306-02-296A – Vacant Land, No Physical Address

A FORMAL RESOLUTION OF THE ELECTED BOARD OF THE CHINO VALLEY FIRE DISTRICT ORDERING A CHANGE OF THE FIRE DISTRICT BOUNDARIES TO INCLUDE THAT PROPERTY DESCRIBED IN EXHIBIT "A" AS ATTACHED HERETO;

WHEREAS, Chino Valley Fire District Governing Board has been presented with a valid request for annexation of the area of the property described in Exhibit "A" as attached hereto, requesting that said property be annexed into the jurisdictional boundaries of the District; and

WHEREAS, the subject property is located within Yavapai County and is contiguous to the boundaries of Chino Valley Fire District as shown on the map attached hereto as Exhibit "B"; and

WHEREAS, all other pertinent requirements of A.R.S. § 48-262 have been addressed and met according to law; and

WHEREAS, the Chino Valley Fire District Board has determined that the inclusion of the subject property within the boundaries of the Chino Valley Fire District will benefit the Chino Valley Fire District and the property owner.

NOW THEREFORE, BE IT RESOLVED that the Fire District Board of Directors does hereby find that the proposed annexation satisfies the requirements of A.R.S. § 48-262(I), and does herby order the change to its boundaries to include the area described above, as more specifically set forth in the attached legal description Exhibit "A" and map Exhibit "B".

APPROVED AND ADOPTED this 23 day of March, 2020.

Fire Board Chairperson Chino Valley Fire District

LAND DESCRIPTION

APN 306-02-296A

A PORTION OF SECTION 24, TOWNSHIP 16 NORTH, RANGE 2 WEST OF THE GILA AND SALT RIVER BASE AND MERIDIAN, ALSO BEING A PORTION OF THE LAND DESCRIBED IN DEED TO THE TOWN OF CHINO VALLEY (PEAVINE TRAIL), RECORDED IN BOOK 2800, PAGE 832, OFFICIAL RECORDS OF YAVAPAI COUNTY, STATE OF ARIZONA, MORE PARTICULARLY DESCRIBED AS FOLLOWS.....

COMMENCING AT THE NORTHWEST CORNER OF SAID SECTION 24,

THENCE SOUTH 89° 50' 49" EAST A DISTANCE OF 1220.05 FEET ALONG THE NORTHERLY LINE OF SAID SECTION 24 TO A POINT ON THE WESTERLY LINE OF THE PEAVINE TRAIL (200 FEET WIDE), SAID POINT ALSO BEING THE **POINT OF BEGINNING**;

THENCE CONTINUING SOUTH 89° 50' 49" EAST A DISTANCE OF 203.59 FEET ALONG SAID NORTHERLY LINE TO A POINT ON THE EASTERLY LINE OF SAID PEAVINE TRAIL;

THENCE ALONG SAID EASTERLY LINE SOUTH 10° 55' 22" WEST A DISTANCE OF 304.02 FEET;

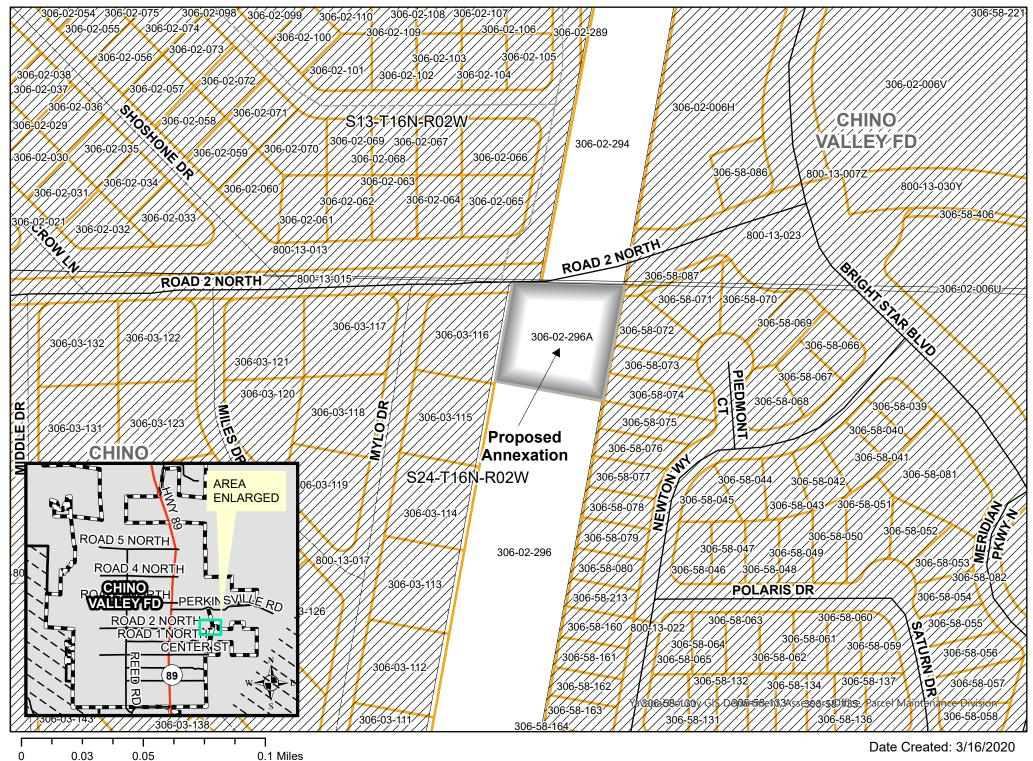
THENCE NORTH 79° 04' 38" WEST A DISTANCE OF 200.00 FEET TO THE WESTERLY LINE OF SAID PEAVINE TRAIL;

THENCE ALONG SAID WESTERLY LINE NORTH 10° 55' 22" EAST A DISTANCE OF 265.98 FEET TO THE **POINT OF BEGINNING.**

CONTAINING 57,000 S.F., OR 1.309 ACRES, MORE OR LESS.



EXHIBIT B



Date: 02-12-20

Dear Board Chairman,

As per A.R.S. § 48-262(H), I would like to request my property be annexed into the boundaries of the Central Yavapai Fire District.

My property is adjacent to your current boundaries and is more specifically described as:

Parcel #: 306 .	-02-296A Section/Township/Range: Section 24 Township lle North
Physical Address: _	-02-296A Section/Township/Range: Section 24 Township lle North Range 2 West of the Gila and Salt River Base and Neidia
T	in the section of the section and the the formation for the section of the sectio

I appreciate your consideration on this matter and look forward to hearing from you.

Print Name:	Cecilia Grittman Town Manager
Mailing Address:	Town of Chino Valley 202 N State Row
	Chino Valley, A2 86323

Number of people living in this home:

A copy of the legal description of this property must be included with application. Please include exact legal description without a header, footer, title, page numbers, or other excess information.

Signature of Owner:	Art My	
Signature of Co-Own	er:	

For	Office Use Only	
Date Received:	By:	
Is property contiguous to cu	rrent CVFD boundaries?	
Date Reviewed:	By:	

q2administration office/annexations/annex cvfd forms/annex cvfd annex request single parcel.doex

When recorded, mail to: Chino Valley Fire District 8603 E. Eastridge Drive Prescott Valley, AZ 86314

CAPTION OF DOCUMENT:

RESOLUTION NO. 2020-07

ANNEXATION -TOWN OF CHINO VALLEY PROPERTY PARCEL 800-13-031V

Resolution No. 2020-07

Annexation - Town of Chino Valley - Parcel 800-13-031V - Vacant Land, No Physical Address

A FORMAL RESOLUTION OF THE ELECTED BOARD OF THE CHINO VALLEY FIRE DISTRICT ORDERING A CHANGE OF THE FIRE DISTRICT BOUNDARIES TO INCLUDE THAT PROPERTY DESCRIBED IN EXHIBIT "A" AS ATTACHED HERETO;

WHEREAS, Chino Valley Fire District Governing Board has been presented with a valid request for annexation of the area of the property described in Exhibit "A" as attached hereto, requesting that said property be annexed into the jurisdictional boundaries of the District; and

WHEREAS, the subject property is located within Yavapai County and is contiguous to the boundaries of Chino Valley Fire District as shown on the map attached hereto as Exhibit "B"; and

WHEREAS, all other pertinent requirements of A.R.S. § 48-262 have been addressed and met according to law; and

WHEREAS, the Chino Valley Fire District Board has determined that the inclusion of the subject property within the boundaries of the Chino Valley Fire District will benefit the Chino Valley Fire District and the property owner.

NOW THEREFORE, BE IT RESOLVED that the Fire District Board of Directors does hereby find that the proposed annexation satisfies the requirements of A.R.S. § 48-262(I), and does herby order the change to its boundaries to include the area described above, as more specifically set forth in the attached legal description Exhibit "A" and map Exhibit "B".

APPROVED AND ADOPTED this 23 day of March, 2020.

Fire Board Chairperson Chino Valley Fire District

LAND DESCRIPTION

APN 800-13-031V

A PORTION OF TRACT 45, SECTION 13, TOWNSHIP 16 NORTH, RANGE 2 WEST OF THE GILA AND SALT RIVER BASE AND MERIDIAN, ALSO BEING A PORTION OF THE LAND DESCRIBED IN DEED TO THE TOWN OF CHINO VALLEY (PEAVINE TRAIL 200 FEET WIDE), RECORDED IN BOOK 2800, PAGE 832, OFFICIAL RECORDS OF YAVAPAI COUNTY, STATE OF ARIZONA, MORE PARTICULARLY DESCRIBED AS FOLLOWS.....

BEGINNING AT THE INTERSECTION OF THE WESTERLY LINE OF SAID PEAVINE TRAIL WITH THE NORTHERLY RIGHT OF WAY LINE OF PERKINSVILLE ROAD (66 FEET WIDE) AS SHOWN ON RIGHT OF WAY MAP RECORDED IN BOOK 9, PAGE 49 OF MAPS AND PLATS OF SAID COUNTY;

THENCE SOUTH 14°06'04" EAST A DISTANCE OF 66.01 FEET ALONG SAID WESTERLY LINE TO THE SOUTHERLY LINE OF SAID PERKINSVILLE ROAD;

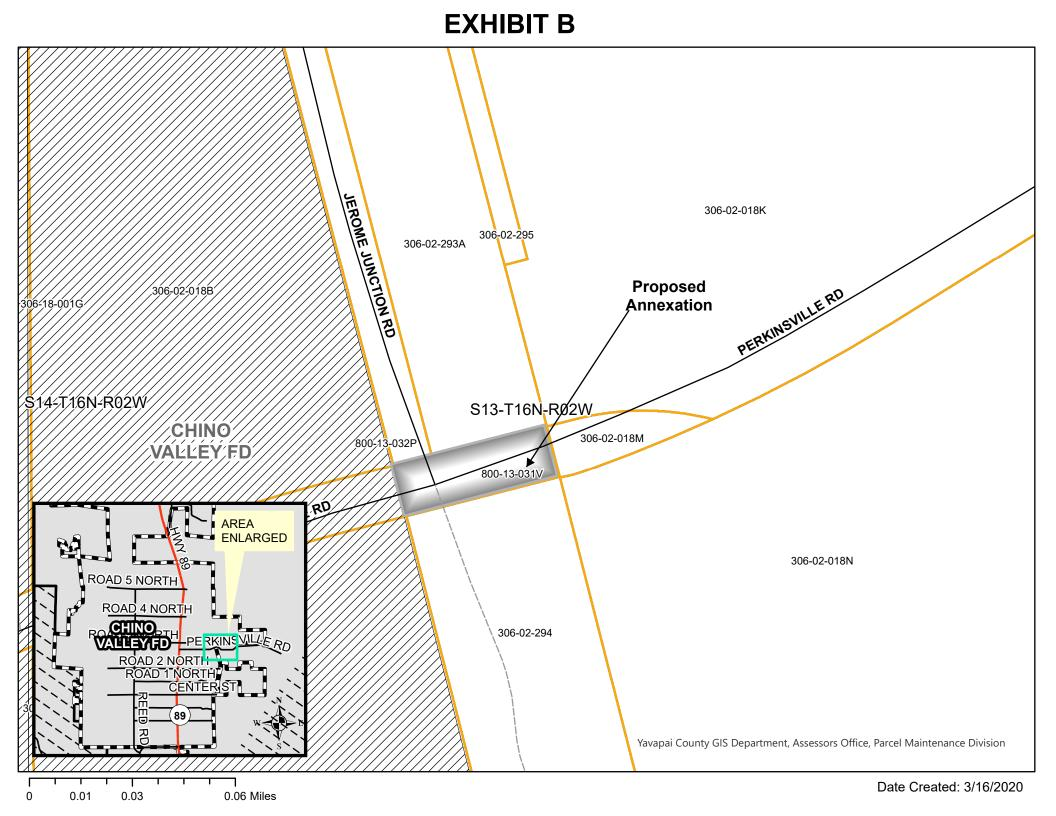
THENCE NORTH 75°08'12" EAST A DISTANCE OF 200.02 FEET ALONG SAID SOUTHERLY LINE TO THE INTERSECTION OF SAID SOUTHERLY LINE AND THE EASTERLY LINE OF SAID PEAVINE TRAIL;

THENCE NORTH 14°06'04" WEST A DISTANCE OF 66.01 FEET ALONG SAID EASTERLY LINE TO THE NORTHERLY LINE OF SAID PERKINSVILLE ROAD;

THENCE SOUTH 75°08'12" WEST A DISTANCE OF 200.02 FEET ALONG SAID NORTHERLY LINE TO THE **POINT OF BEGINNING.**

CONTAINING 13,200 S.F., OR 0.303 ACRES, MORE OR LESS.





Date: 02-12-20

Dear Board Chairman,

As per A.R.S. § 48-262(H), I would like to request my property be annexed into the boundaries of the Central Yavapai Fire District.

My property is adjacent to your current boundaries and is more specifically described as:

.,

Parcel #: $800 - 13 - 12$	D31V Section/T	Fownship/Range	Section	n 13, Township 16 North
Physical Address:		Ra	nge 2 Sait	West of the Gila and River Base and
I appreciate your consider				A Part Alar
Print Name:	Ceci	In Cr	ittman	Town Manage
Mailing Address:	Town	of Chino	Valley.	202 NState Rac 89
·	Chino	Valley.	AZ	202 NState Rac 89 86323
Number of people living i				
A copy of the legal descr	ription of this pr	operty must be i	included wit	h application. Please include
exact legal description w	<u>vithout a header.</u>	<u>, footer, title, pa</u>	<u>ge numbers,</u>	or other excess information.
Signature of Owner:	Jak D.	effer		
Signature of Co-Owner: _		\sim		
	Fo	or Office Use Only		
Date Rec	ceived:	By:		
Is proper	rty contiguous to c	urrent CVFD bour	daries?	
Date Rev	viewed:	By:		

quadministration/office/annexations/annex cvfd forms/annex cvfd annex request single parcel.docx

When recorded, mail to: Chino Valley Fire District 8603 E. Eastridge Drive Prescott Valley, AZ 86314

CAPTION OF DOCUMENT:

RESOLUTION NO. 2020-08

ANNEXATION -TOWN OF CHINO VALLEY PROPERTY PARCEL 800-13-032P

Resolution No. 2020-08

Annexation - Town of Chino Valley - Parcel 800-13-032P - Vacant Land, No Physical Address

A FORMAL RESOLUTION OF THE ELECTED BOARD OF THE CHINO VALLEY FIRE DISTRICT ORDERING A CHANGE OF THE FIRE DISTRICT BOUNDARIES TO INCLUDE THAT PROPERTY DESCRIBED IN EXHIBIT "A" AS ATTACHED HERETO;

WHEREAS, Chino Valley Fire District Governing Board has been presented with a valid request for annexation of the area of the property described in Exhibit "A" as attached hereto, requesting that said property be annexed into the jurisdictional boundaries of the District; and

WHEREAS, the subject property is located within Yavapai County and is contiguous to the boundaries of Chino Valley Fire District as shown on the map attached hereto as Exhibit "B"; and

WHEREAS, all other pertinent requirements of A.R.S. § 48-262 have been addressed and met according to law; and

WHEREAS, the Chino Valley Fire District Board has determined that the inclusion of the subject property within the boundaries of the Chino Valley Fire District will benefit the Chino Valley Fire District and the property owner.

NOW THEREFORE, BE IT RESOLVED that the Fire District Board of Directors does hereby find that the proposed annexation satisfies the requirements of A.R.S. § 48-262(I), and does herby order the change to its boundaries to include the area described above, as more specifically set forth in the attached legal description Exhibit "A" and map Exhibit "B".

APPROVED AND ADOPTED this 23 day of March, 2020.

Fire Board Chairperson Chino Valley Fire District

LAND DESCRIPTION

APN 800-13-032P

A PORTION OF TRACT 45, SECTION 13, TOWNSHIP 16 NORTH, RANGE 2 WEST OF THE GILA AND SALT RIVER BASE AND MERIDIAN, ALSO BEING A PORTION OF THE LAND DESCRIBED IN DEED TO THE TOWN OF CHINO VALLEY (PEAVINE TRAIL 200 FEET WIDE), RECORDED IN BOOK 2800, PAGE 832, OFFICIAL RECORDS OF YAVAPAI COUNTY, STATE OF ARIZONA, MORE PARTICULARLY DESCRIBED AS FOLLOWS.....

BEGINNING AT THE INTERSECTION OF THE WESTERLY LINE OF SAID PEAVINE TRAIL WITH THE NORTHERLY RIGHT OF WAY LINE OF PERKINSVILLE ROAD (66 FEET WIDE) AS SHOWN ON RIGHT OF WAY MAP RECORDED IN BOOK 9, PAGE 49 OF MAPS AND PLATS OF SAID COUNTY;

THENCE NORTH 14°06'04" WEST A DISTANCE OF 864.72 FEET ALONG SAID WESTERLY LINE TO THE NORTHERLY LINE OF SAID SECTION 13;

THENCE SOUTH 89°49'44" EAST A DISTANCE OF 51.59 FEET ALONG SAID NORTHERLY LINE TO A LINE THAT IS PARALLEL WITH AND DISTANT 50.00 FEET (MEASURED AT RIGHT ANGLES) EASTERLY OF SAID WESTERLY LINE;

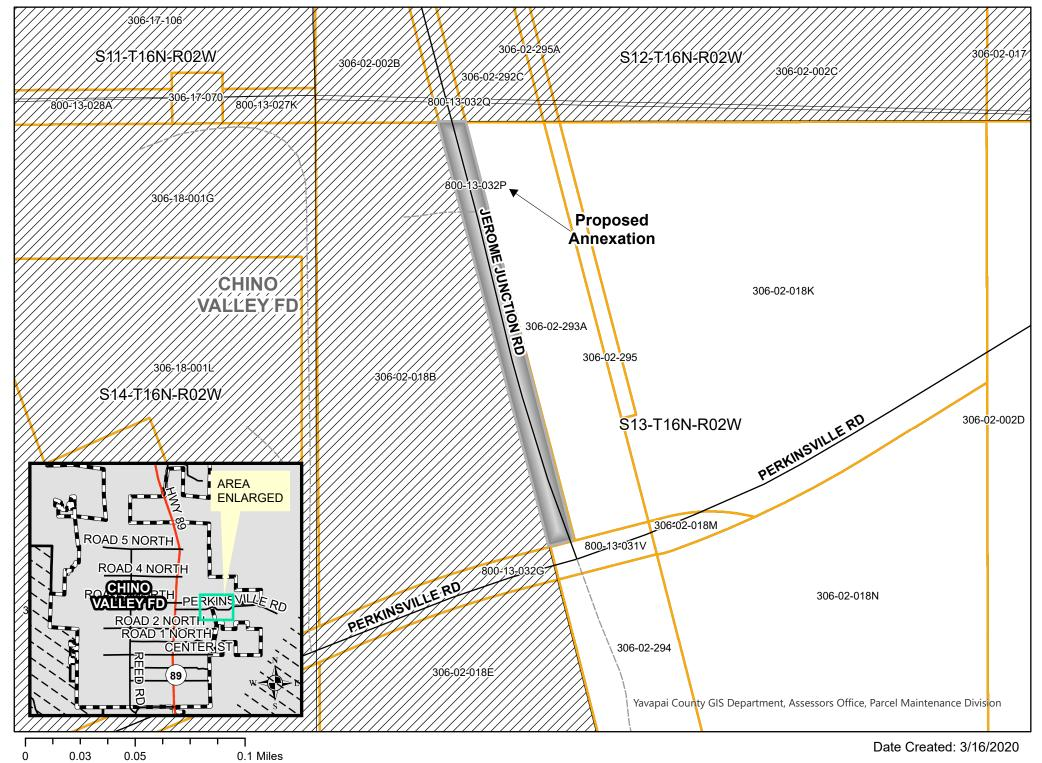
THENCE ALONG SAID PARALLEL LINE SOUTH 14°06'04" EAST A DISTANCE OF 851.34 FEET TO THE NORTHERLY LINE OF SAID PERKINSVILLE ROAD;

THENCE SOUTH 75°08'12" WEST A DISTANCE OF 50.00 FEET ALONG SAID NORTHERLY LINE TO THE **POINT OF BEGINNING.**

CONTAINING 42,902 S.F., OR 0.985 ACRES, MORE OR LESS.



EXHIBIT B



Date: 02-12-20

Dear Board Chairman,

As per A.R.S. § 48-262(H), I would like to request my property be annexed into the boundaries of the Central Yavapai Fire District.

My property is adjacent to your current boundaries and is more specifically described as:

Parcel #: 800-13	3-032P Section/Township/Range: Section 13 Township 16 North,
Physical Address: _	3-032P Section/Township/Range: Section 13 Township 16 North, Range 2 West of the Gila and Salt Rover Base and Morrdian
	Sall Miler Base and Meridian

I appreciate your consideration on this matter and look forward to hearing from you.

Print Name:	Ciecilia Grittman Town Manager
Mailing Address:	Town of Chino Vally 202 V. Stare Rts 89
-	Chino Valley, AZ 86323

Number of people living in this home:

A copy of the legal description of this property must be included with application. Please include exact legal description without a header, footer, title, page numbers, or other excess information.

Signature of Owner:	Juffer
F	or Office Use Only
Date Received:	By:
Is property contiguous to o	current CVFD boundaries?
Date Reviewed:	By:

Date Received:	By:	
Is property contigu	ous to current CVFD boundaries?	
Date Reviewed:	By:	

quadministration office annexations annex cyfd forms annex cyfd annex request single parcel docx