CENTRAL YAVAPAI FIRE DISTRICT - GENERAL FUND CHECK RECONCILIATION SEPTEMBER, 2020

Reconciliation:	
Beginning Balance:	\$ 793,469.87
Deposits:	\$ 38,918.81
Transfer Out - Fire Authority:	\$ (30,617.28)
Disbursements:	\$ -
Interest Paid on Tax Roll Corrections:	\$ -
Fire District Deposit	\$ 9,533.26
County Error: Trf Back In	\$ 330.00
Ending Balance:	\$ 811,634.66
Difference Between Balances:	\$ -

Bank Statement Balance:	
Balance Per Bank:	\$ 811,634.66
Outstanding Checks:	\$ -
Outstanding Deposits:	\$ -
Ending Balance:	\$ 811,634.66
G/L Ending Balance:	\$ 811,634.66
	\$ 811,634.66

Deposits Per Bank Statement:							
Real Estate Taxes:	\$	36,868.31					
Personal Property Taxes:	\$	1,171.28					
Fire District Assistance Tax:	\$	879.22					
Interest Income:	\$	-					
Transfer to CAFMA:	\$	30,617.28					
Fire District Deposits:	\$	9,533.26					
Interest Paid on Tax Roll Corrections:	\$	-					
County Error: Trf Back In	\$	330.00					
Ending Balance:	\$	79,399.35					

Bank Reconciliation Register:	
Checks From Accounts Payable:	\$ -
Checks From Payroll:	\$ -
Prior Period Adjustment:	
Total Checks:	\$ -
Deposits From Accounts Receivable:	\$ 9,533.26
Journal Entries From General Ledger:	\$ 69,866.09
Outstanding Transfer:	
Outstanding Deposit:	
Ending Balance:	\$ 79,399.35

Reconciliation Approved By:

Scott Freitag, Fire Chief

Reconciliation Reviewed By:

Reconciliation Prepared By:

David Tharp

avid There Assistant Chief of Administrat

David Tharp, Assistant Chief of Administration

Karen Butler

Karen Butler, Finance Specialist III

Digitally signed by David Tharp Date: 2020.10.19 14:35:47 -07'00'

Digitally signed by Scott Freitag

Date: 2020.10.19 17:34:05 -07'00'

Digitally signed by Karen Butler Date: 2020.10.13 13:00:22 -07'00'

General Fund Tax Collection Information

	FY 15-16	FY 16-17	FY 17-18	FY 18-19	FY 19-20	FY 20-21
Total Levy	\$13,284,318	\$14,116,233	\$16,282,904	\$16,529,780	\$17,960,663	\$19,423,017
Month	Collected	Collected	Collected	Collected	Collected	Collected
July	\$78,757	\$50,468	\$47,993	\$48,809	\$53,398	\$113,844
%	0.593%	0.358%	0.295%	0.295%	0.297%	0.586%
% To Date	0.5929%	0.3575%	0.2947%	0.2953%	0.2973%	0.5861%
August	\$33,291	\$26,519	\$25,442	\$29,028	\$18,645	\$21,440
%	0.251%	0.188%	0.156%	0.176%	0.104%	0.110%
% To Date	0.8435%	0.5454%	0.4510%	0.4709%	0.4011%	0.6965%
September	\$1,245,953	\$789,429	\$768,730	\$136,335	\$151,569	\$38,040
%	9.379%	5.592%	4.721%	0.825%	0.844%	0.196%
% To Date	10.2226%	6.1377%	5.1721%	1.2957%	1.2450%	0.8924%
October	\$4,753,774	\$3,589,494	\$6,179,209	\$6,735,649	\$7,842,869	\$0
%	35.785%	25.428%	37.949%	40.749%	43.667%	0.000%
% To Date	46.0074%	31.5659%	43.1211%	42.0442%	44.9119%	0.8924%
November	\$1,053,509	\$3,154,358	\$1,286,322	\$2,208,068	\$1,675,932	\$0
%	7.930%	22.346%	7.900%	13.358%	9.331%	0.000%
% To Date	53.9379%	53.9115%	51.0210%	55.4024%	54.2431%	0.8924%
December	\$847,617	\$896,697	\$987,194	\$1,064,960	\$1,336,392	\$0
%	6.3806%	6.3522%	6.0628%	6.4427%	7.4407%	0.0000%
% To Date	60.3185%	60.2637%	57.0837%	61.8450%	61.6837%	0.8924%
January	\$302,609	\$368,574	\$609,745	\$416,757	\$428,512	\$0
%	2.2779%	2.6110%	3.7447%	2.5212%	2.3858%	0.0000%
% To Date	62.5964%	62.8747%	60.8284%	64.3663%	64.0696%	0.8924%
February	\$351,342	\$394,891	\$350,747	\$328,790	\$452,992	\$0
%	2.6448%	2.7974%	2.1541%	1.9891%	2.5221%	0.0000%
% To Date	65.2412%	65.6721%	62.9825%	66.3554%	66.5917%	0.8924%
March	\$526,700	\$606,436	\$629,128	\$657,391	\$623,229	\$0
%	3.9648%	4.2960%	3.8637%	3.9770%	3.4700%	0.0000%
% To Date	69.2061%	69.9681%	66.8462%	70.3324%	70.0617%	0.8924%
April	\$3,444,316	\$3,343,070	\$3,414,235	\$3,987,889	\$4,164,352	\$0
%	25.9277%	23.6824%	20.9682%	24.1255%	23.1860%	0.0000%
% To Date	95.1337%	93.6506%	87.8145%	94.4579%	93.2476%	0.8924%
May	\$416,552	\$678,353	\$813,680	\$695,530	\$837,799	\$0
%	3.1357%	4.8055%	4.9971%	4.2077%	4.6646%	0.0000%
% To Date	98.2694%	98.4561%	92.8116%	98.6656%	97.9123%	0.8924%
June	\$200,523	\$183,806	\$187,184	\$220,679	\$201,547	\$0
%	1.5095%	1.3021%	1.1496%	1.3350%	1.1222%	0.0000%
% To Date	99.7789%	99.7582%	93.9612%	100.0006%	99.0344%	0.8924%
TOTALS	\$13,254,943	\$14,082,095	\$15,299,608	\$16,529,886	\$17,787,237	\$173,324
Delinquency	0.2211%	0.2418%	6.0388%	-0.0006%	0.9656%	99.1076%

FDAT Collection Information

Month Collected Coldected Collected Collected <thcolected< th=""> <thcolec< th=""><th></th><th>FY 15-16</th><th>FY 16-17</th><th>FY 17-18</th><th>FY 18-19</th><th>FY 19-20</th><th>FY 20-21</th></thcolec<></thcolected<>		FY 15-16	FY 16-17	FY 17-18	FY 18-19	FY 19-20	FY 20-21
July \$2,501 \$1,423 \$1,630 \$1,238 \$1,475 \$2,7 % 0.797% 0.453% 0.489% 0.371% 0.403% 0.692 August \$1,466 \$5661 \$5534 \$707 \$1,109 \$66 % 0.464% 0.211% 0.160% 0.212% 0.0335 0.16 % 0.464% 0.211% 0.160% 0.5835% 0.7050% 0.857 September \$26,332 \$8,777 \$12,654 \$3,182 \$7,941 \$8 % 8.389% 2.796% 3.797% 0.955% 2.166% 0.22 % To Date 9.6492% 3.4600% 4.4456% 1.5383% 2.8713% 1.077 October \$97,909 \$86,411 \$93,081 \$139,813 \$45,97,68 0.000 % 31.191% 27,528% 27,928% 41,949% 125,432% 0.000 % 10.8297% 23.9628% 12,717% 61,4482% 13.478% 1.077	Total Levy	\$313,900	\$313,900	\$333,290	\$333,290	\$366,547	\$400,000
% 0.797% 0.453% 0.489% 0.371% 0.403% 0.659 % To Date 0.7966% 0.4533% 0.4890% 0.3715% 0.4025% 0.692 August \$1,456 \$661 \$534 \$707 \$1,109 \$6 % To Date 1.2606% 0.6638% 0.6491% 0.5335% 0.7050% 0.857 September \$26,332 \$8,777 \$12,654 \$3,182 \$7,941 \$8 % 8.389% 2.796% 3.797% 0.955% 2.166% 0.222 % To Date 9.6492% 3.4600% 4.4456% 1.5333% 2.8713% 1.077 October \$97,909 \$86,411 \$93,081 \$139,813 \$459,768 0.00 % To Date 40.4405% 30.9882% 22.3935% 43.4476% 128.4354 0.000 % To Date 54.6697% 54.910% 54.717% 61.4482% 163.3478% 1.077 Neember \$20,201 \$24,923 \$21,663 \$25,143 <td< td=""><td>Month</td><td>Collected</td><td>Collected</td><td>Collected</td><td>Collected</td><td>Collected</td><td>Collected</td></td<>	Month	Collected	Collected	Collected	Collected	Collected	Collected
% To Date 0.7966% 0.4533% 0.4890% 0.3715% 0.4025% 0.6922 August \$1,456 \$661 \$534 \$707 \$1,109 \$6 % 0.464% 0.211% 0.160% 0.212% 0.303% 0.16 % To Date 1.2606% 0.6638% 0.6491% 0.5835% 0.7050% 0.857 September \$26,332 \$8,777 \$12,654 \$3,182 \$7,941 \$8 % 8.389% 2.796% 3.797% 0.955% 2.166% 0.22 % To Date 9.6492% 3.4600% 4.4456% 1.5383% 2.8713% 1.077 October \$97,909 \$86,411 \$93,081 \$139,813 \$459,768 % 31.191% 27.528% 22.3928% 12.833% 1.007 Norember \$443,410 \$75,219 \$74,651 \$59,861 \$128,454 % 13.8292% 22.39628% 64,977% 7.6250% 94,06566 0.000 <td>July</td> <td>\$2,501</td> <td>\$1,423</td> <td>\$1,630</td> <td>\$1,238</td> <td>\$1,475</td> <td>\$2,769</td>	July	\$2,501	\$1,423	\$1,630	\$1,238	\$1,475	\$2,769
August S1,456 S661 S534 S707 S1,109 S6 % 0.464% 0.211% 0.160% 0.212% 0.303% 0.16 % To Date 1.2606% 0.6638% 0.6491% 0.5835% 0.7050% 0.857 September S26,332 S8,777 S12,654 S3,182 S7,941 S8 % 0.8389% 2.796% 3.797% 0.955% 2.166% 0.22 % To Date 9.6492% 3.4600% 4.4456% 1.5383% 2.8713% 1.077 October S97,909 S86,411 S93,081 S139,813 S459,768 % 31.191% 27.528% 27.928% 41.949% 128.3035% 1.077 November \$43,410 S75,219 \$74,651 \$59,861 \$128,454 % 13.8292% 23.9628% 22.3983% 17.9606% 35.0443% 0.000 % To Date 54.6677% 54.9510% 54.717% 61.482% 163.478% <	%	0.797%	0.453%	0.489%	0.371%	0.403%	0.692
% 0.464% 0.211% 0.160% 0.212% 0.303% 0.16 % To Date 1.2606% 0.6638% 0.6491% 0.5835% 0.7050% 0.857 September \$26,332 \$8,777 \$12,654 \$3,182 \$7,941 \$8 % 8.339% 2.796% 3.797% 0.955% 2.166% 0.22 % To Date 9.6492% 3.4600% 4.4456% 1.5383% 2.8713% 1.077 October \$97,909 \$86,411 \$93,081 \$13,9,813 \$459,768 .0000 % 31.911% 27.528% 22.3928% 41.949% 125.432% 0.000 % To Date 40.8405% 30.9882% 32.3735% 43.4876% 128.3035% 1.077 November \$43,410 \$75,219 \$74,651 \$59,861 \$128,454 .0000 % 13.8292% 23.9628% 22.3983% 17.9606% 35.0443% 0.000 % To Date 54.6697% 54.9510% 54.7171% 61.482%	% To Date	0.7966%	0.4533%	0.4890%	0.3715%	0.4025%	0.6923
% To Date 1.2606% 0.6638% 0.6491% 0.5835% 0.7050% 0.857 September \$26,332 \$8,777 \$12,654 \$3,182 \$7,941 \$88 % 8.389% 2.796% 3.797% 0.955% 2.166% 0.222 % To Date 9.6492% 3.4600% 4.4455% 1.5383% 2.8713% 1.077 October \$97,909 \$86,411 \$93,081 \$139,813 \$459,768	August	\$1,456	\$661	\$534	\$707	\$1,109	\$662
September \$26,332 \$8,777 \$12,654 \$3,182 \$7,941 \$88 % 8.389% 2.796% 3.797% 0.955% 2.166% 0.22 % To Date 9.6492% 3.4600% 4.4456% 1.5383% 2.8713% 1.077 October \$97,909 \$86,411 \$93,081 \$139,813 \$459,768 0.00 % 31.191% 27.528% 27.928% 41.949% 128.432% 0.00 % To Date 40.8405% 30.9882% 32.3735% 43.4876% 128.3035% 1.077 November \$43,410 \$75,219 \$74,651 \$59,861 \$128.454 0.000 % To Date 54.6697% 54.9510% 54.717% 61.4482% 163.3478% 0.000 % To Date 520,201 \$24,923 \$21,663 \$25,413 (\$344,794) 0.000 % To Date 61.051% 62.8908% 61.2715% 69.0732% 69.2822% 1.077 January \$10,565 \$11,762 \$11,312	%	0.464%	0.211%	0.160%	0.212%	0.303%	0.166
% 8.389% 2.796% 3.797% 0.955% 2.166% 0.22 % To Date 9.6492% 3.4600% 4.4456% 1.5383% 2.8713% 1.077 October \$97,909 \$86,411 \$93,081 \$139,813 \$459,768 0.00 % 31.191% 27.528% 27.928% 41.949% 125.432% 0.00 % To Date 40.8405% 30.982% 32.3735% 43.4876% 128.3035% 1.077 November \$43,410 \$75,219 \$74,651 \$59,861 \$128,454 0.000 % To Date 54.6697% 54.9510% 54.7717% 61.4482% 163.3478% 1.077 December \$20,201 \$24,923 \$21,663 \$25,413 (\$344,794) 0.000 % To Date 61.0515% 61.2715% 60.0732% 69.282% 1.077 January \$10,565 \$11,762 \$11,312 \$11,149 \$11,446 1.077 % To Date 64.4709% 66.6378% 64.6554% 72.4183% <td>% To Date</td> <td>1.2606%</td> <td>0.6638%</td> <td>0.6491%</td> <td>0.5835%</td> <td>0.7050%</td> <td>0.8579</td>	% To Date	1.2606%	0.6638%	0.6491%	0.5835%	0.7050%	0.8579
% To Date 9.6492% 3.4600% 4.4456% 1.5383% 2.8713% 1.077 October \$97,909 \$86,411 \$93,081 \$139,813 \$459,768 0.00 % To Date 40.8405% 30.9882% 32.3735% 43.4876% 128.3035% 1.077 November \$43,410 \$75,219 \$74,651 \$59,861 \$128,454 0.000 % To Date 54.6697% 54.9510% 54.7717% 61.4482% 163.3478% 1.077 December \$20,201 \$24,923 \$21,663 \$25,413 (\$344,794) 0.000 % To Date 64.1051% 62.8908% 61.2715% 69.2822% 1.077 January \$10,565 \$11,762 \$11,312 \$11,149 \$11,446 % 3.3658% 3.7471% 3.3339% 3.3450% 3.1227% 0.000 % To Date 64.4709% 66.6378% 64.6654% 72.4183% 72.4049% 1.077 February \$7,946 \$8,291 \$8,056 \$7,409 <	September	\$26,332	\$8,777	\$12,654	\$3,182	\$7,941	\$87
October \$97,909 \$86,411 \$93,081 \$139,813 \$459,768 % 31.191% 27,528% 27,928% 41.949% 125,432% 0.00 % To Date 40.8405% 30.9882% 32.3735% 43.4876% 128.3035% 1.077 November \$43,410 \$75,219 \$74,651 \$59,861 \$128,454 0.000 % To Date 54.6697% 54.9510% 54.7717% 61.4482% 163.3478% 1.077 December \$20,201 \$24,923 \$21,663 \$25,413 (\$344,794) 1.077 % 6.4354% 7.9398% 6.4997% 7.6250% -94,0656% 0.000 % To Date 61.1051% 62.8908% 61.2715% 69.0732% 69.2822% 1.077 January \$10,565 \$11,762 \$11,312 \$11,149 \$11,446 1.077 % 3.3658% 3.7471% 3.3339% 3.3450% 3.1227% 0.000 % To Date 64.4709% 66.6378% 64.6654% 72.418	%	8.389%	2.796%	3.797%	0.955%	2.166%	0.220
% 31.191% 27.528% 27.928% 41.949% 125.432% 0.00 % To Date 40.8405% 30.9882% 32.3735% 43.4876% 128.3035% 1.077 November \$43,410 \$75,219 \$74,651 \$59,861 \$128,3035% 0.000 % 13.8292% 23.9628% 22.3983% 17.9606% 35.0443% 0.000 % To Date 54.6697% 54.9510% 54.7717% 61.4482% 163.3478% 1.077 December \$20,201 \$24,923 \$21,663 \$25,413 \$(\$344,794) \$(\$344,794) % 6.4354% 7.9398% 6.4997% 7.6250% -94.0656% 0.000 % To Date 61.1051% 62.8908% 61.2715% 69.0732% 69.2822% 1.077 January \$10,555 \$11,762 \$11,312 \$11,149 \$11,446 % 3.3658% 3.7471% 3.3393% 3.3450% 3.1227% 0.000 % To Date 64.4709% 66.6378% 64.6654%	% To Date	9.6492%	3.4600%	4.4456%	1.5383%	2.8713%	1.0777
% To Date 40.8405% 30.9882% 32.3735% 43.4876% 128.3035% 1.077 November \$43,410 \$75,219 \$74,651 \$59,861 \$128,454 % 13.8292% 23.9628% 22.3983% 17.9606% 35.0443% 0.000 % To Date 54.6697% 54.9510% 54.7717% 61.4482% 163.3478% 1.077 December \$20,201 \$24,923 \$21,663 \$25,413 (\$344,794) 0.000 % 6.4354% 7.9398% 6.4997% 7.6250% -94.0656% 0.000 % To Date 61.1051% 62.8908% 61.2715% 69.0732% 69.2822% 1.077 January \$10,565 \$11,762 \$11,312 \$11,149 \$11,446 0.000 % 33.658% 3.7471% 3.3939% 3.3450% 3.1227% 0.000 % To Date 64.4709% 66.6378% 64.6654% 72.4183% 72.4049% 1.077 February \$7,946 \$8,291 \$8,056 \$7,409 \$10,419 0.000 % To Date 67.0023% 69.2790% 67.0825%	October	\$97,909	\$86,411	\$93,081	\$139,813	\$459,768	\$
November \$43,410 \$75,219 \$74,651 \$59,861 \$12,84,54 % 13.8292% 23.9628% 22.3983% 17.9606% 35.0443% 0.000 % To Date 54.6697% 54.9510% 54.7717% 61.4482% 163.3478% 1.077 December \$20,201 \$24,923 \$21,663 \$25,413 (\$34,794) % 6.4354% 7.9398% 6.4997% 7.6250% -94.0556% 0.000 % To Date 61.1051% 62.8908% 61.2715% 69.0732% 69.2822% 1.077 January \$10,565 \$11,762 \$11,312 \$11,149 \$11,446 0.000 % 3.3658% 3.7471% 3.3939% 3.3450% 3.1227% 0.000 % To Date 64.4709% 66.6378% 64.6654% 72.4183% 72.4049% 1.077 February \$7,946 \$8,291 \$8,056 \$7,409 \$10,419 91.0419 91.0419 91.0419 91.0419 91.0419 91.077 91.077 91.0	%	31.191%	27.528%	27.928%	41.949%	125.432%	0.000
% 13.8292% 23.9628% 22.3983% 17.9606% 35.0443% 0.000 % To Date 54.6697% 54.9510% 54.7717% 61.4482% 163.3478% 1.077 December \$20,201 \$24,923 \$21,663 \$25,413 (\$344,794) % 6.4354% 7.9398% 6.4997% 7.6250% -94.0656% 0.000 % To Date 61.1051% 62.8908% 61.2715% 69.0732% 69.2822% 1.077 January \$10,565 \$11,762 \$11,312 \$11,149 \$11,446 9% 3.3658% 3.7471% 3.3939% 3.3450% 3.1227% 0.000 % To Date 64.4709% 66.6378% 64.6654% 72.4183% 72.4049% 1.077 February \$7,946 \$8,291 \$8,056 \$7,409 \$10,419 9 % 2.531% 2.641% 2.417% 2.223% 2.842% 0.00 % To Date 67.0023% 69.2790% 67.0825% 74.6413% 3.6452% 0.000	% To Date	40.8405%	30.9882%	32.3735%	43.4876%	128.3035%	1.0777
% To Date 54.6697% 54.9510% 54.7717% 61.4482% 163.3478% 1.077 December \$20,201 \$24,923 \$21,663 \$25,413 (\$344,794) % 6.4354% 7.9398% 6.4997% 7.6250% -94.0656% 0.000 % To Date 61.1051% 62.8908% 61.2715% 69.0732% 69.2822% 1.077 January \$10,565 \$11,762 \$11,312 \$11,149 \$11,446 % 3.3658% 3.7471% 3.3939% 3.3450% 3.1227% 0.000 % To Date 64.4709% 66.6378% 64.6654% 72.4183% 72.4049% 1.077 February \$7,946 \$8,291 \$8,056 \$7,409 \$10,419 % 2.531% 2.641% 2.417% 2.223% 2.84% 0.000 % To Date 67.0023% 69.2790% 67.0825% 74.6413% 3.6452% 0.000 % To Date 70.8307% 73.3051% 70.7354% 78.755	November	\$43,410	\$75,219	\$74,651	\$59,861	\$128,454	\$
December \$20,201 \$24,923 \$21,663 \$525,413 (\$344,794) % 6.4354% 7.9398% 6.4997% 7.6250% -94.0656% 0.000 % To Date 61.1051% 62.8908% 61.2715% 69.0732% 69.2822% 1.077 January \$10,565 \$11,762 \$11,312 \$11,149 \$11,446 % 3.3658% 3.7471% 3.3939% 3.3450% 3.1227% 0.000 % To Date 64.4709% 66.6378% 64.6654% 72.4183% 72.4049% 1.077 February \$7,946 \$8,291 \$8,056 \$7,409 \$10,419 9 % 2.531% 2.641% 2.417% 2.223% 2.842% 0.000 % To Date 67.0023% 69.2790% 67.0825% 74.6413% 75.2473% 1.077 March \$12,018 \$12,638 \$12,174 \$13,713 \$13,361 9 % 3.8284% 4.0261% 3.6528% 4.1143% 3.6452% 0.000	%	13.8292%	23.9628%	22.3983%	17.9606%	35.0443%	0.0000
% 6.4354% 7.9398% 6.497% 7.6250% 9.94.0656% 0.000 % To Date 61.1051% 62.8908% 61.2715% 69.0732% 69.2822% 1.077 January \$10,565 \$11,762 \$11,312 \$11,149 \$11,446 % 3.3658% 3.7471% 3.3939% 3.3450% 3.1227% 0.000 % To Date 64.4709% 66.6378% 64.6554% 72.4183% 72.4049% 1.077 February \$7,946 \$8,291 \$8,056 \$7,409 \$10,419 \$10,419 % 2.531% 2.641% 2.417% 2.223% 2.842% 0.00 % To Date 67.0023% 69.2790% 67.0825% 74.6413% 75.2473% 1.077 March \$12,018 \$12,638 \$12,174 \$13,713 \$13,361 \$10,77 March \$12,018 \$12,638 \$12,174 \$13,713 \$13,361 \$10,77 March \$12,018 \$12,638 \$12,174 \$13,713 \$13,361	% To Date	54.6697%	54.9510%	54.7717%	61.4482%	163.3478%	1.0777
% To Date 61.1051% 62.8908% 61.2715% 69.0732% 69.2822% 1.077 January \$10,565 \$11,762 \$11,312 \$11,149 \$11,446 % 3.3658% 3.7471% 3.3939% 3.3450% 3.1227% 0.000 % To Date 64.4709% 66.6378% 64.6654% 72.4183% 72.4049% 1.077 February \$7,946 \$8,291 \$8,056 \$7,409 \$10,419 0.000 % To Date 67.0023% 69.2790% 67.0825% 74.6413% 75.2473% 0.000 % To Date 67.0023% 69.2790% 67.0825% 74.6413% 75.2473% 1.077 March \$12,018 \$12,638 \$12,174 \$13,713 \$13,361 0.000 % 3.8284% 4.0261% 3.6528% 4.1143% 3.6452% 0.000 % 10.835,416 \$62,586 \$63,209 \$79,859 \$85,315 0.000 % 11.2825% 19.9382% 18.9651% 23.9607%	December	\$20,201	\$24,923	\$21,663	\$25,413	(\$344,794)	\$
January \$10,565 \$11,762 \$11,312 \$11,149 \$11,446 % 3.3658% 3.7471% 3.3939% 3.3450% 3.1227% 0.000 % To Date 66.4709% 66.6378% 64.654% 72.4183% 72.4049% 1.077 February \$7,946 \$8,291 \$80,566 \$7,409 \$10,419 % 2.531% 2.641% 2.417% 2.223% 2.842% 0.000 % To Date 67.0023% 69.2790% 67.0825% 74.6413% 75.2473% 1.077 March \$12,018 \$12,638 \$12,174 \$13,713 \$13,361 % 3.8284% 4.0261% 3.6528% 4.1143% 3.6452% 0.000 % To Date 70.8307% 73.3051% 70.7354% 78.7556% 78.8925% 1.077 April \$35,416 \$62,586 \$63,209 \$79,859 \$85,315 % 11.2825% 19.9382% 18.9651% 23.9607% 23.2754% 0	%	6.4354%	7.9398%	6.4997%	7.6250%	-94.0656%	0.0000
% 3.3658% 3.7471% 3.3939% 3.3450% 3.1227% 0.000 % To Date 64.4709% 66.6378% 64.6654% 72.4183% 72.4049% 1.077 February \$7,946 \$8,291 \$8,056 \$7,409 \$10,019 % 2.531% 2.641% 2.417% 2.223% 2.842% 0.000 % To Date 67.0023% 69.2790% 67.0825% 74.6413% 75.2473% 1.077 March \$12,018 \$12,638 \$12,174 \$13,713 \$13,361 93.8284% 4.0261% 3.6528% 4.1143% 3.6452% 0.000 % To Date 70.8307% 73.3051% 70.7354% 78.8756% 78.8925% 1.077 April \$35,416 \$62,586 \$63,209 \$79,859 \$85,315 93.2433% 89.7005% 102.1679% 1.077 May \$51,376 \$23,662 \$23,731 \$18,881 \$21,832 93.2433% 89.7005% 102.1679% 1.077 May \$51,376	% To Date	61.1051%	62.8908%	61.2715%	69.0732%	69.2822%	1.0777
% To Date 66.4.4709% 66.6378% 64.6554% 72.4183% 72.4049% 1.077 February \$7,946 \$8,291 \$8,056 \$7,409 \$10,419 % 2.531% 2.641% 2.417% 2.223% 2.842% 0.00 % To Date 67.0023% 69.2790% 67.0825% 74.6413% 75.2473% 1.077 March \$12,018 \$12,638 \$12,174 \$13,713 \$13,361 % 3.8284% 4.0261% 3.6528% 4.1143% 3.6452% 0.000 % To Date 70.8307% 73.3051% 70.7354% 78.7556% 78.8925% 1.077 April \$35,416 \$62,586 \$63,209 \$79,859 \$85,315 % 11.2825% 19.9382% 18.9651% 23.9607% 23.2754% 0.000 % To Date 82.1132% 93.2433% 89.7005% 102.1763% 10.077 May \$51,376 \$23,662 \$23,731 \$18,881 <td< td=""><td>January</td><td>\$10,565</td><td>\$11,762</td><td>\$11,312</td><td>\$11,149</td><td>\$11,446</td><td>\$</td></td<>	January	\$10,565	\$11,762	\$11,312	\$11,149	\$11,446	\$
February \$7,946 \$8,291 \$8,056 \$7,409 \$10,419 % 2.531% 2.641% 2.417% 2.223% 2.842% 0.00 % To Date 67.0023% 69.2790% 67.0825% 74.6413% 75.2473% 1.077 March \$12,018 \$12,638 \$12,174 \$13,713 \$13,361 % 3.8284% 4.0261% 3.6528% 4.1143% 3.6452% 0.000 % To Date 70.8307% 73.3051% 70.7354% 78.7556% 78.8925% 1.077 April \$35,416 \$62,586 \$63,209 \$79,859 \$85,315 % 11.2825% 19.9382% 18.9651% 23.9607% 23.2754% 0.000 % To Date 82.1132% 93.2433% 89.7005% 102.1763% 102.1679% 1.077 May \$51,376 \$23,662 \$23,731 \$18,881 \$21,832 % 16.3671% 7.5381% 7.1201% 5.6650% 5.9561% 0.000 <	%	3.3658%	3.7471%	3.3939%	3.3450%	3.1227%	0.0000
% 2.531% 2.641% 2.417% 2.223% 2.842% 0.00 % To Date 67.0023% 69.2790% 67.0825% 74.6413% 75.2473% 1.077 March \$12,018 \$12,638 \$12,174 \$13,713 \$13,361 % 3.8284% 4.0261% 3.6528% 4.1143% 3.6452% 0.000 % To Date 70.8307% 73.3051% 70.7354% 78.7556% 78.8925% 1.077 April \$35,416 \$62,586 \$63,209 \$79,859 \$85,315 0.000 % To Date 82.1132% 19.9382% 18.9651% 23.9607% 23.2754% 0.000 % To Date 82.1132% 93.2433% 89.7005% 102.1679% 1.077 May \$51,376 \$23,662 \$23,731 \$18.881 \$21,832 0.000 % To Date 98.4803% 100.7814% 96.8206% 108.3813% 108.1240% 1.077 June \$6,266 \$4,682 \$5,094 \$5,726 \$4,474 <	% To Date	64.4709%	66.6378%	64.6654%	72.4183%	72.4049%	1.0777
% To Date 67.0023% 69.2790% 67.0825% 74.6413% 75.2473% 1.077 March \$12,018 \$12,638 \$12,174 \$13,713 \$13,361	February	\$7,946	\$8,291	\$8,056	\$7,409	\$10,419	\$
March \$12,018 \$12,638 \$12,174 \$13,713 \$13,361 % 3.8284% 4.0261% 3.6528% 4.1143% 3.6452% 0.000 % To Date 70.8307% 73.3051% 70.7354% 78.7556% 78.8925% 1.077 April \$35,416 \$62,586 \$63,209 \$79,859 \$85,315 % 11.2825% 19.9382% 18.9651% 23.9607% 23.2754% 0.000 % To Date 82.1132% 93.2433% 89.7005% 102.1763% 102.1679% 1.077 May \$51,376 \$23,662 \$23,731 \$18,881 \$21,832 % 16.3671% 7.5381% 7.1201% 5.6650% 5.9561% 0.000 % To Date 98.4803% 100.7814% 96.8206% 108.3813% 108.1240% 1.077 June \$6,266 \$4,682 \$5,094 \$5,726 \$4,474 % 1.9962% 1.4916% 1.5285% 1.7181% 1.02206% 0.000 \$377 \$40,779<	%	2.531%	2.641%	2.417%	2.223%	2.842%	0.000
% 3.8284% 4.0261% 3.6528% 4.1143% 3.6452% 0.000 % To Date 70.8307% 73.3051% 70.7354% 78.7556% 78.8925% 1.077 April \$35,416 \$62,586 \$63,209 \$79,859 \$85,315 % 11.2825% 19.9382% 18.9651% 23.9607% 23.2754% 0.000 % To Date 82.1132% 93.2433% 89.7005% 102.7163% 102.1679% 1.077 May \$\$51,376 \$23,662 \$23,731 \$18,881 \$21,832 9.0000 0.000 % 102.1679% 1.077 May \$\$51,376 \$23,662 \$23,731 \$18,881 \$21,832 9.0000 \$0.000 \$0	% To Date	67.0023%	69.2790%	67.0825%	74.6413%	75.2473%	1.0777
% To Date 70.8307% 73.3051% 70.7354% 78.7556% 78.8925% 1.077 April \$35,416 \$62,586 \$63,209 \$79,859 \$\$85,315 \$\$ % 11.2825% 19.9382% 18.9651% 23.9607% 23.2754% 0.000 % To Date 82.1132% 93.2433% 89.7005% 102.7163% 102.1679% 1.077 May \$51,376 \$23,662 \$23,731 \$18,881 \$21,832 \$\$ % 16.3671% 7.5381% 7.1201% 5.6650% 5.9561% 0.000 % To Date 98.4803% 100.7814% 96.8206% 108.3813% 108.1240% 1.077 June \$6,266 \$4,682 \$5,994 \$5,726 \$4,474 \$\$ % 1.9962% 1.4916% 1.5285% 1.7181% 1.2206% 0.000 % To Date 100.4765% 102.2729% 98.3491% 110.0994% 109.3446% 1.077 TOTALS \$315,396 \$321,035 \$327,788 <t< td=""><td>March</td><td>\$12,018</td><td>\$12,638</td><td>\$12,174</td><td>\$13,713</td><td>\$13,361</td><td>\$</td></t<>	March	\$12,018	\$12,638	\$12,174	\$13,713	\$13,361	\$
April \$35,416 \$62,586 \$63,209 \$79,859 \$85,315 % 11.2825% 19.9382% 18.9651% 23.9607% 23.2754% 0.000 % To Date 82.1132% 93.2433% 89.7005% 102.7163% 102.1679% 1.077 May \$51,376 \$23,662 \$23,731 \$18,881 \$21,832 % 16.3671% 7.5381% 7.1201% 5.6650% 5.9561% 0.000 % To Date 98.4803% 100.7814% 96.8206% 108.3813% 108.1240% 1.077 June \$6,266 \$4,682 \$5,094 \$5,726 \$4,474 % 1.9962% 1.4916% 1.5285% 1.7181% 1.2206% 0.000 % To Date 100.4765% 102.2729% 98.3491% 110.09944% 109.3446% 1.077 TOTALS \$315,396 \$321,035 \$327,788 \$36,6950 \$400,799 \$4,3 Delinquency -0.4765% -2.2729% 1.6509% -10.09944%	%	3.8284%	4.0261%	3.6528%	4.1143%	3.6452%	0.0000
% 11.2825% 19.9382% 18.9651% 23.9607% 23.2754% 0.000 % To Date 82.1132% 93.2433% 89.7005% 102.7163% 102.1679% 1.077 May \$51,376 \$23,662 \$23,731 \$18.861 \$21,832 % 16.3671% 7.5381% 7.1201% 5.6650% 5.9561% 0.000 % To Date 98.4803% 100.7814% 96.8206% 108.3813% 108.1240% 1.077 June \$6,266 \$4,682 \$5,094 \$5,726 \$4,474 % 1.9962% 1.4916% 1.5285% 1.7181% 1.2206% 0.000 % To Date 100.4765% 102.2729% 98.3491% 110.0994% 109.3446% 1.077 TOTALS \$315,396 \$321,035 \$327,788 \$366,950 \$400,799 \$4,3 Delinquency -0.4765% -2.2729% 1.6509% -10.0994% -9.3446% 98.922	% To Date	70.8307%	73.3051%	70.7354%	78.7556%	78.8925%	1.0777
% To Date 82.1132% 93.2433% 89.7005% 102.7163% 102.1679% 1.077 May \$51,376 \$23,662 \$23,731 \$18,881 \$21,832 % 16.3671% 7.5381% 7.1201% 5.6650% 5.9561% 0.000 % To Date 98.4803% 100.7814% 96.8206% 108.3813% 108.1240% 1.077 June \$6,666 \$4,682 \$5,094 \$5,726 \$4,474 % 1.9962% 1.4916% 1.5285% 1.7181% 1.2206% 0.000 % To Date 100.4765% 102.2729% 98.3491% 110.0994% 109.3446% 1.077 TOTALS \$315,396 \$321,035 \$327,788 \$366,950 \$400,799 \$4,3 Delinquercy -0.4765% -2.2729% 1.6509% -10.0994% -9.3446% 98.922	April	\$35,416	\$62,586	\$63,209	\$79,859	\$85,315	\$
May \$51,376 \$23,662 \$23,731 \$18,881 \$21,832 % 16.3671% 7.5381% 7.1201% 5.6650% 5.9561% 0.000 % To Date 98.4803% 100.7814% 96.8206% 108.3813% 108.1240% 1.077 June \$6,266 \$4,682 \$5,094 \$5,726 \$4,474 % 1.9962% 1.4916% 1.5285% 1.7181% 1.2206% 0.000 % To Date 100.4765% 102.2729% 98.3491% 110.0994% 109.3446% 1.077 TOTALS \$315,396 \$321,035 \$327,788 \$366,950 \$400,799 \$4,3 Delinquency -0.4765% -2.2729% 1.6509% -10.0994% -9.3446% 98.922	%	11.2825%	19.9382%	18.9651%	23.9607%	23.2754%	0.0000
% 16.3671% 7.5381% 7.1201% 5.6650% 5.9561% 0.000 % To Date 98.4803% 100.7814% 96.8206% 108.3813% 108.1240% 1.077 June \$6,266 \$4,682 \$5,094 \$5,726 \$4,474 % 1.9962% 1.4916% 1.5285% 1.7181% 1.2206% 0.000 % To Date 100.4765% 102.2729% 98.3491% 110.0994% 109.3446% 1.077 TOTALS \$315,396 \$321,035 \$327,788 \$366,950 \$400,799 \$4,3 Delinquency -0.4765% -2.2729% 1.6509% -10.0994% -9.3446% 98.922	% To Date	82.1132%	93.2433%	89.7005%	102.7163%	102.1679%	1.0777
% To Date 98.4803% 100.7814% 96.8206% 108.3813% 108.1240% 1.077 June \$6,266 \$4,682 \$5,094 \$5,726 \$4,474 \$5,726 \$6,474 \$5,726 \$6,474 \$5,726 \$6,474 \$5,726 \$6,266 \$6,266 \$1,9962% \$1,4916% \$1,5285% \$1,7181% \$1,2206% \$0,000 \$6,776 \$6,266 \$6,2729% \$98,3491% \$110.0994% \$109,3446% \$1,077 TOTALS \$315,396 \$321,035 \$327,788 \$366,950 \$400,799 \$4,3 Delinquency -0.4765% -2.2729% 1.6509% -10.0994% -9.3446% 98,922	May	\$51,376	\$23,662	\$23,731	\$18,881	\$21,832	\$
June \$6,266 \$4,682 \$5,094 \$5,726 \$4,474 % 1.9962% 1.4916% 1.5285% 1.7181% 1.2206% 0.000 % To Date 100.4765% 102.2729% 98.3491% 110.0994% 109.3446% 1.077 TOTALS \$315,396 \$321,035 \$327,788 \$366,950 \$400,799 \$4,3 Delinquency -0.4765% -2.2729% 1.6509% -10.0994% -9.3446% 98.922	%	16.3671%	7.5381%	7.1201%	5.6650%	5.9561%	0.0000
% 1.9962% 1.4916% 1.5285% 1.7181% 1.2206% 0.000 % To Date 100.4765% 102.2729% 98.3491% 110.0994% 109.3446% 1.077 TOTALS \$315,396 \$321,035 \$327,788 \$366,950 \$400,799 \$4,3 Delinquency -0.4765% -2.2729% 1.6509% -10.0994% -9.3446% 98.922	% To Date	98.4803%	100.7814%	96.8206%	108.3813%	108.1240%	1.0777
% 1.9962% 1.4916% 1.5285% 1.7181% 1.2206% 0.000 % To Date 100.4765% 102.2729% 98.3491% 110.0994% 109.3446% 1.077 TOTALS \$315,396 \$321,035 \$327,788 \$366,950 \$400,799 \$4,3 Delinquency -0.4765% -2.2729% 1.6509% -10.0994% -9.3446% 98.922	June	\$6,266	\$4,682	\$5,094	\$5,726	\$4,474	\$
% To Date 100.4765% 102.2729% 98.3491% 110.0994% 109.3446% 1.077 TOTALS \$\$315,396 \$\$321,035 \$\$327,788 \$\$366,950 \$\$400,799 \$\$4,3 Delinquency -0.4765% -2.2729% 1.6509% -10.0994% -9.3446% 98.922				. ,			0.0000
Delinquency -0.4765% -2.2729% 1.6509% -10.0994% -9.3446% 98.922	% To Date						1.0777
Delinquency -0.4765% -2.2729% 1.6509% -10.0994% -9.3446% 98.922	TOTALS	\$315,396	\$321,035	\$327,788	\$366,950	\$400,799	\$4,31
	Delinquency	. ,					98.9223
	. ,	100 000000	100 00000	100 00000	100.0000%	100.0000%	100.0000

100.0000% 100.0000% 100.0000% 100.0000% 100.0000% 100.0000%

FDAT amount currently under review with County Treasurer's Office

FDAT amount corrected in December 2019 by County Treasurer's Office

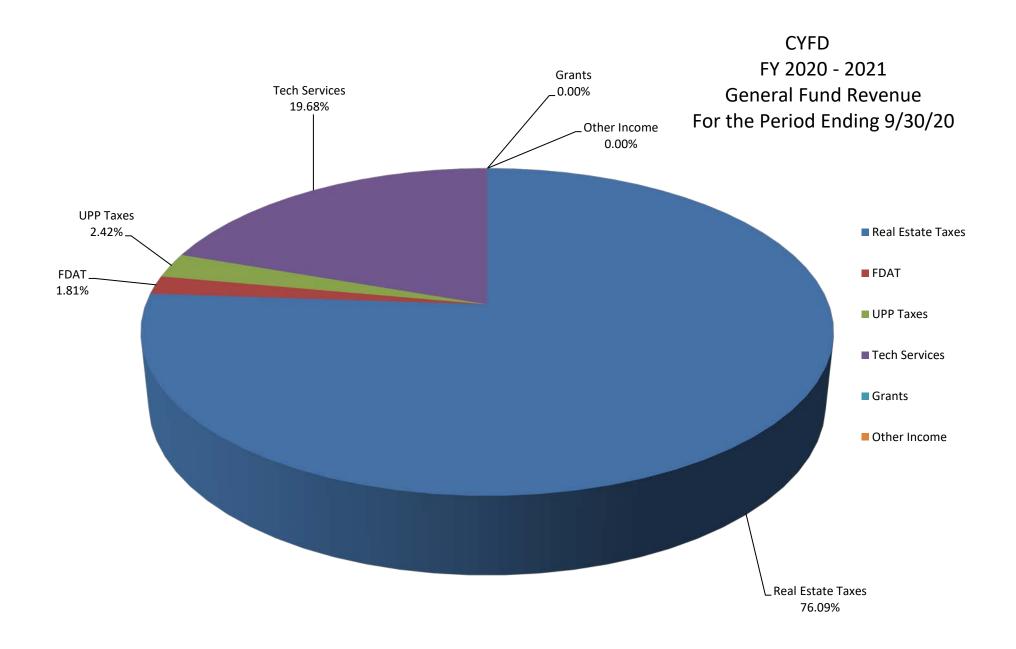


2020 - 2021 Cash Flow by Month : SEPTEMBER

[ACTUAL				PROJECTED							
•	July	Aug.	Sept.	Oct.	Nov.	Dec.	Jan.	Feb.	March	April	May	June
Revenues:												
Property Taxes	113,844	21,440	38,040	1,618,585	1,618,585	1,618,585	1,618,585	1,618,585	1,618,585	1,618,585	1,618,585	1,618,585
FDAT	2,769	662	879	33,333	33,333	33,333	33,333	33,333	33,333	33,333	33,333	33,333
Fee for Service	1,798	8,446	9,533	4,639	4,639	4,639	4,639	4,639	4,639	4,639	4,639	4,639
Interest Income	354	69	-	-	-	-	-	-	-	-	-	-
Grants	-	-	-	-	-	-	-	-	-	-	-	-
Misc. Non Levy	-	-	-	-	-	-	-	-	-	-	-	-
RevenueTotals:	118,766	30,617	48,452	1,656,557	1,656,557	1,656,557	1,656,557	1,656,557	1,656,557	1,656,557	1,656,557	1,656,557
Expenditures:												
Audit/Accounting, Election, Legal, Fire Board Expenses	2,048	-	-	7,792	7,792	7,792	7,792	7,792	7,792	7,792	7,792	7,792
Fire Authority Funding	224,466	118,766	30,617	1,647,099	1,647,099	1,647,099	1,647,099	1,647,099	1,647,099	1,647,099	1,647,099	1,647,099
Miscellaneous	7	338	(330)					(265)	46	11	-	
ExpenditureTotals:	226,520	119,105	30,287	1,654,890	1,654,890	1,654,890	1,654,890	1,654,626	1,654,937	1,654,901	1,654,890	1,654,890
Monthly Net Cash	(107,754)	(88,487)	18,165	1,667	1,667	1,667	1,667	1,931	1,620	1,656	1,667	1,667
Cumulative Net Cash	(107,754)	(196,241)	(178,076)	(176,410)	(174,743)	(173,076)	(171,410)	(169,478)	(167,858)	(166,202)	(164,535)	(162,869)
Cash Balance No Carryover	-	-	-	-	-	-	-	-	-	-	-	-
	-	-	-	-	-	-	-	-	-	-	-	-

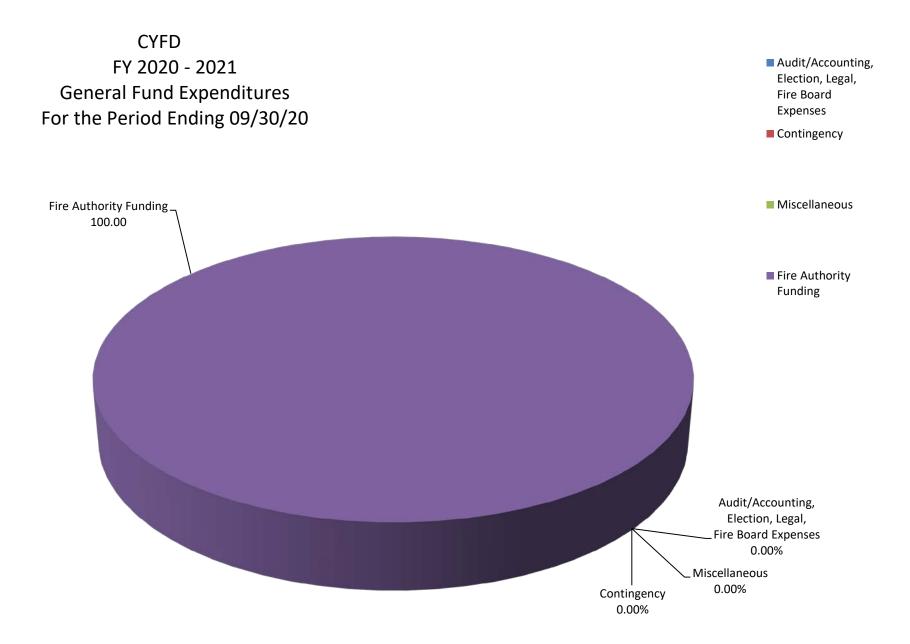
CENTRAL YAVAPAI FIRE DISTRICT REVENUE GRAPH DATA

	SEPTEMBER, 2020		YTD	
	R	evenue	Budget	%
Real Estate Taxes	\$	36,868	\$ 19,423,017	76.09
FDAT	\$	879	\$ 400,000	1.81
UPP Taxes	\$	1,171	\$ -	2.42
Tech Services	\$	9,533	\$ 55,668	19.68
Grants	\$	-	\$ -	0.00
Other Income	\$	-	\$ -	0.00
TOTALS:	\$	48,452	\$ 19,878,685	100.00



CENTRAL YAVAPAI FIRE DISTRICT EXPENSE GRAPH DATA

	SEPTEMBER, 2020		YTD	
		Expense	Budget	%
Audit/Accounting, Election, Legal, Fire Board Expenses	\$	-	\$ 93,500	0.00
Contingency	\$	-	\$ 20,000	0.00
Miscellaneous	\$	-		0.00
Fire Authority Funding	\$	30,617	\$ 19,765,185	100.00
TOTAL:	\$	30,617	\$ 19,878,685	100.00



GENERAL FUND - SEPTEMBER, 2020

Real Estate Taxes:	s	36,868.31	
UPP Taxes:	\$	1,171.28	
FDAT:	\$	879.22	
Interest Received:	\$	-	
Fire District Deposits:	\$	9,533.26	
Other: Transfer In *	\$	330.00	
TOTAL:	\$	48,782.07	

Transferred to CAFMA:	\$	30,617.28	
-----------------------	----	-----------	--

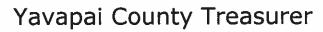
*County Error Check #75746 Paid on 8/4/20 in the amount of \$330.00 to US Bank for paying agent fees should have been paid out of CYFD BDS account and not CYFD General Fund. Do not transfer \$330.00 of this income to CAFMA.



Monthly Statement

Date Range: 9/1/2020 to 9/30/2020

Central Yavapai Fire Dist - General Fund Fund: 6060040000



Monthly Statement

Account	Period	YTD		
6060040000	Central Yavapai Fire Di	st GF		
Begin Balance:	793,469.87	989,851.12		
Income:	48,782.07	198,165.62		
LOC Advance:	.00	.00		
Expense:	(30,617.28)	(376,382.08)	LOC:	.00
LOC Payments:	.00	.00	Warrants Outstanding:	.00
Cash Balance:	811,634.66	811,634.66	End:	811,634.66

·····	Monthly Statem			
Source Coo	e Description		MTDAmount	YTDAmount
5060040000 Centra	l Yavapai Fire Dist GF B	eginning Balance:	793,469.87	989,851.12
11100.2013	2013 Real Estate Taxes		.00	3.74
11100.2014	2014 Real Estate Taxes		.00	3.80
11100.2015	2015 Real Estate Taxes		.00	3.98
11100.2016	2016 Real Estate Taxes		.00	1.88
11100.2017	2017 Real Estate Taxes		.00	
11100.2018	2018 Real Estate Taxes		.00	
11100.2019	2019 Real Estate Taxes		18,847.59	
11100.2020	2020 Real Estate Taxes		18,020.72	and the second s
12100.2011	2011 Personal Property Taxes		.00	
12100.2012	2012 Personal Property Taxes		1.94	3.45
12100.2014	2014 Personal Property Taxes		31.36	81.29
12100.2015	2015 Personal Property Taxes		32.30	32.30
12100.2016	2016 Personal Property Taxes		32.15	
12100.2017	2017 Personal Property Taxes		173.11	242.13
12100.2018	2018 Personal Property Taxes		183.64	1,115.56
12100.2019	2019 Personal Property Taxes		716.78	5,865.72
37122.0	Fire District Deposit		9,533.26	19,777.44
37150.0	FDAT Distributions		879.22	4,310.95
38108.0	Interest on Investments Charles Schwat)	.00	252.06
38109.0	Interest on Investments St Treas		.00	170.96
7376.0	Transfer in		330.00	330.00
90002.0	Interest Pd on Tax Roll Corrections		.00	(14.74)
91032.0	Warrants Redeemed		.00	(2,187.50)
91702.0	Transfer out		(30,617.28)	
92185.0	Paying Agent Fees		.00	
		Ending Balance:	811,634.66	811,634.66
	Monthly State	ment Detail		
Date Notes		Doc #		Amount C/D



Monthly Statement

100.2019	9 2019 Real Estate Taxes		Source Code Total: 18,8	47.59
09/01	Tax Distribution	0	166.31	С
09/02	Tax Distribution	0	103.83	С
09/02	Tax Distribution	0	1,468.41	С
	Tax Distribution	0	1,620.76	С
09/03	Tax Distribution	0	189.61	С
09/04	Tax Distribution	0	115.86	С
09/08	Tax Distribution	0	9.59	С
09/08	Tax Distribution	0	76.23	С
09/08	Tax Distribution	0	.71	С
09/09	Tax Distribution	0	809.06	С
09/10	Tax Distribution	0	64.26	С
09/11	Tax Distribution	0	490.45	С
09/11	Tax Distribution	0	49.72	С
09/14	Tax Distribution	0	10.74	С
09/14	Tax Distribution	0	449.11	С
09/15	Tax Distribution	0	594.76	С
09/15	Tax Distribution	0	71.90	С
09/16	Tax Distribution	0	66.32	С
09/16	Tax Distribution	0	1,610.84	С
09/17	Tax Distribution	0	189.56	С
09/17	Tax Distribution	0	89.70	С
09/18	Tax Distribution	0	.47	С
09/18	Tax Distribution	0	696.25	С
09/21	Tax Distribution	0	90.03	С
09/21	Tax Distribution	0	1,442.72	С
09/22	Tax Distribution	0	10.13	С
09/22	Tax Distribution	0	4,956.36	С
09/23	Tax Distribution	0	1.62	С
09/24	Tax Distribution	0	46.21	С
09/24	Tax Distribution	0	11.03	С
09/25	Tax Distribution	0	273.72	С
09/25	Tax Distribution	0	445.66	С
09/28	Tax Distribution	0	(112.99)	С
09/28	Tax Distribution	0	30.44	С
09/28	Tax Distribution	0	403.76	С
	Tax Distribution	0	949.18	С
	Tax Distribution	0	254.94	С
•	Tax Distribution	0	142.10	С
	Tax Distribution	0	64.43	С
	Tax Distribution	0	23.86	С
	Tax Distribution	0	869.94	С



Monthly Statement

	Source Code Total: 18,0		020 2020 Real Estate Taxes	
C	3.86	0	28 Tax Distribution	
C	797.66	0	28 Tax Distribution	
	288.48	0	29 Tax Distribution	09/29
С	1,573.24	0	29 Tax Distribution	09/29
С	5,167.86	0	30 Tax Distribution	09/30
	6,462.18	0	30 Tax Distribution	09/30
	3,727.44	0	30 Tax Distribution	09/30
	Source Code Total		012 2012 Personal Property Taxes	12100.201
С	1.94	0	08 Tax Distribution	09/08
	Source Code Total:		2014 2014 Personal Property Taxes	12100.201
С	31.36	0	14 Tax Distribution	09/14
32.30	Source Code Total:		2015 2015 Personal Property Taxes	12100.201
С	32.30	0	14 Tax Distribution	09/14
1	Source Code Total:		2016 2016 Personal Property Taxes	12100.201
	32.15	0	14 Tax Distribution	09/14
173.1	Source Code Total: 1		2017 2017 Personal Property Taxes	12100.201
С	74.24	0	11 Tax Distribution	09/11
С	32.65	0	14 Tax Distribution	09/14
С	66.22	0	23 Tax Distribution	09/23
183.64	Source Code Total: 1		2018 2018 Personal Property Taxes	12100.201
С	10.36	0	01 Tax Distribution	09/01
С	74.28	0	11 Tax Distribution	09/11
С	32.52	0	14 Tax Distribution	09/14
С	66.48	0	23 Tax Distribution	09/23
716.7	Source Code Total: 7		2019 2019 Personal Property Taxes	12100.201
С	11.78	0	'01 Tax Distribution	
С	6.03	0	'04 Tax Distribution	09/04
С	80.06	0	'08 Tax Distribution	
С	21.10	0	'08 Tax Distribution	
С	240.96	0	11 Tax Distribution	
С	174.45	0	/14 Tax Distribution	
С	99.42	0	/16 Tax Distribution	
С	12.64	0	/17 Tax Distribution	
С	.01	0	/18 Tax Distribution	
С	70.33	0	/23 Tax Distribution	
533.2	Source Code Total: 9,		0 Fire District Deposit	
С	4,766.63	0	01 CENTRAL YAVAPAI FIRE/CK 3323450611 AT&T	
С	4,766.63	0	/29 CENTRAL YAVAPAI FIRE/AT&T	
879.2	Source Code Total: 8	_	0 FDAT Distributions	
C	13.27	0	/01 Fire Dist Assistance Tax 0.144320	
С	28.58	0	/02 Fire Dist Assistance Tax 0.144320	
С	53.75	0	/03 Fire Dist Assistance Tax 0.144320	



Monthly Statement

	6060040000 Cent	ral Yavapai Fire Dis	t GF Ending Balance: 811,6	34.6
09/28 Trar	nsfer per request dated 9/22/20	0	(30,617.28)	D
91702.0 Transf	er out		Source Code Total: (30,6)	
09/18 Chk	pd from gen account -xfer to correct error	0	330.00	С
7376.0 Transfe	r in		Source Code Total: 3	
09/30 Fire	Dist Assistance Tax 0.144320	0	297.55	С
09/29 Fire	Dist Assistance Tax 0.144320	0	60.07	С
09/28 Fire	Dist Assistance Tax 0.144320	0	30.17	С
09/25 Fire	Dist Assistance Tax 0.144320	0	107.54	С
	Dist Assistance Tax 0.144320	0	13.66	С
	Dist Assistance Tax 0.144320	0	8.36	С
	Dist Assistance Tax 0.144320	0	31.17	С
	Dist Assistance Tax 0.144320	0	27.32	С
	Dist Assistance Tax 0.144320	0	6.14	С
	Dist Assistance Tax 0.144320	0	11.75	С
	Dist Assistance Tax 0.144320	0	30.66	С
	Dist Assistance Tax 0.144320	0	11.18	С
	Dist Assistance Tax 0.144320	0	29.28	С
	Dist Assistance Tax 0.144320	0	23.52	c
	Dist Assistance Tax 0.144320	0	12.01	С
	Dist Assistance Tax 0.144320	0	27.31	c
	Dist Assistance Tax 0.144320 Dist Assistance Tax 0.144320	0	28.97 26.96	C C

Bank Reconciliation Summary

For the Bank Statement ending: 9/30/2020

BANK CONTROL ID: CYFD - GENERAL FUND	DESC: GENERAL FUND	ACCOUNT NO: 1100
Beginning Balance:	09/01/20	\$793,469.87
Deposits and Credits:		\$48,782.07
Checks and Charges:		(\$30,617.28)
Adjustments:		\$0.00
Ending Balance Per Reconciliation:		\$811,634.66
Ending Balance Per Bank Statement:	09/30/20	\$811,634.66
* Outstanding Deposits and Credits:	09/30/20	\$0.00
* Outstanding Checks and Charges:	09/30/20	\$0.00
Ending Book Balance:	09/30/20	\$811,634.66

BR Checks and Charges Cleared

For the Bank Statement ending: 9/30/20

CYFD	General Fund	Gen	eral Fund		1100
Date	Document	Description	Module	Company	Amount
09/30/20	Cash With Yav Cty	Fire Authority Funding 9/30/20	GL	CYFD	\$30,617.28
			TOTAL CHECKS ANI	D CHARGES CLEARED:	\$30,617.28

BR Checks and Charges Outstanding

For the Bank Statement ending:

 Date
 Document
 Description
 Module
 Company

TOTAL CHECKS AND CHARGES OUTSTANDING:

Amount

BR Deposits and Credits Cleared

For the Bank Statement ending: 9/30/20

CYFD	General Fund		1100		
Date	Document	Description	Module	Company	Amount
09/16/20	5109	Deposit	AR	CYFD	\$4,766.63
09/29/20	5111	Deposit	AR	CYFD	\$4,766.63
09/30/20	Cash With Yav Cty	Tax Revenue September, 2020	GL	CYFD	\$38,918.81
09/30/20	Cash With Yav Cty	County Treasurer Error Correct	GL	CYFD	\$330.00
			TOTAL DEPOSITS AI	ND CREDITS CLEARED:	\$48,782.07

Page: 1

BR Deposits and Credits Outstanding

For the Bank Statement ending:

Date	Document	Description	Module	Company	Amount

TOTAL DEPOSITS AND CREDITS OUTSTANDING:

Bank Reconciliation Register

Document Number	Date	BR Status	Void?	Description	Date Cleared	Amount			
MODULE: DEPOSITS FRO	MODULE: DEPOSITS FROM ACCOUNTS RECEIVABLE								
BANK CONTROL ID: CYFD	- GENERAL FUND								
5109	09/16/20	Marked	No	Deposit	10/13/20	\$4,766.63			
5111	09/29/20	Marked	No	Deposit	10/13/20	\$4,766.63			
					SUB TOTAL FOR BANK:	\$9,533.26			
					TOTAL FOR MODULE:	\$9,533.26			
MODULE: JOURNAL ENTI	RIES FROM GEN	ERAL LEDGEF	ર						
BANK CONTROL ID: CYFD	- GENERAL FUND								
Cash With Yav Cty	09/30/20	Marked	No	Fire Authority Funding 9/30/20	10/13/20	\$30,617.28			
Cash With Yav Cty	09/30/20	Marked	No	Tax Revenue September, 2020	10/13/20	\$38,918.81			
Cash With Yav Cty	09/30/20	Marked	No	County Treasurer Error Correct	10/13/20	\$330.00			
					SUB TOTAL FOR BANK:	\$69,866.09			
					TOTAL FOR MODULE:	\$69,866.09			

BR Adjustments Report

For the Bank Statement ending:

Date	Document	Description	GL Account	Offset Amt	Adj. Amt

DOCUMENT:

ADJUSTMENT DOCUMENT " TOTAL:

TOTAL FOR ALL ADJUSTMENTS:

Income Statement

(Original Budget to Actual Comparison) For the period of 9/1/2020 Through 9/30/2020

			Current Period	I			Year To Da	ite	
	Account	Actual	Budget	Variance	%	Actual	Budget	Variance	%
<u>Revenues</u>									
Real Estate Tax	40000000	\$36,868.31	\$0.00	\$36,868.31	0.0%	\$17,498,054.47	\$19,423,017.00	\$(1,924,962.53)	(9.9)%
Personal Property Tax	410000000	1,171.28	0.00	1,171.28	0.0	309,115.20	0.00	309,115.20	0.0
Fire District Assistance Tax	420000000	879.22	0.00	879.22	0.0	405,110.31	400,000.00	5,110.31	1.3
Cell Tower Lease Revenue	477500000	9,533.26	0.00	9,533.26	0.0	103,098.64	55,668.00	47,430.64	85.2
Interest Income-General Fund	49000000	0.00	0.00	0.00	0.0	38,875.45	0.00	38,875.45	0.0
Misc. Income	51000000	0.00	0.00	0.00	0.0	162,500.00	0.00	162,500.00	0.0
Communications Contracting Revenue	514041000	0.00	0.00	0.00	0.0	(41,660.60)	0.00	(41,660.60)	0.0
Net Revenues		\$48,452.07	\$0.00	\$48,452.07	0.0 %	\$18,475,093.47	\$19,878,685.00	\$(1,403,591.53)	(7.1)%
Personnel Expenses									
Fire Authority Funding	670010000	\$30,617.28	\$0.00	\$(30,617.28)	0.0%	\$18,054,109.13	\$19,765,185.00	\$1,711,075.87	8.7%
Total Personnel Expenses		\$30,617.28	\$0.00	\$(30,617.28)	0.0 %	\$18,054,109.13	\$19,765,185.00	\$1,711,075.87	8.7 %
Service Expenses									
Audit & Accounting	640010000	\$0.00	\$0.00	\$0.00	0.0%	\$7,033.75	\$7,500.00	\$466.25	6.2%
Other Prof Services/Admin	640510000	0.00	0.00	0.00	0.0	0.00	80,000.00	80,000.00	100.0
Legal Services - Routine	641010000	0.00	0.00	0.00	0.0	3,917.50	5,000.00	1,082.50	21.7
Legal Services - Non-Routine	641010600	0.00	0.00	0.00	0.0	13,216.45	0.00	(13,216.45)	0.0
Fire Board Expenses	644110000	0.00	0.00	0.00	0.0	512.12	1,000.00	487.88	48.8
Misc/Admin	661010000	(330.00)	0.00	330.00	0.0	71.69	0.00	(71.69)	0.0
Total Service Expenses		\$(330.00)	\$0.00	\$330.00	0.0 %	\$24,751.51	\$93,500.00	\$68,748.49	73.5 %
Total Expenses		\$30,287.28		\$(30,287.28)		\$18,078,860.64	\$19,858,685.00	\$1,779,824.36	9.0%
Income (Loss) from Operations	5	\$18,164.79	\$0.00	\$18,164.79	0.0%	\$396,232.83	\$20,000.00	\$376,232.83	1881.2%
Contingency									
Funded Contingency/Admin	780010000	\$0.00	\$0.00	\$0.00	0.0%	\$0.00	\$(20,000.00)	\$20,000.00	100.0%
Total Contingency		\$0.00	\$0.00	\$0.00	0.0 %	\$0.00	\$(20,000.00)	\$20,000.00	100.0 %
Net Income (Loss)	—	\$18,164.79	\$0.00	\$18,164.79	0.0%	\$396,232.83	\$0.00	\$396,232.83	0.0%
. ,									

10/13/20 12:36:54 PM

CENTRAL YAVAPAI FIRE DISTRICT

Balance Sheet

As of 9/30/2020

Assets

Current Assets		
Cash with Yavapai County	\$811,634.66	
Taxes Receivable	328,820.73	
Total Current Assets	\$1,140,	455.39
Total Assets	\$1,140,	455.39
	Liabilities and Net Assets	
Current Liabilities		
Accounts Payable	\$2,048.00	
Deferred Revenue	200,686.73	
CAFMA accounts payable	224,466.00	
Total Current Liabilities	\$427,	200.73
Total Liabilities	\$427,	200.73
Net Assets		
Fund Balance	\$317,021.83	
Current Year Net Assets	396,232.83	
Total Net Assets	713,	254.66
Total Liabilities and Net Assets	\$1,140,	455.39

10/13/20 12:37:57 PM

CENTRAL YAVAPAI FIRE DISTRICT

GL Account Ledger - Detail By Period

9/1/2020 through 9/30/2020

Batch	Journal	Entry #	Date	Job	Document	Description	Debits	Credits	Balance
1100.0.0.000			CASH WIT	TH YAVAPAI CO	UNTY				\$793,469.87
4832	CR	1489031	09/16/20		3323450611	AT&T MOBILITY, LLC -	4,766.63	-	798,236.50
4844	CR	1489069	09/29/20		3323503298	AT&T MOBILITY, LLC -	4,766.63	-	803,003.13
4840	А	1489058	09/30/20		Cash With Yav Cty	Fire Authority Funding 9/30/20	-	30,617.28	772,385.85
4841	А	1489059	09/30/20		Cash With Yav Cty	Tax Revenue September, 2020	38,918.81	-	811,304.66
4842	А	1489063	09/30/20		Cash With Yav Cty	County Treasurer Error Correction	330.00	-	811,634.66
						CASH WITH YAVAPAI COUNTY TOTALS:	\$48,782.07	\$30,617.28	\$811,634.66
						TOTAL OF LEDGER:	\$48,782.07	\$30,617.28	\$811,634.66

10/13/20 12:38:04 PM

GL Trial Balance Worksheet

For The Period of 9/1/2020 through 9/30/2020

			Balances				
Account	Description		Beginning	Debits	Credits	Ending	Adjustments
1100.0.0.000	Cash with Yavapai County		\$793,469.87	\$48,782.07	\$30,617.28	\$811,634.66	
		TOTALS:	\$793,469.87	\$48,782.07	\$30,617.28	\$811,634.66	