CENTRAL YAVAPAI FIRE DISTRICT - GENERAL FUND CHECK RECONCILIATION JULY, 2021

Reconciliation:	
Beginning Balance:	\$ 688,666.28
Deposits:	\$ 93,829.21
Transfer Out - Fire Authority:	\$ (338,827.43)
Disbursements:	\$ (562.50)
Interest Paid on Tax Roll Corrections:	\$ (4.57)
Fire District Deposit	\$ 4,766.63
County Adjustment:	\$ -
Ending Balance:	\$ 447,867.62
Difference Between Balances:	\$ -

Bank Statement Balance:	
Balance Per Bank:	\$ 447,867.62
Outstanding Checks:	\$ -
Outstanding Deposits:	
Ending Balance:	\$ 447,867.62
G/L Ending Balance:	\$ 447,867.62

\$	447,867.62

Deposits Per Bank Statement:	
Real Estate Taxes:	\$ 83,923.53
Personal Property Taxes:	\$ 7,795.38
Fire District Assistance Tax:	\$ 1,870.74
Interest Income:	\$ 239.56
Transfer to CAFMA:	\$ 338,827.43
Fire District Deposits:	\$ 4,766.63
Interest Paid on Tax Roll Corrections:	\$ 4.57
County Adjustment:	\$ -
Ending Balance:	\$ 437,427.84

Bank Reconciliation Register:	
Checks From Accounts Payable:	\$ 562.50
Prior Period Adjustment:	
Other:	
Total Checks:	\$ 562.50
Deposits From Accounts Receivable:	\$ 4,766.63
Journal Entries From General Ledger:	\$ 432,661.21
Outstanding Transfer:	
Outstanding Deposit:	
Ending Balance:	\$ 437,427.84

Reconciliation Approved By:	
Reconciliation Approved by.	

Scott Freitag

Scott Freitag, Fire Chief

Reconciliation Reviewed By:

Dave Tharp

Digitally signed by Dave Tharp Date: 2021.08.17 05:54:56 -07'00'

Date: 2021.08.17 13:15:24 -07'00'

Digitally signed by Scott Freitag

David Tharp, Assistant Chief of Administration

Reconciliation Prepared By:

Karen Butler Mauldin Digitally signed by Karen Butler Mauldin Date: 2021.08.12 14:31:08 -07'00'

Karen Butler Mauldin, Finance Manager

General Fund Tax Collection Information

	FY 16-17	FY 17-18	FY 18-19	FY 19-20	FY 20-21	FY 21-22
Total Levy	\$14,116,233	\$16,282,904	\$16,529,780	\$17,960,663	\$19,423,017	\$21,044,253
Month	Collected	Collected	Collected	Collected	Collected	Collected
July	\$50,468	\$47,993	\$48,809	\$53,398	\$113,844	\$91,719
%	0.358%	0.295%	0.295%	0.297%	0.586%	0.4369
% To Date	0.3575%	0.2947%	0.2953%	0.2973%	0.5861%	0.4358%
August	\$26,519	\$25,442	\$29,028	\$18,645	\$21,440	\$0
%	0.188%	0.156%	0.176%	0.104%	0.110%	0.0009
% To Date	0.5454%	0.4510%	0.4709%	0.4011%	0.6965%	0.43589
September	\$789,429	\$768,730	\$136,335	\$151,569	\$38,040	\$0
%	5.592%	4.721%	0.825%	0.844%	0.196%	0.0009
% To Date	6.1377%	5.1721%	1.2957%	1.2450%	0.8924%	0.4358
October	\$3,589,494	\$6,179,209	\$6,735,649	\$7,842,869	\$7,733,468	\$0
%	25.428%	37.949%	40.749%	43.667%	39.816%	0.0009
% To Date	31.5659%	43.1211%	42.0442%	44.9119%	40.7084%	0.43589
November	\$3,154,358	\$1,286,322	\$2,208,068	\$1,675,932	\$2,373,821	\$
%	22.346%	7.900%	13.358%	9.331%	12.222%	0.0009
% To Date	53.9115%	51.0210%	55.4024%	54.2431%	52.9301%	0.43589
December	\$896,697	\$987,194	\$1,064,960	\$1,336,392	\$1,753,590	\$0
%	6.3522%	6.0628%	6.4427%	7.4407%	9.0284%	0.0000
% To Date	60.2637%	57.0837%	61.8450%	61.6837%	61.9585%	0.43589
January	\$368,574	\$609,745	\$416,757	\$428,512	\$450,460	\$0
%	2.6110%	3.7447%	2.5212%	2.3858%	2.3192%	0.0000
% To Date	62.8747%	60.8284%	64.3663%	64.0696%	64.2777%	0.43589
February	\$394,891	\$350,747	\$328,790	\$452,992	\$306,355	\$0
%	2.7974%	2.1541%	1.9891%	2.5221%	1.5773%	0.0000
% To Date	65.6721%	62.9825%	66.3554%	66.5917%	65.8550%	0.4358
March	\$606,436	\$629,128	\$657,391	\$623,229	\$520,420	\$(
%	4.2960%	3.8637%	3.9770%	3.4700%	2.6794%	0.0000
% To Date	69.9681%	66.8462%	70.3324%	70.0617%	68.5344%	0.4358
April	\$3,343,070	\$3,414,235	\$3,987,889	\$4,164,352	\$4,734,267	\$0
%	23.6824%	20.9682%	24.1255%	23.1860%	24.3745%	0.0000
% To Date	93.6506%	87.8145%	94.4579%	93.2476%	92.9089%	0.4358
May	\$678,353	\$813,680	\$695,530	\$837,799	\$840,183	\$
%	4.8055%	4.9971%	4.2077%	4.6646%	4.3257%	0.0000
% To Date	98.4561%	92.8116%	98.6656%	97.9123%	97.2346%	0.4358
June	\$183,806	\$187,184	\$220,679	\$201,547	\$325,848	\$0
%	1.3021%	1.1496%	1.3350%	1.1222%	1.6776%	0.0000
% To Date	99.7582%	93.9612%	100.0006%	99.0344%	98.9122%	0.4358
TOTALS	\$14,082,095	\$15,299,608	\$16,529,886	\$17,787,237	\$19,211,735	\$91,719
Delinguency	0.2418%	6.0388%	-0.0006%	0.9656%	1.0878%	99.56429

FDAT Collection Information

	FY 16-17	FY 17-18	FY 18-19	FY 19-20	FY 20-21	FY 21-22
Total Levy	\$313,900	\$333,290	\$333,290	\$366,547	\$400,000	\$400,000
Month	Collected	Collected	Collected	Collected	Collected	Collected
July	\$1,423	\$1,630	\$1,238	\$1,475	\$2,769	\$1,87
%	0.453%	0.489%	0.371%	0.403%	0.692%	0.468
% To Date	0.4533%	0.4890%	0.3715%	0.4025%	0.6923%	0.4677
August	\$661	\$534	\$707	\$1,109	\$662	\$0
%	0.211%	0.160%	0.212%	0.303%	0.166%	0.000
% To Date	0.6638%	0.6491%	0.5835%	0.7050%	0.8579%	0.4677
September	\$8,777	\$12,654	\$3,182	\$7,941	\$879	\$(
%	2.796%	3.797%	0.955%	2.166%	0.220%	0.000
% To Date	3.4600%	4.4456%	1.5383%	2.8713%	1.0777%	0.4677
October	\$86,411	\$93,081	\$139,813	\$459,768	\$160,480	\$(
%	27.528%	27.928%	41.949%	125.432%	40.120%	0.000
% To Date	30.9882%	32.3735%	43.4876%	128.3035%	41.1979%	0.4677
November	\$75,219	\$74,651	\$59,861	\$128,454	\$48,339	\$(
%	23.9628%	22.3983%	17.9606%	35.0443%	12.0848%	0.0000
% To Date	54.9510%	54.7717%	61.4482%	163.3478%	53.2826%	0.4677
December	\$24,923	\$21,663	\$25,413	(\$344,794)	\$39,219	\$
%	7.9398%	6.4997%	7.6250%	-94.0656%	9.8048%	0.0000
% To Date	62.8908%	61.2715%	69.0732%	69.2822%	63.0874%	0.4677
January	\$11,762	\$11,312	\$11,149	\$11,446	\$12,625	Ś
%	3.7471%	3.3939%	3.3450%	3.1227%	3.1562%	0.0000
% To Date	66.6378%	64.6654%	72.4183%	72.4049%	66.2436%	0.4677
February	\$8,291	\$8,056	\$7,409	\$10,419	\$6,657	\$
%	2.641%	2.417%	2.223%	2.842%	1.664%	0.000
% To Date	69.2790%	67.0825%	74.6413%	75.2473%	67.9079%	0.4677
March	\$12,638	\$12,174	\$13,713	\$13,361	\$10,897	\$
%	4.0261%	3.6528%	4.1143%	3.6452%	2.7242%	0.0000
% To Date	73.3051%	70.7354%	78.7556%	78.8925%	70.6320%	0.4677
April	\$62,586	\$63,209	\$79,859	\$85,315	\$88,842	\$
%	19.9382%	18.9651%	23.9607%	23.2754%	22.2104%	0.0000
% To Date	93.2433%	89.7005%	102.7163%	102.1679%	92.8424%	0.4677
May	\$23,662	\$23,731	\$18,881	\$21,832	\$19,620	\$
%	7.5381%	7.1201%	5.6650%	5.9561%	4.9050%	0.0000
% To Date	100.7814%	96.8206%	108.3813%	108.1240%	97.7475%	0.4677
June	\$4,682	\$5,094	\$5,726	\$4,474	\$6,987	\$
%	1.4916%	1.5285%	1.7181%	1.2206%	1.7468%	0.0000
% To Date	102.2729%	98.3491%	110.0994%	109.3446%	99.4943%	0.4677
TOTALS	\$321,035	\$327,788	\$366,950	\$400,799	\$397,977	\$1,87
Delinquency	-2.2729%	1.6509%	-10.0994%	-9.3446%	0.5057%	99.5323
	100.0000%	100.0000%	100.0000%	100.0000%	100.0000%	100.0000

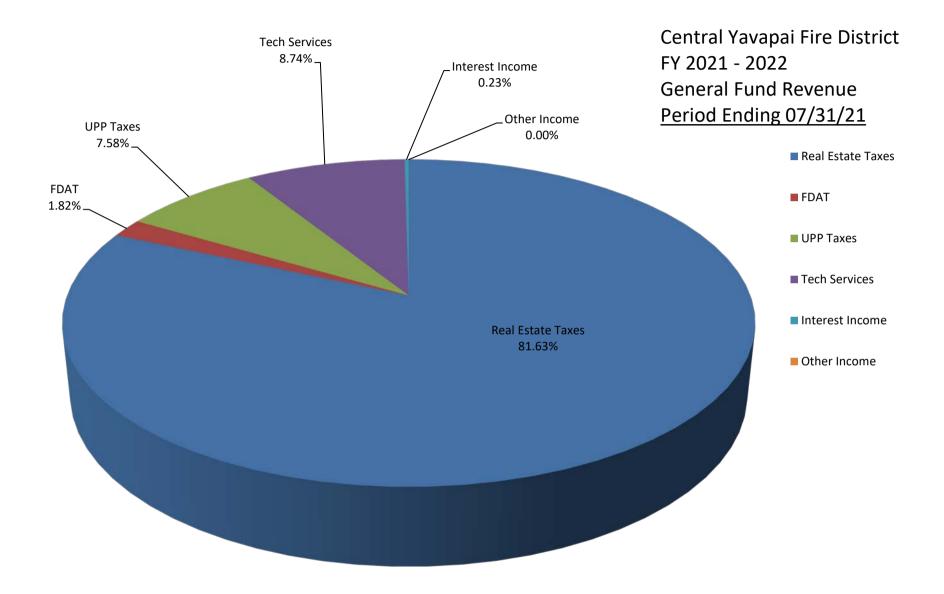


2021 - 2022 Cash Flow by Month : JULY

	Actual Projected											
	July	Aug.	Sept.	Oct.	Nov.	Dec.	Jan.	Feb.	March	April	May	June
Revenues:												
Property Taxes	91,719	1,753,688	1,753,688	1,753,688	1,753,688	1,753,688	1,753,688	1,753,688	1,753,688	1,753,688	1,753,688	1,753,688
FDAT	1,871	33,333	33,333	33,333	33,333	33,333	33,333	33,333	33,333	33,333	33,333	33,333
Fee for Service	8,985	4,639	4,639	4,639	4,639	4,639	4,639	4,639	4,639	4,639	4,639	4,639
Interest Income	240	-	-	-	-	-	-	-	-	-	-	-
Grants	-	-	-	-	-	-	-	-	-	-	-	-
Misc. Non Levy	-	-	-	-	-	-	-	-	-	-	-	-
RevenueTotals:	102,814	1,791,660	1,791,660	1,791,660	1,791,660	1,791,660	1,791,660	1,791,660	1,791,660	1,791,660	1,791,660	1,791,660
Expenditures:												
Audit/Accounting, Election, Legal, Fire Board Expenses	563	7,792	7,792	7,792	7,792	7,792	7,792	7,792	7,792	7,792	7,792	7,792
Fire Authority Funding	338,827	1,647,099	1,647,099	1,647,099	1,647,099	1,647,099	1,647,099	1,647,099	1,647,099	1,647,099	1,647,099	1,647,099
Miscellaneous	5							(265)	46	11	-	
ExpenditureTotals:	339,395	1,654,890	1,654,890	1,654,890	1,654,890	1,654,890	1,654,890	1,654,626	1,654,937	1,654,901	1,654,890	1,654,890
Monthly Net Cash	(236,581)	136,770	136,770	136,770	136,770	136,770	136,770	137,034	136,723	136,759	136,770	136,770
Cumulative Net Cash	(236,581)	(99,812)	36,958	173,728	310,497	447,267	584,037	721,071	857,795	994,553	1,131,323	1,268,093
Cash Balance No Carryover	-	-	-	-	-	-	-	-	-	-	-	-
	-	-	-	-	-	-	-	-	-	-	-	-

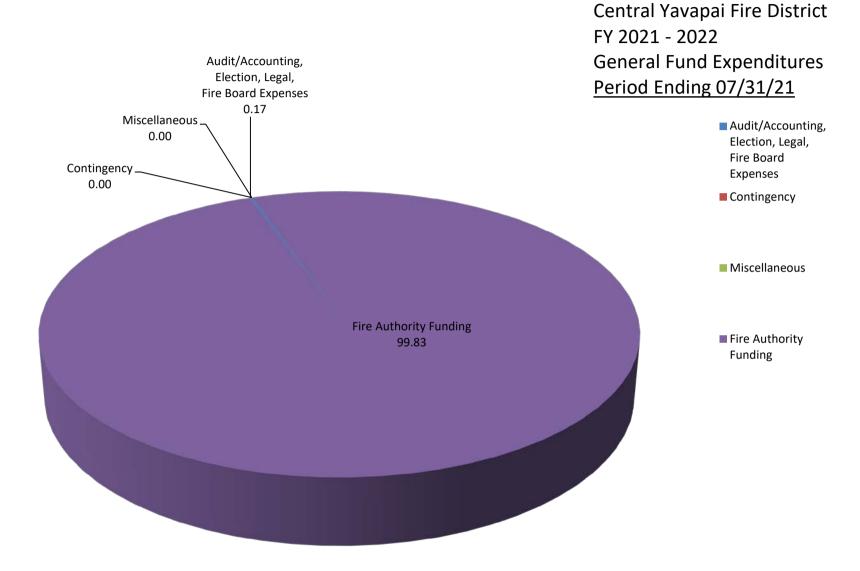
CENTRAL YAVAPAI FIRE DISTRICT REVENUE GRAPH DATA

	F	Revenue	Budget	%
Real Estate Taxes	\$	83,924	\$ 21,044,253	81.63
FDAT	\$	1,871	\$ 400,000	1.82
UPP Taxes	\$	7,795	\$ -	7.58
Tech Services	\$	8,985	\$ 55,668	8.74
Interest Income	\$	240	\$ -	0.23
Other Income	\$	-	\$ -	0.00
TOTALS:	\$	102,814	\$ 21,499,921	100.00



CENTRAL YAVAPAI FIRE DISTRICT EXPENSE GRAPH DATA

	Expense	Budget	%
Audit/Accounting, Election, Legal, Fire Board Expenses	\$563	\$ 13,500	0.17
Contingency	\$0	\$ 20,000	0.00
Miscellaneous	\$5	\$ -	0.00
Fire Authority Funding	\$338,827	\$ 21,466,421	99.83
TOTAL:	\$339,395	\$ 21,499,921	100.00



CENTRAL YAVAPAI FIRE DISTRICT GENERAL FUND - JULY, 2021

TOTAL:	\$ 98,595.84	
Other:	\$ 	
Fire District Deposits:	\$ 4,766.63	
Interest Received:	\$ 239.56	
FDAT:	\$ 1,870.74	
UPP Taxes:	\$ 7,795.38	
Real Estate Taxes:	\$ 83,923.53	

Transferred to CAFMA:	\$ 338,827.43	



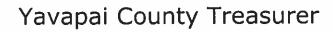
Yavapai County Treasurer

Monthly Statement

26

Date Range: 7/1/2021 to 7/31/2021

Central Yavapai Fire Dist - General Fund Fund: 6060040000





Monthly Statement

Account	Period	YTD		
6060040000	Central Yavapai Fire Dist G	6F	and the second	
Begin Balance:	688,666.28	688,666.28		
Income:	98,595.84 🗸	98,595.84		
LOC Advance:	.00	.00		
Expense:	(339,394.50)	(339,394.50)	LOC:	.00
LOC Payments:	.00	.00	Warrants Outstanding:	.00
Cash Balance:	447,867.62	447,867.62	End:	447,867.62

	Monthly Statement	Summary	C. Street or	
Source C	ode Description	and the souther the	MTDAmount	YTDAmount
6060040000 Cent	tral Yavapai Fire Dist GF Begin	ning Balance:	688,666.28	688,666.28
11100.2012	2012 Real Estate Taxes		1.09	1.09
11100.2013	2013 Real Estate Taxes		1.16	1.16
11100.2014	2014 Real Estate Taxes		1.18	1.18
11100.2015	2015 Real Estate Taxes		5.23	5.23
11100.2016	2016 Real Estate Taxes		3.16	3.16
11100.2017	2017 Real Estate Taxes		3.28	3.28
11100.2018	2018 Real Estate Taxes		5.33	
11100.2019	2019 Real Estate Taxes		5.43	5.43
11100.2020	2020 Real Estate Taxes		83,897.67	83,897.67
12100.2012	2012 Personal Property Taxes		1.83	1.83
12100.2015	2015 Personal Property Taxes		70.83	
12100.2018	2018 Personal Property Taxes		51.19	
12100.2019	2019 Personal Property Taxes		108.78	108.78
12100.2020	2020 Personal Property Taxes		7,562.75	7,562.75
37122.0	Fire District Deposit		4,766.63	v 4,766.63
37150.0	FDAT Distributions		1,870.74	1,870.74
38109.0	Interest on Investments St Treas		7.00	7.00
38113.0	Interest on Investments-Wells Fargo		232.56	232.56
90002.0	Interest Pd on Tax Roll Corrections		(4.57)	0 (4.57)
91032.0	Warrants Redeemed		(562.50)	(562,50)
91702.0	Transfer out		(338,827.43)	(338,827.43)
	Er	ding Balance:	447,867.62	447,867.62
<i></i>	Monthly Stateme	nt Detail		And and a second s
Date Note	S THE REPORT OF THE REPORT OF THE PARTY OF	Doc #		Amount C/D

Date Notes	Doc #	Amount	C/U	
060040000 Central Yavapai Fire Dist GF		Beginning Balance: 688,		
11100.2012 2012 Real Estate Taxes		Source Code Total	: 1.09	
07/02 Tax Distribution 0		1.09		
11100,2013 2013 Real Estate Taxes		Source Code Total	: 1.16	
07/02 Tax Distribution	0	1.16	С	



Monthly Statement

11100.2014 20	014 Real Estate Taxes		Source Code Total:	1.18
07/02 Tax	Distribution	0	1.18	С
11100.2015 20	015 Real Estate Taxes		Source Code Total:	5.23
07/02 Tax	Distribution	0	1.25	С
07/28 Tax	07/28 Tax Distribution 0 3.98			С
11100.2016 20	016 Real Estate Taxes		Source Code Total:	3.16
07/02 Tax	Distribution	0	1.26	С
07/28 Tax	Distribution	0	1.90	С
11100.2017 20	017 Real Estate Taxes		Source Code Total:	3,28
07/02 Ta>	Distribution	0	1.36	С
07/28 Ta>	Distribution	0	1.92	С
La ser	018 Real Estate Taxes		Source Code Total:	5.33
07/02 Ta>	Distribution	0	1.43	С
	Distribution	0	1.95	С
	Distribution	0	1.95	С
ومحمد المستعمرين ومحمد ستب	019 Real Estate Taxes		Source Code Total	: 5.43
	Distribution	0	1.51	С
	< Distribution	0	1.96	С
	< Distribution	0	1.96	С
· · · · · · · · · · · · · · · · · · ·	020 Real Estate Taxes		Source Code Total: 83,8	97.6
	< Distribution	0	(84.12)	С
	 Distribution 	0	(454.68)	С
	 Distribution 	0	5,736.13	С
	 Distribution 	0	2,811.75	С
	× Distribution		1,460.47	С
and the second s	x Distribution	0	5,578.64	С
	x Distribution		1,515.38	С
	x Distribution		1,088.04	С
and a substant of the substant	x Distribution	0	3,614.28	С
	x Distribution	0	1,520.30	Ċ
	x Distribution	0	1,275.52	С
	x Distribution	0	1,349.36	С
	x Distribution	0	3,023.51	С
	x Distribution	0	192.08	С
	x Distribution	0	527.93	С
	x Distribution	0	1,352.12	С
	x Distribution	0	1,870.39	С
	x Distribution	1994 - 19	(1,604.03)	С
And the second sec	x Distribution		412.13	С
	x Distribution	- 1997 -	18,229.42	С
· · · · · · · · · · · · · · · · · · ·	x Distribution	ar mana ana fa baratan katala ar makat dibaran pananan di dala karana mana katala mana mata dala di sana mana di D	363.89	С
	x Distribution	* 1917 - 1 1919 - 1 1919 - 191	1,609.76	С
	x Distribution	0	715.08	С



Monthly Statement

07/12	Tax Distribution	0	2,574.92	С
07/13	Tax Distribution	0	294.13	С
07/13	Tax Distribution	0	307.93	С
07/13	Tax Distribution	0	759.68	С
07/13	Tax Distribution	0	2,919.92	С
07/13	Tax Distribution	0	614.10	С
07/14	Tax Distribution	0	.28	С
07/14	Tax Distribution	0	998.97	С
07/14	Tax Distribution	0	1,397.44	С
07/15	Tax Distribution	0	123.19	С
07/15	Tax Distribution	0	471.20	С
07/15	Tax Distribution	0	447.21	С
07/16	Tax Distribution	0	(73.62)	С
07/16	Tax Distribution	0	3,163.05	С
07/19	Tax Distribution	0	361.78	С
07/19	Tax Distribution	0	796.91	С
07/19	Tax Distribution	0	743.42	С
07/19	Tax Distribution	0	931.05	С
07/19	Tax Distribution	0	1,344.70	С
07/20	Tax Distribution	0	1,218.97	С
07/20	Tax Distribution	0	.98	С
07/20	Tax Distribution	0	748.52	С
	Tax Distribution	0	413.58	С
	Tax Distribution	0	235.66	С
	Tax Distribution	0	30.24	Ç
	Tax Distribution		.71	С
-	Tax Distribution	0	630.14	С
	Tax Distribution	0	295.69	С
	Tax Distribution	0	465.91	С
	5 Tax Distribution	0	1,797.41	С
	7 Tax Distribution	0	75.49	С
	7 Tax Distribution	0	214.39	С
	7 Tax Distribution		123.36	С
	7 Tax Distribution		9.75	С
	3 Tax Distribution		139.09	С
	3 Tax Distribution		311.32	С
	3 Tax Distribution		532.14	С
	9 Tax Distribution		1,697.36	С
and a summary second	9 Tax Distribution	0	440.54	С
and the second distribution of the	9 Tax Distribution		3,494.47	С
	0 Tax Distribution	0	742.34	С
-	12 2012 Personal Property Taxes		Source Code Total	: 1.83
	7 Tax Distribution	0	1.83	С



Monthly Statement

12100.2015 2015 Personal Property Taxes		Source Code Total:	
07/27 Tax Distribution	0	70.83	С
12100.2018 2018 Personal Property Taxes		Source Code Total:	51.19
07/13 Tax Distribution	0	36.32	С
07/20 Tax Distribution	0	14.87	С
12100.2019 2019 Personal Property Taxes		Source Code Total: 3	108.78
07/13 Tax Distribution	0	72.37	С
07/30 Tax Distribution	0	36.41	С
12100.2020 2020 Personal Property Taxes		Source Code Total: 7,	562.75
07/01 Tax Distribution	0	42.19	С
07/01 Tax Distribution	0	16.24	С
07/01 Tax Distribution	0	14.44	С
07/02 Tax Distribution	0	353.99	С
07/02 Tax Distribution		211.76	С
07/06 Tax Distribution		42.82	С
07/06 Tax Distribution	0	443.03	С
07/07 Tax Distribution	0	92.64	С
07/09 Tax Distribution	0	194.99	С
07/09 Tax Distribution	0	3,801.08	С
07/12 Tax Distribution	0	123.60	С
07/12 Tax Distribution	0	13.26	С
07/13 Tax Distribution	0	88.27	С
07/13 Tax Distribution	0	181.29	С
07/14 Tax Distribution		169.21	С
07/14 Tax Distribution	0	49.39	С
07/15 Tax Distribution	ana na pana na pa	199.16	С
07/16 Tax Distribution		55.33	С
07/19 Tax Distribution	0	9,43	С
07/20 Tax Distribution	0	126.22	С
07/21 Tax Distribution	0	401.78	С
07/21 Tax Distribution	0	(199.16)	С
07/21 Tax Distribution	0	228.60	С
07/22 Tax Distribution		117.57	С
07/23 Tax Distribution		88.95	С
07/26 Tax Distribution	Construction is a real way of the state of t	48.92	С
07/26 Tax Distribution	■ 1 + 100 × 10	172.53	C
07/27 Tax Distribution		11.83	С
07/28 Tax Distribution		385.14	C I
07/29 Tax Distribution	unio e de la companya de	41.40) C
07/30 Tax Distribution		36.85	5 C
37122.0 Fire District Deposit		Source Code Total: 4,	,766.63
07/08 CENTRAL YAVAPAI FIRE	0	4,766.63	C C



Monthly Statement

7150.0 FDAT Distributions		Source Code Total: 1,87	70.74
07/01 Fire Dist Assistance Tax 0.144320	0	194.87	С
07/02 Fire Dist Assistance Tax 0.144320	0	176.94	С
07/06 Fire Dist Assistance Tax 0.144320	0	280.33	С
07/07 Fire Dist Assistance Tax 0.144320	0	133.23	С
07/08 Fire Dist Assistance Tax 0.144320	0	57.02	С
07/09 Fire Dist Assistance Tax 0.144320	0	157.43	С
07/12 Fire Dist Assistance Tax 0.144320	0	153.48	С
07/13 Fire Dist Assistance Tax 0.144320	0	72.63	С
07/14 Fire Dist Assistance Tax 0.144320	0	74.47	С
07/15 Fire Dist Assistance Tax 0.144320	0	53.38	С
07/16 Fire Dist Assistance Tax 0.144320	0	55.51	С
07/19 Fire Dist Assistance Tax 0.144320	0	78.28	С
07/20 Fire Dist Assistance Tax 0.144320	0	49.80	С
07/21 Fire Dist Assistance Tax 0.144320	0	50.23	С
07/22 Fire Dist Assistance Tax 0.144320	0	21.39	С
07/23 Fire Dist Assistance Tax 0.144320	0	28.92	С
07/26 Fire Dist Assistance Tax 0.144320	0	48.63	С
07/27 Fire Dist Assistance Tax 0.144320	0	50.65	С
07/28 Fire Dist Assistance Tax 0.144320	0	36.88	С
07/29 Fire Dist Assistance Tax 0.144320	0	64.34	С
07/30 Fire Dist Assistance Tax 0.144320	0	32.33	С
38109.0 Interest on Investments St Treas		Source Code Total:	: 7.0
07/29 Investment Interest	0	7.00	С
38113.0 Interest on Investments-Wells Fargo		Source Code Total: 2	32.5
07/29 Investment Interest	0	77.48	С
07/29 Investment Interest	0	.27	С
07/29 Investment Interest	0	140.70	С
07/29 Investment Interest	0	.08	С
07/29 Investment Interest	0	14.03	С
90002.0 Interest Pd on Tax Roll Corrections		Source Code Total:	(4.57
07/19 79193 402-21-29205 2020 Adjustment/Corr Refund	79193	(3.28)	D
07/19 79193 402-21-29205 2020 Adjustment/Corr Refund	79193	(1.29)	D
91032.0 Warrants Redeemed	enclosed and server a constraint of a first a provide a property to a constraint of an enclosed of the server of the	Source Code Total: (56	52.50
07/20 Paid Warrants	0	(562.50)	D
91702.0 Transfer out		Source Code Total: (338,82	27.43
07/21 Transfer Request per kb	0	(338,827.43)	D



Monthly Statement

	Warrant Deta	il			
Payee Name	Warrant	Amount	Issue Dt	Status Dt	Voucher
6060040000 Central Yavapai Fire Dist GF				Accour	nt Total: 562.50
Fund: 0600				Fun	d Total: 562.50
Status: PAID				Statu	s Total: 562.50
	0706001061	562.50	07/12/21	07/20/2	1
	Count	Amou	nt		
Total PAID:	1	562.5	50		

Bank Reconciliation Summary

For the Bank Statement ending: 7/31/2021

BANK CONTROL ID: CYFD - GENERAL FUND	DESC: GENERAL FUND	ACCOUNT NO: 1100
Beginning Balance:	07/01/21	\$688,666.28
Deposits and Credits:		\$98,595.84
Checks and Charges:		(\$339,394.50)
Adjustments:		\$0.00
Ending Balance Per Reconciliation:		\$447,867.62
Ending Balance Per Bank Statement:	07/31/21	\$447,867.62
* Outstanding Deposits and Credits:	07/31/21	\$0.00
* Outstanding Oberland Obergan	07/31/21	\$0.00
* Outstanding Checks and Charges:	07/31/21	ψ0.00

Page: 1

BR Checks and Charges Cleared

For the Bank Statement ending: 7/31/21

CYFD	General Fund	Gen	1100		
Date	Document	Description	Module	Company	Amount
07/12/21	706001061	Nicolas J. Cornelius	AP	CYFD	\$562.50
07/31/21	Cash With Yav Cty	Fire Authority Funding July 20	GL	CYFD	\$338,827.43
07/31/21	Cash With Yav Cty	GF Interest Paid-Tax Roll Corr	GL	CYFD	\$4.57
			TOTAL CHECKS AN	D CHARGES CLEARED:	\$339,394.50

BR Checks and Charges Outstanding

For the Bank Statement ending:

 Date
 Document
 Description
 Module
 Company
 Amount

TOTAL CHECKS AND CHARGES OUTSTANDING:

BR Deposits and Credits Cleared

For the Bank Statement ending: 7/31/21

CYFD	General Fund	Gene	1100		
Date	Document	Description	Module	Company	Amount
07/12/21	5126	Deposit	AR	CYFD	\$4,766.63
07/31/21	Cash With Yav Cty	GF Tax and Interest Revenue Ju	GL	CYFD	\$93,829.21
			TOTAL DEPOSITS AN	ND CREDITS CLEARED:	\$98,595.84

BR Deposits and Credits Outstanding

For the Bank Statement ending:

-					
Date	Document	Description	Module	Company	Amount

TOTAL DEPOSITS AND CREDITS OUTSTANDING:

Bank Reconciliation Register

Document Number	Date	BR Status	Void?	Description	Date Cleared	Amount				
MODULE: CHECKS FROM ACCOUNTS PAYABLE										
BANK CONTROL ID: CYFE	- GENERAL FUND									
706001061	07/12/21	Marked	No	Nicolas J. Cornelius	08/12/21	\$562.50				
					SUB TOTAL FOR BANK:	\$562.50				
					TOTAL FOR MODULE:	\$562.50				
MODULE: DEPOSITS FRO	M ACCOUNTS R	ECEIVABLE								
BANK CONTROL ID: CYFE	- GENERAL FUND									
5126	07/12/21	Marked	No	Deposit	08/12/21	\$4,766.63				
					SUB TOTAL FOR BANK:	\$4,766.63				
					TOTAL FOR MODULE:	\$4,766.63				
MODULE: JOURNAL ENT	RIES FROM GEN	ERAL LEDGER	ł							
BANK CONTROL ID: CYFE	- GENERAL FUND									
Cash With Yav Cty	07/31/21	Marked	No	Fire Authority Funding July 20	08/12/21	\$338,827.43				
Cash With Yav Cty	07/31/21	Marked	No	GF Tax and Interest Revenue Ju	08/12/21	\$93,829.21				
Cash With Yav Cty	07/31/21	Marked	No	GF Interest Paid-Tax Roll Corr	08/12/21	\$4.57				
					SUB TOTAL FOR BANK:	\$432,661.21				
					TOTAL FOR MODULE:	\$432,661.21				

BR Adjustments Report

For the Bank Statement ending:

Date	Document	Description	GL Account	Offset Amt	Adj. Amt
DOCUME	NT:				

ADJUSTMENT DOCUMENT " TOTAL:

TOTAL FOR ALL ADJUSTMENTS:

Income Statement

(Original Budget to Actual Comparison) For the period of 7/1/2021 Through 7/31/2021

		Current Period				Year To Date			
	Account	Actual	Budget	Variance	%	Actual	Budget	Variance	%
<u>Revenues</u>									
Real Estate Tax	40000000	\$83,923.53	\$21,044,253.00	\$(20,960,329.47)	(99.6)%	\$19,270,712.62	\$21,044,253.00	\$(1,773,540.38)	(8.4)%
Personal Property Tax	41000000	7,795.38	0.00	7,795.38	0.0	281,788.40	0.00	281,788.40	0.0
Fire District Assistance Tax	420000000	1,870.74	400,000.00	(398,129.26)	(99.5)	399,847.76	400,000.00	(152.24)	0.0
Cell Tower Lease Revenue	477500000	8,985.07	55,668.00	(46,682.93)	(83.9)	67,392.80	55,668.00	11,724.80	21.1
Interest Income-General Fund	49000000	239.56	0.00	239.56	0.0	6,299.20	0.00	6,299.20	0.0
Net Revenues	_	\$102,814.28	\$21,499,921.00	\$(21,397,106.72)	(99.5)%	\$20,026,040.78	\$21,499,921.00	\$(1,473,880.22)	(6.9)%
Personnel Expenses									
Fire Authority Funding	670010000	\$338,827.43	\$21,466,421.00	\$21,127,593.57	98.4%	\$20,401,076.09	\$21,466,421.00	\$1,065,344.91	5.0%
Total Personnel Expenses	_	\$338,827.43	\$21,466,421.00	\$21,127,593.57	98.4 %	\$20,401,076.09	\$21,466,421.00	\$1,065,344.91	5.0 %
Service Expenses									
Audit & Accounting	640010000	\$0.00	\$7,500.00	\$7,500.00	100.0%	\$5,207.50	\$7,500.00	\$2,292.50	30.6%
Legal Services - Routine	641010000	562.50	5,000.00	4,437.50	88.8	2,745.00	5,000.00	2,255.00	45.1
Legal Services - Non-Routine	641010600	0.00	0.00	0.00	0.0	1,942.50	0.00	(1,942.50)	0.0
Fire Board Expenses	644110000	0.00	1,000.00	1,000.00	100.0	74.92	1,000.00	925.08	92.5
Misc/Admin	661010000	4.57	0.00	(4.57)	0.0	75.12	0.00	(75.12)	0.0
Total Service Expenses	_	\$567.07	\$13,500.00	\$12,932.93	95.8 %	\$10,045.04	\$13,500.00	\$3,454.96	25.6 %
Total Expenses	_	\$339,394.50	\$21,479,921.00	\$21,140,526.50	98.4%	\$20,411,121.13	\$21,479,921.00	\$1,068,799.87	5.0%
Income (Loss) from Operations		\$(236,580.22)	\$20,000.00	\$(256,580.22)	(1282.9)%	\$(385,080.35)	\$20,000.00	\$(405,080.35)	(2025.4)%
<u>Contingency</u>									
Funded Contingency/Admin	780010000	\$0.00	\$(20,000.00)	\$20,000.00	100.0%	\$0.00	\$(20,000.00)	\$20,000.00	100.0%
Total Contingency	_	\$0.00	\$(20,000.00)	\$20,000.00	100.0 %	\$0.00	\$(20,000.00)	\$20,000.00	100.0 %
Net Income (Loss)	_	\$(236,580.22)	\$0.00	\$(236,580.22)	0.0%	\$(385,080.35)	\$0.00	\$(385,080.35)	0.0%

Balance Sheet

As of 7/31/2021

Assets

Current Assets		
Cash with Yavapai County	\$447,867.62	
Taxes Receivable	281,525.50	
Misc. Receivables	3,371.65	
Total Current Assets		\$732,764.77
Total Assets	_	\$732,764.77
	Liabilities and Net Assets	
Current Liabilities		
Accounts Payable	\$2,048.00	
Deferred Revenue	209,482.00	
CAFMA accounts payable	224,466.00	
Total Current Liabilities		\$435,996.00
Total Liabilities	—	\$435,996.00
Net Assets		
Fund Balance	\$681,849.12	
Current Year Net Assets	(385,080.35)	
Total Net Assets		296,768.77
Total Liabilities and Net Assets		\$732,764.77

8/12/21 2:10:32 PM

CENTRAL YAVAPAI FIRE DISTRICT

GL Account Ledger - Detail By Period

7/1/2021 through 7/31/2021

Batch	Journal	Entry #	Date	Job	Document	Description	Debits	Credits	Balance
1100.0.0.	000		CASH WIT	TH YAVAPAI CO	UNTY				\$688,666.28
4895	CR	1489238	07/12/21		3323981297	AT&T MOBILITY, LLC -	4,766.63	-	693,432.91
4894	CD	1489236	07/12/21		706001061	Nicolas J. Cornelius - Cash Disbursement CORNIC	-	562.50	692,870.41
4896	А	1489242	07/31/21		Cash With Yav Cty	Fire Authority Funding July 2021	-	338,827.43	354,042.98
4903	А	1489258	07/31/21		Cash With Yav Cty	GF Tax and Interest Revenue July 2021	93,829.21	-	447,872.19
4904	А	1489264	07/31/21		Cash With Yav Cty	GF Interest Paid-Tax Roll Corrections	-	4.57	447,867.62
						CASH WITH YAVAPAI COUNTY TOTALS:	\$98,595.84	\$339,394.50	\$447,867.62
						_			
						TOTAL OF LEDGER:	\$98,595.84	\$339,394.50	\$447,867.62

Page: 1

GL Trial Balance Worksheet

For The Period of 7/1/2021 through 7/31/2021

			Balances				
Account	Description		Beginning	Debits	Credits	Ending	Adjustments
1100.0.0.000	Cash with Yavapai County		\$688,666.28	\$98,595.84	\$339,394.50	\$447,867.62	
		TOTALS:	\$688,666.28	\$98,595.84	\$339,394.50	\$447,867.62	