AGENDA

Central Arizona Fire and Medical Authority
Central Yavapai Fire District Board of Directors
CY Regular Meeting
Monday, March 27, 2023, 4:30 pm - 5:00 pm
Central Arizona Fire and Medical Authority, Administration, 8603 E. Eastridge Drive,
Prescott Valley

NOTICE OF MEETING

Pursuant to A.R.S. § 38-431.02, notice is hereby given to the members of the Central Yavapai Fire District Board of Directors and the general public that the **Central Yavapai Fire District** will hold a meeting open to the public on **Monday, March 27, 2023 at 4:30 p.m.** The meeting will be held at **Central Arizona Fire and Medical Authority, Administration, 8603 E. Eastridge Drive, Prescott Valley, Arizona.** The Board may vote to go into Executive Session on any agenda item, pursuant to A.R.S. §38-431.03(A)(3) for discussion and consultation for legal advice with the District's Attorney on matters as set forth in the agenda item. The following topics and any variables thereto, will be subject to Board consideration, discussion, approval, or other action. All items are set for possible action. Members may attend in person or via remote methods of communication.

- 1. CALL TO ORDER / ROLL CALL OF BOARD MEMBERS
- 2. PLEDGE OF ALLEGIANCE
- BOARD MEMBER REPORTS

Reports are informational only. Any item articulated in the reports is subject to clarification, discussion, and direction by the Board; no action will be taken.

4. CALL TO THE PUBLIC

In accordance with A.R.S. §38-431.01(H) and as a matter of policy, the Central Yavapai Fire District Board has decided to allow public comments as time permits. Therefore, those wishing to address the Board regarding an issue within the jurisdiction of this public body may do so in an orderly manner that includes completing a Call to the Public Form and submitting it to staff for the record. If a written statement is being read, please provide a copy to ensure it is entered into the record accurately. Individuals will be limited to speak for three (3) minutes and Call to the Public shall not exceed 15 minutes per meeting.

5. CONSENT AGENDA

All matters listed under consent agenda are considered to be routine by the Central Yavapai Fire District Board and will be enacted by one motion. There will be no separate discussion on these items. Any item may be removed by a Board member and will be considered separately for motion, discussion and action.

- A. Approve Regular Session Minutes December 22, 2022
- B. Approve General Fund Financial Statements
- C. Approve Bond Debt Service Financial Statements
- D. Approve Annexation and Resolution 2023-01, Whitaker, Parcel 401-01-128B

- E. Approve Annexation and Resolution 2023-02, Whitaker, Parcel 401-01-128A
- F. Approve Annexation and Resolution 2023-03, Divelbiss, Parcel 306-01-064E

6. VOTE TO GO INTO EXECUTIVE SESSION

A. Legal Advice Pursuant to A.R.S. §38-431.03(A)(3) Regarding Changes to Board Policy 306 - Filling Board Vacancies

7. NEW BUSINESS

- A. Discussion and Possible Approval of Changes to Board Policy 306 Filling Board Vacancies
- B. Discussion and Possible Direction to Staff Regarding Budget Update and Scheduling of April Budget Work Study Session

8. ADJOURNMENT

Disabled persons needing reasonable accommodations should call 928-772-7711 prior to the scheduled meeting.

MINUTES

Central Arizona Fire and Medical Authority
Central Yavapai Fire District Board of Directors
Regular Meeting
Thursday, December 22, 2022, 4:30 pm - 5:00 pm
Central Arizona Fire and Medical Authority, Administration, 8603 E. Eastridge Drive,
Prescott Valley

In-Person Attendance

Andy Reinhardt; Dave Tharp; Gayle Pickett; Kathy Goodman; Matt Zurcher; Pete Gordon; Rick Anderson; Scott A Freitag; Susanne Dixson

Remote Attendance

Nicolas Cornelius

NOTICE OF MEETING

Pursuant to A.R.S. § 38-431.02, notice is hereby given to the members of the Central Yavapai Fire District Board of Directors and the general public that the **Central Yavapai Fire District** will hold a meeting open to the public on **Thursday, December 22, 2022 at 4:30 p.m.** The meeting will be held at **Central Arizona Fire and Medical Authority, Administration, 8603 E. Eastridge Drive, Prescott Valley, Arizona.** The Board may vote to go into Executive Session on any agenda item, pursuant to A.R.S. §38-431.03(A)(3) for discussion and consultation for legal advice with the District's Attorney on matters as set forth in the agenda item. The following topics and any variables thereto, will be subject to Board consideration, discussion, approval, or other action. All items are set for possible action. Members may attend in person or via remote methods of communication.

1. CALL TO ORDER / ROLL CALL OF BOARD MEMBERS

Chair Zurcher called the meeting to order at 4:30 p.m.

2. PLEDGE OF ALLEGIANCE

Chair Zurcher led the Pledge of Allegiance.

- 3. NEW BUSINESS
 - A. Discussion and Possible Action Regarding Election of Fire Board Chairperson and Board Clerk

Director Gordon made a motion to nominate Matt Zurcher for Board Chair, the motion was seconded by Director Reinhardt.

There were no other nominations; the motion passed unanimously.

Director Gordon made a motion to nominate Andy Reinhardt for Clerk, the motion was seconded by Director Anderson.

There were no other nominations; the motion passed unanimously.

4. PRESENTATIONS

A. Presentation, Discussion, and Acceptance of FY 2022 Audit Report as Presented by Henry & Horne

Noemi Barter from Baker Tilly, formerly Henry + Horne, presented the Fiscal Year 2022 Audit Report. All statements in reports are management statements that are tested by the auditors to determine if they are materially correct and fair. Henry + Horne found that statements are presented fairly and have reported a clean opinion.

Chief Tharp further explained that the reporting of negative equity is not unexpected, and is in large part due to the unfunded PSPRS liability. Chief Freitag reminded the Board of the Certificates of Participation and that a plan is already in place for correcting the negative equity issue.

Motion to accept the audit presented by Henry + Horne.

Move: Gayle Pickett Second: Rick Anderson Status: Passed

Yes: Matt Zurcher, Pete Gordon, Rick Anderson, Gayle Pickett, Andy Reinhardt

5. BOARD MEMBER REPORTS

Chair Zurcher explained this agenda item for the new Board members; there were no Board member reports.

6. CALL TO THE PUBLIC

There were no public comments.

7. CONSENT AGENDA

- A. Approve Regular Session Minutes November 28, 2022
- B. Approve General Fund Financial Statements
- C. Approve Bond Debt Service Financial Statements

Motion to approve the Consent Agenda.

Move: Rick Anderson Second: Pete Gordon Status: Passed

Yes: Matt Zurcher, Pete Gordon, Rick Anderson, Gayle Pickett, Andy Reinhardt

8. NEW BUSINESS, CONTINUED

A. Discussion and Possible Appointment Selection for the Central Yavapai Reserve Firefighter Volunteer Relief and Pension Plan

Chief Tharp explained the Reserve Firefighter Volunteer Relief and Pension Plan and the need for the appointment of a second Board member; Director Anderson is currently serving but there must be a second. 11 pensioners are currently receiving funds from the plan.

Director Reinhardt offered to serve on the Board.

Motion to appoint Director Reinhardt to the Central Yavapai Reserve Firefighter Volunteer Relief and Pension Plan Board.

Move: Rick Anderson Second: Gayle Pickett Status: Passed

Yes: Matt Zurcher, Pete Gordon, Rick Anderson, Gayle Pickett, Andy Reinhardt

B. Discussion and Possible Approval of the Budget Development Schedule

Chief Tharp explained that the annual budget schedule gives the Board an overall view of the budget process in order to meet obligations set forth by the County and the State. This budget will be zero-based; he explained the meaning of zero-based. He also noted that there will be a Budget Work Study scheduled in the beginning of April 2023.

Motion to approve the Budget Development Schedule.

Move: Rick Anderson Second: Gayle Pickett Status: Passed

Yes: Matt Zurcher, Pete Gordon, Rick Anderson, Gayle Pickett, Andy Reinhardt

9. ADJOURNMENT

Motion to adjourn at 4:56 p.m.

Move: Gayle Pickett Second: Rick Anderson Status: Passed

Yes: Matt Zurcher, Pete Gordon, Rick Anderson, Gayle Pickett, Andy Reinhardt

The Central Yavapai Fire District Board of Directors have reviewed and approved the following financial documents to include Income Statements, Balance Sheets, and Bank Reconciliations with supporting documents, Revenue and Expenditure Graphs, and Cash Flow Projections in compliance with A.R.S. § 48-805, 807.

CVED	General	Fund
(. Y I I)	Capherai	-

CYFD Bond Debt Service

Fire Board Chairperson	Date
Fire Board Clerk	Date

CENTRAL YAVAPAI FIRE DISTRICT GENERAL FUND BANK RECONCILIATION DECEMBER, 2022

Reconciliation:

Reconduction.		bank diatement balance.	
Beginning Balance:	\$ 3,002,314.31	Balance Per Bank:	\$ 2,293,151.76
Fire District Deposits:	\$ 5,124.13	Outstanding Checks:	\$ -
Tax Revenue:	\$ 1,926,630.98	Outstanding Deposits:	\$ -
Interest Revenue:	\$ 24,305.77		
Transfer Out: Fire Authority Funding	\$ (2,665,222.58)		
Checks and Charges:	\$ -		
Other: Tax Roll Corrections	\$ (0.85)		
Ending Balance:	\$ 2,293,151.76	Ending Balance:	\$ 2,293,151.76
Difference Between Balances:	\$ -	G/L Ending Balance:	\$ 2,293,151.76
			\$ 2,293,151.76
Daniel Dan Daniel Chatana ant		Danis Danamailintina Danistan	
Deposits Per Bank Statement:	 1.010.000.00	Bank Reconciliation Register:	
Real Estate Taxes:	\$ 1,843,988.83	Checks From Accounts Payable:	\$ -
Personal Property Taxes:	\$ 47,276.89	Other: GL JE Fire Authority Funding	\$ 2,665,222.58
Fire District Assistance Tax:	\$ 35,365.26	Other: Tax Roll Corrections	\$ 0.85
Interest Income:	\$ 24,305.77	Total:	\$ 2,665,223.43

Bank Statement Balance:

Outstanding Deposits:	\$ -
Other:	\$ -
Other:	\$ -
Ending Balance:	\$ 1,956,060.88

Ending Balance:	\$ 1,956,060.88
Other: GL JE Tax Revenue:	\$ 1,950,936.75
Deposits From Accounts Receivable:	\$ 5,124.13
Total:	\$ 2,665,223.43
Other: Tax Roll Corrections	\$ 0.85
Other: GL JE Fire Authority Funding	\$ 2,665,222.58
Checks From Accounts Payable:	\$ -

Scott Freitag Digitally signed by Scott Freitag Date: 2023.01.16 17:44:30 -07'00'

Reconciliation Approved By:

Fire District Deposits:

Scott Freitag, Fire Chief

5,124.13

Reconciliation Reviewed By:

Dave Tharp Digitally signed by Dave Tharp Date: 2023.01.16 16:19:41 -07'00'

David Tharp, Assistant Chief of Administration

Reconciliation Prepared By:

Karen Mauldin Date: 2023.01.11 13:51:33

Karen Mauldin, Finance Manager

CENTRAL YAVAPAI FIRE DISTRICT General Fund Tax Collection Information

	FY 16-17	FY 17-18	FY 18-19	FY 19-20	FY 20-21	FY 21-22	FY 22-23
Total Levy	\$14,116,233	\$16,282,904	\$16,529,780	\$17,960,663	\$19,423,017	\$21,044,253	\$22,943,481
Month	Collected						
July	\$50,468	\$47,993	\$48.809	\$53,398	\$113.844	\$91,719	\$79.538
%	0.358%	0.295%	0.295%	0.297%	0.586%	0.436%	0.347%
% To Date	0.3575%	0.2947%	0.2953%	0.2973%	0.5861%	0.4358%	0.3467%
August	\$26,519	\$25,442	\$29,028	\$18,645	\$21,440	\$30,145	\$22,797
%	0.188%	0.156%	0.176%	0.104%	0.110%	0.143%	0.099%
% To Date	0.5454%	0.4510%	0.4709%	0.4011%	0.6965%	0.5791%	0.4460%
September	\$789,429	\$768,730	\$136,335	\$151,569	\$38,040	\$272,297	\$235,478
%	5.592%	4.721%	0.825%	0.844%	0.196%	1.294%	1.026%
% To Date	6.1377%	5.1721%	1.2957%	1.2450%	0.8924%	1.8730%	1.4724%
October	\$3,589,494	\$6,179,209	\$6,735,649	\$7,842,869	\$7,733,468	\$8,922,036	\$9,527,769
%	25.428%	37.949%	40.749%	43.667%	39.816%	42.397%	41.527%
% To Date	31.5659%	43.1211%	42.0442%	44.9119%	40.7084%	44.2696%	42.9995%
November	\$3,154,358	\$1,286,322	\$2,208,068	\$1,675,932	\$2,373,821	\$2,237,664	\$2,604,225
%	22.346%	7.900%	13.358%	9.331%	12.222%	10.633%	11.351%
% To Date	53.9115%	51.0210%	55.4024%	54.2431%	52.9301%	54.9027%	54.3501%
December	\$896,697	\$987,194	\$1,064,960	\$1,336,392	\$1,753,590	\$1,651,663	\$1,891,266
%	6.3522%	6.0628%	6.4427%	7.4407%	9.0284%	7.8485%	8.2432%
% To Date	60.2637%	57.0837%	61.8450%	61.6837%	61.9585%	62.7512%	62.5933%
January	\$368,574	\$609,745	\$416,757	\$428,512	\$450,460	\$783,026	\$0
%	2.6110%	3.7447%	2.5212%	2.3858%	2.3192%	3.7209%	0.0000%
% To Date	62.8747%	60.8284%	64.3663%	64.0696%	64.2777%	66.4721%	62.5933%
February	\$394,891	\$350,747	\$328,790	\$452,992	\$306,355	\$262,589	\$0
%	2.7974%	2.1541%	1.9891%	2.5221%	1.5773%	1.2478%	0.0000%
% To Date	65.6721%	62.9825%	66.3554%	66.5917%	65.8550%	67.7199%	62.5933%
March	\$606,436	\$629,128	\$657,391	\$623,229	\$520,420	\$466,650	\$0
%	4.2960%	3.8637%	3.9770%	3.4700%	2.6794%	2.2175%	0.0000%
% To Date	69.9681%	66.8462%	70.3324%	70.0617%	68.5344%	69.9373%	62.5933%
April	\$3,343,070	\$3,414,235	\$3,987,889	\$4,164,352	\$4,734,267	\$5,079,814	\$0
%	23.6824%	20.9682%	24.1255%	23.1860%	24.3745%	24.1387%	0.0000%
% To Date	93.6506%	87.8145%	94.4579%	93.2476%	92.9089%	94.0761%	62.5933%
May	\$678,353	\$813,680	\$695,530	\$837,799	\$840,183	\$919,524	\$0
%	4.8055%	4.9971%	4.2077%	4.6646%	4.3257%	4.3695%	0.0000%
% To Date	98.4561%	92.8116%	98.6656%	97.9123%	97.2346%	98.4455%	62.5933%
June	\$183,806	\$187,184	\$220,679	\$201,547	\$325,848	\$366,962	\$0
%	1.3021%	1.1496%	1.3350%	1.1222%	1.6776%	1.7438%	0.0000%
% To Date	99.7582%	93.9612%	100.0006%	99.0344%	98.9122%	100.1893%	62.5933%
TOTALS	\$14,082,095	\$15,299,608	\$16,529,886	\$17,787,237	\$19,211,735	\$21,084,089	\$14,361,072
Delinquency	0.2418%	6.0388%	-0.0006%	0.9656%	1.0878%	-0.1893%	37.4067%

CENTRAL YAVAPAI FIRE DISTRICT FDAT Collection Information

	FY 16-17	FY 17-18	FY 18-19	FY 19-20	FY 20-21	FY 21-22	FY 22-23
Total Levy	\$313,900	\$333,290	\$333,290	\$366,547	\$400,000	\$400,000	\$400,000
Month	Collected	Collected	Collected	Collected	Collected	Collected	Collected
July	\$1,423	\$1,630	\$1,238	\$1,475	\$2,769	\$1,871	\$2,011
%	0.453%	0.489%	0.371%	0.403%	0.692%	0.468%	0.503%
% To Date	0.4533%	0.4890%	0.3715%	0.4025%	0.6923%	0.4677%	0.5026%
		\$534	\$707	\$1,109	\$662	\$1,498	
August %	\$661 0.211%	0.160%	0.212%	0.303%	0.166%	0.375%	\$575 0.144%
% To Date	0.6638%	0.160%	0.5835%	0.7050%	0.166%	0.8422%	0.6465%
September	\$8,777	\$12,654	\$3,182	\$7,941	\$879	\$4,669	\$4,994
%	2.796%	3.797%	0.955%	2.166%	0.220%	1.167%	1.249%
% To Date	3.4600%	4.4456%	1.5383%	2.8713%	1.0777%	2.0095%	1.8950%
October	\$86,411	\$93,081	\$139,813	\$459,768	\$160,480	\$159,909	\$157,752
%	27.528%	27.928%	41.949%	125.432%	40.120%	39.977%	39.438%
% To Date	30.9882%	32.3735%	43.4876%	128.3035%	41.1979%	41.9866%	41.3329%
November	\$75,219	\$74,651	\$59,861	\$128,454	\$48,339	\$52,249	\$55,107
%	23.9628%	22.3983%	17.9606%	35.0443%	12.0848%	13.0622%	13.7768%
% To Date	54.9510%	54.7717%	61.4482%	163.3478%	53.2826%	55.0488%	55.1097%
December	\$24,923	\$21,663	\$25,413	(\$344,794)	\$39,219	\$35,029	\$35,365
%	7.9398%	6.4997%	7.6250%	-94.0656%	9.8048%	8.7572%	8.8413%
% To Date	62.8908%	61.2715%	69.0732%	69.2822%	63.0874%	63.8060%	63.9510%
January	\$11,762	\$11,312	\$11,149	\$11,446	\$12,625	\$15,294	\$0
%	3.7471%	3.3939%	3.3450%	3.1227%	3.1562%	3.8235%	0.0000%
% To Date	66.6378%	64.6654%	72.4183%	72.4049%	66.2436%	67.6294%	63.9510%
February	\$8,291	\$8,056	\$7,409	\$10,419	\$6,657	\$5,785	\$0
%	2.641%	2.417%	2.223%	2.842%	1.664%	1.446%	0.000%
% To Date	69.2790%	67.0825%	74.6413%	75.2473%	67.9079%	69.0756%	63.9510%
March	\$12,638	\$12,174	\$13,713	\$13,361	\$10,897	\$8,259	\$0
%	4.0261%	3.6528%	4.1143%	3.6452%	2.7242%	2.0646%	0.0000%
% To Date	73.3051%	70.7354%	78.7556%	78.8925%	70.6320%	71.1403%	63.9510%
April	\$62,586	\$63,209	\$79,859	\$85,315	\$88,842	\$89,498	\$0
%	19.9382%	18.9651%	23.9607%	23.2754%	22.2104%	22.3745%	0.0000%
% To Date	93.2433%	89.7005%	102.7163%	102.1679%	92.8424%	93.5148%	63.9510%
May	\$23,662	\$23,731	\$18,881	\$21,832	\$19,620	\$19,623	\$0
%	7.5381%	7.1201%	5.6650%	5.9561%	4.9050%	4.9058%	0.0000%
% To Date	100.7814%	96.8206%	108.3813%	108.1240%	97.7475%	98.4206%	63.9510%
June	\$4.682	\$5.094	\$5.726	\$4,474	\$6,987	\$6,978	\$0
June %	1.4916%	\$5,094 1.5285%	1.7181%	1.2206%	1.7468%	1.7445%	0.0000%
% To Date	1.4916%	98.3491%	1.7181%	1.2206%	99,4943%	1.7445%	63.9510%
TOTALS	\$321,035 -2,2729%	\$327,788	\$366,950	\$400,799 -9.3446%	\$397,977	\$400,660	\$255,804
Delinquency	-2.2729%	1.6509%	-10.0994%	-9.3446%	0.5057%	-0.1651%	36.0490%
	100.0000%	100.0000%	100.0000%	100.0000%	100.0000%	100.0000%	100.0000%

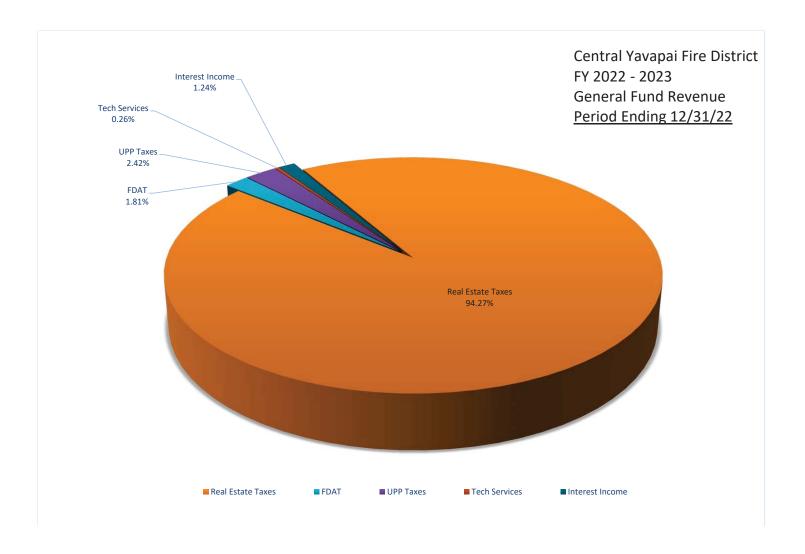


2022 - 2023 Cash Flow by Month: DECEMBER

	Actual						Projected					
	July	Aug.	Sept.	Oct.	Nov.	Dec.	Jan.	Feb.	March	April	May	June
Revenues:												
Property Taxes	79,538	22,797	235,478	9,527,769	2,604,225	1,891,266	1,911,957	1,911,957	1,911,957	1,911,957	1,911,957	1,911,957
FDAT	2,011	575	4,994	157,752	55,107	35,365	33,333	33,333	33,333	33,333	33,333	33,333
Fee for Service	5,124	8,804	5,124	5,124	5,891	5,124	4,639	4,639	4,639	4,639	4,639	4,639
Interest Income	-	873	1,168	-	-	24,306	-	-	-	-	-	-
Grants	-	-	-	-	-	-	-	-	-	-	-	-
Misc. Non Levy	842	-	-	-	-	-	-	-	-	-	-	-
RevenueTotals:	87,515	33,049	246,764	9,690,645	2,665,223	1,956,061	1,949,929	1,949,929	1,949,929	1,949,929	1,949,929	1,949,929
Expenditures:												
Audit/Accounting, Election, Legal, Fire Board Expenses	-	-	540	-	4,673	-	8,208	8,208	8,208	8,208	8,208	8,208
Fire Authority Funding	381,063	87,515	33,049	246,764	9,690,645	2,665,223	1,941,721	1,941,721	1,941,721	1,941,721	1,941,721	1,941,721
Miscellaneous	350	(350)		-	22	1						
ExpenditureTotals:	381,413	87,165	33,589	246,764	9,695,340	2,665,223	1,949,929	1,949,929	1,949,929	1,949,929	1,949,929	1,949,929
Monthly Net Cash	(293,898)	(54,116)	213,175	9,443,881	(7,030,117)	(709,162)	-	-	-	-	-	-
Cumulative Net Cash	(273,898)	(328,014)	(114,839)	9,329,042	2,298,925	1,589,763	-	-	-	-	-	-
Cash Balance (Carryover)	20,000	(34,116)	179,059	9,622,940	2,592,823	1,883,661	-	-	-	-	-	-
	-	-	-	-	-	-	-	-	-	-	-	-

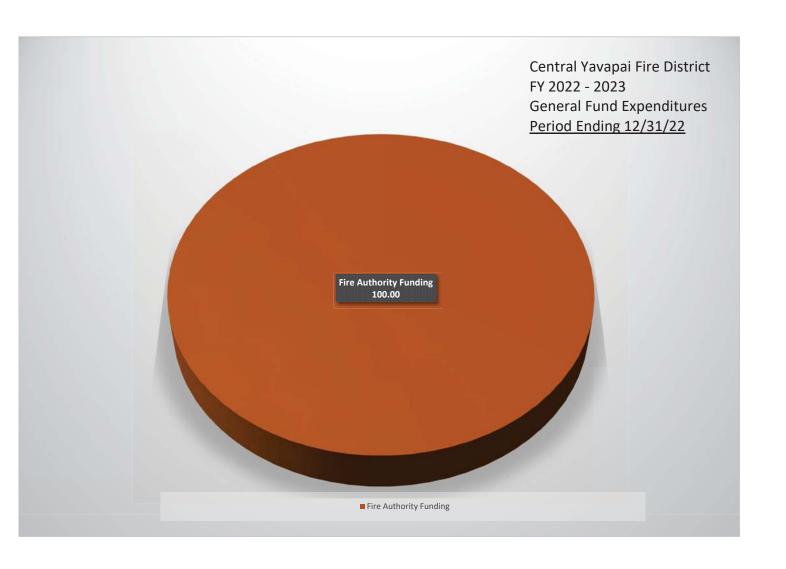
CENTRAL YAVAPAI FIRE DISTRICT REVENUE GRAPH DATA

	Revenue	Budget	%
Real Estate Taxes	\$ 1,843,989	\$ 22,943,481	94.27
FDAT	\$ 35,365	\$ 400,000	1.81
UPP Taxes	\$ 47,277	\$ -	2.42
Tech Services	\$ 5,124	\$ 55,668	0.26
Interest Income	\$ 24,306	\$ -	1.24
Other Income	\$ -	\$ -	0.00
TOTALS:	\$ 1,956,061	\$ 23,399,149	100.00



CENTRAL YAVAPAI FIRE DISTRICT EXPENSE GRAPH DATA

	Expense	Budget	%
Audit/Accounting, Election, Legal, Fire Board Expenses	\$0	\$ 13,500	0.00
Miscellaneous	\$1	\$ -	0.00
Other Prof. Services	\$0	\$ 85,000	0.00
Fire Authority Funding	\$2,665,223	\$ 23,300,649	100.00
TOTAL:	\$2,665,223	\$ 23,399,149	100.00



CENTRAL YAVAPAI FIRE DISTRICT GENERAL FUND - DECEMBER, 2022

TOTAL:	\$ 1,956,060.88
Other:	\$ -
Fire District Deposits:	\$ 5,124.13
Investment Interest Received: Wells Fargo	\$ 3,624.64
Investment Interest Received: State Treasurer	\$ 20,681.13
FDAT:	\$ 35,365.26
UPP Taxes:	\$ 47,276.89
Real Estate Taxes:	\$ 1,843,988.83

Transferred to CAFMA:	\$	2,665,222.58	
Transferred to CALIVIA.	Y		



Monthly Statement

Date Range: 12/1/2022 to 12/31/2022

Central Yavapai Fire Dist - General Fund Fund: 6060040000

8603 E EASTRIDGE RD STE A PRESCOTT VALLEY, AZ 86314



Monthly Statement

Account	Period	YTD		
6060040000	Central Yavapai Fire Dis	st GF		
Begin Balance:	3,006,987.21	723,390.51		
Income:	1,956,060.88	14,679,255.82		
LOC Advance:	.00	.00		
Expense:	(2,669,896.33)	(13,109,494.57)	LOC:	.00.
LOC Payments:		.00	Warrants Outstanding:	.00.
Cash Balance:		2,293,151.76	End:	2,293,151.76
	Month	ly Statement Sun	nmary	
Source Code	THE RESIDENCE OF THE PERSON OF		MTDAmount	YTDAmount



Monthly Statement

6060040000 Centr	ral Yavapai Fire Dist GF Beginning Balance:	3,006,987.21	723,390.51
11100.2010	2010 Real Estate Taxes	2.79	2.79
11100.2011	2011 Real Estate Taxes	3.07	3.07
11100.2012	2012 Real Estate Taxes	3.61	8.20
11100.2013	2013 Real Estate Taxes	3.87	8.79
11100.2014	2014 Real Estate Taxes	3.91	8.89
11100.2015	2015 Real Estate Taxes	4.11	7.84
11100.2016	2016 Real Estate Taxes	1.94	5.89
11100.2017	2017 Real Estate Taxes	1.97	6.19
11100.2018	2018 Real Estate Taxes	2.00	2.65
11100.2019	2019 Real Estate Taxes	2.02	(11.87)
11100.2020	2020 Real Estate Taxes	2.01	98.85
11100.2021	2021 Real Estate Taxes	17,010.59	150,989.30
11100.2022	2022 Real Estate Taxes	1,826,946.94	13,947,781.42
12100.2008	2008 Personal Property Taxes	.00	4.74
12100.2009	2009 Personal Property Taxes	.00	4.75
12100.2010	2010 Personal Property Taxes	.00	18.60
12100.2011	2011 Personal Property Taxes	.00	44.56
12100.2012	2012 Personal Property Taxes	1.72	16.09
12100.2013	2013 Personal Property Taxes	.00	75.48
12100.2014	2014 Personal Property Taxes	.00	87.34
12100.2015	2015 Personal Property Taxes	.00	75.57
12100.2016	2016 Personal Property Taxes	.00	216.96
12100.2017	2017 Personal Property Taxes	.00	91.11
12100.2018	2018 Personal Property Taxes	.00	347.79
12100.2019	2019 Personal Property Taxes	31.80	461.10
12100.2020	2020 Personal Property Taxes	.00	1,452.68
12100.2021	2021 Personal Property Taxes	49.54	10,073.84
12100.2022	2022 Personal Property Taxes	47,193.83	249,189.44
31115.0	BOS Sale-Taxes	.00	842.36
37122.0	Fire District Deposit	5,124.13	35,191.02
37150.0	FDAT Distributions	35,365.26	255,803.97
38109.0	Interest on Investments St Treas	20,681.13	22,614.85
38113.0	Interest on Investments-Wells Fargo	3,624.64	3,731.56
90002.0	Interest Pd on Tax Roll Corrections	(.85)	(23.48)
91032.0	Warrants Redeemed	(4,672.90)	(5,212.90)
91702.0	Transfer out	(2,665,222.58) -	(13,104,258.19)
92185.0	Paying Agent Fees	.00	.00
	Ending Balance:	2,293,151.76	2,293,151.76



Monthly Statement

Date Notes	Doc #	Amount C	NAME OF TAXABLE PARTY.
6060040000 Central Yavapai Fire Dist GF		Beginning Balance: 3,006,987	
11100.2010 2010 Real Estate Taxes		Source Code Total:	
12/05 Tax Distribution	0	No. 16 (1-16)	
11100.2011 2011 Real Estate Taxes		Source Code Total:	3.07
12/05 Tax Distribution	0		С
11100.2012 2012 Real Estate Taxes		Source Code Total:	
12/05 Tax Distribution	0	0.00	С
11100.2013 2013 Real Estate Taxes		Source Code Total:	
12/05 Tax Distribution	0		С
11100.2014 2014 Real Estate Taxes		Source Code Total:	
12/05 Tax Distribution	0	830.7	С
11100.2015 2015 Real Estate Taxes		Source Code Total:	
12/05 Tax Distribution	0	4.11	С
11100,2016 2016 Real Estate Taxes		Source Code Total:	
12/05 Tax Distribution	0		С
11100,2017 2017 Real Estate Taxes		Source Code Total:	
12/05 Tax Distribution	0	1.97	С
11100.2018 2018 Real Estate Taxes		Source Code Total:	
12/05 Tax Distribution	0	2,00	C
11100.2019 2019 Real Estate Taxes		Source Code Total:	
12/05 Tax Distribution	0	2.02	C
11100.2020 2020 Real Estate Taxes		Source Code Total:	
12/05 Tax Distribution	0	2.01	
11100.2021 2021 Real Estate Taxes		Source Code Total: 17,01	
12/02 Tax Distribution	0	100.15	С
12/05 Tax Distribution	0	254.57	С
12/05 Tax Distribution	0	425.57	С
12/05 Tax Distribution	0	72.49	С
12/06 Tax Distribution	0	234.04	С
12/07 Tax Distribution	0	121.94	С
12/07 Tax Distribution	0	430.03	С
12/07 Tax Distribution	0	139.99	С
12/08 Tax Distribution	0	322.09	С
12/08 Tax Distribution	0	806.87	С
12/08 Tax Distribution	0	66.19	С
12/09 Tax Distribution	0	553.66	С
12/09 Tax Distribution	0	384.19	С
12/12 Tax Distribution	0	13.56	C
12/12 Tax Distribution	0	847.44	С
12/13 Tax Distribution	0	2,471.12	С
12/13 Tax Distribution	0	364.12	С
12/13 Tax Distribution	0	7.00	С



Monthly Statement

12/15 Tax Distribution	0	423.16	С
12/16 Tax Distribution	0	773.70	С
12/16 Tax Distribution	0	383.29	С
12/19 Tax Distribution	0	739.48	С
12/19 Tax Distribution	0	381.14	С
12/20 Tax Distribution	0	441.14	С
12/20 Tax Distribution	0	58.32	С
12/21 Tax Distribution	0	33.12	С
12/22 Tax Distribution	0	335.81	С
12/23 Tax Distribution	0	669.24	С
12/23 Tax Distribution	0	38.60	С
12/27 Tax Distribution	0	73.34	С
12/27 Tax Distribution	0	53.28	С
12/28 Tax Distribution	0	2,467.96	С
12/28 Tax Distribution	0	391.06	С
12/29 Tax Distribution	0	1,022.99	С
12/29 Tax Distribution	0	235.30	С
12/30 Tax Distribution	0	254.75	С
12/30 Tax Distribution	0	290.95	С
12/30 Tax Distribution	0	328.94	С
11100.2022 2022 Real Estate Taxes		Source Code Total: 1,826,94	46.94
12/01 Tax Distribution	0	30,962.73	С
12/01 Tax Distribution	0	2,180.27	С
12/02 Tax Distribution	0	4,696.16	С
12/02 Tax Distribution	0	13,824.19	С
12/02 Tax Distribution	0	14,411.53	C
12/05 Tax Distribution	0	4,757.63	С
12/05 Tax Distribution	0	30,532.56	С
12/05 Tax Distribution	0	43,917.49	С
12/05 Tax Distribution	0	.70	С
	0	54,122.25	С
12/06 Tax Distribution	0	(681.65)	С
12/06 Tax Distribution	0	19,670.00	С
12/06 Tax Distribution 12/06 Tax Distribution	0	(48.31)	С
	0	4,682.46	С
12/06 Tax Distribution	0	24,353.97	С
12/07 Tax Distribution	0	24,991.81	С
12/07 Tax Distribution	0	1,313.56	С
12/07 Tax Distribution	0	24,985.63	С
12/07 Tax Distribution	0	5,222.57	С
12/08 Tax Distribution	0	31,827.05	С
12/08 Tax Distribution	0	3,008.05	С
12/08 Tax Distribution 12/08 Tax Distribution	0	42,277.44	С



Monthly Statement

12/09 Tax Distribution	0		С
12/09 Tax Distribution	0	- I was a second of the second	С
12/12 Tax Distribution	0		С
12/12 Tax Distribution	0		С
12/12 Tax Distribution	0		С
12/13 Tax Distribution	0		С
12/13 Tax Distribution	0		С
12/13 Tax Distribution	0	50000 \$100000000000000000000000000000000	С
12/13 Tax Distribution	0		С
12/13 Tax Distribution	0		С
12/14 Tax Distribution	0		С
12/14 Tax Distribution	0	74574 St. 1824 St. 1824	С
12/14 Tax Distribution	0		С
12/15 Tax Distribution	0		С
12/15 Tax Distribution	0		С
12/16 Tax Distribution	0		С
12/16 Tax Distribution	0	63,019.71	С
12/19 Tax Distribution	0	42,122.89	С
12/19 Tax Distribution	0	25,616.67	С
12/20 Tax Distribution	0	101,327.91	С
12/20 Tax Distribution	0	48,525.03	С
12/21 Tax Distribution	0	68,995.49	С
12/21 Tax Distribution	0	15,347.64	С
12/22 Tax Distribution	0	8,066.56	С
12/22 Tax Distribution	0	32,688.70	С
12/22 Tax Distribution	0	27,251.81	С
12/23 Tax Distribution	0	95,924.02	С
12/23 Tax Distribution	0	2,084.88	С
12/27 Tax Distribution	0	34,155.64	С
12/27 Tax Distribution	0	42,823.09	С
12/27 Tax Distribution	0	212.14	С
12/28 Tax Distribution	0	27,030.24	С
12/28 Tax Distribution	0	4,977.38	С
12/28 Tax Distribution	0	43,466.45	С
12/28 Tax Distribution	0	58.58	С
12/29 Tax Distribution	0	40,637.33	С
12/29 Tax Distribution	0	9,529.93	С
12/29 Tax Distribution	0	63,437.19	С
12/29 Tax Distribution	0	18,753.65	С
12/30 Tax Distribution	0	25,880.30	С
12/30 Tax Distribution	0	67,729.62	С
12/30 Tax Distribution	0	1,072.33	С
12/30 Tax Distribution	0	26,200.03	С



Monthly Statement

12100.2012 2012 Personal Property Taxes		Source Code Total	
12/07 Tax Distribution	0	1.72	
12100.2019 2019 Personal Property Taxes		Source Code Total:	
12/05 Tax Distribution	0	31.80	С
12100.2021 2021 Personal Property Taxes		Source Code Total:	
12/05 Tax Distribution	0	41.63	
12/14 Tax Distribution	0	7.91	
12100.2022 2022 Personal Property Taxes		Source Code Total: 47,3	
12/01 Tax Distribution	0	305.68	С
12/01 Tax Distribution	0	43.11	
12/02 Tax Distribution	0	9.45	
12/05 Tax Distribution	0	565.85	
12/05 Tax Distribution	0	1,636.74	
12/06 Tax Distribution	0	589.05	
12/06 Tax Distribution	0	1,961.35	
12/06 Tax Distribution	0	11.38	
12/07 Tax Distribution	0	744.06	
12/07 Tax Distribution	0	233.13	С
12/07 Tax Distribution	0	18.11	С
12/07 Tax Distribution	0	113.75	С
12/08 Tax Distribution	0	109.59	С
12/08 Tax Distribution	0	762.41	С
12/08 Tax Distribution	0	1,568.54	С
12/09 Tax Distribution	0	(134.44)	С
12/09 Tax Distribution	0	41.89	С
12/12 Tax Distribution	0	270.83	С
12/13 Tax Distribution	0	234.26	C
12/13 Tax Distribution	0	229.39	C
12/13 Tax Distribution	0	1,800.25	C
12/14 Tax Distribution	0	6,993.34	C
12/14 Tax Distribution	0	595.09) C
12/15 Tax Distribution	0	18.11	С
12/16 Tax Distribution	0	885.29) C
12/16 Tax Distribution	0	253.67	7 C
12/19 Tax Distribution	0	1,070.10) C
	0	286.92	2 C
12/19 Tax Distribution	0	928.92	2 C
12/20 Tax Distribution	0	2,330.94	4 C
12/20 Tax Distribution	0	6,712.88	
12/21 Tax Distribution	0	3,071.03	
12/22 Tax Distribution	0	575.83	
12/22 Tax Distribution	0	857.35	
12/23 Tax Distribution 12/27 Tax Distribution	0	191.74	



Monthly Statement

12/27 Tay Distribution	0	574.59	С
12/27 Tax Distribution 12/28 Tax Distribution	0	2,295.78	С
	0	4,155.06	С
12/28 Tax Distribution 12/29 Tax Distribution	0	149.37	С
	0	127.84	С
12/29 Tax Distribution	0	272.32	С
12/29 Tax Distribution	0	1,400.83	С
12/29 Tax Distribution	0	810.04	С
12/30 Tax Distribution	0	1,069.90	С
12/30 Tax Distribution	0	452.51	С
12/30 Tax Distribution	· ·	Source Code Total: 5,12	24.13
37122.0 Fire District Deposit	0		С
12/08 DEPOSIT	· ·	Source Code Total: 35,36	
37150.0 FDAT Distributions	0	1,018.87	C
12/01 Fire Dist Assistance Tax 0.139752	0	472.00	С
12/02 Fire Dist Assistance Tax 0.139752	0	1,423.51	С
12/05 Fire Dist Assistance Tax 0.139752	0	1,035.89	С
12/06 Fire Dist Assistance Tax 0.139752	0	1,339.00	С
12/07 Fire Dist Assistance Tax 0.139752	0	1,571.68	С
12/08 Fire Dist Assistance Tax 0.139752	0	1,078.73	С
12/09 Fire Dist Assistance Tax 0.139752	0	1,267.92	С
12/12 Fire Dist Assistance Tax 0.139752	0		С
12/13 Fire Dist Assistance Tax 0.139752	0	2,060.61	С
12/14 Fire Dist Assistance Tax 0.139752	0	3,058.72	С
12/15 Fire Dist Assistance Tax 0.139752	0	849.04	
12/16 Fire Dist Assistance Tax 0.139752	0	1,871.41	С
12/19 Fire Dist Assistance Tax 0.139752	0	1,523.84	С
12/20 Fire Dist Assistance Tax 0.139752	0	2,906.63	С
12/21 Fire Dist Assistance Tax 0.139752	0	2,088.98	С
12/22 Fire Dist Assistance Tax 0.139752	0	1,303.30	С
12/23 Fire Dist Assistance Tax 0.139752	0	2,239.24	С
12/27 Fire Dist Assistance Tax 0.139752	0	1,596.06	С
12/28 Fire Dist Assistance Tax 0.139752	0	1,750.97	С
12/29 Fire Dist Assistance Tax 0.139752	0	2,096.91	С
12/30 Fire Dist Assistance Tax 0.139752	0	2,811.95	С
38109.0 Interest on Investments St Treas		Source Code Total: 20,6	
12/30 Investment Interest	0	20,681.13	С
38113.0 Interest on Investments-Wells Fargo		Source Code Total: 3,6	
12/30 Investment Interest	0	3,624.64	С
90002.0 Interest Pd on Tax Roll Corrections		Source Code Total:	
12/06 82874 103-01-791S7 2022 Adjustment/Corr Refund	82874	(.85)	D
91032.0 Warrants Redeemed		Source Code Total: (4,6	72.90)
12/01 Paid Warrants	0	(607.50)	D
12/02 Paid Warrants	0	(4,000.00)	D



Monthly Statement

Date Range: 12/1/2022 to 12/31/2022

12/05 Paid Warrants	0	(65.40)	D
91702.0 Transfer out		Source Code Total: (2,665,22	22.58)
12/20 Transfer request email per Karen, 12/20/22	0	(2,665,222.58)	D
	ral Vavanai Fire Dist (GF Ending Balance: 2,293,1	51.76

Warrant Detail

Payee Name	Warrant	Amount	Issue Dt	Status Dt	Voucher
6060040000 Central Yavapai Fire Dist GF				Account	Total: 4,672.90
Fund: 0600				Fund	Total: 4,672.90
Status: PAID				Status	Total: 4,672.90
	0706001071	607.50	11/28/22	12/01/2	2
/	0706001072	4,000.00	11/28/22	12/02/2	2
/	0706001073	65.40	11/28/22	12/05/2	2
	Count	Amoun	t		
Total PAID:	3	4,672.9	0		

CENTRAL YAVAPAI FIRE DISTRICT

Bank Reconciliation Summary

For the Bank Statement ending: 12/31/2022

BANK CONTROL ID: CYFD - GENERAL FUND	DESC: GENERAL FUND	ACCOUNT NO: 110
Beginning Balance:	12/01/22	\$3,006,987.21
Deposits and Credits:		\$1,956,060.88
Checks and Charges:		(\$2,669,896.33
Adjustments:		\$0.00
Ending Balance Per Reconciliation:		\$2,293,151.76
Ending Balance Per Bank Statement:	12/31/22	\$2,293,151.76
* Outstanding Deposits and Credits:	12/31/22	\$0.00
* Outstanding Checks and Charges:	12/31/22	\$0.00
Ending Book Balance:	12/31/22	\$2,293,151.76

^{*} Outstanding amounts are all outstanding credits and charges dated prior or equal to the Reconciliation date.

BR Checks and Charges Cleared

For the Bank Statement ending: 12/31/22

CYFD	General Fund	Gene	ral Fund		1100
Date	Document	Description	Module	Company	Amount
11/28/22	706001071	Law Off. of Nicolas Cornelius	AP	CYFD	\$607.50
11/28/22	706001072	Henry & Horne LLP	AP	CYFD	\$4,000.00
11/28/22	706001073	Purple Sage Embroidery & Award	AP	CYFD	\$65.40
12/31/22	Cash With Yav Cty	Fire Authority Funding - Novem	GL	CYFD	\$2,665,222.58
12/31/22	Cash With Yav Cty	Tax Roll Corrections - Dec 202	GL	CYFD	\$0.85
			TOTAL CHECKS AN	D CHARGES CLEARED:	\$2,669,896.33

1/11/23 1:38:48 PM

CENTRAL YAVAPAI FIRE DISTRICT

Page: 1

BR Checks and Charges Outstanding

For the Bank Statement ending:

Date	Document	Description	Module	Company	Amount

TOTAL CHECKS AND CHARGES OUTSTANDING:

BR Deposits and Credits Cleared

For the Bank Statement ending: 12/31/22

CYFD	General Fund	Gene	ral Fund		1100
Date	Document	Description	Module	Company	Amount
12/08/22	5145	Deposit	AR	CYFD	\$5,124.13
12/31/22	Cash With Yav Cty	Tax and Interest Revenue - Dec	GL	CYFD	\$1,950,936.75
			TOTAL DEPOSITS A	ND CREDITS CLEARED:	\$1,956,060.88

1/11/23 1:39:00 PM

CENTRAL YAVAPAI FIRE DISTRICT

Page: 1

BR Deposits and Credits Outstanding

For the Bank Statement ending:

Date	Document	Description	Module	Company	Amount

TOTAL DEPOSITS AND CREDITS OUTSTANDING:

CENTRAL YAVAPAI FIRE DISTRICT

Bank Reconciliation Register

Document Number	Date	BR Status	Void?	Description	Date Cleared	Amount			
MODULE: DEPOSITS FROM ACCOUNTS RECEIVABLE									
BANK CONTROL ID: CYFD - GENERAL FUND									
5145	12/08/22	Marked	No	Deposit	01/11/23	\$5,124.13			
					SUB TOTAL FOR BANK:	\$5,124.13			
					TOTAL FOR MODULE:	\$5,124.13			
MODULE: JOURNAL EN	TRIES FROM GEN	ERAL LEDGE	₹						
BANK CONTROL ID: CYF	D - GENERAL FUND								
Cash With Yav Cty	12/31/22	Marked	No	Fire Authority Funding - Novem	01/11/23	\$2,665,222.58			
Cash With Yav Cty	12/31/22	Marked	No	Tax and Interest Revenue - Dec	01/11/23	\$1,950,936.75			
Cash With Yav Cty	12/31/22	Marked	No	Tax Roll Corrections - Dec 202	01/11/23	\$0.85			
					SUB TOTAL FOR BANK:	\$4,616,160.18			
					TOTAL FOR MODULE:	\$4,616,160.18			

1/11/23 1:38:17 PM

CENTRAL YAVAPAI FIRE DISTRICT

Page: 1

BR Adjustments Report

For the Bank Statement ending:

Date Document Description GL Account Offset Amt Adj. Amt

DOCUMENT:

ADJUSTMENT DOCUMENT "TOTAL:

TOTAL FOR ALL ADJUSTMENTS:

1/11/23 1:39:12 PM

CENTRAL YAVAPAI FIRE DISTRICT

Income Statement

(Original Budget to Actual Comparison)
For the period of 12/1/2022 Through 12/31/2022

			Current Perio	od		Year To Date		ate	
	Account	Actual	Budget	Variance	%	Actual	Budget	Variance	%
Revenues									
Real Estate Tax	400000000	\$1,843,988.83	\$0.00	\$1,843,988.83	0.0%	\$14,098,912.01	\$22,943,481.00	\$(8,844,568.99)	(38.5)%
Personal Property Tax	410000000	47,276.89	0.00	47,276.89	0.0	262,160.05	0.00	262,160.05	0.0
Fire District Assistance Tax	420000000	35,365.26	0.00	35,365.26	0.0	255,803.97	400,000.00	(144,196.03)	(36.0)
Tax Revenue - Other	425000000	0.00	0.00	0.00	0.0	842.36	0.00	842.36	0.0
Cell Tower Lease Revenue	477500000	5,124.13	0.00	5,124.13	0.0	35,191.02	55,668.00	(20,476.98)	(36.8)
Interest Income-General Fund	490000000	24,305.77	0.00	24,305.77	0.0	26,346.41	0.00	26,346.41	0.0
Net Revenues	_	\$1,956,060.88	\$0.00	\$1,956,060.88	0.0 %	\$14,679,255.82	\$23,399,149.00	\$(8,719,893.18)	(37.3)%
Personnel Expenses									
Fire Authority Funding	670010000	\$2,665,222.58	\$0.00	\$(2,665,222.58)	0.0%	\$13,104,258.19	\$23,300,649.00	\$10,196,390.81	43.8%
Total Personnel Expenses	_	\$2,665,222.58	\$0.00	\$(2,665,222.58)	0.0 %	\$13,104,258.19	\$23,300,649.00	\$10,196,390.81	43.8 %
Service Expenses									
Audit & Accounting	640010000	\$0.00	\$0.00	\$0.00	0.0%	\$4,000.00	\$7,500.00	\$3,500.00	46.7%
Other Prof Services/Admin	640510000	0.00	0.00	0.00	0.0	0.00	85,000.00	85,000.00	100.0
Legal Services - Routine	641010000	0.00	0.00	0.00	0.0	607.50	5,000.00	4,392.50	87.9
Legal Services - Non-Routine	641010600	0.00	0.00	0.00	0.0	540.00	0.00	(540.00)	0.0
Fire Board Expenses	644110000	0.00	0.00	0.00	0.0	65.40	1,000.00	934.60	93.5
Misc/Admin	661010000	0.85	0.00	(0.85)	0.0	23.48	0.00	(23.48)	0.0
Total Service Expenses	_	\$0.85	\$0.00	\$(0.85)	0.0 %	\$5,236.38	\$98,500.00	\$93,263.62	94.7 %
Total Expenses		\$2,665,223.43		\$(2,665,223.43)		\$13,109,494.57	\$23,399,149.00	\$10,289,654.43	44.0%
Income (Loss) from Operations		\$(709,162.55)	\$0.00	\$(709,162.55)	0.0%	\$1,569,761.25	\$0.00	\$1,569,761.25	0.0%
Contingency									
Funded Contingency/Admin	780010000	\$0.00	\$0.00	\$0.00	0.0%	\$0.00	\$(20,000.00)	\$20,000.00	100.0%
Total Contingency	-	\$0.00	\$0.00	\$0.00	0.0 %	\$0.00	\$(20,000.00)	\$20,000.00	100.0 %
Net Income (Loss)	-	\$(709,162.55)	\$0.00	\$(709,162.55)	0.0%	\$1,569,761.25	\$(20,000.00)	\$1,589,761.25	7948.8%
Net income (Loss)	-	φ(100,102.00)	\$0.00	φ(103,162.55)	0.0%	φ1,509,761.25	φ(∠0,000.00)	φ1,505,761.25	1 340.0%

CENTRAL YAVAPAI FIRE DISTRICT

Balance Sheet As of 12/31/2022

Assets

Current Assets		
Cash with Yavapai County	\$2,293,151.76	
Taxes Receivable	384,065.97	
Misc. Receivables	4,218.44	
Total Current Assets		\$2,681,436.17
Total Assets	_	\$2,681,436.17
Liabilities and Net Asset	s	
Current Liabilities		
Accounts Payable	\$2,048.00	
Deferred Revenue	281,731.05	
Total Current Liabilities		\$283,779.05
Total Liabilities	_	\$283,779.05
Net Assets		
Fund Balance	\$827,895.87	
Current Year Net Assets	1,569,761.25	
Total Net Assets		2,397,657.12
Total Liabilities and Net Assets	_	\$2,681,436.17

1/11/23 1:40:39 PM

CENTRAL YAVAPAI FIRE DISTRICT

GL Account Ledger - Detail By Period

12/1/2022 through 12/31/2022

Batch	Journal	Entry #	Date	Job	Document	Description	Debits	Credits	Balance
1100.0.0.0	00		CASH WI	TH YAVAPAI C	COUNTY				\$3,002,314.31
4988	CR	1489518	12/08/22		3324803110	AT&T MOBILITY, LLC -	5,124.13	-	3,007,438.44
4991	Α	1489528	12/31/22		Cash With Yav Cty	Fire Authority Funding - November, 2022	-	2,665,222.58	342,215.86
4993	Α	1489536	12/31/22		Cash With Yav Cty	Tax and Interest Revenue - Dec 2022	1,950,936.75	-	2,293,152.61
4994	Α	1489542	12/31/22		Cash With Yav Cty	Tax Roll Corrections - Dec 2022	-	0.85	2,293,151.76
						CASH WITH YAVAPAI COUNTY TOTALS:	\$1,956,060.88	\$2,665,223.43	\$2,293,151.76
						TOTAL OF LEDGER:	\$1,956,060.88	\$2,665,223.43	\$2,293,151.76

Page: 1

1/11/23 1:40:47 PM

CENTRAL YAVAPAI FIRE DISTRICT

GL Trial Balance Worksheet

For The Period of 12/1/2022 through 12/31/2022

Balances

Account	Description	Beginning	Debits	Credits	Ending	Adjustments
1100.0.0.000	Cash with Yavapai County	\$3,002,314.31	\$1,956,060.88	\$2,665,223.43	\$2,293,151.76	
	TOTALS:	\$3,002,314.31	\$1,956,060.88	\$2,665,223.43	\$2,293,151.76	

Page: 1

^{*} Inactive accounts are marked and appear in grey.

CENTRAL YAVAPAI FIRE DISTRICT GENERAL FUND BANK RECONCILIATION JANUARY, 2023

\$ 2,293,151.76
\$ 5,124.13
\$ 836,814.27
\$ -
\$ (1,956,060.88)
\$ (390.85)
\$ (89.23)
\$ 1,178,549.20
\$ \$ \$ \$ \$

Bank Statement Balance:	
Balance Per Bank:	\$ 1,178,549.20
Outstanding Checks:	\$ -
Outstanding Deposits:	\$ -

Difference Between Balances:	\$ -

Ending Balance:	\$ 1,178,549.20
G/L Ending Balance:	\$ 1,178,549.20
	\$ 1,178,549.20

Deposits Per Bank Statement:	
Real Estate Taxes:	\$ 800,985.18
Personal Property Taxes:	\$ 20,996.51
Fire District Assistance Tax:	\$ 14,832.58
Interest Income:	\$ -
Fire District Deposits:	\$ 5,124.13
Outstanding Deposits:	\$ -
Other:	\$ -
Other:	\$ -
Ending Balance:	\$ 841,938.40

Bank Reconciliation Register:	
Checks From Accounts Payable:	\$ 390.85
Other: GL JE Fire Authority Funding	\$ 1,956,060.88
Other: Tax Roll Corrections	\$ 89.23
Total:	\$ 1,956,540.96
Deposits From Accounts Receivable:	\$ 5,124.13
Other: GL JE Tax Revenue:	\$ 836,814.27
Ending Balance:	\$ 841,938.40

Scott Freitag Digitally signed by Scott Freitag Date: 2023.02.17 11:31:01

Reconciliation Approved By:

Scott Freitag, Fire Chief

Reconciliation Reviewed By:

Dave Tharp Date: 2023.02.15 20:40:51

Digitally signed by Dave Tharp -07'00'

David Tharp, Assistant Chief of Administration

Karen Mauldin Digitally signed by Karen Mauldin Date: 2023.02.14 13:35:17 -07'00'

Reconciliation Prepared By:

Karen Mauldin, Finance Manager

CENTRAL YAVAPAI FIRE DISTRICT General Fund Tax Collection Information

	FY 16-17	FY 17-18	FY 18-19	FY 19-20	FY 20-21	FY 21-22	FY 22-23
Total Levy	\$14,116,233	\$16,282,904	\$16,529,780	\$17,960,663	\$19,423,017	\$21,044,253	\$22,943,481
Month	Collected						
July	\$50,468	\$47,993	\$48,809	\$53,398	\$113,844	\$91,719	\$79,538
%	0.358%	0.295%	0.295%	0.297%	0.586%	0.436%	0.347%
% To Date	0.3575%	0.2947%	0.2953%	0.2973%	0.5861%	0.4358%	0.3467%
August	\$26,519	\$25,442	\$29,028	\$18,645	\$21,440	\$30,145	\$22,797
%	0.188%	0.156%	0.176%	0.104%	0.110%	0.143%	0.099%
% To Date	0.5454%	0.4510%	0.4709%	0.4011%	0.6965%	0.5791%	0.4460%
September	\$789,429	\$768,730	\$136,335	\$151,569	\$38,040	\$272,297	\$235,478
%	5.592%	4.721%	0.825%	0.844%	0.196%	1.294%	1.026%
% To Date	6.1377%	5.1721%	1.2957%	1.2450%	0.8924%	1.8730%	1.4724%
October	\$3,589,494	\$6,179,209	\$6,735,649	\$7,842,869	\$7,733,468	\$8,922,036	\$9,527,769
%	25.428%	37.949%	40.749%	43.667%	39.816%	42.397%	41.527%
% To Date	31.5659%	43.1211%	42.0442%	44.9119%	40.7084%	44.2696%	42.9995%
November	\$3,154,358	\$1,286,322	\$2,208,068	\$1,675,932	\$2,373,821	\$2,237,664	\$2,604,225
%	22.346%	7.900%	13.358%	9.331%	12.222%	10.633%	11.351%
% To Date	53.9115%	51.0210%	55.4024%	54.2431%	52.9301%	54.9027%	54.3501%
December	\$896,697	\$987,194	\$1,064,960	\$1,336,392	\$1,753,590	\$1,651,663	\$1,891,266
%	6.3522%	6.0628%	6.4427%	7.4407%	9.0284%	7.8485%	8.2432%
% To Date	60.2637%	57.0837%	61.8450%	61.6837%	61.9585%	62.7512%	62.5933%
January	\$368,574	\$609,745	\$416,757	\$428,512	\$450,460	\$783,026	\$821,982
%	2.6110%	3.7447%	2.5212%	2.3858%	2.3192%	3.7209%	3.5826%
% To Date	62.8747%	60.8284%	64.3663%	64.0696%	64.2777%	66.4721%	66.1759%
February	\$394,891	\$350,747	\$328,790	\$452,992	\$306,355	\$262,589	\$0
%	2.7974%	2.1541%	1.9891%	2.5221%	1.5773%	1.2478%	0.0000%
% To Date	65.6721%	62.9825%	66.3554%	66.5917%	65.8550%	67.7199%	66.1759%
March	\$606,436	\$629,128	\$657,391	\$623,229	\$520,420	\$466,650	\$0
%	4.2960%	3.8637%	3.9770%	3.4700%	2.6794%	2.2175%	0.0000%
% To Date	69.9681%	66.8462%	70.3324%	70.0617%	68.5344%	69.9373%	66.1759%
April	\$3,343,070	\$3,414,235	\$3,987,889	\$4,164,352	\$4,734,267	\$5,079,814	\$0
%	23.6824%	20.9682%	24.1255%	23.1860%	24.3745%	24.1387%	0.0000%
% To Date	93.6506%	87.8145%	94.4579%	93.2476%	92.9089%	94.0761%	66.1759%
May	\$678,353	\$813,680	\$695,530	\$837,799	\$840,183	\$919,524	\$0
%	4.8055%	4.9971%	4.2077%	4.6646%	4.3257%	4.3695%	0.0000%
% To Date	98.4561%	92.8116%	98.6656%	97.9123%	97.2346%	98.4455%	66.1759%
June	\$183,806	\$187,184	\$220,679	\$201,547	\$325,848	\$366,962	\$0
%	1.3021%	1.1496%	1.3350%	1.1222%	1.6776%	1.7438%	0.0000%
% To Date	99.7582%	93.9612%	100.0006%	99.0344%	98.9122%	100.1893%	66.1759%
TOTALS	\$14,082,095	\$15,299,608	\$16,529,886	\$17,787,237	\$19,211,735	\$21,084,089	\$15,183,054
Delinquency	0.2418%	6.0388%	-0.0006%	0.9656%	1.0878%	-0.1893%	33.8241%

CENTRAL YAVAPAI FIRE DISTRICT FDAT Collection Information

	FY 16-17	FY 17-18	FY 18-19	FY 19-20	FY 20-21	FY 21-22	FY 22-23
Total Levy	\$313,900	\$333,290	\$333,290	\$366,547	\$400,000	\$400,000	\$400,000
Month	Collected	Collected	Collected	Collected	Collected	Collected	Collected
July	\$1,423	\$1,630	\$1,238	\$1,475	\$2,769	\$1,871	\$2,011
%	0.453%	0.489%	0.371%	0.403%	0.692%	0.468%	0.503%
% To Date	0.4533%	0.4890%	0.3715%	0.4025%	0.6923%	0.4677%	0.5026%
August	\$661	\$534	\$707	\$1,109	\$662	\$1,498	\$575
%	0.211%	0.160%	0.212%	0.303%	0.166%	0.375%	0.144%
% To Date	0.6638%	0.6491%	0.5835%	0.7050%	0.8579%	0.8422%	0.6465%
September	\$8,777	\$12,654	\$3,182	\$7,941	\$879	\$4,669	\$4,994
%	2.796%	3.797%	0.955%	2.166%	0.220%	1.167%	1.249%
% To Date	3.4600%	4.4456%	1.5383%	2.8713%	1.0777%	2.0095%	1.8950%
October	\$86,411	\$93,081	\$139,813	\$459,768	\$160,480	\$159,909	\$157,752
%	27.528%	27.928%	41.949%	125.432%	40.120%	39.977%	39.438%
% To Date	30.9882%	32.3735%	43.4876%	128.3035%	41.1979%	41.9866%	41.3329%
November	\$75,219	\$74,651	\$59,861	\$128,454	\$48,339	\$52,249	\$55,107
%	23.9628%	22.3983%	17.9606%	35.0443%	12.0848%	13.0622%	13.7768%
% To Date	54.9510%	54.7717%	61.4482%	163.3478%	53.2826%	55.0488%	55.1097%
December	\$24,923	\$21,663	\$25,413	(\$344,794)	\$39,219	\$35,029	\$35,365
%	7.9398%	6.4997%	7.6250%	-94.0656%	9.8048%	8.7572%	8.8413%
% To Date	62.8908%	61.2715%	69.0732%	69.2822%	63.0874%	63.8060%	63.9510%
January	\$11,762	\$11,312	\$11,149	\$11,446	\$12,625	\$15,294	\$14,833
%	3.7471%	3.3939%	3.3450%	3.1227%	3.1562%	3.8235%	3.7081%
% To Date	66.6378%	64.6654%	72.4183%	72.4049%	66.2436%	67.6294%	67.6591%
February	\$8,291	\$8,056	\$7,409	\$10,419	\$6,657	\$5,785	\$0
%	2.641%	2.417%	2.223%	2.842%	1.664%	1.446%	0.000%
% To Date	69.2790%	67.0825%	74.6413%	75.2473%	67.9079%	69.0756%	67.6591%
March	\$12,638	\$12,174	\$13,713	\$13,361	\$10,897	\$8,259	\$0
%	4.0261%	3.6528%	4.1143%	3.6452%	2.7242%	2.0646%	0.0000%
% To Date	73.3051%	70.7354%	78.7556%	78.8925%	70.6320%	71.1403%	67.6591%
April	\$62,586	\$63,209	\$79,859	\$85,315	\$88,842	\$89,498	\$0
%	19.9382%	18.9651%	23.9607%	23.2754%	22.2104%	22.3745%	0.0000%
% To Date	93.2433%	89.7005%	102.7163%	102.1679%	92.8424%	93.5148%	67.6591%
May	\$23,662	\$23,731	\$18,881	\$21,832	\$19,620	\$19,623	\$0
%	7.5381%	7.1201%	5.6650%	5.9561%	4.9050%	4.9058%	0.0000%
% To Date	100.7814%	96.8206%	108.3813%	108.1240%	97.7475%	98.4206%	67.6591%
June	\$4,682	\$5,094	\$5,726	\$4,474	\$6,987	\$6,978	\$0
%	1.4916%	1.5285%	1.7181%	1.2206%	1.7468%	1.7445%	0.0000%
% To Date	102.2729%	98.3491%	110.0994%	109.3446%	99.4943%	100.1651%	67.6591%
TOTALS	\$321,035	\$327,788	\$366,950	\$400,799	\$397,977	\$400,660	\$270,637
Delinquency	-2.2729%	1.6509%	-10.0994%	-9.3446%	0.5057%	-0.1651%	32.3409%
	100.0000%	100.0000%	100.0000%	100.0000%	100.0000%	100.0000%	100.0000%

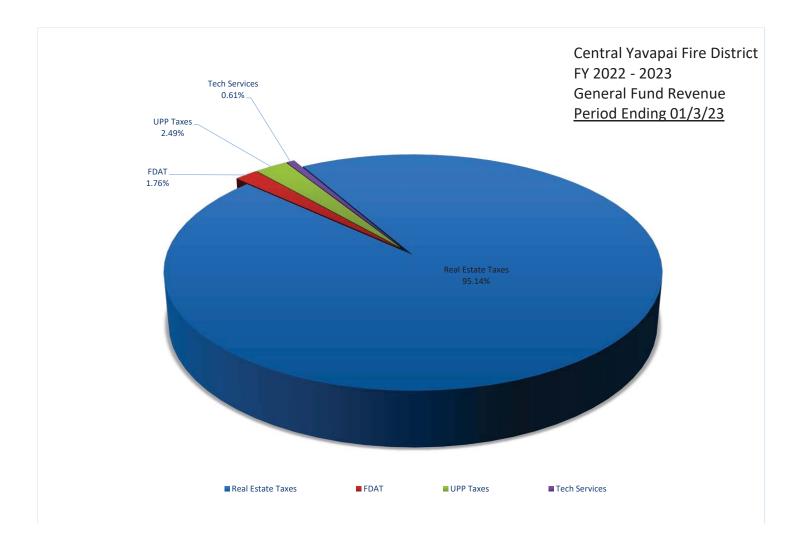


2022 - 2023 Cash Flow by Month: JANUARY

				ACTUAL						PROJECTED		
•	July	Aug.	Sept.	Oct.	Nov.	Dec.	Jan.	Feb.	March	April	May	June
Revenues:												
Property Taxes	79,538	22,797	235,478	9,527,769	2,604,225	1,891,266	821,982	1,911,957	1,911,957	1,911,957	1,911,957	1,911,957
FDAT	2,011	575	4,994	157,752	55,107	35,365	14,833	33,333	33,333	33,333	33,333	33,333
Fee for Service	5,124	8,804	5,124	5,124	5,891	5,124	5,124	4,639	4,639	4,639	4,639	4,639
Interest Income	-	873	1,168	-	-	24,306	-	-	-	-	-	-
Grants	-	-	-	-	-	-	-	-	-	-	-	-
Misc. Non Levy	842	-	-	-	-	-	-	-	-	-	-	-
RevenueTotals:	87,515	33,049	246,764	9,690,645	2,665,223	1,956,061	841,938	1,949,929	1,949,929	1,949,929	1,949,929	1,949,929
Expenditures:												
Audit/Accounting, Election, Legal, Fire Board Expenses	-	-	540	-	4,673	-	391	8,208	8,208	8,208	8,208	8,208
Fire Authority Funding	381,063	87,515	33,049	246,764	9,690,645	2,665,223	1,956,061	1,941,721	1,941,721	1,941,721	1,941,721	1,941,721
Miscellaneous	350	(350)		-	22	1	89					
ExpenditureTotals:	381,413	87,165	33,589	246,764	9,695,340	2,665,223	1,956,541	1,949,929	1,949,929	1,949,929	1,949,929	1,949,929
Monthly Net Cash	(293,898)	(54,116)	213,175	9,443,881	(7,030,117)	(709,162)	(1,114,603)	-	-	-	-	-
Cumulative Net Cash	(273,898)	(328,014)	(114,839)	9,329,042	2,298,925	1,589,763	475,160	-	-	-	-	-
Cash Balance (Carryover)	20,000	(34,116)	179,059	9,622,940	2,592,823	1,883,661	769,058	-	-	-	-	-
	-	-	-	-	-	-	-	-	-	-	-	-

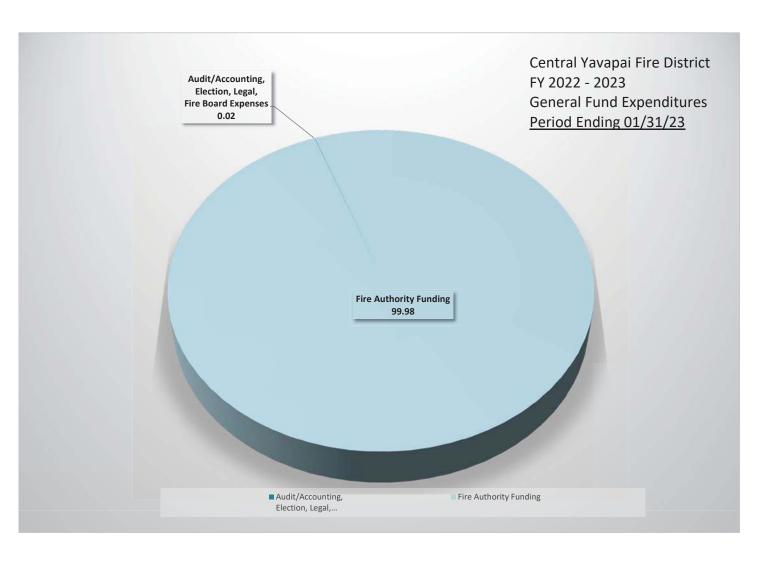
CENTRAL YAVAPAI FIRE DISTRICT REVENUE GRAPH DATA

	I	Revenue	Budget	%
Real Estate Taxes	\$	800,985	\$ 22,943,481	95.14
FDAT	\$	14,833	\$ 400,000	1.76
UPP Taxes	\$	20,997	\$ -	2.49
Tech Services	\$	5,124	\$ 55,668	0.61
Interest Income	\$	-	\$ -	0.00
Other Income	\$	-	\$ -	0.00
TOTALS:	\$	841,938	\$ 23,399,149	100.00



CENTRAL YAVAPAI FIRE DISTRICT EXPENSE GRAPH DATA

	Expense		Budget	%
Audit/Accounting, Election, Legal, Fire Board Expenses	\$391	\$	13,500	0.02
Miscellaneous	\$89	\$	-	0.00
Other Prof. Services	\$0	\$	85,000	0.00
Fire Authority Funding	\$1,956,061	\$	23,300,649	99.98
TOTAL:	\$1,956,541	\$	23,399,149	100.00



CENTRAL YAVAPAI FIRE DISTRICT GENERAL FUND - JANUARY, 2023

TOTAL:	\$ 841,938.40
Other:	\$
Fire District Deposits:	\$ 5,124.13
Investment Interest Received: N/A	\$.¥1
FDAT:	\$ 14,832.58
UPP Taxes:	\$ 20,996.51
Real Estate Taxes:	\$ 800,985.18

Transferred to CAFMA:	\$	1,956,060.88



Monthly Statement

Date Range: 1/1/2023 to 1/31/2023

Central Yavapai Fire Dist - General Fund

Fund: 6060040000

8603 E EASTRIDGE RD STE A PRESCOTT VALLEY, AZ 86314



Monthly Statement

Account	Period	YTD	SHEAT OF THE PARTY OF THE	
6060040000	Central Yavapai Fire Dist	GF		
Begin Balance:	2,293,151.76	723,390.51		
Income:	841,938.40	15,521,194.22		
LOC Advance:	.00	.00		
Expense:	(1,956,540.96)	(15,066,035.53)	LOC:	.00
LOC Payments:	.00	.00	Warrants Outstanding:	.00
Cash Balance:	1,178,549.20	1,178,549.20	End:	1,178,549.20

Mor	thly Statement Summary	
Source Code Description	MTDAmount	YTDAmount



Monthly Statement

	Monthly Statement Detail		
2220010	Ending Balance:	1,178,549.20	1,178,549.20
92185.0	Paying Agent Fees	.00	.00
91702.0	Transfer out	(1,956,060.88)	(15,060,319.07
91032.0	Warrants Redeemed	(390.85)	(5,603.75
90002.0	Interest on Tax Roll Corrections	(89.23)	(112.71
38113.0	Interest on Investments-Wells Fargo	.00	3,731.5
38109.0	Interest on Investments St Treas	.00	22,614.8
37150.0	FDAT Distributions	14,832.58	270,636.5
37122.0	Fire District Deposit	5,124.13	40,315.1
31115.0	BOS Sale-Taxes	.00	842.3
12100.2021	2022 Personal Property Taxes	20,462.11	269,651.5
12100.2020	2021 Personal Property Taxes	390.29	10,464.13
12100.2019	2020 Personal Property Taxes	(18.83)	1,433.8
12100.2019	2019 Personal Property Taxes	118.52	579.63
12100.2017	2018 Personal Property Taxes	.00	347.79
12100.2017	2017 Personal Property Taxes	.00	91.1
12100.2015	2016 Personal Property Taxes	42.71	259.6
12100.2014	2015 Personal Property Taxes	.00	75.5
12100.2013 12100.2014	2014 Personal Property Taxes	.00	87.34
12100.2012	2013 Personal Property Taxes	.00	75.48
12100.2011	2011 Personal Property Taxes 2012 Personal Property Taxes	1.71	17.80
12100.2010	2010 Personal Property Taxes	.00	44.50
12100.2009	2009 Personal Property Taxes	.00	18.6
12100.2008	2008 Personal Property Taxes	.00	4.7
11100.2022		.00	4.7
11100.2021	2021 Real Estate Taxes	787,916.10	14,735,697.52
11100.2020	2020 Real Estate Taxes 2021 Real Estate Taxes	13,255.96	164,245.26
11100.2019	2019 Real Estate Taxes	(95.87)	2.98
11100.2018	2018 Real Estate Taxes	(91.01)	(102.88)
11100.2017	2017 Real Estate Taxes	.00	2.65
11100.2016	2016 Real Estate Taxes	.00	6.19
11100.2015	2015 Real Estate Taxes	.00	5.89
11100.2014	2014 Real Estate Taxes	.00	7.84
11100.2013	2013 Real Estate Taxes	.00	8.89
11100.2012	2012 Real Estate Taxes	.00	8.79
11100.2011	2011 Real Estate Taxes	.00	3.07 8.20
11100.2010	2010 Real Estate Taxes	.00	2.79



Monthly Statement

Date Notes	Doc #	Amount	C/D
5060040000 Central Yavapai Fire Dist GF	60040000 Central Yavapai Fire Dist GF Beginning Balance: 2,29		1.76
11100.2019 2019 Real Estate Taxes		Source Code Total: (9	1.01)
01/17 Tax Distribution	0	(91.01)	С
11100.2020 2020 Real Estate Taxes		Source Code Total: (9	5.87)
01/17 Tax Distribution	0	(95.87)	С
11100.2021 2021 Real Estate Taxes		Source Code Total: 13,2	55.96
01/03 Tax Distribution	0	370.82	С
01/03 Tax Distribution	0	59.36	С
01/03 Tax Distribution	0	1.69	С
01/04 Tax Distribution	0	8.44	С
01/04 Tax Distribution	0	1,345.94	С
01/04 Tax Distribution	0	1.98	С
01/05 Tax Distribution	0	901.84	С
01/05 Tax Distribution	0	627.42	С
01/05 Tax Distribution	0	538.53	С
01/06 Tax Distribution	0	381.61	С
01/09 Tax Distribution	0	209.51	С
01/09 Tax Distribution	0	1,009.77	С
01/09 Tax Distribution	0	412.49	С
01/10 Tax Distribution	0	336.27	С
01/10 Tax Distribution	0	376.35	С
01/11 Tax Distribution	0	400.09	С
01/12 Tax Distribution	0	1,693.45	С
01/13 Tax Distribution	0	128.62	С
01/17 Tax Distribution	0	59.28	С
01/17 Tax Distribution	0	270.42	С
01/17 Tax Distribution	0	(102.33)	С
01/17 Tax Distribution	0	392.00	С
01/18 Tax Distribution	0	187.62	С
01/19 Tax Distribution	0	(85.52)	С
01/20 Tax Distribution	0	290.43	С
01/23 Tax Distribution	0	72.21	С
01/23 Tax Distribution	0	893.63	С
01/25 Tax Distribution	0	285.48	С
01/25 Tax Distribution	0	146.72	С
01/26 Tax Distribution	0	183.47	С
01/27 Tax Distribution	0	73.86	С
01/30 Tax Distribution	0	321.12	С
01/30 Tax Distribution	0	378.29	С
01/30 Tax Distribution	0	819.95	С
01/31 Tax Distribution	0	249.78	С
01/31 Tax Distribution	0	15.37	С



Monthly Statement

11100.2022 2022 Real Estate Taxes		Source Code Total: 787,93	16.10
01/03 Tax Distribution	0	61,220.00	С
01/03 Tax Distribution	0	444.39	С
01/03 Tax Distribution	0	75,534.20	С
01/03 Tax Distribution	0	17,845.44	С
01/03 Tax Distribution	0	8,778.23	С
01/03 Tax Distribution	0	13,349.17	С
01/04 Tax Distribution	0	25,289.52	С
01/04 Tax Distribution	0	(591.22)	С
01/04 Tax Distribution	0	13,627.80	С
01/04 Tax Distribution	0	50,761.08	С
01/04 Tax Distribution	0	22,215.03	С
01/04 Tax Distribution	0	11,626.28	С
01/04 Tax Distribution	0	12,273.83	С
01/05 Tax Distribution	0	19,306.34	С
01/05 Tax Distribution	0	17,170.32	С
01/05 Tax Distribution	0	66,049.19	С
01/05 Tax Distribution	0	20,461.55	С
01/06 Tax Distribution	0	67,827.04	С
01/06 Tax Distribution	0	16,970.55	С
01/09 Tax Distribution	0	14,044.39	С
01/09 Tax Distribution	0	18,977.27	С
01/09 Tax Distribution	0	47,222.30	С
01/09 Tax Distribution	0	18,284.12	С
01/10 Tax Distribution	0	7,962.96	С
01/10 Tax Distribution	0	3,992.27	С
01/10 Tax Distribution	0	3,086.78	С
01/10 Tax Distribution	0	8,054.45	С
01/10 Tax Distribution	0	5,391.76	С
01/11 Tax Distribution	0	561.16	С
01/11 Tax Distribution	0	5,312.08	С
01/11 Tax Distribution	0	10,976.05	С
01/12 Tax Distribution	0	6,831.67	С
01/12 Tax Distribution	0	9,061.34	С
01/12 Tax Distribution	0	2,495.35	С
01/12 Tax Distribution	0	864.92	С
01/13 Tax Distribution	0	6,985.80	С
01/13 Tax Distribution	0	463.86	С
01/17 Tax Distribution	0	16,241.90	С
01/17 Tax Distribution	0	4,787.69	С
01/17 Tax Distribution	0	(139.86)	С
01/17 Tax Distribution	0	541.81	С
01/18 Tax Distribution	0	914.79	С



Monthly Statement

_			
С	(771.73)	0	01/18 Tax Distribution
С	4,591.77	0	01/18 Tax Distribution
С	247.99	0	01/18 Tax Distribution
С	2,521.09	0	01/19 Tax Distribution
С	(161.71)	0	01/19 Tax Distribution
С	12,257.92	0	01/19 Tax Distribution
С	513.29	0	01/19 Tax Distribution
С	7,562.53	0	01/20 Tax Distribution
С	138.00	0	01/20 Tax Distribution
С	3,570.69	0	01/23 Tax Distribution
С	7,760.89	0	01/23 Tax Distribution
С	76.93	0	01/23 Tax Distribution
С	3,605.26	0	01/24 Tax Distribution
С	138.80	0	01/24 Tax Distribution
С	724.29	0	01/24 Tax Distribution
С	615.68	0	01/25 Tax Distribution
С	6,423.45	0	01/25 Tax Distribution
С	(55.89)	0	01/25 Tax Distribution
С	812.03	0	01/25 Tax Distribution
С	1,826.89	0	01/26 Tax Distribution
С	2,480.93	0	01/26 Tax Distribution
С	341.95	0	01/26 Tax Distribution
С	6,366.32	0	01/27 Tax Distribution
С	343.62	0	01/27 Tax Distribution
С	1,214.29	0	01/30 Tax Distribution
С	4,169.19	0	01/30 Tax Distribution
С	36.20	0	01/30 Tax Distribution
С	1,052.25	0	01/31 Tax Distribution
С	633.94	0	01/31 Tax Distribution
С	2,240.42	0	01/31 Tax Distribution
C	793.40	0	01/31 Tax Distribution
С	2,771.82	0	01/31 Tax Distribution
1.71	Source Code Total:		100.2012 2012 Personal Property Taxes
С	1.71	0	01/09 Tax Distribution
12.71	Source Code Total: 4		100.2016 2016 Personal Property Taxes
С	42.71	0	01/13 Tax Distribution
18.52	Source Code Total: 11		100.2019 2019 Personal Property Taxes
С	54.85	0	01/05 Tax Distribution
С	63.67	0	01/09 Tax Distribution
8.83	Source Code Total: (1		100.2020 2020 Personal Property Taxes
С	57.73	0	01/05 Tax Distribution
С	(76.56)	0	01/17 Tax Distribution



Monthly Statement

12100.2021 2021 Personal Property Taxes		Source Code Total: 39	90.29
01/03 Tax Distribution	0	8.15	С
01/05 Tax Distribution	0	60.88	С
01/06 Tax Distribution	0	79.48	С
01/17 Tax Distribution	0	191.27	С
01/17 Tax Distribution	0	(70.08)	С
01/24 Tax Distribution	0	120.59	С
12100.2022 2022 Personal Property Taxes		Source Code Total: 20,4	62.11
01/03 Tax Distribution	0	359.97	С
01/03 Tax Distribution	0	4,769.52	С
01/03 Tax Distribution	0	86.47	С
01/03 Tax Distribution	0	1,295.10	С
01/03 Tax Distribution	0	179.02	С
01/04 Tax Distribution	0	431.54	С
01/04 Tax Distribution	0	1,047.96	С
01/04 Tax Distribution	0	1,313.31	С
01/04 Tax Distribution	0	15.77	С
01/04 Tax Distribution	0	164.52	С
01/05 Tax Distribution	0	285.44	С
01/05 Tax Distribution	0	885.46	С
01/05 Tax Distribution	0	875.39	С
01/06 Tax Distribution	0	870.20	С
01/06 Tax Distribution	0	125.09	С
01/09 Tax Distribution	0	216.09	С
01/09 Tax Distribution	0	68.51	С
01/09 Tax Distribution	0	1,338.79	С
01/09 Tax Distribution	0	1,279.81	С
01/10 Tax Distribution	0	74.94	С
01/10 Tax Distribution	0	42.68	С
01/10 Tax Distribution	0	250.14	С
01/10 Tax Distribution	0	25.79	С
01/10 Tax Distribution	0	207.14	С
01/11 Tax Distribution	0	.13	С
01/11 Tax Distribution	0	5.11	С
01/11 Tax Distribution	0	22.70	С
01/12 Tax Distribution	0	128.32	С
01/12 Tax Distribution	0	27.47	С
01/17 Tax Distribution	0	382.15	С
01/17 Tax Distribution	0	176.87	С
01/19 Tax Distribution	0	5.89	С
01/19 Tax Distribution	0	271.21	С
01/20 Tax Distribution	0	615.30	С
01/23 Tax Distribution	0	156.14	С



Monthly Statement

01/23 Tax Distribution	0	709.84	С
01/25 Tax Distribution	0	27.88	С
01/25 Tax Distribution	0	36.98	С
01/27 Tax Distribution	0	3.08	С
01/30 Tax Distribution	0	77.01	С
01/31 Tax Distribution	0	10.12	С
01/31 Tax Distribution	0	39.03	С
01/31 Tax Distribution	0	50.50	С
01/31 Tax Distribution	0	14.90	С
01/31 Tax Distribution	0	1,492.83	С
37122.0 Fire District Deposit		Source Code Total: 5,1	24.13
01/05 CYFD Deposit	0	5,124.13	С
37150.0 FDAT Distributions		Source Code Total: 14,8	32.58
01/03 Fire Dist Assistance Tax 0.139752	0	2,890.08	С
01/04 Fire Dist Assistance Tax 0.139752	0	2,398.12	С
01/05 Fire Dist Assistance Tax 0.139752	0	2,398.55	С
01/06 Fire Dist Assistance Tax 0.139752	0	1,327.77	С
01/09 Fire Dist Assistance Tax 0.139752	0	1,933.76	С
01/10 Fire Dist Assistance Tax 0.139752	0	688.58	С
01/11 Fire Dist Assistance Tax 0.139752	0	315.04	С
01/12 Fire Dist Assistance Tax 0.139752	0	290.97	С
01/13 Fire Dist Assistance Tax 0.139752	0	178.50	С
01/17 Fire Dist Assistance Tax 0.139752	0	341.39	С
01/18 Fire Dist Assistance Tax 0.139752	0	101.78	С
01/19 Fire Dist Assistance Tax 0.139752	0	321.80	С
01/20 Fire Dist Assistance Tax 0.139752	0	288.62	С
01/23 Fire Dist Assistance Tax 0.139752	0	159.65	С
01/24 Fire Dist Assistance Tax 0.139752	0	96.89	С
01/25 Fire Dist Assistance Tax 0.139752	0	281.73	С
01/26 Fire Dist Assistance Tax 0.139752	0	55.11	С
01/27 Fire Dist Assistance Tax 0.139752	0	145.22	С
01/30 Fire Dist Assistance Tax 0.139752	0	359.54	С
01/31 Fire Dist Assistance Tax 0.139752	0	259.48	С
90002.0 Interest Pd on Tax Roll Corrections		Source Code Total: (8	39.23)
01/17 83275 100-18-235F5 2022 Adjustment/Corr Refund	83275	(2.41)	D
01/17 83280 180-01-57014 2020 Adjustment/Corr Refund	83280	(3.32)	D
01/17 83280 180-01-57014 2020 Adjustment/Corr Refund	83280	(3.47)	D
01/17 83280 180-01-57014 2021 Adjustment/Corr Refund	83280	(7.93)	D
01/17 83285 114-09-03100 2019 Adjustment/Corr Refund	83285	(29.69)	D
01/17 83285 114-09-03100 2020 Adjustment/Corr Refund	83285	(21.89)	D
01/17 83285 114-09-03100 2021 Adjustment/Corr Refund	83285	(13.09)	D
01/17 83285 114-09-03100 2022 Adjustment/Corr Refund	83285	(3.95)	D
01/25 83356 306-35-055C1 2022 Adjustment/Corr Refund	83356	(2.02)	D



Monthly Statement

Date Range: 1/1/2023 to 1/31/2023

01/25 83362 103-56-01407 2022 Adjustment/Corr Refund	83362	(1.46)	D
91032.0 Warrants Redeemed		Source Code Total: (39	0.85)
01/12 Paid Warrants	0	(390.85)	D
91702.0 Transfer out		Source Code Total: (1,956,06	0.88)
01/20 Transfer Request per km	0	(1,956,060.88)	D
6060040000 Central	Yavapai Fire Dis	t GF Ending Balance: 1,178,54	19.20

Warrant Detail

Payee Name	Warrant	Amount	Issue Dt	Status Dt	Voucher
6060040000 Central Yavapai Fire Dist GF				Account	t Total: 390.85
Fund: 0600				Fund	l Total: 390.85
Status: PAID				Status	Total: 390.85
1	0706001074	390.85	01/09/23	01/12/23	3
	Count	Amoun	t		
Total PAID:	1	390.85	5		

CENTRAL YAVAPAI FIRE DISTRICT

Bank Reconciliation Summary

For the Bank Statement ending: 1/31/2023

BANK CONTROL ID: CYFD - GENERAL FUND	DESC: GENERAL FUND	ACCOUNT NO: 1100
Beginning Balance:	01/01/23	\$2,293,151.76
Deposits and Credits:		\$841,938.40
Checks and Charges:		(\$1,956,540.96)
Adjustments:		\$0.00
Ending Balance Per Reconciliation:		\$1,178,549.20
Ending Balance Per Bank Statement:	01/31/23	\$1,178,549.20
* Outstanding Deposits and Credits:	01/31/23	\$0.00
* Outstanding Checks and Charges:	01/31/23	\$0.00
Ending Book Balance:	01/31/23	\$1,178,549.20

^{*} Outstanding amounts are all outstanding credits and charges dated prior or equal to the Reconciliation date.

CENTRAL YAVAPAI FIRE DISTRICT

Page: 1

BR Checks and Charges Cleared

For the Bank Statement ending: 1/31/23

CYFD	General Fund	Gen		1100	
Date	Document	Description	Module	Company	Amount
01/09/23	706001074	American Express, Inc	AP	CYFD	\$390.85
01/31/23	Cash With Yav Cty	Fire Authority Funding	GL	CYFD	\$1,956,060.88
01/31/23	Cash With Yav Cty	Tax Roll Corrections - January	GL	CYFD	\$89.23
			TOTAL CHECKS AN	D CHARGES CLEARED:	\$1,956,540.96

2/14/23 12:30:36 PM

CENTRAL YAVAPAI FIRE DISTRICT

Page: 1

BR Checks and Charges Outstanding

For the Bank Statement ending:

Date	Document	Description	Module	Company	Amount

TOTAL CHECKS AND CHARGES OUTSTANDING:

CENTRAL YAVAPAI FIRE DISTRICT

BR Deposits and Credits Cleared

For the Bank Statement ending: 1/31/23

CYFD	General Fund	Gene	eral Fund		1100
Date	Document	Description	Module	Company	Amount
01/05/23	5146	Deposit	AR	CYFD	\$5,124.13
01/31/23	Cash With Yav Cty	Tax Revenue - January, 2023	GL	CYFD	\$836,814.27
			ND CREDITS CLEARED:	\$841,938.40	

2/14/23 12:30:50 PM

CENTRAL YAVAPAI FIRE DISTRICT

Page: 1

BR Deposits and Credits Outstanding

For the Bank Statement ending:

Date	Document	Description	Module	Company	Amount

TOTAL DEPOSITS AND CREDITS OUTSTANDING:

Bank Reconciliation Register

Document Number	Date	BR Status	Void?	Description	Date Cleared	Amount
MODULE: CHECKS FROM	ACCOUNTS PAY	/ABLE				
BANK CONTROL ID: CYFD	- GENERAL FUND	1				
706001074	01/09/23	Marked	No	American Express, Inc	02/14/23	\$390.85
					SUB TOTAL FOR BANK:	\$390.85
					TOTAL FOR MODULE:	\$390.85
MODULE: DEPOSITS FRO	M ACCOUNTS R	ECEIVABLE				
BANK CONTROL ID: CYFD	- GENERAL FUND	1				
5146	01/05/23	Marked	No	Deposit	02/14/23	\$5,124.13
					SUB TOTAL FOR BANK:	\$5,124.13
					TOTAL FOR MODULE:	\$5,124.13
MODULE: JOURNAL ENTE	RIES FROM GEN	ERAL LEDGER	R			
BANK CONTROL ID: CYFD	- GENERAL FUND	1				
Cash With Yav Cty	01/31/23	Marked	No	Fire Authority Funding	02/14/23	\$1,956,060.88
Cash With Yav Cty	01/31/23	Marked	No	Tax Revenue - January, 2023	02/14/23	\$836,814.27
Cash With Yav Cty	01/31/23	Marked	No	Tax Roll Corrections - January	02/14/23	\$89.23
					SUB TOTAL FOR BANK:	\$2,792,964.38
					TOTAL FOR MODULE:	\$2,792,964.38

2/14/23 12:30:12 PM

CENTRAL YAVAPAI FIRE DISTRICT

Page: 1

BR Adjustments Report

For the Bank Statement ending:

Date Document Description GL Account Offset Amt Adj. Amt

DOCUMENT:

ADJUSTMENT DOCUMENT "TOTAL:

TOTAL FOR ALL ADJUSTMENTS:

/ 21: 2 T 1/ 9T190/ PM

CENTRAL YAVAPAI FIRE DISTRICT

Income Statement

(Ori3inal Bgd3et to Actgal Comparison) For the period of 1212 0/ T uhrog3h 12T12 0/ T

	Current Period				Year To Date				
	Account	Actual	Budget	Variance	%	Actual	Budget	Variance	%
Revenues									
Real Estate uax	: 00000000	\$, 0084, . %,	\$0%0	\$, 0084, . %,	0%25	\$1: 8 448 46%4	\$/ / 84: T8 , 1900	\$(, 80: T8 , T%1)	(T. %)5
Personal Property uax	: 10000000	/ 08147%1	0920	/ 08447%1	0%	/ , T8I . 7%7	0%0	/ , T81. 7%7	0%
Fire District Assistance uax	: / 0000000	1: 8 T/ %,	0920	1: 8 T/ %,	0%	/ 608/T7%.	: 008000900	(1/ 48777%.)	(T/ %)
uax Revenge - Other	:/.000000	0920	0920	0%0	0%	,:/%7	0900	,:/%7	0%
Cell uower Lease Revenge	: 66. 00000	. 81/ : %T	0920	. 81/: %T	0%	: 08T1. %.	877, 9000	(1.81./%.)	(/ 6%)
Interest Income-General Fgnd	: 40000000	0920	0920	0%0	0%	/ 78T: 7%1	0900	/ 78T: 7%1	0%
Net Revenues	-	\$1, 95601., 8	\$8.88	\$1, 95601., 8	8.8 %	\$945479596, .77	\$70506659, 6.88	\$235133564, .31(200.3(%
Personnel E) xenses									
Fire Agthority Fgndin3	760010000	\$184.78070%,	\$0%00	\$(184. 78070%,)	0%25	\$1.80708T14926	\$/ T8T0087: 4900	\$, 8': 08T/ 4%AT	T. %5
Total Personnel E) xenses	_	\$9564p58p8.11	\$8.88	\$29564p58p8.11(8.8 %	\$9458p85096.83	\$7050885p, 6.88	\$157, 85076.60	04., %
Service E) xenses									
Agdit & Accogntin3	7: 0010000	\$0%00	\$0%00	\$0%00	0%25	\$: 8000%20	\$68 00%00	\$T8 00%00	: 7%65
Other Prof Services2Admin	7: 0. 10000	0920	0920	0920	0%	0920	, . 8000%00	, . 8000%00	100%
Le3al Services - Rogtine	7: 1010000	0920	0920	0%0	0%	706%0	. 8000%10	: 8T4/ %0	, 6%
Le3al Services - Non-Rogtine	7: 1010700	0920	0920	0%0	0%	.:0%00	0900	(.:0%20)	0%
Fire Board Expenses	7: : 110000	T40%.	0920	(T40%.)	0%	: . 7%.	18000%00	. : T%.	. : %
Misc2Admin	771010000	, 4%T	0920	(, 4%T)	0%	11/ %61	0%0	(11/ %1)	0%
Total Service E) xenses	_	\$, 18.81	\$8.88	\$2, 18.81(8.8 %	\$4539p., p	\$615488.88	\$675310.4,	6, .7 %
Total E) xenses	_	\$9564p54, 8.6p		\$29564p54, 8.6p(\$9458pp5804.40	\$70506659, 6.88	\$150005990., 3	04.p%
Income 2.oss(from Oxerations		\$29599, 5p87.4p(\$8.88	\$29599, 5p87.4p(8.8%	\$, 445941.p6	\$8.88	\$, 445941.p6	8.8%
Contingency									
Fgnded Contin3ency2Admin	6, 0010000	\$0%0	\$0%00	\$0%00	0%25	\$0%00	\$(/ 08000%10)	\$/080009@0	100%25
Total Contingency	_	\$8.88	\$8.88	\$8.88	8.8 %	\$8.88	\$2785888.88(\$785888.88	988.8 %
Net Income 2 oss(\$29599, 5p87.4p(\$8.88	\$29599, 5p87.4p(8.8%	\$, 44 5 941.p6	\$2785888.88(\$, 345941.p6	7034.1%

Total Liabilities and Net Assets

CENTRAL YAVAPAI FIRE DISTRICT

Balance Sheet As of 12 12303/

Assets

y1\$788\$ / / 681

Current Assets		
Mash Cwth i aYavawMopntu	y1\$1, . \$7: 5630	
Taxes ReceWable	/ . : \$08765,	
Pwsc6RecewYables	: \$31. 6 :	
Total Mprrent Assets		y1\$788\$ / / 681
Total Assets	-	y1\$788\$ / / 681
	Liabilities and Net Assets	
Current Liabilities		
Accopnts 4 auable	y3 \$ 0: . 6 00	
Deferred ReYenpe	3. 1\$ / 1607	
Total Morrent Lvab www.es		y3. / \$, 5607
Total Liabilities	-	y3. / \$, 5607
Net Assets		
Fpnd Balance	y. 3, \$ 576 ,	
Mprrent i ear Net Assets	: 77\$17. 685	
Total Net Assets		1\$3. / \$07: 678

2/14/23 1:14:29 PM

CENTRAL YAVAPAI FIRE DISTRICT

GL Account Ledger - Detail By Period

1/1/2023 through 1/31/2023

Batch	Journal	Entry #	Date	Job	Document	Description	Debits	Credits	Balance
110000	∞		CASU: IT	TU YAVAPAI C9	5 NTY				\$3,302,141.HW
4997	CR	1489551	01/05/23		3324851252	AT&T MOBILITY, LLC -	5,124.13	-	2,298,275.89
4992	CD	1489529	01/09/23		706001074	American Express, Inc - Cash Disbursement AMEX1	-	390.85	2,297,885.04
4995	Α	1489544	01/31/23		Cash With Yav Cty	Fire Authority Funding	-	1,956,060.88	341,824.16
4999	Α	1489557	01/31/23		Cash With Yav Cty	Tax Revenue - January, 2023	836,814.27	-	1,178,638.43
5000	Α	1489562	01/31/23		Cash With Yav Cty	Tax Roll Corrections - January, 2023	-	89.23	1,178,549.20
						CASU: ITU YAVAPAI C9 5 NTY T9 TALS6	\$871,028.7O	\$1,04W47Q0W	\$1,1H8,470.3O
						T9 TAL 9 F LEDGER6	\$871,028.70	\$1,04W47Q0W	\$1,1H8,470.3O

Page: 1

/ 2142 u 1:14:u7 PM

CENTRAL YAVAPAI FIRE DISTRICT

GL Trial Balance Worksheet For The Period of 1212 0/ u thro3gh 12112 0/ u

Balances

Account	Description	Beginning	Debits	Credits	Ending	Adjustments
1100.0.0.000	Cash with Yavapai Co3nty	\$/ ,/ 6u,151.89	\$741,6u7.40	\$1,659,540.69	\$1,187,546./ 0	
	TOTALS:	\$2,293,151.76	\$841,938.40	\$1,956,540.96	\$1,178,549.20	

Page: 1

^{*} Inactive acco3nts are marked and appear in grey.

CENTRAL YAVAPAI FIRE DISTRICT GENERAL FUND BANK RECONCILIATION FEBRUARY, 2023

Reconciliation:	
Beginning Balance:	\$ 1,178,549.20
Fire District Deposits:	\$ 5,124.13
Tax Revenue:	\$ 301,783.37
Interest Revenue:	\$ -
Transfer Out: Fire Authority Funding	\$ (841,938.40)
Checks and Charges:	\$ (686.35)
Other: Tax Roll Corrections	\$ (216.41)
Ending Balance:	\$ 642,615.54

Bank Statement Balance:	
Balance Per Bank:	\$ 642,615.54
Outstanding Checks:	\$ -
Outstanding Deposits:	\$ -
Ending Balance:	\$ 642,615.54
G/L Ending Balance:	\$ 642,615.54
	\$ 642,615.54

Deposits Per Bank Statement:	
Real Estate Taxes:	\$ 287,727.00
Personal Property Taxes:	\$ 8,113.03
Fire District Assistance Tax:	\$ 5,943.34
Interest Income:	\$ -
Fire District Deposits:	\$ 5,124.13
Outstanding Deposits:	\$ -
Other:	\$ -
Other:	\$ -
Ending Balance:	\$ 306,907.50

Bank Reconciliation Register:	
Checks From Accounts Payable:	\$ 686.35
Other: GL JE Fire Authority Funding	\$ 841,938.40
Other: Tax Roll Corrections	\$ 216.41
Total:	\$ 842,841.16
Deposits From Accounts Receivable: Other: GL JE Tax Revenue:	\$ 5,124.13 301,783.37
Ending Balance:	\$ 306,907.50

Scott Freitag Digitally signed by Scott Freitag Date: 2023.03.20 17:26:10 -07'00'

Reconciliation Approved By:

Difference Between Balances:

Scott Freitag, Fire Chief

Dave Tharp Date: 2023.03.20 14:27:43

Reconciliation Reviewed By:

David Tharp, Assistant Chief of Administration

Karen Mauldin Digitally signed by Karen Mauldin Date: 2023.03.14 16:38:25 -07'00'

Reconciliation Prepared By:

Karen Mauldin, Finance Manager

CENTRAL YAVAPAI FIRE DISTRICT General Fund Tax Collection Information

	FY 16-17	FY 17-18	FY 18-19	FY 19-20	FY 20-21	FY 21-22	FY 22-23
Total Levy	\$14,116,233	\$16,282,904	\$16,529,780			\$21,044,253	\$22,943,481
Month	Collected						
July	\$50,468	\$47,993	\$48.809	\$53,398	\$113.844	\$91,719	\$79.538
%	0.358%	0.295%	0.295%	0.297%	0.586%	0.436%	0.347%
% To Date	0.3575%	0.2947%	0.2953%	0.2973%	0.5861%	0.4358%	0.3467%
August	\$26,519	\$25,442	\$29,028	\$18,645	\$21,440	\$30,145	\$22,797
%	0.188%	0.156%	0.176%	0.104%	0.110%	0.143%	0.099%
% To Date	0.5454%	0.4510%	0.4709%	0.4011%	0.6965%	0.5791%	0.4460%
September	\$789,429	\$768,730	\$136,335	\$151,569	\$38,040	\$272,297	\$235,478
%	5.592%	4.721%	0.825%	0.844%	0.196%	1.294%	1.026%
% To Date	6.1377%	5.1721%	1.2957%	1.2450%	0.8924%	1.8730%	1.4724%
October	\$3,589,494	\$6,179,209	\$6,735,649	\$7,842,869	\$7,733,468	\$8,922,036	\$9,527,769
%	25.428%	37.949%	40.749%	43.667%	39.816%	42.397%	41.527%
% To Date	31.5659%	43.1211%	42.0442%	44.9119%	40.7084%	44.2696%	42.9995%
November	\$3,154,358	\$1,286,322	\$2,208,068	\$1,675,932	\$2,373,821	\$2,237,664	\$2,604,225
%	22.346%	7.900%	13.358%	9.331%	12.222%	10.633%	11.351%
% To Date	53.9115%	51.0210%	55.4024%	54.2431%	52.9301%	54.9027%	54.3501%
December	\$896,697	\$987,194	\$1,064,960	\$1,336,392	\$1,753,590	\$1,651,663	\$1,891,266
%	6.3522%	6.0628%	6.4427%	7.4407%	9.0284%	7.8485%	8.2432%
% To Date	60.2637%	57.0837%	61.8450%	61.6837%	61.9585%	62.7512%	62.5933%
January	\$368,574	\$609,745	\$416,757	\$428,512	\$450,460	\$783,026	\$821,982
%	2.6110%	3.7447%	2.5212%	2.3858%	2.3192%	3.7209%	3.5826%
% To Date	62.8747%	60.8284%	64.3663%	64.0696%	64.2777%	66.4721%	66.1759%
February	\$394,891	\$350,747	\$328,790	\$452,992	\$306,355	\$262,589	\$295,840
%	2.7974%	2.1541%	1.9891%	2.5221%	1.5773%	1.2478%	1.2894%
% To Date	65.6721%	62.9825%	66.3554%	66.5917%	65.8550%	67.7199%	67.4653%
March	\$606,436	\$629,128	\$657,391	\$623,229	\$520,420	\$466,650	\$0
%	4.2960%	3.8637%	3.9770%	3.4700%	2.6794%	2.2175%	0.0000%
% To Date	69.9681%	66.8462%	70.3324%	70.0617%	68.5344%	69.9373%	67.4653%
April	\$3,343,070	\$3,414,235	\$3,987,889	\$4,164,352	\$4,734,267	\$5,079,814	\$0
%	23.6824%	20.9682%	24.1255%	23.1860%	24.3745%	24.1387%	0.0000%
% To Date	93.6506%	87.8145%	94.4579%	93.2476%	92.9089%	94.0761%	67.4653%
May	\$678,353	\$813,680	\$695,530	\$837,799	\$840,183	\$919,524	\$0
%	4.8055%	4.9971%	4.2077%	4.6646%	4.3257%	4.3695%	0.0000%
% To Date	98.4561%	92.8116%	98.6656%	97.9123%	97.2346%	98.4455%	67.4653%
June	\$183,806	\$187,184	\$220,679	\$201,547	\$325,848	\$366,962	\$0
%	1.3021%	1.1496%	1.3350%	1.1222%	1.6776%	1.7438%	0.0000%
% To Date	99.7582%	93.9612%	100.0006%	99.0344%	98.9122%	100.1893%	67.4653%
TOTALS	\$14,082,095	\$15,299,608	\$16,529,886	\$17,787,237	\$19,211,735	\$21,084,089	\$15,478,894
Delinquency	0.2418%	6.0388%	-0.0006%	0.9656%	1.0878%	-0.1893%	32.5347%

CENTRAL YAVAPAI FIRE DISTRICT FDAT Collection Information

	FY 16-17	FY 17-18	FY 18-19	FY 19-20	FY 20-21	FY 21-22	FY 22-23
Total Levy	\$313,900	\$333,290	\$333,290	\$366,547	\$400,000	\$400,000	\$400,000
Month	Collected	Collected	Collected	Collected	Collected	Collected	Collected
July	\$1,423	\$1,630	\$1,238	\$1,475	\$2,769	\$1,871	\$2,011
%	0.453%	0.489%	0.371%	0.403%	0.692%	0.468%	0.503%
% To Date	0.4533%	0.4890%	0.3715%	0.4025%	0.6923%	0.4677%	0.5026%
August	\$661	\$534	\$707	\$1,109	\$662	\$1,498	\$575
%	0.211%	0.160%	0.212%	0.303%	0.166%	0.375%	0.144%
% To Date	0.6638%	0.6491%	0.5835%	0.7050%	0.8579%	0.8422%	0.6465%
September	\$8,777	\$12,654	\$3,182	\$7,941	\$879	\$4,669	\$4,994
%	2.796%	3.797%	0.955%	2.166%	0.220%	1.167%	1.249%
% To Date	3.4600%	4.4456%	1.5383%	2.8713%	1.0777%	2.0095%	1.8950%
October	\$86,411	\$93,081	\$139,813	\$459,768	\$160,480	\$159,909	\$157,752
%	27.528%	27.928%	41.949%	125.432%	40.120%	39.977%	39.438%
% To Date	30.9882%	32.3735%	43.4876%	128.3035%	41.1979%	41.9866%	41.3329%
November	\$75,219	\$74,651	\$59,861	\$128,454	\$48,339	\$52,249	\$55,107
%	23.9628%	22.3983%	17.9606%	35.0443%	12.0848%	13.0622%	13.7768%
% To Date	54.9510%	54.7717%	61.4482%	163.3478%	53.2826%	55.0488%	55.1097%
December	\$24,923	\$21,663	\$25,413	(\$344,794)	\$39,219	\$35,029	\$35,365
%	7.9398%	6.4997%	7.6250%	-94.0656%	9.8048%	8.7572%	8.8413%
% To Date	62.8908%	61.2715%	69.0732%	69.2822%	63.0874%	63.8060%	63.9510%
January	\$11,762	\$11,312	\$11,149	\$11,446	\$12,625	\$15,294	\$14,833
%	3.7471%	3.3939%	3.3450%	3.1227%	3.1562%	3.8235%	3.7081%
% To Date	66.6378%	64.6654%	72.4183%	72.4049%	66.2436%	67.6294%	67.6591%
February	\$8.291	\$8,056	\$7,409	\$10,419	\$6,657	\$5,785	\$5,943
%	2.641%	2.417%	2.223%	2.842%	1.664%	1.446%	1.486%
% To Date	69.2790%	67.0825%	74.6413%	75.2473%	67.9079%	69.0756%	69.1450%
March	\$12,638	\$12,174	\$13,713	\$13,361	\$10,897	\$8,259	\$0
%	4.0261%	3.6528%	4.1143%	3.6452%	2.7242%	2.0646%	0.0000%
% To Date	73.3051%	70.7354%	78.7556%	78.8925%	70.6320%	71.1403%	69.1450%
	\$62,586	\$63,209	\$79,859	\$85,315	\$88.842	\$89,498	\$0
April %	19.9382%	18.9651%	23.9607%	23.2754%	22.2104%	22.3745%	0.0000%
% To Date	93.2433%	89.7005%	102.7163%	102.1679%	92.8424%	93.5148%	69.1450%
	\$23,662	\$23,731	\$18,881	\$21,832	\$19,620	\$19,623	\$0
May %	7.5381%	7.1201%	5.6650%	5.9561%	4.9050%	4.9058%	0.0000%
% To Date	100.7814%	96.8206%	108.3813%	108.1240%	97.7475%	98.4206%	69.1450%
June	\$4,682	\$5,094	\$5,726	\$4,474	\$6,987	\$6,978	\$0
% % To Date	1.4916%	1.5285%	1.7181%	1.2206%	1.7468%	1.7445%	0.0000%
% To Date	102.2729%	98.3491%	110.0994%	109.3446%	99.4943%	100.1651%	69.1450%
TOTALS	\$321,035	\$327,788	\$366,950	\$400,799	\$397,977	\$400,660	\$276,580
Delinquency	-2.2729%	1.6509%	-10.0994%	-9.3446%	0.5057%	-0.1651%	30.8550%
	100.0000%	100.0000%	100.0000%	100.0000%	100.0000%	100.0000%	100.0000%

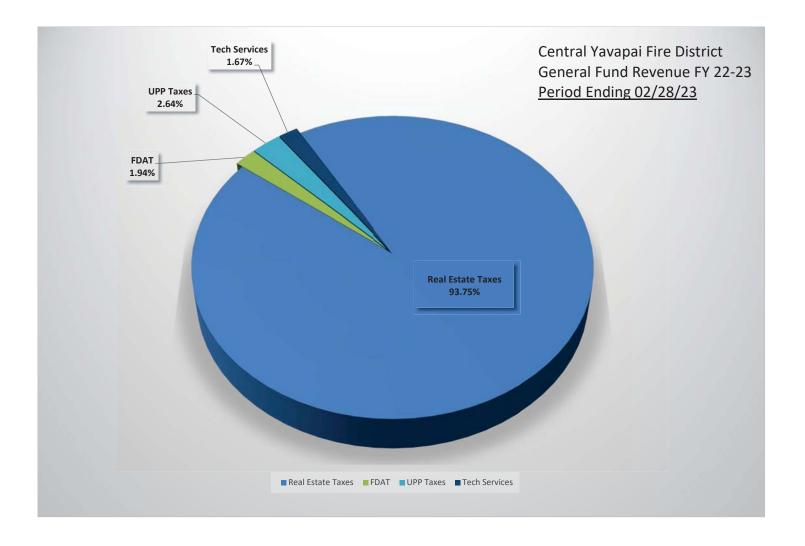


2022 - 2023 Cash Flow by Month: FEBRUARY

	ACTUAL						PROJECTED					
·	July	Aug.	Sept.	Oct.	Nov.	Dec.	Jan.	Feb.	March	April	May	June
Revenues:												
Property Taxes	79,538	22,797	235,478	9,527,769	2,604,225	1,891,266	821,982	295,840	1,911,957	1,911,957	1,911,957	1,911,957
FDAT	2,011	575	4,994	157,752	55,107	35,365	14,833	5,943	33,333	33,333	33,333	33,333
Fee for Service	5,124	8,804	5,124	5,124	5,891	5,124	5,124	5,124	4,639	4,639	4,639	4,639
Interest Income	-	873	1,168	-	-	24,306	-	-	-	-	-	-
Grants	-	-	-	-	-	-	-	-	-	-	-	-
Misc. Non Levy	842	-	-	-	-	-	-	-	-	-	-	-
RevenueTotals:	87,515	33,049	246,764	9,690,645	2,665,223	1,956,061	841,938	306,908	1,949,929	1,949,929	1,949,929	1,949,929
Expenditures:												
Audit/Accounting, Election, Legal, Fire Board Expenses	-	-	540	-	4,673	-	391	686	8,208	8,208	8,208	8,208
Fire Authority Funding	381,063	87,515	33,049	246,764	9,690,645	2,665,223	1,956,061	841,938	1,941,721	1,941,721	1,941,721	1,941,721
Miscellaneous	350	(350)		-	22	1	89	216				
ExpenditureTotals:	381,413	87,165	33,589	246,764	9,695,340	2,665,223	1,956,541	842,841	1,949,929	1,949,929	1,949,929	1,949,929
Monthly Net Cash	(293,898)	(54,116)	213,175	9,443,881	(7,030,117)	(709,162)	(1,114,603)	(535,933)	-	-	-	-
Cumulative Net Cash	(273,898)	(328,014)	(114,839)	9,329,042	2,298,925	1,589,763	475,160	(60,773)	-	-	-	-
Cash Balance (Carryover)	20,000	(34,116)	179,059	9,622,940	2,592,823	1,883,661	769,058	233,125	-	-	-	-
	-	-	-	-	-	-	-	-	-	-	-	-

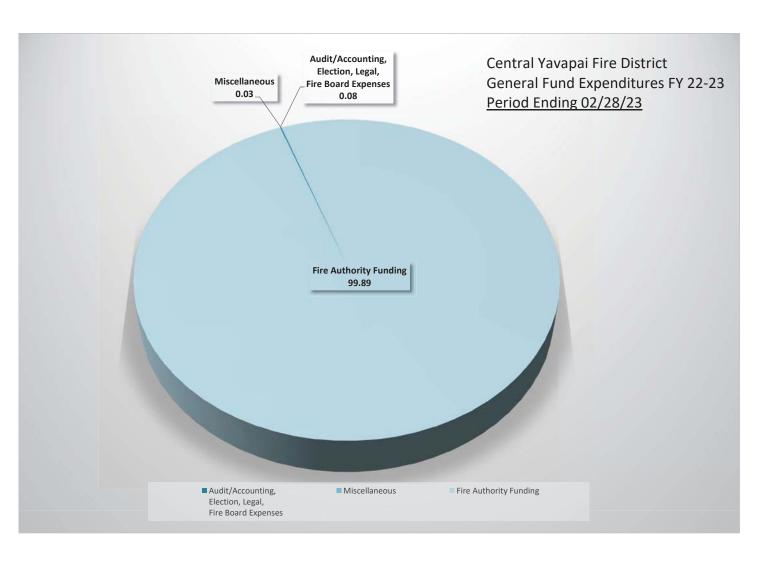
CENTRAL YAVAPAI FIRE DISTRICT REVENUE GRAPH DATA

	F	Revenue	Budget	%
Real Estate Taxes	\$	287,727	\$ 21,044,253	93.75
FDAT	\$	5,943	\$ 400,000	1.94
UPP Taxes	\$	8,113	\$ -	2.64
Tech Services	\$	5,124	\$ 55,668	1.67
Interest Income	\$	-	\$ -	0.00
Other Income	\$	-	\$ -	0.00
TOTALS:	\$	306,908	\$ 21,499,921	100.00



CENTRAL YAVAPAI FIRE DISTRICT EXPENSE GRAPH DATA

	Expense	Budget	%
Audit/Accounting, Election, Legal, Fire Board Expenses	\$686	\$ 13,500	0.08
Contingency	\$0	\$ 20,000	0.00
Miscellaneous	\$216	\$ -	0.03
Fire Authority Funding	\$841,938	\$ 21,466,421	99.89
TOTAL:	\$842,841	\$ 21,499,921	100.00



CENTRAL YAVAPAI FIRE DISTRICT GENERAL FUND - FEBRUARY 2023

TOTAL:	\$ 306,907.50
Other:	\$ -
Fire District Deposits:	\$ 5,124.13
Interest Received:	\$ -
FDAT:	\$ 5,943.34
UPP Taxes:	\$ 8,113.03
Real Estate Taxes:	\$ 287,727.00

Transferred to CAFMA:	\$	841,938.40	



Monthly Statement

Date Range: 2/1/2023 to 2/28/2023

Central Yavapai Fire Dist - General Fund Fund: 6060040000

8603 E EASTRIDGE RD STE A PRESCOTT VALLEY, AZ 86314



Monthly Statement

Account	Period	YTD		
6060040000	Central Yavapai Fire Dist	GF		
Begin Balance:	1,178,549.20	723,390.51		
Income:	306,907.50	15,828,101.72		
LOC Advance:	.00	.00		
Expense:	(842,841.16)	(15,908,876.69)	LOC:	.00
LOC Payments:	.00	.00	Warrants Outstanding:	.00
Cash Balance:	642,615.54	642,615.54	End:	642,615.54

Monthly Statem	nent Summary	
Source Code Description	MTDAmount	YTDAmount



Monthly Statement

Date Range: 2/1/2023 to 2/28/2023

pervices accesses to the second	Ending Balance:	642,615.54	642,615.54
92185.0	Paying Agent Fees	.00	.00
91702.0	Transfer out	(841,938.40)	(15,902,257.47)
91032.0	Warrants Redeemed	(686.35)	(6,290.10)
90002.0	Interest Pd on Tax Roll Corrections	(216.41)	(329.12)
38113.0	Interest on Investments-Wells Fargo	.00	3,731.56
38109.0	Interest on Investments St Treas	.00	22,614.85
37150.0	FDAT Distributions	5,943.34	276,579.89
37122.0	Fire District Deposit	5,124.13	45,439.28
31115.0	BOS Sale-Taxes	.00	842.36
12100.2021	2022 Personal Property Taxes	7,837.29	277,488.84
12100.2021	2021 Personal Property Taxes	213.10	10,677.23
12100.2020	2020 Personal Property Taxes	60.94	1,494.79
12100.2019	2019 Personal Property Taxes	.00	579.62
12100.2018	2018 Personal Property Taxes	.00	347.79
12100.2017	2017 Personal Property Taxes	.00	91.11
12100.2016	2016 Personal Property Taxes	.00	259.67
12100.2015	2015 Personal Property Taxes	.00	75.57
12100.2013	2014 Personal Property Taxes	.00	87.34
12100.2012	2013 Personal Property Taxes	.00	75.48
12100.2012	2012 Personal Property Taxes	1.70	19.50
12100.2011	2011 Personal Property Taxes	.00	44.56
12100.2010	2010 Personal Property Taxes	.00	18.60
12100.2009	2009 Personal Property Taxes	.00	4.75
12100.2008	2008 Personal Property Taxes	.00	4.74
11100.2021	2022 Real Estate Taxes	208,389.99	14,944,087.51
11100.2020	2021 Real Estate Taxes	79,910.28	244,155.54
11100.2019	2020 Real Estate Taxes	(294.00)	(291.02)
11100.2019	2019 Real Estate Taxes	(279.27)	(382.15)
11100.2017	2018 Real Estate Taxes	.00	2.65
11100.2016	2017 Real Estate Taxes	.00	6.19
11100.2015	2016 Real Estate Taxes	.00	5.89
11100.2014	2014 Real Estate Taxes	.00	7.84
11100.2013	2014 Real Estate Taxes	.00	8.89
11100.2012	2013 Real Estate Taxes	.00	8.79
11100.2011	2012 Real Estate Taxes	.00	8.20
11100.2010	2011 Real Estate Taxes	.00	3.07
	tral Yavapai Fire Dist GF Beginning Balance: 2010 Real Estate Taxes	1,178,549.20	723,390.51 2.79

Monthly Statement Detail



Monthly Statement

Date Notes	Doc #	Amount	-
60040000 Central Yavapai Fire Dist GF		Beginning Balance: 1,178,54	
11100.2019 2019 Real Estate Taxes		Source Code Total: (27	9.27)
02/08 Tax Distribution	0	(375.66)	С
02/24 Tax Distribution	0	96.39	С
1100.2020 2020 Real Estate Taxes		Source Code Total: (29	4.00)
02/08 Tax Distribution	0	(395.46)	С
02/24 Tax Distribution	0	101.46	С
.1100.2021 2021 Real Estate Taxes		Source Code Total: 79,93	10.28
02/01 Tax Distribution	0	140.08	С
02/01 Tax Distribution	0	782.68	С
02/02 Tax Distribution	0	1,127.82	С
02/03 Tax Distribution	0	42.15	С
02/03 Tax Distribution	0	77.39	С
02/03 Tax Distribution	0	380.61	С
02/06 Tax Distribution	0	325.91	С
02/07 Tax Distribution	0	12.30	С
02/08 Tax Distribution	0	191.54	С
02/08 Tax Distribution	0	(416.80)	С
02/09 Tax Distribution	0	52.01	С
02/10 Tax Distribution	0	956.10	С
02/13 Tax Distribution	0	262.86	С
02/13 Tax Distribution	0	2,425.14	С
02/13 Tax Distribution	0	117.54	С
02/23 Tax Distribution	0	59,921.68	С
02/24 Tax Distribution	0	13,402.88	С
02/24 Tax Distribution	0	108.39	С
1100,2022 2022 Real Estate Taxes		Source Code Total: 208,3	89.99
02/01 Tax Distribution	0	3,383.75	С
02/01 Tax Distribution	0	5,473.79	С
02/01 Tax Distribution	0	152.76	С
02/02 Tax Distribution	0	679.23	С
02/02 Tax Distribution	0	9,846.73	С
02/02 Tax Distribution	0	192.14	С
02/03 Tax Distribution	0	(55.55)	С
02/03 Tax Distribution	0	2,389.17	С
02/03 Tax Distribution	0	3,822.18	С
02/06 Tax Distribution	0	373.43	С
02/06 Tax Distribution	0	5,190.33	С
02/06 Tax Distribution	0	240.67	С
02/07 Tax Distribution	0	1,247.28	С
02/07 Tax Distribution	0	1,529.26	С
02/07 Tax Distribution	0	1,520.56	С



Monthly Statement

02/07	Tax Distribution	0	9,395.55	С
02/08	Tax Distribution	0	3,029.86	С
02/08	Tax Distribution	0	1,359.28	С
02/08	Tax Distribution	0	(444.00)	С
02/08	Tax Distribution	0	432.04	С
02/09	Tax Distribution	0	488.61	С
02/09	Tax Distribution	0	5,304.44	С
02/10	Tax Distribution	0	6,107.20	С
02/10	Tax Distribution	0	2,776.65	С
02/13	Tax Distribution	0	13,479.01	С
02/13	Tax Distribution	0	7,090.22	С
02/13	Tax Distribution	0	125.20	С
02/14	Tax Distribution	0	8,204.60	С
02/15	Tax Distribution	0	249.85	С
	Tax Distribution	0	10,416.10	С
02/16	Tax Distribution	0	269.45	С
02/16	Tax Distribution	0	2,098.59	С
02/16	Tax Distribution	0	4,998.03	С
02/17	Tax Distribution	0	5,467.32	С
02/17	Tax Distribution	0	849.32	С
02/21	Tax Distribution	0	7,860.72	С
A STATE OF THE STA	Tax Distribution	0	5,556.74	С
	Tax Distribution	0	3,794.03	С
	Tax Distribution	0	1,325.38	С
A. A	Tax Distribution	0	1,396.47	С
The state of the s	Tax Distribution	0	9,698.06	С
	Tax Distribution	0	1,311.61	С
	Tax Distribution	0	7,474.67	С
	Tax Distribution	0	4,552.53	С
	Tax Distribution	0	6,910.85	С
	Tax Distribution	0	2,229.08	С
	Tax Distribution	0	193.91	С
28.11075. A2153-0	Tax Distribution	0	6,825.34	С
	Tax Distribution	0	25,525.57	С
	Tax Distribution	0	216.45	С
	Tax Distribution	0	1,054.90	С
12 / 1 / 1 / 1 / 1 / 1 / 1 / 1 / 1 / 1 /	Tax Distribution	0	4,322.61	С
	Tax Distribution	0	458.02	С
	2 2012 Personal Property Taxes		Source Code Total:	: 1.70
	Tax Distribution	0	1.70	С
25.25	20 2020 Personal Property Taxes		Source Code Total:	60.94
	Tax Distribution	0	40.69	С
	Tax Distribution	0	20.25	С



Monthly Statement

12100.2021 2021 Personal Property Taxes		Source Code Total: 2	13.10
02/08 Tax Distribution	0	111.59	С
02/13 Tax Distribution	0	32.52	С
02/17 Tax Distribution	0	48.90	С
02/27 Tax Distribution	0	20.09	С
12100.2022 2022 Personal Property Taxes		Source Code Total: 7,8	37.29
02/01 Tax Distribution	0	17.61	С
02/02 Tax Distribution	0	45.20	С
02/02 Tax Distribution	0	22.24	С
02/06 Tax Distribution	0	44.92	С
02/06 Tax Distribution	0	555.27	С
02/07 Tax Distribution	0	54.86	С
02/07 Tax Distribution	0	146.12	С
02/08 Tax Distribution	0	1.53	С
02/09 Tax Distribution	0	32.28	С
02/10 Tax Distribution	0	199.26	С
02/13 Tax Distribution	0	52.56	С
02/13 Tax Distribution	0	33.00	С
02/16 Tax Distribution	0	254.94	С
02/16 Tax Distribution	0	289.61	С
02/21 Tax Distribution	0	3,712.71	С
02/21 Tax Distribution	0	150.77	С
02/23 Tax Distribution	0	1,314.05	С
02/23 Tax Distribution	0	9.36	С
02/23 Tax Distribution	0	202.95	С
02/24 Tax Distribution	0	432.47	С
02/27 Tax Distribution	0	93.50	С
02/27 Tax Distribution	0	61.09	С
02/28 Tax Distribution	0	80.67	С
02/28 Tax Distribution	0	30.32	С
37122.0 Fire District Deposit		Source Code Total: 5,1	24.13
02/09 DEPOSIT	0	5,124.13	С
37150.0 FDAT Distributions		Source Code Total: 5,9	43.34
02/01 Fire Dist Assistance Tax 0.139752	0	190.29	С
02/02 Fire Dist Assistance Tax 0.139752	0	156.68	С
02/03 Fire Dist Assistance Tax 0.139752	0	509.35	С
02/06 Fire Dist Assistance Tax 0.139752	0	147.63	С
02/07 Fire Dist Assistance Tax 0.139752	0	277.68	С
02/08 Fire Dist Assistance Tax 0.139752	0	116.08	С
02/09 Fire Dist Assistance Tax 0.139752	0	134.61	С
02/10 Fire Dist Assistance Tax 0.139752	0	160.34	С
02/13 Fire Dist Assistance Tax 0.139752	0	327.73	С
02/14 Fire Dist Assistance Tax 0.139752	0	87.04	С



Monthly Statement

Date Range: 2/1/2023 to 2/28/2023

	ransfer out Transfer Request per email KM, 2/22/23	0	Source Code Total: (841,93 (841,938.40)	08,40 D
	Paid Warrants	0	(288.09)	D
02/09	Paid Warrants	0	(398.26)	D
91032.0 W	Varrants Redeemed		Source Code Total: (68	6.35
02/08	83534 103-45-04804 2022 Adjustment/Corr Refund	83534	(6.14)	D
02/08	83534 103-45-04804 2021 Adjustment/Corr Refund	83534	(40.45)	D
	83534 103-45-04804 2020 Adjustment/Corr Refund	83534	(70.89)	D
02/08	83534 103-45-04804 2019 Adjustment/Corr Refund	83534	(98.93)	D
	nterest Pd on Tax Roll Corrections		Source Code Total: (21	6.41
	Fire Dist Assistance Tax 0.139752	0	130.97	С
02/27	Fire Dist Assistance Tax 0.139752	0	620.12	С
999 (47 (47)	Fire Dist Assistance Tax 0.139752	0	494.07	С
	Fire Dist Assistance Tax 0.139752	0	1,306.87	С
02/22	Fire Dist Assistance Tax 0.139752	0	35.30	С
02/21	Fire Dist Assistance Tax 0.139752	0	881.83	С
02/17	Fire Dist Assistance Tax 0.139752	0	84.46	С
02/16	Fire Dist Assistance Tax 0.139752	0	151.33	С
02/15	Fire Dist Assistance Tax 0.139752	0	130.96	С

6060040000 Central Yavapai Fire Dist GF Ending Balance: 642,615.54

Warrant Detail

Wallalit Detail						
Payee Name	Warrant	Amount	Issue Dt	Status Dt	Voucher	
6060040000 Central Yavapai Fire Dist GF				Account	Total: 686.35	
Fund: 0600				Fund	Total: 686.35	
Status: PAID		Status Total: 6			Total: 686.35	
1	0706001075	83.26	02/06/23	02/09/23		
1	0706001076	315.00	02/06/23	02/09/23		
1	0706001077	288.09	02/06/23	02/15/23		
	Count	Amoun	t			
Total PAID:	3	686.3	5			

CENTRAL YAVAPAI FIRE DISTRICT

/ 4Ba5nkReBRoodiceB51tSS4um

yeufigk 5/4 Ba5/i4ik SkBi5kBFdBr 25 MhMd: 35

BANK CONTROL ID: CYFD - GENERAL FUND	DESC: GENERAL FUND	ACCOUNT NO: 1100
/kroBBoBr5/4o4BRk2	d: M0M3	\$0,09h,. 176 d5
Dkpescs54BF5CukFcs2		\$3d8,7d96 d5
CgkRas54BF5Cg4urks2		(\$h1: ,h10608)
AFjt siS kBis2		\$d@d5
Ending Balance Per Reconciliation:		\$642,615.54
EBFoBr 5/4 of BRk5 ku5/4 Ba5/i4ikSkBi2	d: MhM3	\$81: ,80. 6 15
*50t isi4BF6Br 50kpescis54BF5CukFcis2	d: MhM3	\$d@d5
*50tisi4BFdBr5CgkRas54BF5Cg4urks2	d: MhM3	\$d@d5
Ending Book Balance:	02/28/23	\$642,615.54

^{*} Outstanding amounts are all outstanding credits and charges dated prior or equal to the Reconciliation date.

BR Checks and Charges Cleared

For the Bank Statement ending: 2/28/23

CYFD	General Fund	General Fund			1100
Date	Document	Description	Module	Company	Amount
02/06/23	706001075	American Express, Inc	AP	CYFD	\$83.26
02/06/23	706001076	Law Off. of Nicolas Cornelius	AP	CYFD	\$315.00
02/06/23	706001077	Reinhardt Andrew	AP	CYFD	\$288.09
02/28/23	Cash With Yav Cty	Fire Authority Funding	GL	CYFD	\$841,938.40
02/28/23	Cash With Yav Cty	Tax Roll Corrections - Februar	GL	CYFD	\$216.41
			TOTAL CHECKS AN	D CHARGES CLEARED:	\$842,841.16

3/14/23 4:23:21 PM

CENTRAL YAVAPAI FIRE DISTRICT

Page: 1

BR Checks and Charges Outstanding

For the Bank Statement ending:

Date	Document	Description	Module	Company	Amount

TOTAL CHECKS AND CHARGES OUTSTANDING:

Page: 1

BR Deposits and Credits Cleared

For the Bank Statement ending: 2/28/23

CYFD	General Fund	Gene	eral Fund		1100
Date	Document	Description	Module	Company	Amount
02/09/23	5147	Deposit	AR	CYFD	\$5,124.13
02/28/23	Cash With Yav Cty	Tax Revenue - February, 2023	GL	CYFD	\$301,783.37
			TOTAL DEPOSITS AI	ND CREDITS CLEARED:	\$306,907.50

3/14/23 4:23:34 PM

CENTRAL YAVAPAI FIRE DISTRICT

Page: 1

BR Deposits and Credits Outstanding

For the Bank Statement ending:

Date	Document	Description	Module	Company	Amount

TOTAL DEPOSITS AND CREDITS OUTSTANDING:

CENTRAL YAVAPAI FIRE DISTRICT

Bank Reconciliation Register

Document Number	Date	BR Status	Void?	Description	Date Cleared	Amoun
MODULE: CHECKS FROM	ACCOUNTS PA	YABLE				
BANK CONTROL ID: CYFD	- GENERAL FUND)				
706001075	02/06/23	Marked	No	American Express, Inc	03/14/23	\$83.26
706001076	02/06/23	Marked	No	Law Off. of Nicolas Cornelius	03/14/23	\$315.00
706001077	02/06/23	Marked	No	Reinhardt Andrew	03/14/23	\$288.09
					SUB TOTAL FOR BANK:	\$686.3
					TOTAL FOR MODULE:	\$686.3
MODULE: DEPOSITS FRO	M ACCOUNTS R	ECEIVABLE				
BANK CONTROL ID: CYFD	- GENERAL FUND)				
5147	02/09/23	Marked	No	Deposit	03/14/23	\$5,124.13
					SUB TOTAL FOR BANK:	\$5,124.1
					TOTAL FOR MODULE:	\$5,124.13
MODULE: JOURNAL ENT	RIES FROM GEN	ERAL LEDGE	2			
BANK CONTROL ID: CYFD	- GENERAL FUND)				
Cash With Yav Cty	02/28/23	Marked	No	Fire Authority Funding	03/14/23	\$841,938.40
Cash With Yav Cty	02/28/23	Marked	No	Tax Revenue - February, 2023	03/14/23	\$301,783.3
Cash With Yav Cty	02/28/23	Marked	No	Tax Roll Corrections - Februar	03/14/23	\$216.4
					SUB TOTAL FOR BANK:	\$1,143,938.1
					TOTAL FOR MODULE:	\$1,143,938.18

3/14/23 4:22:05 PM

CENTRAL YAVAPAI FIRE DISTRICT

Page: 1

BR Adjustments Report

For the Bank Statement ending:

 Date
 Document
 Description
 GL Account
 Offset Amt
 Adj. Amt

DOCUMENT:

ADJUSTMENT DOCUMENT "TOTAL:

TOTAL FOR ALL ADJUSTMENTS:

T2 921T 9P1TP9(MR

CENTRAL YAVAPAI FIRE DISTRICT

SaCos e : tl tes eat

On ri3ial BAgd3et to c Otgl Bmos pl ri) oal For the period of 12 2101T uhrog3h 121(2101T

		Current Period			Year To Date				
	Account	Actual	Budget	Variance	%	Actual	Budget	Variance	%
Revenues									
Eel Bx)tl te ul\$	900000000	, 1(84818.00	, 0.00	, 1(84818.00	0.0%	, / 54 (84619./ y	, 114/9T49(/ .00	, 03/48/55/4/56.(/1	OT.(1%
Mer) oal BMropert7 ul \$	9/ 0000000	(4/T.0T	0.00	(4/T.0T	0.0	1y/ 416y.5y	0.00	1y/ 416y.5y	0.0
Fire Di)triQtc))i)tl aQe ul \$	910000000	54/9T.T9	0.00	54/9T.T9	0.0	186458y.(y	9004000.00	Ø1T4910.//I	Œ0.yI
ul \$ Eeveage - n ther	915000000	0.00	0.00	0.00	0.0	(91.T6	0.00	(91.T6	0.0
meBBuower Lel) e Eeveage	988500000	54 19./ T	0.00	54 19./ T	0.0	9549Ty.1(55466(.00	Ø 0411(.81I	Ø(.9I
Satere) t SaCos e-Geaerl BFgad	9y0000000	0.00	0.00	0.00	0.0	164T96.9/	0.00	164T96.9/	0.0
Net Revenues	_	\$1, 956, 0.8,	\$, ., ,	\$1, 956, 0.8,	,., %	\$48572754, 4.02	\$2151665436., ,	\$(058045 30.27)	(12.3)%
Personnel Expenses									
Fire cgthorit7 Fgadia3	6800/ 0000	, (9/4yT(.90	, 0.00	, Q 9/ 4/T(.90I	0.0%	, / 54y014158.98	, 1T4T00469y.00	, 84Ty(4Ty/.5T	T/ .(%
Total Personnel Expenses	_	\$7345617.3,	\$, ., ,	\$(7345617.3,)	,., %	\$4856, 25280.30	\$2151, , 5936., ,	\$051675164.81	14.7 %
Service Expenses									
cgdit & c Cogatia3	6900/ 0000	, 0.00	, 0.00	, 0.00	0.0%	, 94000.00	, 84500.00	, T4500.00	96.8%
n ther Mrof: erviCe) 2cds ia	6905/ 0000	0.00	0.00	0.00	0.0	0.00	(54000.00	(54000.00	/ 00.0
Le3l B: erviCe) - Eogtiae	69/ 0/ 0000	T/ 5.00	0.00	OT/ 5.001	0.0	y11.50	54000.00	94088.50	(/ .6
Le3l B: erviCe) - Noa-Eogtiae	69/ 0/ 0600	0.00	0.00	0.00	0.0	590.00	0.00	© 590.001	0.0
Fire Aol rd x \$pea) e)	699//0000	T8/ .T5	0.00	Ø8/ .T5I	0.0	(18.60	/ 4000.00	/ 81.90	/ 8.1
Ri) C2c ds ia	66/ 0/ 0000	1/ 6.9/	0.00	OI/ 6.9/ I	0.0	T1y./ 1	0.00	₫ 1y./ 1I	0.0
Total Service Expenses	_	\$6, 2.09	\$, ., ,	\$(6, 2.09)	,., %	\$95946.22	\$6758, , ., ,	\$64577, .07	61.1 %
Total Expenses	_	\$7325/34.49	_	\$(7325/34.49)	_	\$4856, 75709.96	\$2151665436., ,	\$0536, 5202.14	12., %
Income (Loss) from Operations		\$(8185611.99)	\$, ., ,	\$(8185611.99)	, ., %	\$(7, 5003.60)	\$, ., ,	\$(7, 5003.60)	, ., %
Contingency									
Fgaded moatia3eaC72: ds ia	8(00/ 0000	, 0.00	, 0.00	, 0.00	0.0%	, 0.00	, C104000.00I	, 104000.00	/ 00.0%
Total Contingency	_	\$,.,,	\$, ., ,	\$, ., ,	,., %	\$, ., ,	\$(2, 5, , , ,)	\$2, 5, , , ,	4, , ., %
Net Income (Loss)	_	\$(8185611.99)	\$,.,,	\$(8185611.99)	, ., %	\$(7, 5003.60)	\$(2, 5, , ., ,)	\$(9, 5003.60)	(1, 1.6)%

Total Liabilities and Net Assets

CENTRAL YAVAPAI FIRE DISTRICT

Balance Sheet As of 2/28/2023

Assets

\$1,030,899.95

Current Assets		
Cash with Yavapai County	\$642,615.54	
Taxes Receivable	384,065.97	
Misc. Receivables	4,218.44	
Total Current Assets		\$1,030,899.95
Total Assets	_	\$1,030,899.95
	Liabilities and Net Assets	
Current Liabilities		
Accounts Payable	\$2,048.00	
Deferred Revenue	281,731.05	
Total Current Liabilities		\$283,779.05
Total Liabilities	_	\$283,779.05
Net Assets		
Fund Balance	\$827,895.87	
Current Year Net Assets	(80,774.97)	
Total Net Assets	_	747,120.90

3/14/23 4:25:52 PM

CENTRAL YAVAPAI FIRE DISTRICT

GL Account Ledger - Detail By Period

2/1/2023 through 2/28/2023

Batch	Journal	Entry #	Date	Job	Document	Description	Debits	Credits	Balance
330010101	000		CASU: IT	TU YAVAPAI C9 5 I	NTY				\$3,302,14. HVO
4996	CD	1489545	02/06/23		706001075	American Express, Inc - Cash Disbursement AMEX1	-	83.26	1,178,465.94
4996	CD	1489547	02/06/23		706001076	Law Off. of Nicolas Cornelius - Cash Disbursement CORNIC	-	315.00	1,178,150.94
4996	CD	1489549	02/06/23		706001077	Reinhardt Andrew - Cash Disbursement REIAND	-	288.09	1,177,862.85
4998	CR	1489554	02/09/23		3324890587	AT&T MOBILITY, LLC -	5,124.13	-	1,182,986.98
5001	Α	1489564	02/28/23		Cash With Yav Cty	Fire Authority Funding	-	841,938.40	341,048.58
5002	Α	1489565	02/28/23		Cash With Yav Cty	Tax Revenue - February, 2023	301,783.37	-	642,831.95
5003	Α	1489570	02/28/23		Cash With Yav Cty	Tax Roll Corrections - February, 2023	-	216.41	642,615.54
						CASU: ITU YAVAPAI C9 5 NTY T9 TALS6	\$807,. OOHO	\$24W243I\$7	\$74W731H4
						T9 TAL 9 F LEDGER6	\$807,, 00HO	\$24W243I 3 7	\$74W731H4
						19 IAL 9 F LEDGERO	\$00r,. WHO	φ <u>ν</u> +τή243[37	\$1-1V/31114

Page: 1

u/17/2u 7:2M00 P.

CENTRAL YAVAPAI FIRE DISTRICT

GL Trial Balance Worksheet For The Period of 2/1/202u thro3gh 2/24/202u

Balances

Account	Description		Beginning	Debits	Credits	Ending	Adjustments
1100@@@00	wash Yith vapayai wo3nt\$, 161946578020	, u0MB09C50	, 4726471CIM	, M726M15C57	
		TOTALS:	\$1,178,549.20	\$306,907.50	\$842,841.16	\$642,615.54	

Page: 1

^{*} Inactipe acco3nts are marked and ayyear in gre\$C

CENTRAL YAVAPAI FIRE DISTRICT BOND DEBT SERVICE BANK RECONCILIATION DECEMBER, 2022

Reconciliation:		Bank Statement Balar
Beginning Balance:	\$ 846,375.22	Balance Per Bank:
Tax Revenue:	\$ 113,656.11	Outstanding Charges:
Interest Revenue:	\$ 2,213.27	Outstanding Deposits:
Other: Tax Roll Corrections	\$ (0.05)	
Other: Interest Payments	\$ (61,674.00)	
Ending Balance:	\$ 900,570.55	Ending Balance:

Deposits Per Bank Stateme	ent:	
Real Estate Taxes:	\$	110,815.39
Personal Property Taxes:	\$	2,840.72
Interest Income:	\$	2,213.27
Ending Balance:	\$	115,869.38

Scott Freitag Date: 2023.01.16 17:46:37

900,570.55

900,570.55

\$

\$

\$

(0.00)

Reconciliation Approved By:

Reconciliation Reviewed By:

Difference Between Balances:

Scott Freitag, Fire Chief

Dave Tharp Date: 2023.01.16 16:21:40 Date: 207:00'

David Tharp, Assistant Chief of Administration

Karen Mauldin Date: 2023.01.11 16:27:32

Reconciliation Prepared By:

Karen Mauldin, Finance Manager

CENTRAL YAVAPAI FIRE DISTRICT BOND DEBT FUND - DECEMBER, 2022

TOTAL:	\$ 115,869.38	
Other:	\$ <u>-</u>	
Interest Received:	\$ 2,213.27	
UPP Taxes:	\$ 2,840.72	
Real Estate Taxes:	\$ 110,815.39	



Monthly Statement

Date Range: 12/1/2022 to 12/31/2022

Central Yavapai Fire Dist BDS Fund: 6060240000

8603 E EASTRIDGE RD STE A PRESCOTT VALLEY, AZ 86314

Account	Period	YTD		
6060240000	Central Yavapai Fire Dist B	DS		
Begin Balance:	846,375.22	96,527.25		
Income:		866,418.76		
LOC Advance:	.00	.00		
Expense:	(61,674.05)	(62,375.46)	LOC:	.00
LOC Payments:	.00	.00	Warrants Outstanding:	.00
Cash Balance:		900,570.55	End:	900,570.55



Yavapai County Treasurer

Monthly Statement

Source C	ode Description	ent Summary	MTDAmount	YTDAmount
		eginning Balance:	846,375.22	96,527.25
11100.2010	2010 Real Estate Taxes	-5	.31	.31
11100.2010	2011 Real Estate Taxes		.37	.37
11100.2011	2012 Real Estate Taxes		.43	.98
11100.2012	2013 Real Estate Taxes		.47	1.07
11100.2013	2014 Real Estate Taxes		.41	.93
	2015 Real Estate Taxes		.41	.78
11100.2015 11100.2016	2016 Real Estate Taxes		.18	.5!
	2017 Real Estate Taxes		.17	.53
11100.2017	2018 Real Estate Taxes		.16	.2:
11100.2018	2019 Real Estate Taxes		.14	(.85
11100.2019	2020 Real Estate Taxes		.13	6.5
11100.2020	2021 Real Estate Taxes		1,057.05	9,382.3
11100.2021	2022 Real Estate Taxes		109,755.16	
11100.2022	2008 Personal Property Taxes		.00	
	2009 Personal Property Taxes		.00	.4
12100.2009	2010 Personal Property Taxes		.00	2.0
12100.2010	2011 Personal Property Taxes		.00	5.3
12100.2011	2012 Personal Property Taxes		.21	1.9
12100.2012	2013 Personal Property Taxes		.00	9.2
12100.2013	2014 Personal Property Taxes		.00	9.1
12100.2014	2015 Personal Property Taxes		.00	7.5
12100.2015	2016 Personal Property Taxes		.00	20.1
12100.2016	2017 Personal Property Taxes		.00	7.7
12100.2017	2018 Personal Property Taxes		.00	27.6
12100.2018	2019 Personal Property Taxes		2.26	32.8
12100.2019	2020 Personal Property Taxes		.00	96.7
12100.2020	2021 Personal Property Taxes		3.08	625.9
12100.2021	2022 Personal Property Taxes		2,835.17	14,970.2
12100.2022	BOS Sale-Taxes		.00	
31115.0	Interest on Investments St Treas		1,883.21	2,879.6
38109.0	Interest on Investments St Treas		330.06	
38113.0	Interest Pd on Tax Roll Corrections		(.05	(1.46
90002.0	Paying Agent Fees		.00	
92185.0	Bond Interest Payment		(61,674.00	
92190.0	bond interest rayment	Ending Balance	_	
		ement Detail		



Monthly Statement

060240000 Central Yavapai Fire Dist BDS		Beginning Balance: 846,375.22		
11100.2010 2010 Real Estate Taxes		Source Code Total:	: .31	
12/05 Tax Distribution	0	.31	С	
11100.2011 2011 Real Estate Taxes		Source Code Total	: .37	
12/05 Tax Distribution	0	.37	С	
11100.2012 2012 Real Estate Taxes		Source Code Total	: .43	
12/05 Tax Distribution	0	.43	С	
11100.2013 2013 Real Estate Taxes		Source Code Total	: .47	
12/05 Tax Distribution	0	.47	С	
11100.2014 2014 Real Estate Taxes		Source Code Total	: .4	
12/05 Tax Distribution	0	.41		
11100.2015 2015 Real Estate Taxes		Source Code Total	l: .4	
12/05 Tax Distribution	0	526070.1 km	С	
11100.2016 2016 Real Estate Taxes		Source Code Total	l: .1	
12/05 Tax Distribution	0	.18		
11100.2017 2017 Real Estate Taxes		Source Code Total	l: .1	
12/05 Tax Distribution	0	.17	С	
11100.2018 2018 Real Estate Taxes		Source Code Total	l: .1	
12/05 Tax Distribution	0	.16		
11100.2019 2019 Real Estate Taxes		Source Code Total	l: .1	
12/05 Tax Distribution	0	.14		
11100.2020 2020 Real Estate Taxes		Source Code Total	l: .1	
12/05 Tax Distribution	0	177	С	
11100.2021 2021 Real Estate Taxes		Source Code Total: 1,05		
12/02 Tax Distribution	0	6.22	С	
12/05 Tax Distribution	0	15.82	С	
12/05 Tax Distribution	0	26.45	С	
12/05 Tax Distribution	0	4.50	С	
12/06 Tax Distribution	0	14.54	С	
12/07 Tax Distribution	0	7.58	С	
12/07 Tax Distribution	0	26.72	С	
12/07 Tax Distribution	0	8.70	С	
12/08 Tax Distribution	0	20.01	С	
12/08 Tax Distribution	0	50.12	С	
12/08 Tax Distribution	0	4.11	С	
12/09 Tax Distribution	0	34.40	С	
12/09 Tax Distribution	0	23.87	С	
12/12 Tax Distribution	0	.84	С	
12/12 Tax Distribution	0	52.66	С	
12/13 Tax Distribution	0	153.56	С	
12/13 Tax Distribution	0	22.63	С	
12/13 Tax Distribution	0	.44	С	
12/15 Tax Distribution	0	26.30	С	



Monthly Statement

12/16 Tax Distribution	0	48.08	С
12/16 Tax Distribution	0	23.82	С
12/19 Tax Distribution	0	45.96	С
12/19 Tax Distribution	0	23.68	С
12/20 Tax Distribution	0	27.41	С
12/20 Tax Distribution	0	3.62	С
12/21 Tax Distribution	0	2.06	С
12/22 Tax Distribution	0	20.87	С
12/23 Tax Distribution	0	41.59	С
12/23 Tax Distribution	0	2.40	С
	0	4.56	С
12/27 Tax Distribution	0	3.31	С
12/27 Tax Distribution	0	153.36	С
12/28 Tax Distribution	0	24.31	С
12/28 Tax Distribution	0	63.58	С
12/29 Tax Distribution	0	14.62	С
12/29 Tax Distribution	0	15.83	С
12/30 Tax Distribution	0	18.08	С
12/30 Tax Distribution	0	20.44	С
12/30 Tax Distribution	U U	Source Code Total: 109,7!	
11100.2022 2022 Real Estate Taxes	0	1,860.11	С
12/01 Tax Distribution		130.99	С
12/01 Tax Distribution	0	282.12	С
12/02 Tax Distribution	0	830,52	С
12/02 Tax Distribution	0	865.78	С
12/02 Tax Distribution	0	285.81	С
12/05 Tax Distribution	0	1,834.29	С
12/05 Tax Distribution	0	2,638.40	С
12/05 Tax Distribution	0	.04	С
12/05 Tax Distribution	0	3,251.47	С
12/06 Tax Distribution	0	(40.95)	С
12/06 Tax Distribution	0	1,181.67	С
12/06 Tax Distribution	0		С
12/06 Tax Distribution	0	(2.91) 281.30	С
12/06 Tax Distribution	0	1,463.02	С
12/07 Tax Distribution	0		
12/07 Tax Distribution	0	1,501.38	C
12/07 Tax Distribution	0	78.91	
12/07 Tax Distribution	0	1,501.02	С
12/08 Tax Distribution	0	313.76	С
12/08 Tax Distribution	0	1,912.05	С
12/08 Tax Distribution	0	180.71	С
12/08 Tax Distribution	0	2,539.86	С
12/09 Tax Distribution	0	1,587.90	С



Monthly Statement

	0	1,040.98	С
12/09 Tax Distribution	0		С
12/12 Tax Distribution	0		С
12/12 Tax Distribution	0		С
12/12 Tax Distribution	0		С
12/13 Tax Distribution	0		С
12/13 Tax Distribution	0		
12/13 Tax Distribution	0		С
12/13 Tax Distribution	0		С
12/13 Tax Distribution	0		С
12/14 Tax Distribution	0		С
12/14 Tax Distribution	0		С
12/14 Tax Distribution	0		С
12/15 Tax Distribution	0		С
12/15 Tax Distribution	0		С
12/16 Tax Distribution	0		С
12/16 Tax Distribution	0		С
12/19 Tax Distribution	0		С
12/19 Tax Distribution	0	The state of the s	С
12/20 Tax Distribution	0		С
12/20 Tax Distribution	0	AND PROCESSOR OF THE PR	С
12/21 Tax Distribution	0		С
12/21 Tax Distribution	0	922.00	С
12/22 Tax Distribution	0		С
12/22 Tax Distribution	0	1,963.78	С
12/22 Tax Distribution	0	1,637.17	С
12/23 Tax Distribution	0	5,762.74	С
12/23 Tax Distribution	0	125.25	С
12/27 Tax Distribution	0	2,051.93	С
12/27 Tax Distribution	0	2,572.63	С
12/27 Tax Distribution	0	12.74	С
12/28 Tax Distribution	0	1,623.82	С
12/28 Tax Distribution	0	299.02	С
12/28 Tax Distribution	0	2,611.28	С
12/28 Tax Distribution	0	3.52	С
12/29 Tax Distribution	0	2,441.28	С
12/29 Tax Distribution	0	572.51	С
12/29 Tax Distribution	0	3,811.01	С
12/29 Tax Distribution	0	1,126.63	С
12/30 Tax Distribution	0	1,554.80	С
12/30 Tax Distribution	0	4,068.89	С
Deliver Control Contro	0	64.42	С
12/30 Tax Distribution 12/30 Tax Distribution	0	1,573.98	С



Monthly Statement

12100.2012 2012 Personal Property Taxes		Source Code Tota	
12/07 Tax Distribution	0	.21	С
12100.2019 2019 Personal Property Taxes		Source Code Total:	
12/05 Tax Distribution	0	2.26	С
12100.2021 2021 Personal Property Taxes		Source Code Total:	
12/05 Tax Distribution	0	2.59	С
12/14 Tax Distribution	0	.49	С
12100.2022 2022 Personal Property Taxes		Source Code Total: 2,8	
12/01 Tax Distribution	0	18.36	С
12/01 Tax Distribution	0	2.59	С
12/02 Tax Distribution	0	.57	С
12/05 Tax Distribution	0	33.99	С
12/05 Tax Distribution	0	98.34	С
12/06 Tax Distribution	0	35.39	С
12/06 Tax Distribution	0	117.83	С
12/06 Tax Distribution	0	.68	С
12/07 Tax Distribution	0	44.70	С
12/07 Tax Distribution	0	14.01	С
12/07 Tax Distribution	0	1.09	С
12/07 Tax Distribution	0	6.83	С
12/08 Tax Distribution	0	6.58	С
12/08 Tax Distribution	0	45.79	С
12/08 Tax Distribution	0	94.22	С
12/09 Tax Distribution	0	(8.08)	С
12/09 Tax Distribution	0	2.51	С
12/12 Tax Distribution	0	16.26	С
12/13 Tax Distribution	0	14.08	С
12/13 Tax Distribution	0	13.78	С
12/13 Tax Distribution	0	108.15	С
12/14 Tax Distribution	0	420.12	С
12/14 Tax Distribution	0	35.75	С
12/15 Tax Distribution	0	1.09	C
12/16 Tax Distribution	0	53.19	C
12/16 Tax Distribution	0	15.24	C
12/19 Tax Distribution	0	64.30	C
12/19 Tax Distribution	0	17.24	C
12/20 Tax Distribution	0	55.80	C
12/20 Tax Distribution	0	140.04	C
	0	403.25	C
12/21 Tax Distribution	0	184.53	C
12/22 Tax Distribution	0	34.59	C
12/22 Tax Distribution	0	51.49	C
12/23 Tax Distribution 12/27 Tax Distribution	0	11.52	С



Monthly Statement

12/27 Tax Distribution	0	34.53	С
12/28 Tax Distribution	0	137.92	С
12/28 Tax Distribution			С
12/29 Tax Distribution	0	8.97	С
12/29 Tax Distribution	0	7.68	С
12/29 Tax Distribution	0	16.36	С
12/29 Tax Distribution	0	84.15	С
12/30 Tax Distribution	0 48.66		С
12/30 Tax Distribution	0	64.28	С
12/30 Tax Distribution	0	27.18	С
38109.0 Interest on Investments St Treas		Source Code Total: 1,8	83.21
12/30 Investment Interest	0	1,883.21	С
38113.0 Interest on Investments-Wells Fargo		Source Code Total: 3	30.06
12/30 Investment Interest	0	330.06	С
90002.0 Interest Pd on Tax Roll Corrections		Source Code Total:	(.05
12/06 82874 103-01-791S7 2022 Adjustment/Corr Refund	82874	(.05)	
92190.0 Bond Interest Payment		Source Code Total: (61,67	74.00
12/23 BDS Int Payment due 1/1/2023	0	(37,867.50)	D
12/23 BDS Int Payment due 1/1/2023 Inv 2123946	0	(23,806.50)	D
6060240000 Centra	I Yavapai Fire Dist	BDS Ending Balance: 900,5	70.55

Central Yavapai Fire Bond Debt Service

ankRecoikoltlnStikumrrnyg

hiy Sdc ank Ru SnScr ck Sck \$1k F2: 4/B: /4, 44

BANK CONTROL ID: CYFDA - CASH/BOND BUILDING FUND		DESC: CASH/BOND BUILDING FUND	ACCOUNT NO: 1100
acFlkklkF antnkoc2	: 4/, : /44		931. 7B50644
Dcpi slSs nk\$ Cyc\$lSs2			9:: 073. 86B3
CdcoRs nk\$ CdnyFcs2			(9. : 7. 516, 0)
A\$jms\$ ck\$2			9, 6,
Ending Balance Per Reconciliation:			\$900,570.55
Ek\$lkFantnkoc PcyankRu\$n&r ck\$2	: 4/B: /44		98, , 705, 600
* OmSsSnk\$lkF Dcpi slSs nk\$ Cyc\$lSs2	: 4/B: /44		9, 6,
* OmSsSnk\$lkF CdcoRs nk\$ CdnyFcs2	: 4/B: /44		9, 6,
Ending Book Balance:	12/31/22		\$900.570.55

^{*} Outstanding amounts are all outstanding credits and charges dated prior or equal to the Reconciliation date.

1/11/23 4:18:33 PM

Central Yavapai Fire Bond Debt Service

Page: 1

BR Checks and Charges Cleared

For the Bank Statement ending: 12/31/22

CYFDA	Cash/Bond Buildin	ng Fund Cash	/Bond Building Fund		1100
Date	Document	Description	Module	Company	Amount
12/31/22	Cash With Yav Cty	Tax Roll Corrections - Decembe	GL	CYFBDS	\$0.05
12/31/22	Cash With Yav Cty	Interest Payments - December 2	GL	CYFBDS	\$61,674.00
			TOTAL CHECKS AN	D CHARGES CLEARED:	\$61,674.05

1/11/23 4:18:39 PM

Central Yavapai Fire Bond Debt Service

Page: 1

BR Checks and Charges Outstanding

For the Bank Statement ending:

Dete	Desument	Description	Madula	Commons	A
Date	Document	Description	Module	Company	Amount

TOTAL CHECKS AND CHARGES OUTSTANDING:

Central Yavapai Fire Bond Debt Service

Page: 1

BR Deposits and Credits Cleared

For the Bank Statement ending: 12/31/22

CYFDA	Cash/Bond Buildin	g Fund	Cash/Bond Building Fund		1100
Date	Document	Description	Module	Company	Amount
12/31/22	Cash With Yav Cty	Tax and Interest Revenue - Dec	GL	CYFBDS	\$115,869.38
			TOTAL DEPOSITS	AND CREDITS CLEARED:	\$115,869.38

1/11/23 4:18:51 PM

Central Yavapai Fire Bond Debt Service

Page: 1

BR Deposits and Credits Outstanding

For the Bank Statement ending:

Date	Document	Description	Module	Company	Amount

TOTAL DEPOSITS AND CREDITS OUTSTANDING:

Central Yavapai Fire Bond Debt Service

Bank Reconciliation Register

Document Number	Date	BR Status	Void?	Description	Date Cleared	Amount
MODULE: JOURNAL ENT	RIES FROM GEN	ERAL LEDGER				
BANK CONTROL ID: CYFI	DA - CASH/BOND B	UILDING FUND				
Cash With Yav Cty	12/31/22	Marked	No	Tax and Interest Revenue - Dec	01/11/23	\$115,869.38
Cash With Yav Cty	12/31/22	Marked	No	Tax Roll Corrections - Decembe	01/11/23	\$0.05
Cash With Yav Cty	12/31/22	Marked	No	Interest Payments - December 2	01/11/23	\$61,674.00
					SUB TOTAL FOR BANK:	\$177,543.43
					TOTAL FOR MODULE:	\$177,543.43

1/11/23 4:18:21 PM

Central Yavapai Fire Bond Debt Service

Page: 1

BR Adjustments Report

For the Bank Statement ending:

Date Document Description GL Account Offset Amt Adj. Amt

DOCUMENT:

ADJUSTMENT DOCUMENT "TOTAL:

TOTAL FOR ALL ADJUSTMENTS:

1/11/23 4:19:03 PM

Central Yavapai Fire Bond Debt Service

Income Statement

(Original Budget to Actual Comparison)
For the period of 12/1/2022 Through 12/31/2022

		Current Period			Year To Date				
	Account	Actual	Budget	Variance	%	Actual	Budget	Variance	%
Revenues									
Tax Revenue-Other	435000	\$0.00	\$0.00	\$0.00	0.0%	\$52.34	\$0.00	\$52.34	0.0%
Net Revenues	-	\$0.00	\$0.00	\$0.00	0.0 %	\$52.34	\$0.00	\$52.34	0.0 %
General & Administrative Expenses									
Bond Debt Service Interest Expense	610000	\$61,674.05	\$0.00	\$(61,674.05)	0.0%	\$61,675.46	\$0.00	\$(61,675.46)	0.0%
Professional Services	640500	0.00	0.00	0.00	0.0	700.00	0.00	(700.00)	0.0
Total General & Administrative Expenses		\$61,674.05	\$0.00	\$(61,674.05)	0.0 %	\$62,375.46	\$0.00	\$(62,375.46)	0.0 %
Total Expenses	_	\$61,674.05	_	\$(61,674.05)	_	\$62,375.46	_	\$(62,375.46)	
Income (Loss) from Operatio	ns	\$(61,674.05)	\$0.00	\$(61,674.05)	0.0%	\$(62,323.12)	\$0.00	\$(62,323.12)	0.0%
Other Income (Expense)									
Bond Debt Service Tax Revenue	420000	\$113,656.11	\$0.00	\$113,656.11	0.0%	\$863,131.47	\$0.00	\$863,131.47	0.0%
Bond Debt Service Interest Revenue	430000	2,213.27	0.00	2,213.27	0.0	3,234.95	0.00	3,234.95	0.0
Total Other Income (Expense)	-	\$115,869.38	\$0.00	\$115,869.38	0.0 %	\$866,366.42	\$0.00	\$866,366.42	0.0 %
Net Income (Loss)		\$54,195.33	\$0.00	\$54,195.33	0.0%	\$804,043.30	\$0.00	\$804,043.30	0.0%

Central Yavapai Fire Bond Debt Service

Balance Sheet As of 12/31/2022

Assets

Current Assets		
Cash / Bond Debt Service	\$900,570.55	
Property Tax Receivable	25,732.74	
Deferred Revenue - Prop Tax	(17,510.05)	
Total Current Assets	\$908,793.24	ļ
Total Assets	\$908,793.24	<u> </u>
Net Assets		
Retained Earnings	\$104,749.94	
Current Year Net Assets	804,043.30	
Total Net Assets	908,793.24	+
Total Liabilities and Net Assets	\$908,793.24	Ē

1/11/23 4:19:18 PM

Central Yavapai Fire Bond Debt Service

GL Account Ledger - Detail By Period 12/1/2022 through 12/31/2022

Batch	Journal	Entry #	Date	Job	Document	Description	Debits	Credits	Balance
1100.00			CASH / B	OND DEBT SERV	ICE				\$846,375.22
287	R	958	12/31/22		Cash With Yav Cty	Tax and Interest Revenue - Dec 2022	115,869.38	-	962,244.60
288	Α	963	12/31/22		Cash With Yav Cty	Tax Roll Corrections - December 2022	-	0.05	962,244.55
289	R	966	12/31/22		Cash With Yav Cty	Interest Payments - December 2022	-	61,674.00	900,570.55
						CASH / BOND DEBT SERVICE TOTALS:	\$115,869.38	\$61,674.05	\$900,570.55
						TOTAL OF LEDGER:	\$115,869.38	\$61,674.05	\$900,570.55

Page: 1

1/11/23 4:19:24 PM

Central Yavapai Fire Bond Debt Service

GL Trial Balance Worksheet

For The Period of 12/1/2022 through 12/31/2022

Balances

Account	Description	Beginning	Debits	Credits	Ending	Adjustments
1100.00	Cash / Bond Debt Service	\$846,375.22	\$115,869.38	\$61,674.05	\$900,570.55	
	TOTALS:	\$846,375.22	\$115,869.38	\$61,674.05	\$900,570.55	

Page: 1

^{*} Inactive accounts are marked and appear in grey.

CENTRAL YAVAPAI FIRE DISTRICT BOND DEBT SERVICE BANK RECONCILIATION JANUARY, 2023

Reconciliation:	
Beginning Balance:	\$ 900,570.55
Tax Revenue:	\$ 49,410.67
Interest Revenue:	\$ -
Other: Tax Roll Corrections	\$ (5.92)
Other: Interest Payments	\$ -
Ending Balance:	\$ 949,975.30

Bank Statement Balance	e:	
Balance Per Bank:	\$	949,975.30
Outstanding Charges:	\$	-
Outstanding Deposits:	\$	-

949,975.30

Ending Balance:

Difference Between Balances: \$ -

Deposits Per Bank Stateme	ent:	
Real Estate Taxes:	\$	48,145.77
Personal Property Taxes:	\$	1,264.90
Interest Income:	\$	-
Ending Balance:	\$	49,410.67

Reconciliation Approved By:

Scott Freitag

Scott Freitag, Fire Chief

Digitally signed by Scott Freitag
Date: 2023.02.17 11:32:02 -07'00'

Reconciliation Reviewed By:

Dave Tharp

David Tharp, Assistant Chief of Administration

Digitally signed by Dave Tharp Date: 2023.02.15 20:49:03 -07'00'

Reconciliation Prepared By:

Katie Reeves

Kaite Reeves, Finance Specialist III

Digitally signed by Katie Reeves Date: 2023.02.15 12:27:33 -07'00'

CENTRAL YAVAPAI FIRE DISTRICT BOND DEBT FUND - JANUARY, 2023

TOTAL:	\$ 49,410.67	
Other:	\$ 	
Interest Received:	\$ ·-	
UPP Taxes:	\$ 1,264.90	
Real Estate Taxes:	\$ 48,145.77	



Monthly Statement

Date Range: 1/1/2023 to 1/31/2023

Central Yavapai Fire Dist BDS Fund: 6060240000

8603 E EASTRIDGE RD STE A PRESCOTT VALLEY, AZ 86314



Monthly Statement

		YTD	Period	Account
		DS	Central Yavapai Fire Dist B	6060240000
		96,527.25	900,570.55	Begin Balance:
		915,829.43	49,410.67	Income:
		.00	.00	LOC Advance:
	LOC:	(62,381.38)	(5.92)	Expense:
	Warrants Outstanding:	.00	.00	LOC Payments:
949,975.	End:	949,975.30	949,975.30	Cash Balance:



Monthly Statement

	THE RESIDENCE OF THE PERSON NAMED IN COLUMN 2 IS NOT THE OWNER.	ment Summary	ATDAmount	YTDAmount
Source C	ode Description			The state of the s
060240000 Cen	ral Yavapai Fire Dist BDS	Beginning Balance:	900,570.55	96,527.25
11100.2010	2010 Real Estate Taxes		.00	.31
11100.2011	2011 Real Estate Taxes		.00	.37
11100.2012	2012 Real Estate Taxes		.00	.98
11100.2013	2013 Real Estate Taxes		.00	1.07
11100.2014	2014 Real Estate Taxes		.00	.93
11100.2015	2015 Real Estate Taxes		.00	.78
11100.2016	2016 Real Estate Taxes		.00	.55
11100.2017	2017 Real Estate Taxes		.00	.53
11100.2018	2018 Real Estate Taxes		.00	.21
11100.2019	2019 Real Estate Taxes		(6.49)	(7.34)
11100.2020	2020 Real Estate Taxes		(6.39)	.18
11100.2021	2021 Real Estate Taxes		823.73	10,206.10
11100.2022	2022 Real Estate Taxes		47,334.92	885,254.97
12100.2008	2008 Personal Property Taxes		.00	.48
12100.2009	2009 Personal Property Taxes		.00	
12100.2010	2010 Personal Property Taxes		.00	
12100.2011	2011 Personal Property Taxes		.00	
12100.2012	2012 Personal Property Taxes		.21	
12100.2013	2013 Personal Property Taxes		.00	
12100.2014	2014 Personal Property Taxes		.00	
12100.2015	2015 Personal Property Taxes		.00	
12100.2016	2016 Personal Property Taxes		3.97	
12100.2017	2017 Personal Property Taxes		.00	
12100.2018	2018 Personal Property Taxes		.00	
12100.2019	2019 Personal Property Taxes		8.44	41.27
12100.2020	2020 Personal Property Taxes		(1.25)	95.50
12100.2021	2021 Personal Property Taxes		24.25	650.22
12100.2022	2022 Personal Property Taxes		1,229.28	16,199.51
31115.0	BOS Sale-Taxes		.00	
38109.0	Interest on Investments St Treas		.00	2,879.60
38113.0	Interest on Investments-Wells Fargo		.00	355.35
90002.0	Interest Pd on Tax Roll Corrections		(5.92)	
92185.0	Paying Agent Fees		.00.	(700.00)
92190.0	Bond Interest Payment		.00	(61,674.00)
	1 (200 miles 100 miles 10	Ending Balance:	949,975.30	949,975.30
	Monthly Sta	tement Detail		



Monthly Statement

	Beginning Balance: 900,5 Source Code Total:	100.2019 2019 Real Estate Taxes
	(6.49)	01/17 Tax Distribution 0
(6.39)	Source Code Total:	100.2020 2020 Real Estate Taxes
С	(6.39)	01/17 Tax Distribution 0
323.73	Source Code Total: 8	100.2021 2021 Real Estate Taxes
С	23.05	01/03 Tax Distribution 0
С	3.69	01/03 Tax Distribution 0
С	.11	01/03 Tax Distribution 0
С	.52	01/04 Tax Distribution 0
С	83.64	01/04 Tax Distribution 0
С	.12	01/04 Tax Distribution 0
С	56.04	01/05 Tax Distribution 0
С	38.98	01/05 Tax Distribution 0
С	33.46	01/05 Tax Distribution 0
С	23.71	01/06 Tax Distribution 0
С	13.02	01/09 Tax Distribution 0
С	62.75	01/09 Tax Distribution 0
С	25.63	01/09 Tax Distribution 0
	20.90	01/10 Tax Distribution 0
5151	23.39	01/10 Tax Distribution 0
С	24.86	01/11 Tax Distribution 0
72.50	105.23	01/12 Tax Distribution 0
	7.99	01/13 Tax Distribution 0
	3.68	01/17 Tax Distribution 0
С	16.80	01/17 Tax Distribution 0
С	(6.35)	01/17 Tax Distribution 0
	24.36	01/17 Tax Distribution 0
-	11.66	01/18 Tax Distribution 0
1	(5.32)	01/19 Tax Distribution 0
	18.05	01/20 Tax Distribution 0
	4.48	01/23 Tax Distribution 0
_	55.54	01/23 Tax Distribution 0
100	17.74	01/25 Tax Distribution 0
_	9.12	01/25 Tax Distribution 0
-	11.40	01/26 Tax Distribution 0
_	4.59	01/27 Tax Distribution 0
	19.95	01/30 Tax Distribution 0
	23.51	01/30 Tax Distribution 0
	50.95	01/30 Tax Distribution 0
-	15.52	01/31 Tax Distribution 0
C	.96	01/31 Tax Distribution 0



Monthly Statement

11100.2022 2022 Real Estate Taxes		Source Code Total: 47,33	
01/03 Tax Distribution	0	3,677.76	С
01/03 Tax Distribution	0	26.71	С
01/03 Tax Distribution	0	4,537.76	С
01/03 Tax Distribution	0	1,072.08	С
01/03 Tax Distribution	0	527.37	С
01/03 Tax Distribution	0	801.97	С
01/04 Tax Distribution	0	1,519.31	С
01/04 Tax Distribution	0	(35.52)	С
01/04 Tax Distribution	0	818.72	С
01/04 Tax Distribution	0	3,049.55	С
01/04 Tax Distribution	0	1,334.59	С
01/04 Tax Distribution	0	698.44	С
01/04 Tax Distribution	0	737.38	С
01/05 Tax Distribution	0	1,159.84	С
01/05 Tax Distribution	0	1,031.55	С
01/05 Tax Distribution	0	3,967.96	С
01/05 Tax Distribution	0	1,229.25	С
01/06 Tax Distribution	0	4,074.78	С
01/06 Tax Distribution	0	1,019.51	С
01/09 Tax Distribution	0	843.79	С
01/09 Tax Distribution	0	1,140.08	С
01/09 Tax Distribution	0	2,836.92	С
01/09 Tax Distribution	0	1,098.43	С
01/10 Tax Distribution	0	478.37	С
01/10 Tax Distribution	0	239.84	С
01/10 Tax Distribution	0	185.45	С
01/10 Tax Distribution	0	483.88	С
01/10 Tax Distribution	0	323.93	С
01/11 Tax Distribution	0	33.70	С
01/11 Tax Distribution	0	319.13	С
01/11 Tax Distribution	0	659.41	С
01/12 Tax Distribution	0	410.42	С
01/12 Tax Distribution	0	544.37	С
01/12 Tax Distribution	0	149.91	С
01/12 Tax Distribution	0	51.97	С
01/13 Tax Distribution	0	419.67	С
01/13 Tax Distribution	0	27.87	С
01/17 Tax Distribution	0	975.72	С
01/17 Tax Distribution	0	287.62	С
01/17 Tax Distribution	0	(8.41)	С
	0	32.55	С
01/17 Tax Distribution 01/18 Tax Distribution	0	54.95	С



Monthly Statement

01/18 Tax Distribution	0	(46.37)	С
01/18 Tax Distribution	0	275.86	С
01/18 Tax Distribution	0	14.90	С
01/19 Tax Distribution	0	151.46	С
01/19 Tax Distribution	0	(9.71)	С
01/19 Tax Distribution	0	736.41	С
01/19 Tax Distribution	0	30.83	С
01/20 Tax Distribution	0	454.33	С
01/20 Tax Distribution	0	8.30	С
01/23 Tax Distribution	0	214.51	С
01/23 Tax Distribution	0	466.28	С
01/23 Tax Distribution	0	4.62	С
01/24 Tax Distribution	0	216.58	С
01/24 Tax Distribution	0	8.34	С
01/24 Tax Distribution	0	43.52	С
01/25 Tax Distribution	0	36.99	С
01/25 Tax Distribution	0	385.90	С
01/25 Tax Distribution	0	(3.36)	С
01/25 Tax Distribution	0	48.78	С
01/26 Tax Distribution	0	109.76	С
01/26 Tax Distribution	0	149.04	С
01/26 Tax Distribution	0	20.55	С
01/27 Tax Distribution	0	382.47	С
01/27 Tax Distribution	0	20.64	С
01/30 Tax Distribution	0	72.96	С
01/30 Tax Distribution	0	250.48	С
01/30 Tax Distribution	0	2.17	С
01/31 Tax Distribution	0	63.22	С
01/31 Tax Distribution	0	38.10	C
01/31 Tax Distribution	0	134,59	С
01/31 Tax Distribution	0	47.67	С
01/31 Tax Distribution	0	166.52	С
2100.2012 2012 Personal Property Taxes		Source Code Tota	al: .21
01/09 Tax Distribution	0	.21	С
2100.2016 2016 Personal Property Taxes		Source Code Total	1: 3.97
01/13 Tax Distribution	0	3.97	С
2100.2019 2019 Personal Property Taxes		Source Code Total	1: 8.44
01/05 Tax Distribution	0	3.91	С
01/09 Tax Distribution	0	4.53	С
2100,2020 2020 Personal Property Taxes		Source Code Total:	(1.25)
01/05 Tax Distribution	0	3.85	С
01/05 Tax Distribution	0	(5.10)	С



Monthly Statement

2100.2021 2021 Personal Property Taxes		Source Code Total:	
01/03 Tax Distribution	0	.51	С
01/05 Tax Distribution	0	3.78	С
01/06 Tax Distribution	0	4.94	С
01/17 Tax Distribution	0	11.89	С
01/17 Tax Distribution	0	(4.36)	С
01/24 Tax Distribution	0	7.49	С
2100,2022 2022 Personal Property Taxes		Source Code Total: 1,2	29.28
01/03 Tax Distribution	0	21.63	С
01/03 Tax Distribution	0	286.55	С
01/03 Tax Distribution	0	5.19	С
01/03 Tax Distribution	0	77.80	С
01/03 Tax Distribution	0	10.76	С
01/04 Tax Distribution	0	25.92	С
01/04 Tax Distribution	0	62.96	С
01/04 Tax Distribution	0	78.89	С
01/04 Tax Distribution	0	.95	С
01/04 Tax Distribution	0	9.88	С
01/05 Tax Distribution	0	17.14	С
01/05 Tax Distribution	0	53.20	С
01/05 Tax Distribution	0	52.59	С
01/06 Tax Distribution	0	52.28	С
01/06 Tax Distribution	0	7.51	С
01/09 Tax Distribution	0	12.98	С
01/09 Tax Distribution	0	4.11	С
01/09 Tax Distribution	0	80.43	С
01/09 Tax Distribution	0	76.88	С
01/10 Tax Distribution	0	4.50	С
01/10 Tax Distribution	0	2.56	С
01/10 Tax Distribution	0	15.02	С
01/10 Tax Distribution	0	1.55	С
01/10 Tax Distribution	0	12.45	С
01/11 Tax Distribution	0	.01	С
01/11 Tax Distribution	0	.31	С
01/11 Tax Distribution	0	1.36	С
01/12 Tax Distribution	0	7.70	С
01/12 Tax Distribution	0	1.65	С
01/17 Tax Distribution	0	22.97	С
01/17 Tax Distribution	0	10.62	С
01/17 Tax Distribution	0	.36	С
15 (15 € 15 15 15 15 15 15 15 15 15 15 15 15 15	0	16.30	С
01/19 Tax Distribution	0	36.97	С
01/20 Tax Distribution 01/23 Tax Distribution	0	9.38	С



Monthly Statement

Date Range: 1/1/2023 to 1/31/2023

01/23	Tax Distribution	0	42.65	С
	Tax Distribution	0	1.67	С
	Tax Distribution	0	2.22	С
	Tax Distribution	0	.18	С
	Tax Distribution	0	4.63	С
1.50 (0.00 \$0.00 (0.00 0.00)	Tax Distribution	0	.61	С
	Tax Distribution	0	2.35	С
	Tax Distribution	0	3.03	С
	Tax Distribution	0	.90	С
	Tax Distribution	0	89.68	С
	nterest Pd on Tax Roll Corrections		Source Code Total:	(5.92
	83275 100-18-235F5 2022 Adjustment/Corr Refund	83275	(.14)	D
	83280 180-01-57014 2020 Adjustment/Corr Refund	83280	(.22)	D
CONTRACTOR DOCUMENT	83280 180-01-57014 2020 Adjustment/Corr Refund	83280	(.23)	D
	83280 180-01-57014 2021 Adjustment/Corr Refund	83280	(.49)	D
	83285 114-09-03100 2019 Adjustment/Corr Refund	83285	(2.12)	D
and the contract of	83285 114-09-03100 2020 Adjustment/Corr Refund	83285	(1.46)	D
	83285 114-09-03100 2021 Adjustment/Corr Refund	83285	(.81)	D
	83285 114-09-03100 2022 Adjustment/Corr Refund	83285	(.24)	D
1,50	83356 306-35-055C1 2022 Adjustment/Corr Refund	83356	(.12)	D
15,000	83362 103-56-01407 2022 Adjustment/Corr Refund	83362	(.09)	D
01/23	6060240000 Centra	Vavanai Fire D	ist BDS Ending Balance: 949,9	75.3

6060240000 Central Yavapai Fire Dist BDS Ending Balance: 949,9

Central Yavapai Fire Bond Debt Service

Bank Reconciliation Summary

For PherBank PStatement Pending: Pl4 14232 P

BANK CONTROL ID: CYFDA - CASH/BOND BUILDING FUND		DESC: CASH/BOND BUILDING FUND	ACCOUNT NO: 1100
BeginningrBalance:	3143142		\$, 3395. 3755P
6 eDopitpPandPs reditp:			\$C, 9C1378. P
s heckplandls hargep:			(\$57, 2)
Adjuptmentp:			\$3733P
Ending Balance Per Reconciliation:			\$949,975.30
Ending®alanceMer®ank®tatement:	314 142		\$, C, 9 . 57 3P
*POutptandingP6 eDopitpPandP3 reditp:	314 142		\$3733P
*POutptandingR heckplandR hargep:	314 142		\$3733P
Ending Book Balance:	01/31/23		\$949,975.30

^{*} Outstanding amounts are all outstanding credits and charges dated prior or equal to the Reconciliation date.

Central Yavapai Fire Bond Debt Service

BR Checks and Charges Cleared

For the Bank Statement ending: 1/31/23

CYFDA	Cash/Bond Buildin	g Fund	Cash/Bond Building Fund	1100	
Date	Document	Description	Module	Company	Amount
01/31/23	Cash With Yav Cty	Tax Roll Corrections - January	GL	CYFBDS	\$5.92
			TOTAL CHECKS AND	CHARGES CLEARED:	\$5.92

2/15/23 12:08:50 PM

Central Yavapai Fire Bond Debt Service

Page: 1

BR Checks and Charges Outstanding

For the Bank Statement ending:

Date	Document	Description	Module	Company	Amount

TOTAL CHECKS AND CHARGES OUTSTANDING:

Central Yavapai Fire Bond Debt Service

BR Deposits and Credits Cleared

For the Bank Statement ending: 1/31/23

CYFDA	DA Cash/Bond Building Fund		Cash/Bond Building Fund	1100	
Date	Document	Description	Module	Company	Amount
01/31/23	Cash With Yav Cty	Tax and Interest Revenue - Jan	GL	CYFBDS	\$49,410.67
			TOTAL DEPOSITS AN	ID CREDITS CLEARED:	\$49,410.67

2/15/23 12:08:52 PM

Central Yavapai Fire Bond Debt Service

BR Deposits and Credits Outstanding

For the Bank Statement ending:

Date	Document	Description	Module	Company	Amount

TOTAL DEPOSITS AND CREDITS OUTSTANDING:

Page: 1

Central Yavapai Fire Bond Debt Service

Bank Reconciliation Register

Document Number	Date	BR Status	Void?	Description	Date Cleared	Amount
MODULE: JOURNAL ENTE	RIES FROM GEN	ERAL LEDGER	l			
BANK CONTROL ID: CYFD	A - CASH/BOND B	UILDING FUND				
Cash With Yav Cty	01/31/23	Marked	No	Tax Roll Corrections - January	02/15/23	\$5.92
Cash With Yav Cty	01/31/23	Marked	No	Tax and Interest Revenue - Jan	02/15/23	\$49,410.67
					SUB TOTAL FOR BANK:	\$49,416.59
					TOTAL FOR MODULE:	\$49,416.59

2/15/23 12:08:47 PM

Central Yavapai Fire Bond Debt Service

Page: 1

BR Adjustments Report

For the Bank Statement ending:

 Date
 Document
 Description
 GL Account
 Offset Amt
 Adj. Amt

DOCUMENT:

ADJUSTMENT DOCUMENT "TOTAL:

TOTAL FOR ALL ADJUSTMENTS:

2/15/23 12:08:55 PM

Central Yavapai Fire Bond Debt Service

Income Statement

(Original Budget to Actual Comparison)
For the period of 1/1/2023 Through 1/31/2023

			Current Period				Year To Dat	9	
	Account	Actual	Budget	Variance	%	Actual	Budget	Variance	%
<u>Revenues</u>									
Tax Revenue-Other	435000	\$0.00	\$0.00	\$0.00	0.0%	\$52.34	\$0.00	\$52.34	0.0%
Net Revenues	_	\$0.00	\$0.00	\$0.00	0.0 %	\$52.34	\$0.00	\$52.34	0.0 %
General & Administrative Expenses									
Bond Debt Service Interest Expense	610000	\$5.92	\$0.00	\$(5.92)	0.0%	\$61,681.38	\$0.00	\$(61,681.38)	0.0%
Professional Services	640500	0.00	0.00	0.00	0.0	700.00	0.00	(700.00)	0.0
Total General & Administrative Exp	penses	\$5.92	\$0.00	\$(5.92)	0.0 %	\$62,381.38	\$0.00	\$(62,381.38)	0.0 %
Total Expenses	_	\$5.92		\$(5.92)		\$62,381.38	_	\$(62,381.38)	
Income (Loss) from Operation	ns	\$(5.92)	\$0.00	\$(5.92)	0.0%	\$(62,329.04)	\$0.00	\$(62,329.04)	0.0%
Other Income (Expense)									
Bond Debt Service Tax Revenue	420000	\$49,410.67	\$0.00	\$49,410.67	0.0%	\$912,542.14	\$0.00	\$912,542.14	0.0%
Bond Debt Service Interest Revenue	430000	0.00	0.00	0.00	0.0	3,234.95	0.00	3,234.95	0.0
Total Other Income (Expense)	_	\$49,410.67	\$0.00	\$49,410.67	0.0 %	\$915,777.09	\$0.00	\$915,777.09	0.0 %
Net Income (Loss)	_	\$49,404.75	\$0.00	\$49,404.75	0.0%	\$853,448.05	\$0.00	\$853,448.05	0.0%

321423/ 13:09:4P MC

Central Yavapai Fire Bond Debt Service

Balance Sheet As of 12 12303/

Assets

Current Accets		
Current Assets		
dash 2BonDbert Sevi \$ce	, 575.5P4p/ 0	
MoyevtTxaRu ece\$ ar le	34.P/ 3pP7	
b efeweDu ei en- e (Moy xaR)1P.410p048	
xotal d - went Assets	, 549.	15Pp55
Total Assets	, 549.	15Pp55
Net Assets		
u eta\$neDEavn\$ngs	, 107.P75p57	
d - went Yeav Net Assets	94/ .779p04	
Total Net Assets	549.	15Pp55
Total Liabilities and Net Assets	, 549.	15Pp55

2/15/23 12:08:59 PM

Central Yavapai Fire Bond Debt Service

GL Account Ledger - Detail By Period 1/1/2023 through 1/31/2023

Batch	Journal	Entry #	Date	Job	Document	Description	Debits	Credits	Balance
1100.00			CASH / B	OND DEBT SER	VICE				\$900,570.55
290	Α	968	01/31/23		Cash With Yav Cty	Tax Roll Corrections - January 2023	-	5.92	900,564.63
291	R	969	01/31/23		Cash With Yav Cty	Tax and Interest Revenue - Jan 2023	49,410.67	-	949,975.30
						CASH / BOND DEBT SERVICE TOTALS:	\$49,410.67	\$5.92	\$949,975.30
						TOTAL OF LEDGER:	\$49,410.67	\$5.92	\$949,975.30

Page: 1

2/15/23 4:17:01 PM

Central Yavapai Fire Bond Debt Service

GL Trial Balance Worksheet For The Period of 1/1/2023 through 1/31/2023

Balances

Account	Description	Beginning	Debits	Credits	Ending	Adjustments
1100.00	Cash / Bond Debt Service	\$900,570.55	\$49,410.67	\$5.92	\$949,975.30	
	TOTALS:	\$900,570.55	\$49,410.67	\$5.92	\$949,975.30	

Page: 1

 $[\]ensuremath{^\star}$ Inactive accounts are marked and appear in grey.

CENTRAL YAVAPAI FIRE DISTRICT BOND DEBT SERVICE BANK RECONCILIATION FEBRUARY, 2023

Reconciliation:	
Beginning Balance:	\$ 949,975.30
Tax Revenue:	\$ 17,933.58
Interest Revenue:	\$ -
Other: Tax Roll Corrections	\$ (14.65)
Other: Interest Payments	\$ -
Ending Balance:	\$ 967,894.23

Balance Per Bank:	φ	
Dalatice Fel Dalik.	\$	967,894.23
Outstanding Charges:	\$	-
Outstanding Deposits:	\$	-

Ending Balance: \$ 967,894.23

Difference Between Balances:	\$

Deposits Per Bank Stateme	ent:	
Real Estate Taxes:	\$	17,445.23
Personal Property Taxes:	\$	488.35
Interest Income:	\$	-
Ending Balance:	\$	17,933.58

Reconciliation Approved By:

Scott Freitag

Scott Freitag, Fire Chief

Digitally signed by Scott Freitag Date: 2023.03.20 17:26:56 -07'00'

Reconciliation Reviewed By:

Dave Tharp

David Tharp, Assistant Chief of Administration

Digitally signed by Dave Tharp Date: 2023.03.20 14:29:45 -07'00'

Reconciliation Prepared By:

Katie Reeves

Katie Reeves, Finance Specialist III

Digitally signed by Katie Reeves Date: 2023.03.13 15:27:03 -07'00'

CENTRAL YAVAPAI FIRE DISTRICT BOND DEBT FUND - FEBRUARY 2023

TOTAL:	\$ 17,933.58	
Other:	\$ -	
Interest Received:	\$ 	
UPP Taxes:	\$ 488.35	
Real Estate Taxes:	\$ 17,445.23	



Monthly Statement

Date Range: 2/1/2023 to 2/28/2023

Central Yavapai Fire Dist BDS Fund: 6060240000

8603 E EASTRIDGE RD STE A PRESCOTT VALLEY, AZ 86314



Monthly Statement

Account	Period	YTD	生沙泽 医现代的 网络科兰	
6060240000	Central Yavapai Fire Dist B	DS		
Begin Balance:	949,975.30	96,527.25		
Income:	17,933.58	933,763.01		
LOC Advance:	.00	.00		
Expense:	(14.65)	(62,396.03)	LOC:	.00
LOC Payments:	.00	.00	Warrants Outstanding:	.00
Cash Balance:		967,894.23	End:	967,894.23



Monthly Statement

	Monthly Stateme	me building	MEDA	VIDAmount
Source Co	de Description			YTDAmount
060240000 Centr	al Yavapai Fire Dist BDS Be	ginning Balance:	949,975.30	96,527.25
11100.2010	2010 Real Estate Taxes		.00	.31
11100.2011	2011 Real Estate Taxes		.00	.37
11100.2012	2012 Real Estate Taxes		.00	.98
11100.2013	2013 Real Estate Taxes		.00	1.07
11100.2014	2014 Real Estate Taxes		.00	.93
11100.2015	2015 Real Estate Taxes		.00	.78
11100.2016	2016 Real Estate Taxes		.00	.55
11100.2017	2017 Real Estate Taxes		.00	.53
11100.2018	2018 Real Estate Taxes		.00	
11100.2019	2019 Real Estate Taxes		(19.89)	
11100.2020	2020 Real Estate Taxes		(19.58)	(19.40)
11100.2021	2021 Real Estate Taxes		4,965.55	15,171.65
11100.2022	2022 Real Estate Taxes		12,519.15	897,774.12
12100.2008	2008 Personal Property Taxes		.00	.48
12100.2009	2009 Personal Property Taxes		.00	
12100.2010	2010 Personal Property Taxes		.00	
12100.2011	2011 Personal Property Taxes		.00	
12100.2012	2012 Personal Property Taxes		.21	
12100.2013	2013 Personal Property Taxes		.00	
12100.2014	2014 Personal Property Taxes		.00	
12100.2015	2015 Personal Property Taxes		.00	
12100.2016	2016 Personal Property Taxes		.00	24.13
12100.2017	2017 Personal Property Taxes		.00	7.78
12100.2018	2018 Personal Property Taxes		.00	27.6
12100.2019	2019 Personal Property Taxes		.00	41.2
12100.2020	2020 Personal Property Taxes		4.06	99.5
12100.2021	2021 Personal Property Taxes		13.24	663.4
12100.2022	2022 Personal Property Taxes		470.84	16,670.3
31115.0	BOS Sale-Taxes		.00	52.3
38109.0	Interest on Investments St Treas		.00	2,879.6
38113.0	Interest on Investments-Wells Fargo		.00	355.3
90002.0	Interest Pd on Tax Roll Corrections		(14.65)	(22.03
92185.0	Paying Agent Fees		.00	(700.00
92190.0	Bond Interest Payment		.00	(61,674.00
		Ending Balance:	967,894.23	967,894.2



Monthly Statement

060240000 Central Yavapai Fire Dist BDS 11100.2019 2019 Real Estate Taxes		Beginning Balance: 949,97	
		Source Code Total: (19.	
02/08 Tax Distribution	0	(26.76)	С
02/24 Tax Distribution	0	6.87	С
11100.2020 2020 Real Estate Taxes		Source Code Total: (1	9.58)
02/08 Tax Distribution	0	(26.34)	С
02/24 Tax Distribution	0	6.76	С
11100.2021 2021 Real Estate Taxes	. 2021 Real Estate Taxes		65.55
02/01 Tax Distribution	0	8.70	С
02/01 Tax Distribution	0	48.63	С
02/02 Tax Distribution	0	70.08	С
02/03 Tax Distribution	0	2.62	С
02/03 Tax Distribution	0	4.80	С
02/03 Tax Distribution	0	23.65	С
02/06 Tax Distribution	0	20.25	С
02/07 Tax Distribution	0	.75	С
02/08 Tax Distribution	0	11.90	С
02/08 Tax Distribution	0	(25.90)	С
02/09 Tax Distribution	0	3.23	С
02/10 Tax Distribution	0	59.42	С
02/13 Tax Distribution	0	16.34	С
02/13 Tax Distribution	0	150.68	C
02/13 Tax Distribution	0	7.30	С
02/23 Tax Distribution	0	3,723.56	С
02/24 Tax Distribution	0	832.81	С
02/24 Tax Distribution	0	6.73	С
11100.2022 2022 Real Estate Taxes		Source Code Total: 12,5	19.1
02/01 Tax Distribution	0	203.29	С
02/01 Tax Distribution	0	328.84	С
02/01 Tax Distribution	0	9.18	С
02/02 Tax Distribution	0	40.80	С
02/02 Tax Distribution	0	591.55	С
02/02 Tax Distribution	0	11.54	С
02/03 Tax Distribution	0	(3.34)	С
02/03 Tax Distribution	0	143.54	С
02/03 Tax Distribution	0	229.63	С
02/06 Tax Distribution	0	22.44	С
02/06 Tax Distribution	0	311.80	С
02/06 Tax Distribution	0	14.46	С
02/07 Tax Distribution	0	74.93	С
02/07 Tax Distribution	0	91.86	С
02/07 Tax Distribution	0	91.34	С
02/07 Tax Distribution	0	564.42	С



Monthly Statement

02/00	T- Bistolloution	0	182.04	С
	Tax Distribution	0	81.65	С
	Tax Distribution		(26.68)	С
	Tax Distribution	0	25.95	С
	Tax Distribution	0	29.35	С
	Tax Distribution	0	318.65	С
	Tax Distribution	0	366.89	С
	Tax Distribution	0		
	Tax Distribution	0	166.81	С
	Tax Distribution	0	809.73	С
	Tax Distribution	0	425.93	С
02/13	Tax Distribution	0	7.52	С
02/14	Tax Distribution	0	492.88	С
02/15	Tax Distribution	0	15.01	С
02/15	Tax Distribution	0	625.78	С
02/16	Tax Distribution	0	16.18	С
02/16	Tax Distribution	0	126.06	С
02/16	Tax Distribution	0	300.26	С
02/17	Tax Distribution	0	328.46	С
02/17	Tax Distribution	0	51.02	С
02/21	Tax Distribution	0	472.24	С
02/21	Tax Distribution	0	333.83	С
02/21	Tax Distribution	0	227.93	С
02/21	Tax Distribution	0	79.63	С
02/22	Tax Distribution	0	83.91	С
02/23	Tax Distribution	0	582.61	С
	Tax Distribution	0	78.79	С
	Tax Distribution	0	449.05	С
	Tax Distribution	0	273.50	С
	Tax Distribution	0	415.22	С
	Tax Distribution	0	133.91	С
	Tax Distribution	0	11.65	С
10	Tax Distribution	0	410.05	С
	Tax Distribution	0	1,533.50	С
	Tax Distribution	0	13.00	С
	Tax Distribution	0	63.38	С
12000000 1200	Tax Distribution	0	259.67	С
	Tax Distribution	0	27.51	С
	2 2012 Personal Property Taxes		Source Code Tota	al: .21
	Tax Distribution	0	.21	С
	0 2020 Personal Property Taxes		Source Code Total:	
	Tax Distribution	0	2.71	С
	Tax Distribution	0	1.35	С



Monthly Statement

12100.2021 2021 Personal Property Taxes		Source Code Total:	13.2
02/08 Tax Distribution	0	6.93	С
02/13 Tax Distribution	0	2.02	С
02/17 Tax Distribution	0	3.04	С
02/27 Tax Distribution	0	1.25	С
12100.2022 2022 Personal Property Taxes		Source Code Total: 4	170.8
02/01 Tax Distribution	0	1.06	С
02/02 Tax Distribution	0	2.71	С
02/02 Tax Distribution	0	1.34	С
02/06 Tax Distribution	0	2.70	С
02/06 Tax Distribution	0	33.35	С
02/07 Tax Distribution	0	3.30	С
02/07 Tax Distribution	0	8.78	С
02/08 Tax Distribution	0	.09	С
02/09 Tax Distribution	0	1.94	С
02/10 Tax Distribution	0	11.98	С
02/13 Tax Distribution	0	3.16	С
02/13 Tax Distribution	0	1.98	С
02/16 Tax Distribution	0	15.32	С
02/16 Tax Distribution	0	17.40	С
02/21 Tax Distribution	0	223.05	С
02/21 Tax Distribution	0	9.05	С
02/23 Tax Distribution	0	78.93	С
02/23 Tax Distribution	0	.56	С
02/23 Tax Distribution	0	12.19	C
02/24 Tax Distribution	0	25.99	С
02/27 Tax Distribution	0	5.62	С
02/27 Tax Distribution	0	3.67	С
02/28 Tax Distribution	0	4.85	С
02/28 Tax Distribution	0	1.82	С
90002.0 Interest Pd on Tax Roll Corrections		Source Code Total: (14.6
02/08 83534 103-45-04804 2019 Adjustment/Corr Refund	83534	(7.05)	D
02/08 83534 103-45-04804 2020 Adjustment/Corr Refund	83534	(4.72)	D
02/08 83534 103-45-04804 2021 Adjustment/Corr Refund	83534	(2.51)	D
02/08 83534 103-45-04804 2022 Adjustment/Corr Refund	83534	(.37)	D

Central Yavapai Fire Bond Debt Service

/ 4Ba5nkReBRoodiceB51tSS4um

yeufigk 5/4 Ba5/i4ik SkBi5kBFdBr 28MJhMJd315

BANK CONTROL ID: CYFDA - CASH/BOND BUILDING FUND		DESC: CASH/BOND BUILDING FUND	ACCOUNT NO: 1100
/kroBBoBr5/4o4BRk2	d3M1: M31		\$, 9, ., 0761d5
Dkpescs54BF5CukFcs2			\$: 0., 1167h5
CgkRas54BF5Cg4urks2			8\$: 96(7)
AFjt siS kBis2			\$d@d5
Ending Balance Per Reconciliation:		_	\$967,894.23
EBFoBr5/4o4BRk5 ku5/4Ba5/i4ikSkBi2	d3 M 3hM31		\$, (0.h, 96315
*50t isi4BFdBr 50kpescis54BF5CukFcis2	d3 N3 hN31		\$d@d5
*50tisi4BFdBr5CgkRas54BF5Cg4urks2	d3 N 3hN31		\$d@d5
Ending Book Balance:	02/28/23	-	\$967,894.23

^{*} Outstanding amounts are all outstanding credits and charges dated prior or equal to the Reconciliation date.

Central Yavapai Fire Bond Debt Service

BR Checks and Charges Cleared

For the Bank Statement ending: 2/28/23

CYFDA	Cash/Bond Building Fund		d Cash/Bond Building Fund		Cash/Bond Building Fund Cash/Bond Building Fund		Cash/Bond Building Fund Cash/Bond Building Fund		1100
Date	Document	Description	Module	Company	Amount				
02/28/23	Cash With Yav Cty	Tax Roll Corrections - Februar	GL	CYFBDS	\$14.65				
			TOTAL CHECKS ANI	CHARGES CLEARED:	\$14.65				

3/13/23 3:11:25 PM

Central Yavapai Fire Bond Debt Service

Page: 1

BR Checks and Charges Outstanding

For the Bank Statement ending:

Date	Document	Description	Module	Company	Amount

TOTAL CHECKS AND CHARGES OUTSTANDING:

Central Yavapai Fire Bond Debt Service

BR Deposits and Credits Cleared

For the Bank Statement ending: 2/28/23

CYFDA	Cash/Bond Buildin	g Fund	Cash/Bond Building Fund	1100	
Date	Document	Description	Module	Company	Amount
02/28/23	Cash With Yav Cty	Tax and Interest Revenue - Feb	GL	CYFBDS	\$17,933.58
		TOTAL DEPOSITS AND CREDITS CLEARED:			

3/13/23 3:11:27 PM

Central Yavapai Fire Bond Debt Service

BR Deposits and Credits Outstanding

For the Bank Statement ending:

Date	Document	Description	Module	Company	Amount

TOTAL DEPOSITS AND CREDITS OUTSTANDING:

Page: 1

Central Yavapai Fire Bond Debt Service

Bank Reconciliation Register

Document Number	Date	BR Status	Void?	Description	Date Cleared	Amount
MODULE: JOURNAL ENTE	RIES FROM GEN	ERAL LEDGER	l			
BANK CONTROL ID: CYFD	A - CASH/BOND B	UILDING FUND				
Cash With Yav Cty	02/28/23	Marked	No	Tax Roll Corrections - Februar	03/13/23	\$14.65
Cash With Yav Cty	02/28/23	Marked	No	Tax and Interest Revenue - Feb	03/13/23	\$17,933.58
					SUB TOTAL FOR BANK:	\$17,948.23
					TOTAL FOR MODULE:	\$17,948.23

3/13/23 3:11:22 PM

Central Yavapai Fire Bond Debt Service

Page: 1

BR Adjustments Report

For the Bank Statement ending:

 Date
 Document
 Description
 GL Account
 Offset Amt
 Adj. Amt

DOCUMENT:

ADJUSTMENT DOCUMENT "TOTAL:

TOTAL FOR ALL ADJUSTMENTS:

3/23/13 3:22:18 PM

Central Yavapai Fire Bond Debt Service

SaCos e 5tl tes eat

On rigial BAudget to c Qul Bmos pl ri) oal For the period of 1/2/1013 Through 1/1(/1013

			Current Period				Year To Dat	e	
	Account	Actual	Budget	Variance	%	Actual	Budget	Variance	%
<u>Revenues</u>									
TI x Reveaue-n ther	D34000	\$0.00	\$0.00	\$0.00	0.0%	\$41.3D	\$0.00	\$41.3D	0.0%
Net Revenues	_	\$0.00	\$0.00	\$0.00	0.0 %	\$52.34	\$0.00	\$52.34	0.0 %
General & Administrative Expenses									
Aoad beEt 5 erviCe Satere) t 9 xpea) e	620000	\$2D.64	\$0.00	\$ Q D.64I	0.0%	\$62,686.03	\$0.00	\$@52,686.031	0.0%
Profe))ioal B5 erviCe)	6D0400	0.00	0.00	0.00	0.0	700.00	0.00	Ø00.00I	0.0
Total General & Administrative Exp	penses	\$14.65	\$0.00	\$(14.65)	0.0 %	\$62,396.03	\$0.00	\$(62,396.03)	0.0 %
Total Expenses	_	\$14.65	_	\$(14.65)		\$62,396.03	_	\$(62,396.03)	
Income (Loss) from Operatio	ns	\$(14.65)	\$0.00	\$(14.65)	0.0%	\$(62,343.69)	\$0.00	\$(62,343.69)	0.0%
Other Income (Expense)									
Aoad b eEt 5 erviCe TI x Reveaue	D10000	\$27,833.4(\$0.00	\$27,833.4(0.0%	\$830,D74.71	\$0.00	\$830,D74.71	0.0%
Aoad beEt 5 erviCe Satere) t Reveaue	D30000	0.00	0.00	0.00	0.0	3,13D.84	0.00	3,13D.84	0.0
Total Other Income (Expense)	_	\$17,933.58	\$0.00	\$17,933.58	0.0 %	\$933,710.67	\$0.00	\$933,710.67	0.0 %
Net Income (Loss)	_	\$17,918.93	\$0.00	\$17,918.93	0.0%	\$871,366.98	\$0.00	\$871,366.98	0.0%

3/13/23 3:11:31 PM

Central Yavapai Fire Bond Debt Service

Balance Sheet As of 2/28/2023

Assets

Current Assets		
Cash / Bond Debt Service	\$967,894.23	
Property Tax Receivable	25,732.74	
Deferred Revenue - Prop Tax	(17,510.05)	
Total Current Assets		\$976,116.92
Total Assets	_	\$976,116.92
Net Assets		
Retained Earnings	\$104,749.94	
Current Year Net Assets	871,366.98	
Total Net Assets		976,116.92
Total Liabilities and Net Assets	_	\$976,116.92

3/13/23 3:11:33 PM

Central Yavapai Fire Bond Debt Service

GL Account Ledger - Detail By Period 2/1/2023 through 2/28/2023

Batch	Journal	Entry #	Date	Job	Document	Description	Debits	Credits	Balance
22 7			C1S0 ABH	I/ D DEBOSENTRO	E				\$84868, 375.
292	Α	974	02/28/23		Cash With Yav Cty	Tax Roll Corrections - February 2023	-	14.65	949,960.65
293	R	975	02/28/23		Cash With Yav Cty	Tax and Interest Revenue - Feb 2023	17,933.58	-	967,894.23
						C1S0 ABH/ D DEBOSENTICE OHOIVSI	\$2, 685573L	\$247.3	\$8: , 6 L84795
						OHO1 V HF VEDGENI	\$2, 685573L	\$247.3	\$8: , 6L 84795

Page: 1

u/1u/2u u:11:u9 PM

Central Yavapai Fire Bond Debt Service

GL Trial Balance Worksheet For The Period of 2/1/202u thro3gh 2/24/202u

Balances

		244.1000				_	
Account	Description	Beginning	Debits	Credits	Ending	Adjustments	
1100.00	Cash / Bond Debt Service	\$7678759.u0	\$1587uu.94	\$16., 9	\$7, 58476.2u		
	TOTALS:	\$949,975.30	\$17,933.58	\$14.65	\$967,894.23		

Page: 1

 $[\]ensuremath{^\star}$ Inactive acco3nts are marked and appear in grey.

Recorded at the request of: CENTRAL YAVAPAI FIRE DISTRICT

When recorded, mail to: Central Yavapai Fire District 8603 E. Eastridge Drive Prescott Valley, AZ 86314

CAPTION OF DOCUMENT: RESOLUTION NO. 2023-01

ANNEXATION – WHITAKER PARCEL 401-01-128B

CENTRAL YAVAPAI FIRE DISTRICT

Resolution No. 2023-01

(Annexation of 8970 N Prescott Ridge Rd., Yavapai County, Arizona - Parcel 401-01-128B)

A FORMAL RESOLUTION OF THE ELECTED BOARD OF THE CENTRAL YAVAPAI FIRE DISTRICT ORDERING A CHANGE OF THE FIRE DISTRICT BOUNDARIES TO INCLUDE THAT PROPERTY DESCRIBED IN EXHIBIT "A" AS ATTACHED HERETO;

WHEREAS, Central Yavapai Fire District Board of Directors has been presented with a valid request for annexation of the area of the property described in Exhibit "A" as attached hereto, requesting that said property be annexed into the jurisdictional boundaries of the District; and

WHEREAS, the subject property is located within Yavapai County and is contiguous to the boundaries of Central Yavapai Fire District as shown on the map attached hereto as Exhibit "B"; and

WHEREAS, all other pertinent requirements of A.R.S. § 48-262 have been addressed and met according to law; and

WHEREAS, the Central Yavapai Fire District Board has determined that the inclusion of the subject property within the boundaries of the Central Yavapai Fire District will benefit the Central Yavapai Fire District and the property owner.

NOW THEREFORE, BE IT RESOLVED that the Central Yavapai Fire District Board of Directors does hereby find that the proposed annexation satisfies the requirements of A.R.S. § 48-262(I), and does hereby order the change to its boundaries to include the area described above, as more specifically set forth in the attached legal description (Exhibit "A") and map (Exhibit "B").

APPROVED AND ADOPTED this 27th day of March of 2023

Board Chairperson
Central Yavapai Fire District

Board Clerk
Central Yavapai Fire District

EXHIBIT A

THE LAND REFERRED TO HEREIN BELOW IS SITUATED IN THE COUNTY OF YAVAPAI, STATE OF ARIZONA, AND IS DESCRIBED AS FOLLOWS:

Parcel No. 1:

A portion of Parcel 1, COYOTE CREST, according to the Record of Survey, recorded in Book 57 of Surveys, Pages 62 and 63, amended recorded in Book 58 of Surveys, Pages 63 and 64, 2nd amended recorded in Book 62 of Surveys, Pages 82 and 83, 3rd amended recorded in Book 64 of Surveys, Pages 47 and 48 and 4th amended recorded in Book 74 of Surveys, Pages 71 and 72, records of Yavapai County, Arizona located within Section 21, Township 15 North, Range 1 East of the Gila and Salt River Base and Meridian, Yavapai County, Arizona, described as follows:

PARCEL 1A, according to the Record of Survey, recorded in Book 98 of Surveys, Page 81, records of Yavapai County, Arizona lying within the Northeast quarter of Section 21, Township 15 North, Range 1 East of the Gila and Salt River Base and Meridian, Yavapai County, Arizona

EXCEPT all coal, oil, gas and other minerals as reserved from said land.

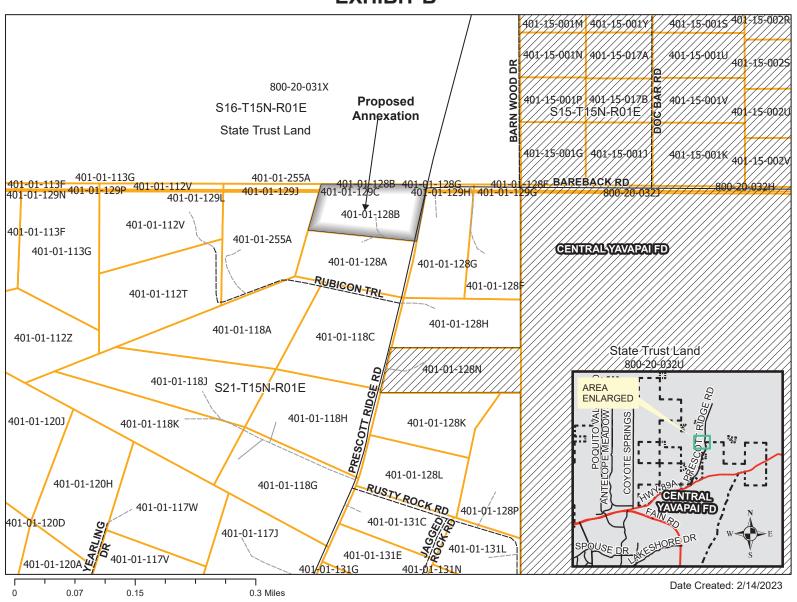
Parcel No. 2:

An easement for ingress, egress and utilities, being 25.00 feet in width lying East of parallel with and adjacent to the West line of the following described Parcel:

PARCEL 1B, according to the Record of Survey, recorded in Book 98 of Surveys, Page 81, records of Yavapai County, Arizona lying within the Northeast quarter of Section 21, Township 15 North, Range 1 East of the Gila And Salt River Base and Meridian, Yavapai County, Arizona.

Easement sidelines to be lengthened or shortened so as to terminate on the above described parcel lines.

EXHIBIT B





Central Yavapai Fire District Single Parcel Annexation Request Form

Please return completed form along with the legal description to begin the process. A 'clean' legal description is necessary to annex, meaning <u>re-typed and void of a title</u>, <u>headers</u>, <u>footers</u>, <u>page numbers</u>, <u>watermarks</u>, <u>handwriting</u>, <u>or other excess information</u>. Refer to included checklist for further guidance.

Please mail this form and the legal description to: Central Yavapai Fire District Governing Board 8603 E. Eastridge Drive Prescott Valley, Arizona 86314 Date: 2-13-23 Dear Board Chairman. As per A.R.S. § 48-262(H), I would like to request my property be annexed into the boundaries of the Central Yavapai Fire District. My property is adjacent to your current boundaries and is more specifically described as: Parcel #: 401-0/-128B Section/Township/Range: Sec 21- T3 15N - R 1 E Lot 1 A Physical Address: 3970 N Prescott Ridge RD Prescott Valley, AZ Owner's Name: Douglas Whitaker Mailing Address: 8970 N Prescott Ridge RD Prescott Valley, AZ 86315 Number of people living in this home: I appreciate your consideration on this matter and look forward to hearing from you.

Signature of Co-Owner:

Recorded at the request of: CENTRAL YAVAPAI FIRE DISTRICT

When recorded, mail to: Central Yavapai Fire District 8603 E. Eastridge Drive Prescott Valley, AZ 86314

CAPTION OF DOCUMENT: RESOLUTION NO. 2023-02

ANNEXATION – WHITAKER & HOLLISTER

PARCEL 401-01-128A

CENTRAL YAVAPAI FIRE DISTRICT

Resolution No. 2023-02

(Annexation of 8910 N Prescott Ridge Rd., Yavapai County, Arizona - Parcel 401-01-128A)

A FORMAL RESOLUTION OF THE ELECTED BOARD OF THE CENTRAL YAVAPAI FIRE DISTRICT ORDERING A CHANGE OF THE FIRE DISTRICT BOUNDARIES TO INCLUDE THAT PROPERTY DESCRIBED IN EXHIBIT "A" AS ATTACHED HERETO;

WHEREAS, Central Yavapai Fire District Board of Directors has been presented with a valid request for annexation of the area of the property described in Exhibit "A" as attached hereto, requesting that said property be annexed into the jurisdictional boundaries of the District; and

WHEREAS, the subject property is located within Yavapai County and is contiguous to the boundaries of Central Yavapai Fire District as shown on the map attached hereto as Exhibit "B"; and

WHEREAS, all other pertinent requirements of A.R.S. § 48-262 have been addressed and met according to law; and

WHEREAS, the Central Yavapai Fire District Board has determined that the inclusion of the subject property within the boundaries of the Central Yavapai Fire District will benefit the Central Yavapai Fire District and the property owner.

NOW THEREFORE, BE IT RESOLVED that the Central Yavapai Fire District Board of Directors does hereby find that the proposed annexation satisfies the requirements of A.R.S. § 48-262(I), and does hereby order the change to its boundaries to include the area described above, as more specifically set forth in the attached legal description (Exhibit "A") and map (Exhibit "B").

APPROVED AND ADOPTED this 27th day of March, 2023.

	Board Chairperson Central Yavapai Fire District	
Board Clerk Central Yavapai Fire District		

EXHIBIT A

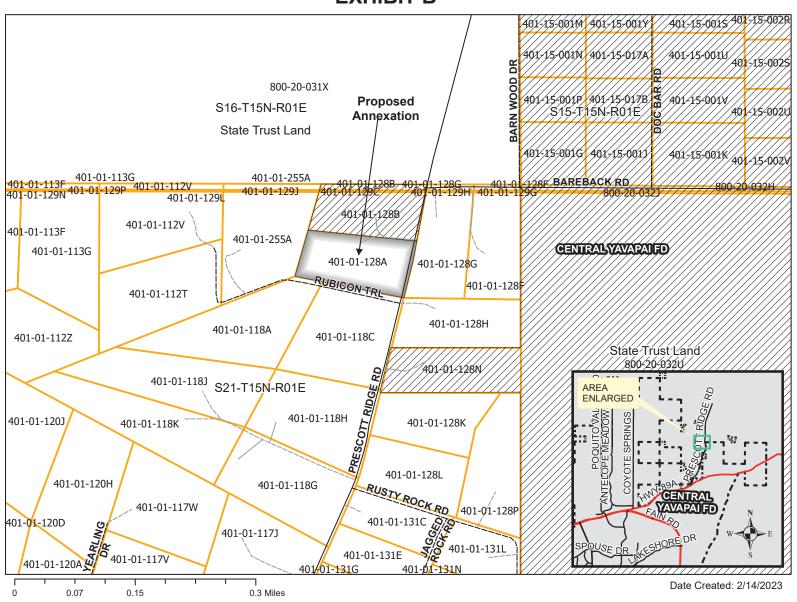
THE LAND REFERRED TO HEREIN BELOW IS SITUATED PRESCOTT VALLEY, IN THE COUNTY OF YAVAPAI, STATE OF ARIZONA, AND IS DESCRIBED AS FOLLOWS:

A portion of Parcel 1, of COYOTE CREST, according to Record of Survey recorded in Book 57 of Land Surveys, Pages 62 and 63, Amended in Book 58, Pages 63 and 64, 2nd Amended in Book 62, Pages 82 and 83, 3rd Amended in Book 64, Pages 47 and 48, and 4th Amended in Book 74, Pages 71 and 72, described as follows:

Parcel 1B, according to Record of Survey recorded in Book 98 of Land Surveys, Page 81, Official Records of the Yavapai County Recorders Office, Yavapai County, Arizona, lying within the Northeast quarter of Section 21, Township 15 North, Range 1 East of the Gila and Salt River Base and Meridian;

EXCEPT one half of all oil, gas, coal and minerals as reserved in Deed recorded in Book 115 of Official Records, Page 577.

EXHIBIT B





Central Yavapai Fire District Single Parcel Annexation Request Form

Please return completed form along with the legal description to begin the process. A 'clean' legal description is necessary to annex, meaning <u>re-typed and void of a title</u>, <u>headers</u>, <u>footers</u>, <u>page numbers</u>, <u>watermarks</u>, <u>handwriting</u>, <u>or other excess information</u>. Refer to included checklist for further guidance.

Please mail this form and the legal description to:

Central Yavapai Fire District Governing Board 8603 E. Eastridge Drive Prescott Valley, Arizona 86314

Date: 2-13-2023

Dear Board Chairman,

As per A.R.S. § 48-262(H), I would like to request my property be annexed into the boundaries of the Central Yavapai Fire District.

My property is adjacent to your current boundaries and is more specifically described as:

Parcel #: 401-01 - 128A Section/Township/Range: S21 - T15N - B01E
Physical Address: 8910 N. Prescott Bidge Bd. Prescott Valley AZ 8635
Owner's Name: Lorigan L Whitaker and Jeffrey A. Hollister Mailing Address: 8910 N. Prescott Bidge Bd. Prescott Valley AZ
Mailing Address: 8910 N. Prescott Ridge Rd. Prescott Valley AZ
86315
Number of people living in this home:

I appreciate your consideration on this matter and look forward to hearing from you.

Signature of Co-Owner:

Signature of Owner: JOHHAN

Recorded at the request of: CENTRAL YAVAPAI FIRE DISTRICT

When recorded, mail to: Central Yavapai Fire District 8603 E. Eastridge Drive Prescott Valley, AZ 86314

CAPTION OF DOCUMENT: RESOLUTION NO. 2023-03

ANNEXATION -DIVELBLISS

PARCEL 306-01-064E

CENTRAL YAVAPAI FIRE DISTRICT

Resolution No. 2023-03

(Annexation of 12632 N. Antelope Meadows Dr., Yavapai County, Arizona - Parcel 306-01-064E)

A FORMAL RESOLUTION OF THE ELECTED BOARD OF THE CENTRAL YAVAPAI FIRE DISTRICT ORDERING A CHANGE OF THE FIRE DISTRICT BOUNDARIES TO INCLUDE THAT PROPERTY DESCRIBED IN EXHIBIT "A" AS ATTACHED HERETO;

WHEREAS, Central Yavapai Fire District Board of Directors has been presented with a valid request for annexation of the area of the property described in Exhibit "A" as attached hereto, requesting that said property be annexed into the jurisdictional boundaries of the District; and

WHEREAS, the subject property is located within Yavapai County and is contiguous to the boundaries of Central Yavapai Fire District as shown on the map attached hereto as Exhibit "B"; and

WHEREAS, all other pertinent requirements of A.R.S. § 48-262 have been addressed and met according to law; and

WHEREAS, the Central Yavapai Fire District Board has determined that the inclusion of the subject property within the boundaries of the Central Yavapai Fire District will benefit the Central Yavapai Fire District and the property owner.

NOW THEREFORE, BE IT RESOLVED that the Central Yavapai Fire District Board of Directors does hereby find that the proposed annexation satisfies the requirements of A.R.S. § 48-262(I), and does hereby order the change to its boundaries to include the area described above, as more specifically set forth in the attached legal description (Exhibit "A") and map (Exhibit "B").

APPROVED AND ADOPTED this 27th day of March, 2023.

	Board Chairperson	
	Central Yavapai Fire District	
Board Clerk	<u> </u>	
Central Yavapai Fire District		

EXHIBIT A

PARCEL 1:

All that portion of Parcel 29, ANTELOPE MEADOWS as recorded in Book 50 of Land Surveys, Page 25, Yavapai County's Recorder's Office, all in Section 35, Township 16 North, Range 1 West of the Gila and Salt River Base and Meridian, Yavapai County, Arizona, described as follows:

COMMENCING at the Southeast corner of said Parcel 29 marked with a one-half inch rebar;

Thence North 01°22′01" East 1004.73 feet (basis of bearings) along the Easterly line of Parcel 29 to THE TRUE POINT OF BEGINNING;

Thence North 89°51'22" West 671.36 feet to a one-half inch rebar;

Thence North 01°06'46" East 334.91 feet to a one-half inch rebar;

Thence South 89°50'43" East 667.85 feet to a point on the East line of Parcel 29;

Thence South 01°22'01 West 334.81 feet along said Easterly line to THE TRUE POINT OF BEGINNING.

PARCEL 2:

All that portion of Parcel 29, ANTELOPE MEADOWS as recorded in Book 50 of Land Surveys, Page 25, Yavapai County Recorder's Office, all in Section 35, Township 16 North, Range 1 West of the Gila and Salt River Base and Meridian, Yavapai County, Arizona, described as follows:

COMMENCING at the Southeast corner of said Parcel 29 marked with a one-half inch rebar;

Thence North 01°22'01" East 669.23 feet (basis of bearings) along the Easterly line of Parcel 29 to THE TRUE POINT OF BEGINNING;

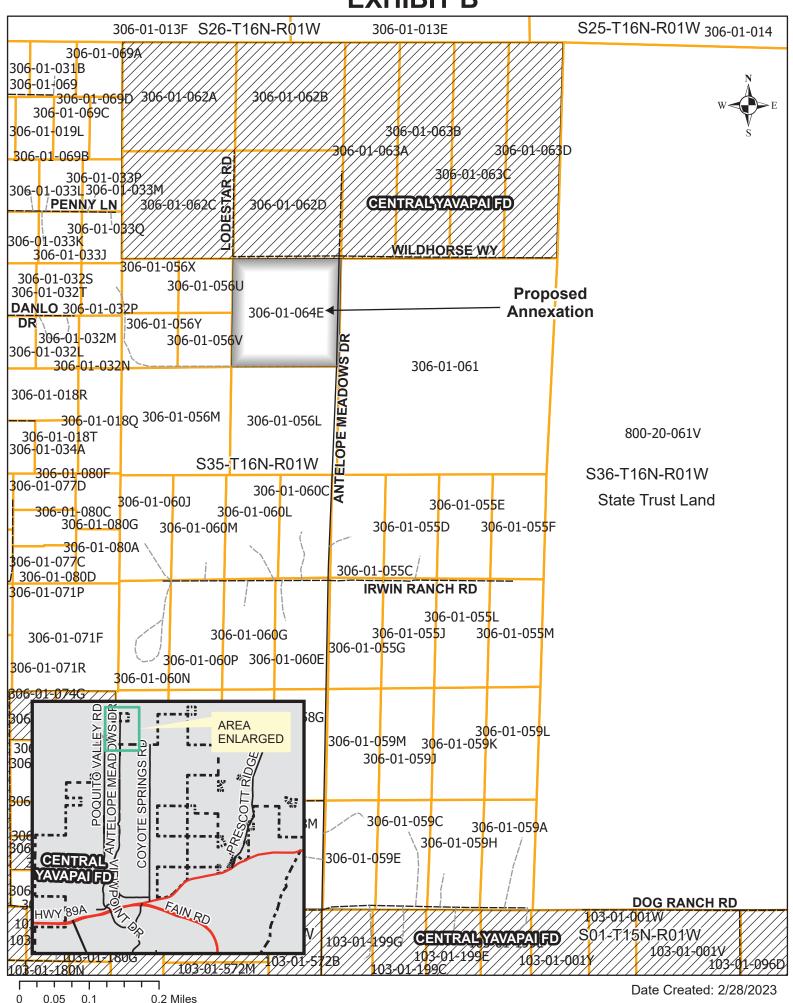
Thence North 89°52'02" West 669.87 feet to a one-half inch rebar;

Thence North 01°06'46" East 334.91 feet to a one-half inch rebar;

Thence South 89°51'22" East 671.36 feet to a point on the East line of Parcel 29;

Thence South 01°22'01" West 334.81 feet along said Easterly line to THE TRUE POINT OF BEGINNING.

EXHIBIT B





Central Yavapai Fire District Single Parcel Annexation Request Form

Please return completed form along with the legal description to begin the process. A 'clean' legal description is necessary to annex, meaning <u>re-typed and void of a title</u>, <u>headers</u>, <u>footers</u>, <u>page numbers</u>, <u>watermarks</u>, <u>handwriting</u>, <u>or other excess information</u>. Refer to included checklist for further guidance.

Please mail this form and the legal description to:

Central Yavapai Fire District Governing Board 8603 E. Eastridge Drive Prescott Valley, Arizona 86314

Date: 2/27/2023

Dear Board Chairman,

As per A.R.S. § 48-262(H), I would like to request my property be annexed into the boundaries of the Central Yavapai Fire District.

My property is adjacent to your current boundaries and is more specifically described as:

Parcel #: 306-01-064E Section/Township/Range: SECTION 35, TOWNSHIP 16 NORTH, RANGE 1 WEST
Physical Address: 12632 N ANTELOPE MEADOWS DOINE, PRESENT VALLET, AZ 86315
Owner's Name: DONALD LEE DIVELBISS II AND TRACY LYNN DIVELBISS
Mailing Address: 12632 N. ANTENDE MEMOUNS PRIVE
PRESCUTT VALLET, AZ 26315
Number of people living in this home:
I appreciate your consideration on this matter and look forward to hearing from you.
Signature of Owner: Manual Que William
Simpoture of Co Overson and Oull

restainmentation of fice mute extens annex central lanner central focus annex central annex request single parcelables.

306 FILLING BOARD VACANCIES

Created: 05/08/2006 Revised: 09/27/2021 Reviewed: 09/27/2021



RELATIVE INFORMATION:

When vacancies in Board positions occur mid-term, state law charges a quorum of the Board of Directors with the responsibility of filling the position.

The person appointed to fill the vacated position will complete the unexpired term of the Board member whose position was vacated. Upon completion of this term, a successor will be elected in accordance with Arizona Revised Statutes.

The law does not give specific direction on the process that should be used by a board to fill a vacancy.

Notification Process: Upon receipt of a board member's resignation, or notification that a board member has been removed for cause, staff will:

- Send notification of the resignation to the Fire Chief, Assistant Chief of Administration, all board members, and legal counsel for the District.
- Post a vacancy announcement on the Agency website and appropriate social media platforms, accepting applications for a 2-week period.
 - a. If at least 2 qualified applications are not received by the end of the original posting period, the posting period can be extended for up to an additional 4-weeks.
 - b. If at the end of 6-weeks, no viable candidates have applied, a special meeting will be called to discuss other advertisement options.
- 3. Create an agenda item at the next regular board meeting, or schedule a special board meeting, to interview candidates.

<u>Selection Process</u>: The Board may select the process it determines is in the best interest of the District to identify and screen applicants, and make appointments. The following process is generally followed:

- 1. Make the vacancy known through announcement, agenda, or other method;
- 2. Screen applications as may be necessary;
- 3. Interview most qualified applicants;
- 4. Select most qualified applicant. Selection may be by Board consent or through an election process. The vote may be based on simple majority or a score based on a total of the applicant ranking of each Board member.
- 5. Officially appoint the successful candidate. The newly appointed Board member will execute the Oath of Office. The official appointment will take one day following the administration of the Oath of Office.

306 FILLING BOARD VACANCIES

Created: 05/08/2006 Revised: 09/27/2021 Reviewed: 09/27/2021



Selection Considerations: In general the Board should give consideration to, but not be limited to, the following qualifications:

- 1. Past local government experience.
- 2. Understanding of Arizona Open Meeting and Public Records laws.
- 3. Prior budget committee experience, especially with the District.
- 4. Prior Board of Director experience with other special taxing districts.
- 5. Background and understanding of Fire and Life Safety and Emergency Medical Services.
- 6. Availability of time and willingness to participate.
- 7. Decision-making and group consensus skills.
- 8. Length of residency in Yavapai County.
- Absence of known conflicts of interest.

POLICY STATEMENT

It shall be the policy of the Board of Directors of Central Yavapai Fire District that Board vacancies be filled as specified in state law and in accordance with the general guidelines described in this policy.

CROSS REFERENCES

Arizona Revised Statutes A.R.S. §38-101 Definitions

A.R.S. §48-803(B) District administered by a district board

Board Policy Manual 308 District Elections