#### **AGENDA**

Central Arizona Fire and Medical Authority
Central Yavapai Fire District Board of Directors
CY Regular Meeting
Monday, September 25, 2023, 4:30 pm - 5:00 pm
Central Arizona Fire and Medical Authority, Administration,
8603 E. Eastridge Dr., Prescott Valley

#### **NOTICE OF MEETING**

Pursuant to A.R.S. § 38-431.02, notice is hereby given to the members of the Central Yavapai Fire District Board of Directors and the general public that the **Central Yavapai Fire District** will hold a meeting open to the public on **Monday, September 25, 2023 at 4:30 p.m.** The meeting will be held at **Central Arizona Fire and Medical Authority, Administration, 8603 E. Eastridge Drive, Prescott Valley, Arizona.** The Board may vote to go into Executive Session on any agenda item, pursuant to A.R.S. §38-431.03(A)(3) for discussion and consultation for legal advice with the District's Attorney on matters as set forth in the agenda item. The following topics and any variables thereto, will be subject to Board consideration, discussion, approval, or other action. All items are set for possible action. Members may attend in person or via remote methods of communication.

- 1. CALL TO ORDER / ROLL CALL OF BOARD MEMBERS
- 2. PLEDGE OF ALLEGIANCE
- BOARD MEMBER REPORTS

Reports are informational only. Any item articulated in the reports is subject to clarification, discussion, and direction by the Board; no action will be taken.

#### 4. CALL TO THE PUBLIC

In accordance with A.R.S. §38-431.01(H) and as a matter of policy, the Central Yavapai Fire District Board has decided to allow public comments as time permits. Therefore, those wishing to address the Board regarding an issue within the jurisdiction of this public body may do so in an orderly manner that includes completing a Call to the Public Form and submitting it to staff for the record. If a written statement is being read, please provide a copy to ensure it is entered into the record accurately. Individuals will be limited to speak for three (3) minutes and Call to the Public shall not exceed 15 minutes per meeting.

#### CONSENT AGENDA

All matters listed under consent agenda are considered to be routine by the Central Yavapai Fire District Board and will be enacted by one motion. There will be no separate discussion on these items. Any item may be removed by a Board member and will be considered separately for motion, discussion and action.

- A. Approve Regular Session Minutes June 26, 2023
- B. Approve June 2023 General Fund Financial and Bond Debt Service Financials
- C. Approve July 2023 General Fund Financial and Bond Debt Service Financials
- D. Approve August 2023 General Fund Financial and Bond Debt Service Financials

- E. Approve Annexation and Resolution 2023-07, Roundy, Parcel 401-01-131X
- F. Approve Annexation and Resolution 2023-08, Geiss, Parcel 402-13-045A
- G. Approve Annexation and Resolution 2023-09, Geiss, Parcel 402-13-045B

### 6. NEW BUSINESS

A. Discussion and Possible Action Regarding Attorney Request for Increase in Hourly Rate Under the Fee Agreement

### 7. ADJOURNMENT

Disabled persons needing reasonable accommodations should call 928-772-7711 prior to the scheduled meeting.

#### **MINUTES**

Central Arizona Fire and Medical Authority
Central Yavapai Fire District Board of Directors
CY Regular Meeting
Monday, June 26, 2023, 4:30 pm - 5:00 pm
Central Arizona Fire and Medical Authority, Administration, 8603 E. Eastridge Drive,
Prescott Valley

#### **In-Person Attendance**

Andy Reinhardt; Dave Tharp; Gayle Pickett; Matt Zurcher; Pete Gordon; Susanne Dixson

### **Remote Attendance**

Nicolas Cornelius

#### **Not In Attendance**

Rick Anderson; Scott A Freitag

### **NOTICE OF MEETING**

Pursuant to A.R.S. § 38-431.02, notice is hereby given to the members of the Central Yavapai Fire District Board of Directors and the general public that the **Central Yavapai Fire District** will hold a meeting open to the public on **Monday**, **June 26**, **2023 at 4:30 p.m.** The meeting will be held at **Central Arizona Fire and Medical Authority**, **Administration**, **8603 E. Eastridge Drive**, **Prescott Valley**, **Arizona.** The Board may vote to go into Executive Session on any agenda item, pursuant to A.R.S. §38-431.03(A)(3) for discussion and consultation for legal advice with the District's Attorney on matters as set forth in the agenda item. The following topics and any variables thereto, will be subject to Board consideration, discussion, approval, or other action. All items are set for possible action. Members may attend in person or via remote methods of communication.

1. CALL TO ORDER / ROLL CALL OF BOARD MEMBERS

Chair Zurcher called the meeting to order at 4:30 p.m.

2. PLEDGE OF ALLEGIANCE

Chair Zurcher led the Pledge of Allegiance.

3. BOARD MEMBER REPORTS

Reports are informational only. Any item articulated in the reports is subject to clarification, discussion, and direction by the Board; no action will be taken.

There were no board member reports given.

4. CALL TO THE PUBLIC

In accordance with A.R.S. §38-431.01(H) and as a matter of policy, the Central Yavapai Fire District Board has decided to allow public comments as time permits. Therefore, those wishing to address the Board regarding an issue within the jurisdiction of this public body may do so in an orderly manner that includes completing a Call to the Public Form and

submitting it to staff for the record. If a written statement is being read, please provide a copy to ensure it is entered into the record accurately. Individuals will be limited to speak for three (3) minutes and Call to the Public shall not exceed 15 minutes per meeting.

### There were no public comments.

### 5. CONSENT AGENDA

All matters listed under consent agenda are considered to be routine by the Central Yavapai Fire District Board and will be enacted by one motion. There will be no separate discussion on these items. Any item may be removed by a Board member and will be considered separately for motion, discussion and action.

- A. Approve Regular Session Minutes May 22, 2023
- B. Approve Joint Meeting Minutes May 22, 2023
- C. Approve General Fund Financial Statements
- D. Approve Bond Debt Service Financial Statements

Motion to approve the Consent Agenda.

Move: Gayle Pickett Second: Pete Gordon Status: Passed

Yes: Matt Zurcher, Pete Gordon, Gayle Pickett, Andy Reinhardt

6. PUBLIC HEARING - FISCAL YEAR 2023-2024 BUDGET

Chair Zurcher opened the Public Hearing at 4:32 p.m.

There were no public comments.

Chair Zurcher closed the Public Hearing at 4:32 p.m.

#### 7. NEW BUSINESS

A. Discussion and Possible Approval of Resolution 2023-04 and FY 2023-2024 Final Budget and 3-Year Projection

Chief Tharp stated that there were a few reductions in the CAFMA budget that led to a reduction of approximately \$2,000 for the Central Yavapai Fire District. The total budget for CYFD is \$26,180,028; this is not the amount allocated to CAFMA as some funds are retained for items such as election expenses, legal expenses, auditing fees, and board member expenses.

Motion to approve Resolution 2023-04 and FY 2023-2024 Final Budget.

Move: Pete Gordon Second: Andy Reinhardt Status: Passed

Yes: Matt Zurcher, Pete Gordon, Gayle Pickett, Andy Reinhardt

B. Discussion and Possible Approval of Central Yavapai Fire District Fiscal Certification for Fiscal Year Budget 2023-2024

Chief Tharp explained that this document certifies the budget is balanced, and the projected revenues will cover the projected expenditures.

# Motion to approve the Central Yavapai Fire District Fiscal Certification for FY Budget 2023-2024.

Move: Gayle Pickett Second: Pete Gordon Status: Passed

Yes: Matt Zurcher, Pete Gordon, Gayle Pickett, Andy Reinhardt

C. Discussion and Possible Approval of Resolution 2023-05 Assignment of Equity for Fiscal Year 2024

Chief Tharp explained that the equity assignment follows the GASB-14 statement for joint venture accounting, which allows us to assign liabilities and equity back to the individual agencies. It is not based on the Net Assessed Valuation (NAV) of the District, it is based on the amount being contributed to CAFMA for each agency.

Motion to approve Resolution 2023-05 Assignment of Equity for FY 2024.

Move: Andy Reinhardt Second: Gayle Pickett Status: Passed

Yes: Matt Zurcher, Pete Gordon, Gayle Pickett, Andy Reinhardt

D. Discussion and Possible Approval of Resolution 2023-06 Board Meeting Schedule and Monthly Fund Transfers

Chief Tharp reminded the board that after this meeting, they will only meet quarterly. This resolution allows us to transfer revenues reported by the Yavapai County Treasurer's office on a monthly basis, not to exceed the \$26,146,528 that is assigned to CAFMA. That is not the total budget amount that was approved, that's just the amount assigned to CAFMA. If there are excess funds received at the end of the fiscal year, we would bring a request to the board for approval to transfer those excess funds to CAFMA or to the Capital Reserve Fund.

Motion to approve Resolution 2023-06 Board Meeting Schedule and Monthly Fund Transfers.

Move: Pete Gordon Second: Gayle Pickett Status: Passed

Yes: Matt Zurcher, Pete Gordon, Gayle Pickett, Andy Reinhardt

#### 8. ADJOURNMENT

Motion to adjourn at 4:38 p.m.

Move: Gayle Pickett Second: Andy Reinhardt Status: Passed

Yes: Matt Zurcher, Pete Gordon, Gayle Pickett, Andy Reinhardt

Disabled persons needing reasonable accommodations should call 928-772-7711 prior to the scheduled meeting.

### **CENTRAL YAVAPAI FIRE DISTRICT GENERAL FUND BANK RECONCILIATION JUNE, 2023**

Reconciliation:		Bank Statement Balance:		
Beginning Balance:	\$ 1,195,039.97	Balance Per Bank:	\$	571,513.3
Fire District Deposits:	\$ 8,780.63	Outstanding Checks:	\$	-
Tax Revenue:	\$ 209,049.10	Outstanding Deposits:	\$	-
Interest Revenue:	\$ 18,621.88			
Transfer Out: Fire Authority Funding	\$ (859,978.27)			
Checks and Charges:	\$ -			
Other: Tax Roll Corrections	\$ -			
Ending Balance:	\$ 571,513.31	Ending Balance:	\$	571,513.3
Difference Between Balances:	\$ -	G/L Ending Balance:	\$	571,513.3
			•	
			\$	571,513.3

Deposits Per Bank Statement:	
Real Estate Taxes:	\$ 197,177.97
Personal Property Taxes:	\$ 8,222.80
Fire District Assistance Tax:	\$ 3,648.33
Interest Income:	\$ 18,621.88
Fire District Deposits:	\$ 8,780.63
Outstanding Deposits:	\$ -
Other:	\$ -
Other:	\$ -
Ending Balance:	\$ 236,451.61

Bank Reconciliation Register:	
Checks From Accounts Payable:	\$ -
Other: GL JE Fire Authority Funding	\$ 859,978.27
Other:	\$ -
Total:	\$ 859,978.27
Deposits From Accounts Receivable:	\$ 8,780.63
Other: GL JE Tax Revenue:	\$ 227,670.98
Ending Balance:	\$ 236,451.61

**Reconciliation Approved By:** 

Scott Freitag Digitally signed by Scott Freitag Date: 2023.07.14 18:28:57 -07'00'

Scott Freitag, Fire Chief

Reconciliation Reviewed By:

Dave Tharp Date: 2023.07.13 15:48:16

David Tharp, Assistant Chief of Administration

Karen Mauldin Digitally signed by Karen Mauldin Date: 2023.07.11 16:52:09 -07'00'

**Reconciliation Prepared By:** 

Karen Mauldin, Finance Manager

## CENTRAL YAVAPAI FIRE DISTRICT General Fund Tax Collection Information

	FY 16-17	FY 17-18	FY 18-19	FY 19-20	FY 20-21	FY 21-22	FY 22-23
Total Levy	\$14,116,233	\$16,282,904	\$16,529,780	\$17,960,663	\$19,423,017	\$21,044,253	\$22,943,481
Month	Collected						
July	\$50.468	\$47,993	\$48.809	\$53.398	\$113,844	\$91.719	\$79,538
% %	0.358%	0.295%	0.295%	0.297%	0.586%	0.436%	0.347%
% To Date	0.3575%	0.2947%	0.2953%	0.2973%	0.5861%	0.4358%	0.3467%
August	\$26,519	\$25,442	\$29,028	\$18,645	\$21,440	\$30,145	\$22,797
August %	0.188%	0.156%	0.176%	0.104%	0.110%	0.143%	0.099%
% To Date	0.5454%	0.4510%	0.4709%	0.4011%	0.6965%	0.5791%	0.4460%
September	\$789.429	\$768.730	\$136,335	\$151,569	\$38.040	\$272,297	\$235,478
%	5.592%	4.721%	0.825%	0.844%	0.196%	1.294%	1.026%
% To Date	6.1377%	5.1721%	1.2957%	1.2450%	0.8924%	1.8730%	1.4724%
October	\$3,589,494	\$6,179,209	\$6,735,649	\$7,842,869	\$7,733,468	\$8,922,036	\$9,527,769
%	25.428%	37.949%	40.749%	43.667%	39.816%	42.397%	41.527%
% To Date	31.5659%	43.1211%	42.0442%	44.9119%	40.7084%	44.2696%	42.9995%
November	\$3,154,358	\$1,286,322	\$2,208,068	\$1,675,932	\$2,373,821	\$2,237,664	\$2,604,225
%	22.346%	7.900%	13.358%	9.331%	12.222%	10.633%	11.351%
% To Date	53.9115%	51.0210%	55.4024%	54.2431%	52.9301%	54.9027%	54.3501%
December	\$896.697	\$987,194	\$1,064,960	\$1,336,392	\$1,753,590	\$1,651,663	\$1,891,266
%	6.3522%	6.0628%	6.4427%	7.4407%	9.0284%	7.8485%	8.2432%
% To Date	60.2637%	57.0837%	61.8450%	61.6837%	61.9585%	62.7512%	62.5933%
January	\$368,574	\$609,745	\$416,757	\$428,512	\$450,460	\$783,026	\$821,982
%	2.6110%	3.7447%	2.5212%	2.3858%	2.3192%	3.7209%	3.5826%
% To Date	62.8747%	60.8284%	64.3663%	64.0696%	64.2777%	66.4721%	66.1759%
February	\$394,891	\$350,747	\$328,790	\$452,992	\$306,355	\$262,589	\$295,840
%	2.7974%	2.1541%	1.9891%	2.5221%	1.5773%	1.2478%	1.2894%
% To Date	65.6721%	62.9825%	66.3554%	66.5917%	65.8550%	67.7199%	67.4653%
March	\$606,436	\$629,128	\$657,391	\$623,229	\$520,420	\$466,650	\$593,298
%	4.2960%	3.8637%	3.9770%	3.4700%	2.6794%	2.2175%	2.5859%
% To Date	69.9681%	66.8462%	70.3324%	70.0617%	68.5344%	69.9373%	70.0512%
April	\$3,343,070	\$3,414,235	\$3,987,889	\$4,164,352	\$4,734,267	\$5,079,814	\$5,852,444
%	23.6824%	20.9682%	24.1255%	23.1860%	24.3745%	24.1387%	25.5081%
% To Date	93.6506%	87.8145%	94.4579%	93.2476%	92.9089%	94.0761%	95.5593%
May	\$678,353	\$813,680	\$695,530	\$837,799	\$840,183	\$919,524	\$837,336
%	4.8055%	4.9971%	4.2077%	4.6646%	4.3257%	4.3695%	3.6496%
% To Date	98.4561%	92.8116%	98.6656%	97.9123%	97.2346%	98.4455%	99.2089%
June	\$183,806	\$187,184	\$220,679	\$201,547	\$325,848	\$366,962	\$205,401
%	1.3021%	1.1496%	1.3350%	1.1222%	1.6776%	1.7438%	0.8952%
% To Date	99.7582%	93.9612%	100.0006%	99.0344%	98.9122%	100.1893%	100.1041%
TOTALS	\$14,082,095	\$15,299,608	\$16,529,886	\$17,787,237	\$19,211,735	\$21,084,089	\$22,967,372
Delinquency	0.2418%	6.0388%	-0.0006%	0.9656%	1.0878%	-0.1893%	-0.1041%

### CENTRAL YAVAPAI FIRE DISTRICT FDAT Collection Information

	FY 16-17	FY 17-18	FY 18-19	FY 19-20	FY 20-21	FY 21-22	FY 22-23
Total Levy	\$313.900	\$333,290	\$333.290	\$366,547	\$400.000	\$400.000	\$400,000
Month	Collected	Collected	Collected	Collected	Collected	Collected	Collected
July	\$1.423	\$1.630	\$1,238	\$1.475	\$2,769	\$1.871	\$2.011
%	0.453%	0.489%	0.371%	0.403%	0.692%	0.468%	0.503%
% To Date	0.4533%	0.4890%	0.3715%	0.4025%	0.6923%	0.4677%	0.5026%
August	\$661	\$534	\$707	\$1,109	\$662	\$1,498	\$575
%	0.211%	0.160%	0.212%	0.303%	0.166%	0.375%	0.144%
% To Date	0.6638%	0.6491%	0.5835%	0.7050%	0.8579%	0.8422%	0.6465%
September	\$8,777	\$12,654	\$3,182	\$7,941	\$879	\$4,669	\$4,994
%	2.796%	3.797%	0.955%	2.166%	0.220%	1.167%	1.249%
% To Date	3.4600%	4.4456%	1.5383%	2.8713%	1.0777%	2.0095%	1.8950%
October	\$86,411	\$93,081	\$139,813	\$459,768	\$160,480	\$159,909	\$157,752
%	27.528%	27.928%	41.949%	125.432%	40.120%	39.977%	39.438%
% To Date	30.9882%	32.3735%	43.4876%	128.3035%	41.1979%	41.9866%	41.3329%
November	\$75,219	\$74,651	\$59,861	\$128,454	\$48,339	\$52,249	\$55,107
%	23.9628%	22.3983%	17.9606%	35.0443%	12.0848%	13.0622%	13.7768%
% To Date	54.9510%	54.7717%	61.4482%	163.3478%	53.2826%	55.0488%	55.1097%
December	\$24,923	\$21,663	\$25,413	(\$344,794)	\$39,219	\$35,029	\$35,365
%	7.9398%	6.4997%	7.6250%	-94.0656%	9.8048%	8.7572%	8.8413%
% To Date	62.8908%	61.2715%	69.0732%	69.2822%	63.0874%	63.8060%	63.9510%
January	\$11,762	\$11,312	\$11,149	\$11,446	\$12,625	\$15,294	\$14,833
%	3.7471%	3.3939%	3.3450%	3.1227%	3.1562%	3.8235%	3.7081%
% To Date	66.6378%	64.6654%	72.4183%	72.4049%	66.2436%	67.6294%	67.6591%
February	\$8,291	\$8,056	\$7,409	\$10,419	\$6,657	\$5,785	\$5,943
%	2.641%	2.417%	2.223%	2.842%	1.664%	1.446%	1.486%
% To Date	69.2790%	67.0825%	74.6413%	75.2473%	67.9079%	69.0756%	69.1450%
March	\$12,638	\$12,174	\$13,713	\$13,361	\$10,897	\$8,259	\$8,963
%	4.0261%	3.6528%	4.1143%	3.6452%	2.7242%	2.0646%	2.2407%
% To Date	73.3051%	70.7354%	78.7556%	78.8925%	70.6320%	71.1403%	71.3856%
April	\$62,586	\$63,209	\$79,859	\$85,315	\$88,842	\$89,498	\$93,760
%	19.9382%	18.9651%	23.9607%	23.2754%	22.2104%	22.3745%	23.4400%
% To Date	93.2433%	89.7005%	102.7163%	102.1679%	92.8424%	93.5148%	94.8256%
May	\$23,662	\$23,731	\$18,881	\$21,832	\$19,620	\$19,623	\$17,519
%	7.5381%	7.1201%	5.6650%	5.9561%	4.9050%	4.9058%	4.3797%
% To Date	100.7814%	96.8206%	108.3813%	108.1240%	97.7475%	98.4206%	99.2052%
June	\$4,682	\$5,094	\$5,726	\$4,474	\$6,987	\$6,978	\$3,648
%	1.4916%	1.5285%	1.7181%	1.2206%	1.7468%	1.7445%	0.9121%
% To Date	102.2729%	98.3491%	110.0994%	109.3446%	99.4943%	100.1651%	100.1173%
TOTALS	\$321,035	\$327,788	\$366,950	\$400,799	\$397,977	\$400,660	\$400,469
Delinquency	-2.2729%	1.6509%	-10.0994%	-9.3446%	0.5057%	-0.1651%	-0.1173%
	100.0000%	100.0000%	100.0000%	100.0000%	100.0000%	100.0000%	100.0000%

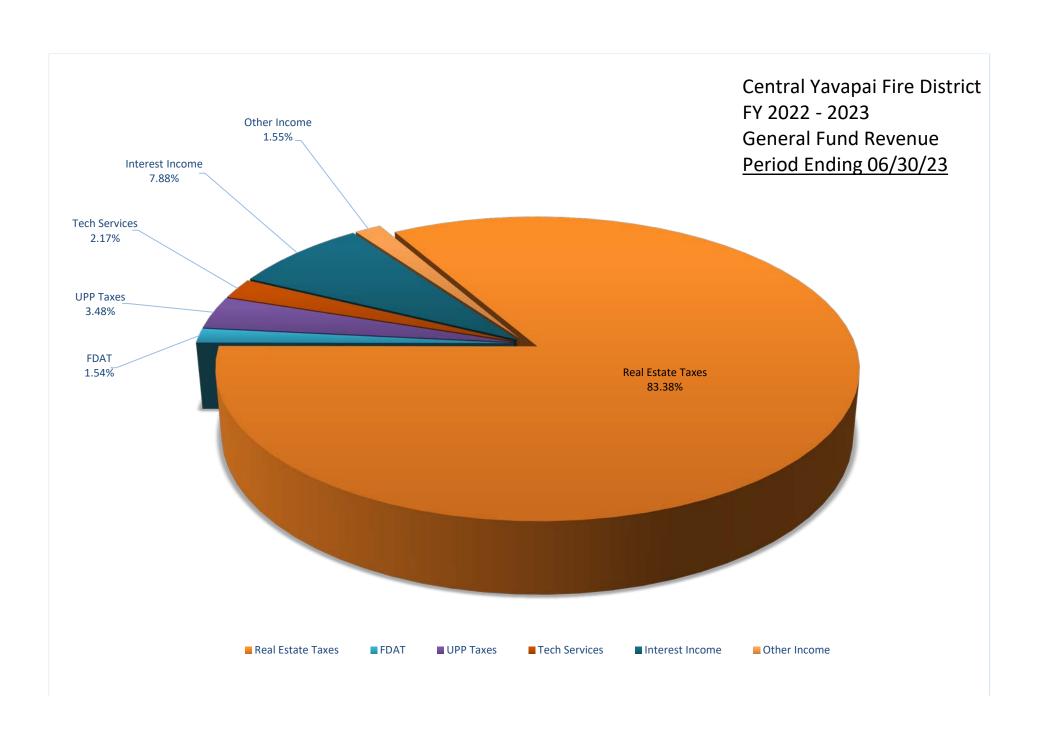


2022 - 2023 Cash Flow by Month: JUNE

	Actual											
<u>.                                    </u>	July	Aug.	Sept.	Oct.	Nov.	Dec.	Jan.	Feb.	March	April	May	June
Revenues:												
Property Taxes	79,538	22,797	235,478	9,527,769	2,604,225	1,891,266	821,982	295,840	593,298	5,852,444	837,336	205,401
FDAT	2,011	575	4,994	157,752	55,107	35,365	14,833	5,943	8,963	93,760	17,519	3,648
Fee for Service	5,124	8,804	5,124	5,124	5,891	5,124	5,124	5,124	5,124	5,124	5,124	5,124
Interest Income	-	873	1,168	-	-	24,306	-	-	19,077	-	-	18,622
Grants	-	-	-	-	-	-	-	-	-	-	-	-
Misc. Non Levy	842	-	-	-	-	-	-	-	-	-	-	3,657
RevenueTotals:	87,515	33,049	246,764	9,690,645	2,665,223	1,956,061	841,938	306,908	626,462	5,951,328	859,978	236,452
Expenditures:												
Audit/Accounting, Election, Legal, Fire Board Expenses	-	-	540	-	4,673	-	391	686	-	65	571	-
Fire Authority Funding	381,063	87,515	33,049	246,764	9,690,645	2,665,223	1,956,061	841,938	306,908	626,462	5,951,328	859,978
Miscellaneous	350	(350)		-	22	1	89	216	8		3	
ExpenditureTotals:	381,413	87,165	33,589	246,764	9,695,340	2,665,223	1,956,541	842,841	306,916	626,526	5,951,901	859,978
Monthly Net Cash	(293,898)	(54,116)	213,175	9,443,881	(7,030,117)	(709,162)	(1,114,603)	(535,933)	319,546	5,324,802	(5,091,923)	(623,526)
Cumulative Net Cash	(273,898)	(328,014)	(114,839)	9,329,042	2,298,925	1,589,763	475,160	(60,773)	258,773	5,583,575	491,652	(131,874)
Cash Balance (Carryover)	20,000	(34,116)	179,059	9,622,940	2,592,823	1,883,661	769,058	233,125	552,671	5,877,473	785,550	162,024
	_	-	-	-	-	-	-	-	-	-	-	-

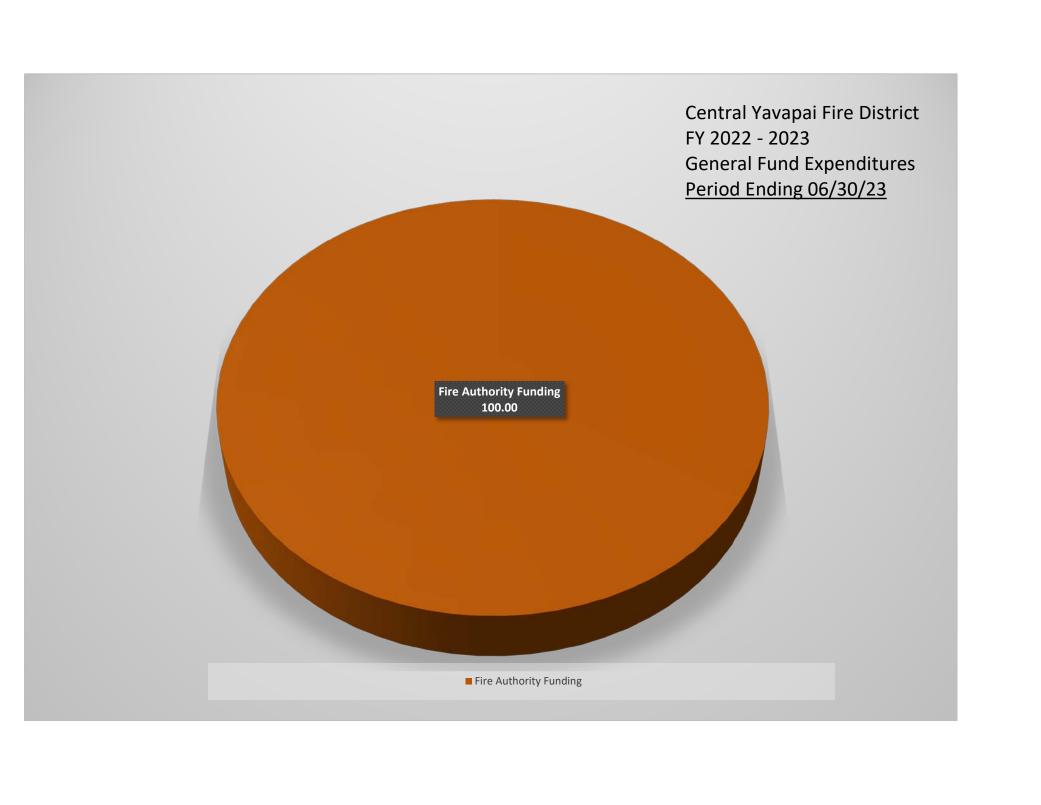
# CENTRAL YAVAPAI FIRE DISTRICT REVENUE GRAPH DATA

	F	Revenue	Budget	%
Real Estate Taxes	\$	197,178	\$ 22,943,481	83.38
FDAT	\$	3,648	\$ 400,000	1.54
UPP Taxes	\$	8,223	\$ -	3.48
Tech Services	\$	5,124	\$ 55,668	2.17
Interest Income	\$	18,622	\$ -	7.88
Other Income	\$	3,657	\$ -	1.55
TOTALS:	\$	236,452	\$ 23,399,149	100.00



# CENTRAL YAVAPAI FIRE DISTRICT EXPENSE GRAPH DATA

	Expense	Budget	%
Audit/Accounting, Election, Legal, Fire Board Expenses	\$0	\$ 13,500	0.00
Miscellaneous	\$0	\$ -	0.00
Other Prof. Services	\$0	\$ 85,000	0.00
Fire Authority Funding	\$859,978	\$ 23,300,649	100.00
TOTAL:	\$859,978	\$ 23,399,149	100.00



### CENTRAL YAVAPAI FIRE DISTRICT GENERAL FUND - JUNE 2023

TOTAL:	\$ 236,451.61
Other:	\$ -
Fire District Deposits:	\$ 8,780.63
nterest Received:	\$ 18,621.88
DAT:	\$ 3,648.33
UPP Taxes:	\$ 8,222.80
Real Estate Taxes:	\$ 197,177.97

Transferred to CAFMA: Fire Authority Funding	\$	859,978.27	
--	----	------------	--



### Monthly Statement

Account	Period	YTD		
6060040000	Central Yavapai Fire Dist	GF		
Begin Balance:	1,195,039.97	723,390.51		
Income:	236,451.61	23,502,320.92		
LOC Advance:	.00	.00		
Expense:	(859,978.27)	(23,654,198.12)	LOC:	,00
LOC Payments:	.00	.00	Warrants Outstanding:	.00
Cash Balance:		571,513.31	End:	571,513.31
	Monthly	Statement Sun	nmary	
Source Code	Description	0	MTDAmount	YTDAmount



### Monthly Statement

6060040000 Cen	tral Yavapai Fire Dist GF	Beginning Balance:	1,195,039.97	723,390.51
11100.2010	2010 Real Estate Taxes		.00	2.79
11100.2011	2011 Real Estate Taxes		.00	14.97
11100.2012	2012 Real Estate Taxes		.00	27.09
11100,2013	2013 Real Estate Taxes		.00	15.11
11100.2014	2014 Real Estate Taxes		.00	15.28
11100.2015	2015 Real Estate Taxes		.00	14.56
11100.2016	2016 Real Estate Taxes		.00	9,31
11100.2017	2017 Real Estate Taxes		.00	9.65
11100.2018	2018 Real Estate Taxes		,00	6.16
11100.2019	2019 Real Estate Taxes		.00	(198.10)
11100.2020	2020 Real Estate Taxes		.00	(287.47)
11100.2021	2021 Real Estate Taxes		85.53	244,276.13
11100.2022	2022 Real Estate Taxes		197,092.44	22,324,336.50
12100.2007	2007 Personal Property Taxes		.00	23.54
12100.2008	2008 Personal Property Taxes		.00	26.40
12100.2009	2009 Personal Property Taxes		.00	26.76
12100.2010	2010 Personal Property Taxes		15.38	54.62
12100.2011	2011 Personal Property Taxes		16.38	83,40
12100.2012	2012 Personal Property Taxes		20.03	66.17
12100.2013	2013 Personal Property Taxes		19.36	117.98
12100,2014	2014 Personal Property Taxes		18.93	136.72
12100,2015	2015 Personal Property Taxes		19.50	109.99
12100.2016	2016 Personal Property Taxes		19.40	294.19
12100.2017	2017 Personal Property Taxes		19.71	126.19
12100.2018	2018 Personal Property Taxes		25.61	388,98
12100.2019	2019 Personal Property Taxes		25.41	650.06
12100.2020	2020 Personal Property Taxes		313.54	2,112.45
12100.2021	2021 Personal Property Taxes		835,06	12,333.83
12100.2022	2022 Personal Property Taxes		6,874.49	382,578.89
31115.0	BOS Sale-Taxes		.00	842.36
37122.0	Fire District Deposit		8,780.63	69,592.30
37150.0	FDAT Distributions		3,648.33	400,469.26
38109.0	Interest on Investments St Treas		14,295.50	50,707.30
38113.0	Interest on Investments-Wells Fargo		4,326.38	13,337.55
90002.0	Interest Pd on Tax Roll Corrections		.00	(340.37)
91032.0	Warrants Redeemed		.00	(6,925.19)
91702.0	Transfer out		(859,978.27)	(23,646,932.56)
92185.0	Paying Agent Fees		.00	.00
	Walter State of the Control of the C	<b>Ending Balance:</b>	571,513.31	571,513.31



### Monthly Statement

Monthly !	Statement Detail		
Date Notes	Doc #	Amount	C/D
6060040000 Central Yavapai Fire Dist GF		Beginning Balance: 1,195,03	9.97
11100.2021 2021 Real Estate Taxes		Source Code Total: 8	85.53
06/29 Tax Distribution	0	85.53	С
11100.2022 2022 Real Estate Taxes		Source Code Total: 197,09	92.44
06/01 Tax Distribution	0	362,28	С
06/01 Tax Distribution	0	3,183.46	С
06/01 Tax Distribution	0	139.38	С
06/02 Tax Distribution	0	9,281.28	С
06/02 Tax Distribution	0	2,748.12	С
06/05 Tax Distribution	0	1,020.54	С
06/05 Tax Distribution	0	4,194.36	С
06/05 Tax Distribution	0	341.77	С
06/05 Tax Distribution	0	1,168.20	С
06/05 Tax Distribution	0	2,216.50	С
06/06 Tax Distribution	0	1,111.01	С
06/06 Tax Distribution	0	1,539.83	С
06/06 Tax Distribution	0	1,362.51	C
06/06 Tax Distribution	0	1,981.51	С
06/07 Tax Distribution	0	1,180.46	С
06/07 Tax Distribution	0	3,394.61	С
06/07 Tax Distribution	0	.25	С
06/08 Tax Distribution	0	828.11	C
06/08 Tax Distribution	0	9,718.68	C.
06/08 Tax Distribution	0	1,279.10	С
06/09 Tax Distribution	0	14,706.14	С
06/09 Tax Distribution	0	7.45	С
06/09 Tax Distribution	0	808.79	С
06/12 Tax Distribution	0	449.95	С
06/12 Tax Distribution	0	53,326.38	С
06/12 Tax Distribution	0	1,857.19	С
06/13 Tax Distribution	0	1,907.86	C
06/13 Tax Distribution	0	3,547.83	С
06/13 Tax Distribution	0	5,474.50	С
06/14 Tax Distribution	0	254.63	С
06/14 Tax Distribution	0	6,591.64	С
06/15 Tax Distribution	0	825.76	С
06/15 Tax Distribution	0	2,458.19	С
06/15 Tax Distribution	0	2,443.20	С
06/16 Tax Distribution	0	14,173.44	С
06/16 Tax Distribution	0	134.27	С



### Monthly Statement

0	216.91	С
		С
		C
		С
		С
		С
		С
		С
		С
		С
		С
		C
0		С
		С
0		С
0		С
0		С
.0		С
0		С
0		С
0		С
0		С
0	76.15	С
0	1,613.38	С
0	891.29	С
0	618.05	С
0	2,766.42	С
0	1,033.81	С
0	1,294.00	C
0	606.82	С
0	249.85	С
0	3,395.56	С
	Source Code Total:	15.38
0	15.38	С
	Source Code Total:	16.38
0	16.38	С
	Source Code Total:	20.0
0	1.68	С
0	18.35	С
	Source Code Total:	19.3
0	19.36	
	Source Code Total:	
	A MARINE WITH A STORY OF THE ST	
		0 189.89 0 3,586.71 0 3,586.71 0 10,912.12 0 80.71 0 440.42 0 976.46 0 7.58 0 743.91 0 2,290.49 0 2,325.40 0 265.03 0 721.53 0 1.09 0 170.93 0 270.96 0 2,651.21 0 122.54 0 407.25 0 1,682.10 0 327.02 0 76.15 0 1,613.38 0 891.29 0 618.05 0 2,766.42 0 1,033.81 0 1,294.00 0 606.82 0 249.85 0 3,395.56 Source Code Total: 0 16.38 Source Code Total: 0 1,683 Source Code Total:



### Monthly Statement

12100.2015 2015 Personal Property Taxes		Source Code Total:	
06/15 Tax Distribution	0	19.50	-
12100.2016 2016 Personal Property Taxes		Source Code Total:	19.40
06/15 Tax Distribution	0	19.40	
12100.2017 2017 Personal Property Taxes		Source Code Total:	19.71
06/15 Tax Distribution	0	19.71	С
12100.2018 2018 Personal Property Taxes		Source Code Total:	
06/15 Tax Distribution	0	19.64	С
06/28 Tax Distribution	0	5.97	
12100.2019 2019 Personal Property Taxes		Source Code Total:	25.41
06/15 Tax Distribution	0	19.40	С
06/28 Tax Distribution	0	6.01	С
12100.2020 2020 Personal Property Taxes		Source Code Total: 3	
06/15 Tax Distribution	0	19.09	С
06/26 Tax Distribution	0	228.73	С
06/26 Tax Distribution	0	10.73	
06/28 Tax Distribution	0	6.02	
06/28 Tax Distribution	0	10.16	
06/28 Tax Distribution	0	38.81	
12100,2021 2021 Personal Property Taxes		Source Code Total:	
06/01 Tax Distribution	0	2.19	-
06/06 Tax Distribution	0	18.85	-
06/08 Tax Distribution	0	62.44	
06/09 Tax Distribution	0	21.00	_
06/15 Tax Distribution	0	18.79	-
06/16 Tax Distribution	0	12.35	-
06/20 Tax Distribution	0	195.71	
06/21 Tax Distribution	0	49.22	-
06/26 Tax Distribution	0	10.77	-
06/27 Tax Distribution	0	35.57	
06/28 Tax Distribution	0	6.04	-
06/28 Tax Distribution	0	8.53	-
06/29 Tax Distribution	0	49.22	-
06/29 Tax Distribution	0	344.38	-
12100.2022 2022 Personal Property Taxes		Source Code Total: 6,	7
06/01 Tax Distribution	0	53.92	-
06/01 Tax Distribution	0	7.34	
06/06 Tax Distribution	0	112.70	
06/07 Tax Distribution	0	10.74	-
06/07 Tax Distribution	0	47.99	
06/08 Tax Distribution	0	6.94	
06/08 Tax Distribution	0	711.78	
06/08 Tax Distribution	0	11.60	) C



## Monthly Statement

06/00	Taux Distribution	0	813.42	C
	Tax Distribution	0	45.19	С
	Tax Distribution	0	32.28	С
	Tax Distribution	0	255.79	С
	Tax Distribution	0	163.26	С
	Tax Distribution	0	57.35	С
	Tax Distribution	0	47.48	С
	Tax Distribution	0	171.37	С
	Tax Distribution	0	9.92	С
	Tax Distribution	0	119.41	С
	Tax Distribution	0	327.26	С
	Tax Distribution	0	423.52	С
	Tax Distribution	0	489.49	С
	Tax Distribution	0	12.02	С
	Tax Distribution	0	19.64	С
	Tax Distribution	0	1,357.25	С
	Tax Distribution	0	233.79	С
	Tax Distribution	0	41.09	С
	. Tax Distribution	0	207.27	С
	Tax Distribution	0	400.80	С
	5 Tax Distribution	0	39.31	C
	Tax Distribution	0	6.13	С
	3 Tax Distribution	0	266.35	С
	3 Tax Distribution	0	130.24	С
	7 Tax Distribution	0	38.39	С
	Tax Distribution	0	203.46	С
	Tax Distribution	U	Source Code Total: 8,7	
	Fire District Deposit	Ö	5,124.13	C
	CYFD Check deposit 6-14-23	0	3,656.50	C
	Deposit	0	Source Code Total: 3,6	-
	FDAT Distributions		53.58	C
	1 Fire Dist Assistance Tax 0.139752	0	187.90	С
	2 Fire Dist Assistance Tax 0.139752	0	165.36	C
	5 Fire Dist Assistance Tax 0.139752	0	98.31	C
	6 Fire Dist Assistance Tax 0.139752	0	80.43	С
	7 Fire Dist Assistance Tax 0.139752	0	251.33	C
	8 Fire Dist Assistance Tax 0.139752	0	251.33	С
	9 Fire Dist Assistance Tax 0.139752	0	577.70	С
	2 Fire Dist Assistance Tax 0.139752	0		C
	3 Fire Dist Assistance Tax 0.139752	0	155.81	_
06/1	4 Fire Dist Assistance Tax 0.139752	0	117.11	C
06/1	5 Fire Dist Assistance Tax 0.139752	0	154.56	C
	6 Fire Dist Assistance Tax 0.139752	0	249,65	С
06/1	9 Fire Dist Assistance Tax 0.139752	.0	51.77	С



### Monthly Statement

06/20 Fire Dist Assistance Tax 0.139752	0	304.87	C
06/21 Fire Dist Assistance Tax 0.139752	0	55.60	C
06/22 Fire Dist Assistance Tax 0.139752	0	82.70	C
06/23 Fire Dist Assistance Tax 0.139752	0	123.15	С
06/26 Fire Dist Assistance Tax 0.139752	0	235,55	C
06/27 Fire Dist Assistance Tax 0.139752	0	89.51	С
06/28 Fire Dist Assistance Tax 0.139752	0	97.03	C
06/29 Fire Dist Assistance Tax 0.139752	0	201.78	C
06/30 Fire Dist Assistance Tax 0.139752	0	61.89	C
38109.0 Interest on Investments St Treas		Source Code Total: 14,29	95.50
06/26 Investment Interest	0	14,295.50	С
38113.0 Interest on Investments-Wells Fargo		Source Code Total: 4,3	26.38
06/26 Investment Interest	0	4,326.38	С
91702.0 Transfer out		Source Code Total: (859,97	78.27)
06/23 Transfer Request email per Karen, 6/23/23	0	(859,978.27)	D
	entral Yavapai Fire Di	ist GF Ending Balance: 571,5	13.31

### Bank Reconciliation Summary

For the Bank Statement ending: 6/30/2023

BANK CONTROL ID: CYFD - GENERAL FUND	DESC: GENERAL FUND	ACCOUNT NO: 1100
Beginning Balance:	06/01/23	\$1,195,039.97
Deposits and Credits:		\$236,451.61
Checks and Charges:		(\$859,978.27)
Adjustments:		\$0.00
Ending Balance Per Reconciliation:		\$571,513.31
Ending Balance Per Bank Statement:	06/30/23	\$571,513.31
* Outstanding Deposits and Credits:	06/30/23	\$0.00
* Outstanding Checks and Charges:	06/30/23	\$0.00
Ending Book Balance:	06/30/23	\$571,513.31

<sup>\*</sup> Outstanding amounts are all outstanding credits and charges dated prior or equal to the Reconciliation date.

7/11/23 4:38:28 PM

### **CENTRAL YAVAPAI FIRE DISTRICT**

Page: 1

BR Checks and Charges Cleared

For the Bank Statement ending: 6/30/23

CYFD	General Fund		General Fund			1100
Date	Document	Description		Module	Company	Amount
06/30/23	Cash With Yav Cty	Fire Authority Funding		GL	CYFD	\$859,978.27
			\$859,978.27			

7/11/23 4:38:41 PM

### **CENTRAL YAVAPAI FIRE DISTRICT**

Page: 1

BR Checks and Charges Outstanding

For the Bank Statement ending:

Date	Document	Description	Module	Company	Amount

TOTAL CHECKS AND CHARGES OUTSTANDING:

### BR Deposits and Credits Cleared

For the Bank Statement ending: 6/30/23

CYFD	General Fund	Gene	eral Fund		1100
Date	Document	Description	Module	Company	Amount
06/15/23	5151	Deposit	AR	CYFD	\$5,124.13
06/29/23	5152	Deposit	AR	CYFD	\$3,656.50
06/30/23	Cash With Yav Cty	Tax and Interest Revenue - Jun	GL	CYFD	\$227,670.98
			TOTAL DEPOSITS A	ND CREDITS CLEARED:	\$236,451.61

7/11/23 4:39:01 PM

### **CENTRAL YAVAPAI FIRE DISTRICT**

Page: 1

BR Deposits and Credits Outstanding

For the Bank Statement ending:

Date	Document	Description	Module	Company	Amount

TOTAL DEPOSITS AND CREDITS OUTSTANDING:

### Bank Reconciliation Register

Document Number	Date	BR Status	Void?	Description	Date Cleared	Amount				
MODULE: DEPOSITS FROM ACCOUNTS RECEIVABLE										
BANK CONTROL ID: CYFI	BANK CONTROL ID: CYFD - GENERAL FUND									
5151	06/15/23	Marked	No	Deposit	07/11/23	\$5,124.13				
5152	06/29/23	Marked	No	Deposit	07/11/23	\$3,656.50				
					SUB TOTAL FOR BANK:	\$8,780.63				
					TOTAL FOR MODULE:	\$8,780.63				
MODULE: JOURNAL ENT	RIES FROM GENE	ERAL LEDGER	?							
BANK CONTROL ID: CYFI	D - GENERAL FUND									
Cash With Yav Cty	06/30/23	Marked	No	Fire Authority Funding	07/11/23	\$859,978.27				
Cash With Yav Cty	06/30/23	Marked	No	Tax and Interest Revenue - Jun	07/11/23	\$227,670.98				
					SUB TOTAL FOR BANK:	\$1,087,649.25				
					TOTAL FOR MODULE:	\$1,087,649.25				

7/11/23 4:37:53 PM

### **CENTRAL YAVAPAI FIRE DISTRICT**

Page: 1

BR Adjustments Report

For the Bank Statement ending:

Date Document Description GL Account Offset Amt Adj. Amt

DOCUMENT:

ADJUSTMENT DOCUMENT "TOTAL:

TOTAL FOR ALL ADJUSTMENTS:

### Income Statement

(Original Budget to Actual Comparison) For the period of 6/1/2023 Through 6/30/2023

		Current Period		Year To Date					
	Account	Actual	Budget	Variance	%	Actual	Budget	Variance	%
Revenues									
Real Estate Tax	400000000	\$197,177.97	\$0.00	\$197,177.97	0.0%	\$22,568,241.98	\$22,943,481.00	\$(375,239.02)	(1.6)%
Personal Property Tax	410000000	8,222.80	0.00	8,222.80	0.0	399,130.17	0.00	399,130.17	0.0
Fire District Assistance Tax	420000000	3,648.33	0.00	3,648.33	0.0	400,469.26	400,000.00	469.26	0.1
Tax Revenue - Other	425000000	3,656.50	0.00	3,656.50	0.0	4,498.86	0.00	4,498.86	0.0
Cell Tower Lease Revenue	477500000	5,124.13	0.00	5,124.13	0.0	65,935.80	55,668.00	10,267.80	18.4
Interest Income-General Fund	490000000	18,621.88	0.00	18,621.88	0.0	64,044.85	0.00	64,044.85	0.0
Net Revenues	_	\$236,451.61	\$0.00	\$236,451.61	0.0 %	\$23,502,320.92	\$23,399,149.00	\$103,171.92	0.4 %
Personnel Expenses									
Fire Authority Funding	670010000	\$859,978.27	\$0.00	\$(859,978.27)	0.0%	\$23,646,932.56	\$23,300,649.00	\$(346,283.56)	(1.5)%
Total Personnel Expenses		\$859,978.27	\$0.00	\$(859,978.27)	0.0 %	\$23,646,932.56	\$23,300,649.00	\$(346,283.56)	(1.5)%
Service Expenses									
Audit & Accounting	640010000	\$0.00	\$0.00	\$0.00	0.0%	\$4,000.00	\$7,500.00	\$3,500.00	46.7%
Other Prof Services/Admin	640510000	0.00	0.00	0.00	0.0	0.00	85,000.00	85,000.00	100.0
Legal Services - Routine	641010000	0.00	0.00	0.00	0.0	1,035.00	5,000.00	3,965.00	79.3
Legal Services - Non-Routine	641010600	0.00	0.00	0.00	0.0	540.00	0.00	(540.00)	0.0
Fire Board Expenses	644110000	0.00	0.00	0.00	0.0	1,350.19	1,000.00	(350.19)	(35.0)
Misc/Admin	661010000	0.00	0.00	0.00	0.0	340.37	0.00	(340.37)	0.0
Total Service Expenses	_	\$0.00	\$0.00	\$0.00	0.0 %	\$7,265.56	\$98,500.00	\$91,234.44	92.6 %
Total Expenses		\$859,978.27		\$(859,978.27)	_	\$23,654,198.12	\$23,399,149.00	\$(255,049.12)	(1.1)%
Income (Loss) from Operations		\$(623,526.66)	\$0.00	\$(623,526.66)	0.0%	\$(151,877.20)	\$0.00	\$(151,877.20)	0.0%
Contingency									
Funded Contingency/Admin	780010000	\$0.00	\$0.00	\$0.00	0.0%	\$0.00	\$(20,000.00)	\$20,000.00	100.0%
• ,	_								
Total Contingency	_	\$0.00	\$0.00	\$0.00 	0.0 %	\$0.00	\$(20,000.00) 	\$20,000.00	100.0 %
Net Income (Loss)	_	\$(623,526.66)	\$0.00	\$(623,526.66)	0.0%	\$(151,877.20)	\$(20,000.00)	\$(131,877.20)	(659.4)%

Balance Sheet As of 6/30/2023

#### Assets

Current Assets		
Cash with Yavapai County	\$571,513.31	
Taxes Receivable	384,065.97	
Misc. Receivables	4,218.44	
Total Current Assets		\$959,797.72
Total Assets	_	\$959,797.72
Liabilities and N	Net Assets	
Current Liabilities		
Accounts Payable	\$2,048.00	
Deferred Revenue	281,731.05	
Total Current Liabilities		\$283,779.05
Total Liabilities		\$283,779.05
Net Assets		
Fund Balance	\$827,895.87	
Current Year Net Assets	(151,877.20)	
Total Net Assets		676,018.67
Total Liabilities and Net Assets	<u> </u>	\$959,797.72

### GL Account Ledger - Detail By Period

6/1/2023 through 6/30/2023

Batch	Journal	Entry #	Date	Job	Document	Description	Debits	Credits	Balance
1100.0.0.0	000		CASH WIT	TH YAVAPAI COU	NTY				\$1,195,039.97
5018	CR	1489616	06/15/23		3325061083	AT&T MOBILITY, LLC -	5,124.13	-	1,200,164.10
5020	CR	1489621	06/29/23		84642	Miscellaneous Income -	3,656.50	-	1,203,820.60
5019	Α	1489620	06/30/23		Cash With Yav Cty	Fire Authority Funding	-	859,978.27	343,842.33
5021	Α	1489623	06/30/23		Cash With Yav Cty	Tax and Interest Revenue - June, 2023	227,670.98	-	571,513.31
						CASH WITH YAVAPAI COUNTY TOTALS:	\$236,451.61	\$859,978.27	\$571,513.31
						_			
						TOTAL OF LEDGER:	\$236,451.61	\$859,978.27	\$571,513.31

#### GL Trial Balance Worksheet

For The Period of 6/1/2023 through 6/30/2023

#### Balances

Account	Description	Beginning	Debits	Credits	Ending	Adjustments
1100.0.0.000	Cash with Yavapai County	\$1,195,039.97	\$236,451.61	\$859,978.27	\$571,513.31	
	TOTALS:	\$1,195,039.97	\$236,451.61	\$859,978.27	\$571,513.31	

<sup>\*</sup> Inactive accounts are marked and appear in grey.

### **CENTRAL YAVAPAI FIRE DISTRICT BOND DEBT SERVICE BANK RECONCILIATION JUNE, 2023**

Reconciliation:		<b>Bank Statement Balance</b>	e:	
Beginning Balance:	\$ 1,413,889.60	Balance Per Bank:	\$	117,829.32
Tax Revenue:	\$ 12,351.01	Outstanding Charges:	\$	-
Interest Revenue:	\$ 8,393.47	Outstanding Deposits:	\$	-
Other: Interest Pmts Srs 2013 Srs 2018	\$ (61,804.76)			
Other: Principle Pmts Srs 2013 Srs 2018	\$ (1,255,000.00)			
Ending Balance:	\$ 117,829.32	Ending Balance:	\$	117,829.32
Difference Between Balances:	\$ 0.00			

<b>Deposits Per Bank Stateme</b>	nt:	
Real Estate Taxes:	\$	11,845.51
Personal Property Taxes:	\$	505.50
Interest Income:	\$	8,393.47
Ending Balance:	\$	20,744.48

Scott Freitag Digitally signed by Scott Freitag Date: 2023.07.14 18:29:49

**Reconciliation Approved By:** 

Scott Freitag, Fire Chief

**Reconciliation Reviewed By:** 

Dave Tharp Date: 2023.07.13 16:17:59

Digitally signed by Dave Tharp

David Tharp, Assistant Chief of Administration

Karen Mauldin Digitally signed by Karen Mauldin Date: 2023.07.12 11:42:55 -07'00'

**Reconciliation Prepared By:** 

Karen Mauldin, Finance Manager

### CENTRAL YAVAPAI FIRE DISTRICT BOND DEBT FUND - JUNE 2023

\$ 20,744.48	
\$	
\$ 8,393.47	
\$ 505.50	
\$ 11,845.51	
\$ \$ \$	\$ 505.50 \$ 8,393.47 \$ -



### Monthly Statement

Date Range: 6/1/2023 to 6/30/2023

Central Yavapai Fire Dist BDS

Fund: 6060240000

8603 E EASTRIDGE RD STE A PRESCOTT VALLEY, AZ 86314

Account	Period	YTD		1
6060240000	Central Yavapai Fire Di	st BDS		
Begin Balance:	1,413,889.60	96,527.25		
Income:	20,744.48	1,400,503.54		
LOC Advance:	.00	.00		
Expense:	(1,316,804.76)	(1,379,201.47)	LOC:	.00.
LOC Payments:	.00	.00	Warrants Outstanding:	.00.
Cash Balance:		117,829.32	End:	117,829.32



### Monthly Statement

		ment Summary	MTDAmount	YTDAmount
Source (	Code Description			
6060240000 Cen	tral Yavapai Fire Dist BDS	Beginning Balance:	1,413,889.60	96,527.25
11100.2010	2010 Real Estate Taxes		.00	.31
11100.2011	2011 Real Estate Taxes		.00	1000
11100.2012	2012 Real Estate Taxes		.00	7.00
11100.2013	2013 Real Estate Taxes		.00	
11100.2014	2014 Real Estate Taxes		.00	
11100.2015	2015 Real Estate Taxes		.00.	
11100.2016	2016 Real Estate Taxes		.00	
11100.2017	2017 Real Estate Taxes		.00	
11100.2018	2018 Real Estate Taxes		.00	100000
11100.2019	2019 Real Estate Taxes		.00	
11100.2020	2020 Real Estate Taxes		.00	
11100.2021	2021 Real Estate Taxes		5.31	
11100.2022	2022 Real Estate Taxes		11,840.20	
12100.2007	2007 Personal Property Taxes		.00	
12100.2008	2008 Personal Property Taxes		.00	
12100.2009	2009 Personal Property Taxes		.00	
12100.2010	2010 Personal Property Taxes		1,70	
12100.2011	2011 Personal Property Taxes		1.96	
12100.2012	2012 Personal Property Taxes		2.41	
12100.2013	2013 Personal Property Taxes		2.36	
12100.2014	2014 Personal Property Taxes		1.99	
12100.2015	2015 Personal Property Taxes		1.96	
12100,2016	2016 Personal Property Taxes		1.80	
12100.2017	2017 Personal Property Taxes		1.69	
12100.2018	2018 Personal Property Taxes		2,03	
12100,2019	2019 Personal Property Taxes		1.81	
12100.2020	2020 Personal Property Taxes		20.88	140.70
12100.2021	2021 Personal Property Taxes		51.91	
12100.2022	2022 Personal Property Taxes		413.00	
31115.0	BOS Sale-Taxes		.00	
38109.0	Interest on Investments St Treas		6,443.43	
38113.0	Interest on Investments-Wells Fargo		1,950.04	
90002.0	Interest Pd on Tax Roll Corrections		.00	
92185.0	Paying Agent Fees		.00	
92190.0	Bond Interest Payment		(61,804.76	
92195.0	Bond Redemption Payment		(1,255,000.00	(1,255,000,00
92195.0	Bond Redemption Payment	Ending Balance:		



## Monthly Statement

Monthly 5	Statement Detail		
Date Notes	Doc #	Amount	C/D
6060240000 Central Yavapai Fire Dist BDS		Beginning Balance: 1,413,88	9.60
11100.2021 2021 Real Estate Taxes		Source Code Total:	5.31
06/29 Tax Distribution	0	5.31	С
11100.2022 2022 Real Estate Taxes		Source Code Total: 11,84	40.20
06/01 Tax Distribution	0	21.76	C
06/01 Tax Distribution	0	191.25	С
06/01 Tax Distribution	0	8.37	С
06/02 Tax Distribution	0	557.40	С
06/02 Tax Distribution	0	165.09	C
06/05 Tax Distribution	0	61.32	С
06/05 Tax Distribution	0	251,96	С
06/05 Tax Distribution	0	20.53	С
06/05 Tax Distribution	0	70.18	С
06/05 Tax Distribution	0	133.16	С
06/06 Tax Distribution	0	66.75	С
06/06 Tax Distribution	0	92.52	С
06/06 Tax Distribution	0	81.86	С
06/06 Tax Distribution	0	119.05	С
06/07 Tax Distribution	0	70.92	С
06/07 Tax Distribution	0	203.94	С
06/07 Tax Distribution	0	.02	С
06/08 Tax Distribution	0	49.74	С
06/08 Tax Distribution	0	583.85	С
06/08 Tax Distribution	0	76.84	С
06/09 Tax Distribution	0	883.46	С
06/09 Tax Distribution	0	.45	С
06/09 Tax Distribution	0	48.58	С
06/12 Tax Distribution	0	27.04	С
06/12 Tax Distribution	0	3,203.59	С
06/12 Tax Distribution	0	111.58	C
06/13 Tax Distribution	0	114.61	C
06/13 Tax Distribution	0	213.14	С
06/13 Tax Distribution	0	328.89	С
06/14 Tax Distribution	0	15.30	С
06/14 Tax Distribution	0	395.98	С
06/15 Tax Distribution	0	49.60	С
06/15 Tax Distribution	0	147.67	С
06/15 Tax Distribution	0	146.78	С
06/16 Tax Distribution	0	851.42	С
06/16 Tax Distribution	0	8.07	C



## Monthly Statement

06/10	Tax Distribution	0	13.03	C
	Tax Distribution	0	11.41	C
		0	8.27	С
	Tax Distribution Tax Distribution	0	215.48	С
The second second		0	655.57	С
	Tax Distribution	0	4.85	С
	Tax Distribution	0	26.46	С
	Tax Distribution	0	58.66	C
	Tax Distribution	0	.46	С
	Tax Distribution	0	44.69	С
	Tax Distribution	0	137.61	С
	Tax Distribution	0	139.70	С
	Tax Distribution	0	15.92	С
	Tax Distribution		43.36	C
	Tax Distribution	0	.07	C
	Tax Distribution	0	10.27	С
	Tax Distribution	0	16.29	С
	Tax Distribution	0	159.26	С
	Tax Distribution	0	7.36	С
	Tax Distribution	0	24.47	С
06/27	Tax Distribution	0	101.05	С
06/27	Tax Distribution	0	19.65	С
	Tax Distribution	0	22.03	С
06/27	Tax Distribution	0	4.57	C
06/28	Tax Distribution	0	96.93	
06/28	Tax Distribution	0	53.54	С
06/28	Tax Distribution	0	37.12	С
06/29	Tax Distribution	0	166,19	С
06/29	Tax Distribution	0	62.10	С
06/29	Tax Distribution	0	77.75	С
06/29	Tax Distribution	0	36.45	С
06/30	Tax Distribution	0	15.01	С
06/30	Tax Distribution	0	203.98	С
2100.20	10 2010 Personal Property Taxes		Source Code Total	
06/15	Tax Distribution	0	1.70	С
2100.20	11 2011 Personal Property Taxes		Source Code Total	
06/15	Tax Distribution	0	1.96	С
2100.20	12 2012 Personal Property Taxes		Source Code Total	
	7 Tax Distribution	0	.20	С
	Tax Distribution	0	2.21	С
	13 2013 Personal Property Taxes		Source Code Total	: 2.36
_	5 Tax Distribution	0	2.36	С
	14 2014 Personal Property Taxes		Source Code Total	
	5 Tax Distribution	0	1.99	C



## Monthly Statement

12100.2015 2015 Personal Property Taxes		Source Code Total:	1.96
06/15 Tax Distribution	0	1.96	С
12100.2016 2016 Personal Property Taxes		Source Code Total:	1.80
06/15 Tax Distribution	0	1.80	С
12100.2017 2017 Personal Property Taxes		Source Code Total:	1.69
06/15 Tax Distribution	0	1.69	С
12100.2018 2018 Personal Property Taxes		Source Code Total:	2.03
06/15 Tax Distribution	0	1.56	С
06/28 Tax Distribution	0	.47	С
12100.2019 2019 Personal Property Taxes		Source Code Total:	1.81
06/15 Tax Distribution	0	1,38	С
06/28 Tax Distribution	0	.43	С
12100.2020 2020 Personal Property Taxes		Source Code Total: 2	20.88
06/15 Tax Distribution	0	1.27	С
06/26 Tax Distribution	0	15.23	С
06/26 Tax Distribution	0	.71	С
06/28 Tax Distribution	0	.40	C
06/28 Tax Distribution	0	.68	С
06/28 Tax Distribution	0	2.59	С
12100.2021 2021 Personal Property Taxes		Source Code Total:	51.91
06/01 Tax Distribution	0	.14	С
06/06 Tax Distribution	0	1.17	С
06/08 Tax Distribution	0	3.88	С
06/09 Tax Distribution	0	1.30	С
06/15 Tax Distribution	0	1.17	С
06/16 Tax Distribution	0	.77	С
06/20 Tax Distribution	0	12.17	С
06/21 Tax Distribution	0	3.06	С
06/26 Tax Distribution	0	.67	С
06/27 Tax Distribution	0	2.21	С
06/28 Tax Distribution	0	,38	С
06/28 Tax Distribution	0	,53	С
06/29 Tax Distribution	0	3.06	С
06/29 Tax Distribution	0	21.40	С
12100.2022 2022 Personal Property Taxes		Source Code Total: 4	13.00
06/01 Tax Distribution	0	3.24	C
06/01 Tax Distribution	0	.44	С
06/06 Tax Distribution	0	6.77	С
06/07 Tax Distribution	0	.64	С
06/07 Tax Distribution	0	2.89	С
06/08 Tax Distribution	0	.42	С
06/08 Tax Distribution	0	42.76	С
06/08 Tax Distribution	0	.70	С

### Bank Reconciliation Summary

For the Bank Statement ending: 6/30/2023

BANK CONTROL ID: CYFDA - CASH/BOND BUILDING FUND		DESC: CASH/BOND BUILDING FUND	ACCOUNT NO: 1100
Beginning Balance:	06/01/23		\$1,413,889.60
Deposits and Credits:			\$20,744.48
Checks and Charges:			(\$1,316,804.76)
Adjustments:			\$0.00
Ending Balance Per Reconciliation:		<del>-</del>	\$117,829.32
Ending Balance Per Bank Statement:	06/30/23		\$117,829.32
* Outstanding Deposits and Credits:	06/30/23		\$0.00
* Outstanding Checks and Charges:	06/30/23		\$0.00
Ending Book Balance:	06/30/23	<del>-</del>	\$117,829.32

<sup>\*</sup> Outstanding amounts are all outstanding credits and charges dated prior or equal to the Reconciliation date.



## Monthly Statement

06/09 Tax Distribution	0	48.87	С
06/09 Tax Distribution	0	2.71	С
06/09 Tax Distribution	0	1.94	С
06/12 Tax Distribution	0	15.37	С
06/13 Tax Distribution	0	9.80	С
06/13 Tax Distribution	0	3,45	C
06/14 Tax Distribution	0	2.85	С
06/14 Tax Distribution	0	10.29	С
06/14 Tax Distribution	0	.60	С
06/14 Tax Distribution	0	7.17	С
06/15 Tax Distribution	0	19.66	C
06/15 Tax Distribution	0	25.44	С
06/15 Tax Distribution	0	29.40	С
06/16 Tax Distribution	0	.72	С
06/16 Tax Distribution	0	1.18	С
06/20 Tax Distribution	0	81.54	С
06/20 Tax Distribution	0	14.05	С
06/21 Tax Distribution	0	2.47	С
06/22 Tax Distribution	0	12.45	С
06/26 Tax Distribution	0	24.08	С
06/26 Tax Distribution	0	2.37	С
06/28 Tax Distribution	0	.37	С
06/28 Tax Distribution	0	16.01	С
06/29 Tax Distribution	0	7.82	С
06/29 Tax Distribution	0	2.31	C
06/30 Tax Distribution	0	12.22	С
38109.0 Interest on Investments St Treas		Source Code Total: 6,4	43,43
06/26 Investment Interest	0	6,443.43	Ç
38113.0 Interest on Investments-Wells Fargo		Source Code Total: 1,9	50.04
06/26 Investment Interest	0	1,950.04	С
92190.0 Bond Interest Payment		Source Code Total: (61,80	4.76)
06/28 CYFD 2013 BDS pmnt due 7/1/23	0	(130.76)	D
06/28 CYFD 2013 BDS pmnt due 7/1/23	0	(23,806.50)	D
06/28 CYFD 2018 BDS Pmnt due 7/1/23	0	(37,867.50)	D
92195.0 Bond Redemption Payment		Source Code Total: (1,255,00	00.00)
06/28 CYFD 2013 BDS pmnt due 7/1/23	0	(875,000.00)	D
06/28 CYFD 2018 BDS Pmnt due 7/1/23	0	(380,000.00)	D

### BR Checks and Charges Cleared

For the Bank Statement ending: 6/30/23

CYFDA	Cash/Bond Building Fund		n/Bond Building Fund		1100
Date	Document	Description	Module	Company	Amount
06/30/23	Cash With Yav Cty	Principle Payment - Srs 2013 S	GL	CYFBDS	\$1,255,000.00
06/30/23	Cash With Yav Cty	Interest Payments - Srs 2013 S	GL	CYFBDS	\$61,674.00
06/30/23	Cash With Yav Cty	Interest Overpayment - June, 2	GL	CYFBDS	\$130.76
			TOTAL CHECKS AN	D CHARGES CLEARED:	\$1,316,804.76

7/12/23 11:29:41 AM

### Central Yavapai Fire Bond Debt Service

Page: 1

BR Checks and Charges Outstanding

For the Bank Statement ending:

Date	Document	Description	Module	Company	Amount

TOTAL CHECKS AND CHARGES OUTSTANDING:

Page: 1

BR Deposits and Credits Cleared

For the Bank Statement ending: 6/30/23

CYFDA	Cash/Bond Building Fund		Cash/Bond Building Fund			1100
Date	Document	Description		Module	Company	Amount
06/30/23	Cash With Yav Cty	Tax and Interest Revenue - Jun		GL	CYFBDS	\$20,744.48
			TOTAL D	EPOSITS AI	ND CREDITS CLEARED:	\$20.744.48

7/12/23 11:29:56 AM

### Central Yavapai Fire Bond Debt Service

Page: 1

BR Deposits and Credits Outstanding

For the Bank Statement ending:

Date	Document	Description	Module	Company	Amount

TOTAL DEPOSITS AND CREDITS OUTSTANDING:

### Bank Reconciliation Register

Document Number	Date	BR Status	Void?	Description	Date Cleared	Amount			
MODULE: JOURNAL ENTRIES FROM GENERAL LEDGER									
BANK CONTROL ID: CYFE	A - CASH/BOND B	UILDING FUND							
Cash With Yav Cty	06/30/23	Marked	No	Tax and Interest Revenue - Jun	07/12/23	\$20,744.48			
Cash With Yav Cty	06/30/23	Marked	No	Principle Payment - Srs 2013 S	07/12/23	\$1,255,000.00			
Cash With Yav Cty	06/30/23	Marked	No	Interest Payments - Srs 2013 S	07/12/23	\$61,674.00			
Cash With Yav Cty	06/30/23	Marked	No	Interest Overpayment - June, 2	07/12/23	\$130.76			
					SUB TOTAL FOR BANK:	\$1,337,549.24			
					TOTAL FOR MODULE:	\$1,337,549.24			

7/12/23 11:29:21 AM

### Central Yavapai Fire Bond Debt Service

Page: 1

BR Adjustments Report For the Bank Statement ending:

 Date
 Document
 Description
 GL Account
 Offset Amt
 Adj. Amt

DOCUMENT:

ADJUSTMENT DOCUMENT "TOTAL:

TOTAL FOR ALL ADJUSTMENTS:

### Central Yavapai Fire Bond Debt Service

**Balance Sheet** As of 6/30/2023

#### Assets

Current Assets		
Cash / Bond Debt Service	\$117,829.32	
Property Tax Receivable	25,732.74	
Deferred Revenue - Prop Tax	(17,510.05)	
Total Current Assets	\$126,052	2.01
Total Assets	\$126,052	2.01
Net Assets		
Retained Earnings	\$104,749.94	
Current Year Net Assets	21,302.07	
Total Net Assets	126,052	2.01
Total Liabilities and Net Assets	\$126,052	2.01

Income Statement

(Original Budget to Actual Comparison) For the period of 6/1/2023 Through 6/30/2023

		Current Period				Year To Date			
	Account	Actual	Budget	Variance	%	Actual	Budget	Variance	%
Revenues									
Tax Revenue-Other	435000	\$0.00	\$0.00	\$0.00	0.0%	\$52.34	\$0.00	\$52.34	0.0%
Net Revenues		\$0.00	\$0.00	\$0.00	0.0 %	\$52.34	\$0.00	\$52.34	0.0 %
General & Administrative Expenses									
Bond Debt Service Principal Payment	600000	\$1,255,000.00	\$0.00	\$(1,255,000.00)	0.0%	\$1,255,000.00	\$0.00	\$(1,255,000.00)	0.0%
Bond Debt Service Interest Expense	610000	61,804.76	0.00	(61,804.76)	0.0	123,501.47	0.00	(123,501.47)	0.0
Professional Services	640500	0.00	0.00	0.00	0.0	700.00	0.00	(700.00)	0.0
Total General & Administrative Exp	enses	\$1,316,804.76	\$0.00	\$(1,316,804.76)	0.0 %	\$1,379,201.47	\$0.00	\$(1,379,201.47)	0.0 %
Total Expenses		\$1,316,804.76		\$(1,316,804.76)	_	\$1,379,201.47		\$(1,379,201.47)	
Income (Loss) from Operation	ıs	\$(1,316,804.76)	\$0.00	\$(1,316,804.76)	0.0%	\$(1,379,149.13)	\$0.00	\$(1,379,149.13)	0.0%
Other Income (Expense)									
Bond Debt Service Tax Revenue	420000	\$12,351.01	\$0.00	\$12,351.01	0.0%	\$1,380,380.35	\$0.00	\$1,380,380.35	0.0%
Bond Debt Service Interest Revenue	430000	8,393.47	0.00	8,393.47	0.0	20,070.85	0.00	20,070.85	0.0
Total Other Income (Expense)		\$20,744.48	\$0.00	\$20,744.48	0.0 %	\$1,400,451.20	\$0.00	\$1,400,451.20	0.0 %
Net Income (Loss)		\$(1,296,060.28)	\$0.00	\$(1,296,060.28)	0.0%	\$21,302.07	\$0.00	\$21,302.07	0.0%

### GL Account Ledger - Detail By Period 6/1/2023 through 6/30/2023

Batch	Journal	Entry #	Date	Job	Document	Description	Debits	Credits	Balance
1100.00			CASH / B	OND DEBT SE	RVICE				\$1,413,889.60
299	R	994	06/30/23		Cash With Yav Cty	Tax and Interest Revenue - June, 2023	20,744.48	-	1,434,634.08
300	Α	1000	06/30/23		Cash With Yav Cty	Principle Payment - Srs 2013 Srs 2018	-	1,255,000.00	179,634.08
301	Α	1003	06/30/23		Cash With Yav Cty	Interest Payments - Srs 2013 Srs 2018	-	61,674.00	117,960.08
302	Α	1005	06/30/23		Cash With Yav Cty	Interest Overpayment - June, 2023	-	130.76	117,829.32
						CASH / BOND DEBT SERVICE TOTALS:	\$20,744.48	\$1,316,804.76	\$117,829.32
						_			
						TOTAL OF LEDGER:	\$20,744.48	\$1,316,804.76	\$117,829.32

### GL Trial Balance Worksheet

For The Period of 6/1/2023 through 6/30/2023

#### Balances

Account	Description	Beginning	Debits	Credits	Ending	Adjustments
1100.00	Cash / Bond Debt Service	\$1,413,889.60	\$20,744.48	\$1,316,804.76	\$117,829.32	
	TOTAL	S: \$1,413,889.60	\$20,744.48	\$1,316,804.76	\$117,829.32	

<sup>\*</sup> Inactive accounts are marked and appear in grey.

### **CENTRAL YAVAPAI FIRE DISTRICT GENERAL FUND BANK RECONCILIATION JULY, 2023**

Reconciliation:	
Beginning Balance:	\$ 571,513.31
Fire District Deposits:	\$ 5,124.13
Tax Revenue:	\$ 52,080.72
Interest Revenue:	\$ 3,986.12
Transfer Out: Fire Authority Funding	\$ (236,451.61)
Checks and Charges:	\$ (838.11)
Other:	\$ -
Ending Balance:	\$ 395,414.56

Bank Statement Balance:	
Balance Per Bank:	\$ 395,414.56
Outstanding Checks:	\$ -
Outstanding Deposits:	\$ -

Difference Retween Ralances:	¢	_

Ending Balance:	\$ 395,414.56		

G/L Ending Balance: \$ 395,414.56

395,414.56

\$

Deposits Per Bank Statement:	
Real Estate Taxes:	\$ 45,718.88
Personal Property Taxes:	\$ 5,216.83
Fire District Assistance Tax:	\$ 1,145.01
Interest Income:	\$ 3,986.12
Fire District Deposits:	\$ 5,124.13
Outstanding Deposits:	\$ -
Other:	\$ -
Other:	\$ -

Bank Reconciliation Register:		
Checks From Accounts Payable:	\$	838.11
Other: GL JE Fire Authority Funding	\$	236,451.61
Other:	\$	-
Total:	\$	237,289.72
Deposits From Accounts Receivable: Other: GL JE Tax Revenue:	\$ \$	5,124.13 56,066.84
Ending Balance:	\$	61,190.97

**Reconciliation Approved By:** 

**Ending Balance:** 

Scott Freitag Digitally signed by Scott Freitag Date: 2023.08.15 06:53:34 -07'00'

61,190.97

Scott Freitag, Fire Chief

Cody Rose Date: 2023.08.14 08:49:06 -07'00'

**Reconciliation Reviewed By:** 

Cody Rose, Chief of Planning and Logistics

Karen Mauldin Date: 2023.08.08 16:32:22 -07'00'

**Reconciliation Prepared By:** 

Karen Mauldin, Finance Manager

# CENTRAL YAVAPAI FIRE DISTRICT GENERAL FUND Tax Collection Data

Total Levy \$16,2  Month Coll  July  %	17-18 82,904 ected \$47,993 0.295% 0.2947%	FY 18-19 \$16,529,780 Collected \$48,809 0.295%	FY 19-20 \$17,960,663 Collected \$53,398	FY 20-21 \$19,423,017 Collected	FY 21-22 \$21,044,253 Collected	FY 22-23 \$22,943,481 Collected	FY 23-24 \$25,704,360
Month Coll July %	ected \$47,993 0.295%	Collected \$48,809	Collected	Collected			
July %	\$47,993 0.295%	\$48,809			Collected	Callastad	
%	0.295%	,	\$53,398			Collected	Collected
		0.295%		\$113,844	\$91,719	\$79,538	\$50,936
% To Date	0.2947%		0.297%	0.586%	0.436%	0.347%	0.198%
		0.2953%	0.2973%	0.5861%	0.4358%	0.3467%	0.1982%
August	\$25,442	\$29,028	\$18,645	\$21,440	\$30,145	\$22,797	\$0
%	0.156%	0.176%	0.104%	0.110%	0.143%	0.099%	0.000%
% To Date	0.4510%	0.4709%	0.4011%	0.6965%	0.5791%	0.4460%	0.1982%
September \$	768,730	\$136,335	\$151,569	\$38,040	\$272,297	\$235,478	\$0
%	4.721%	0.825%	0.844%	0.196%	1.294%	1.026%	0.000%
% To Date	5.1721%	1.2957%	1.2450%	0.8924%	1.8730%	1.4724%	0.1982%
October \$6,	179,209	\$6,735,649	\$7,842,869	\$7,733,468	\$8,922,036	\$9,527,769	\$0
%	37.949%	40.749%	43.667%	39.816%	42.397%	41.527%	0.000%
% To Date 4	3.1211%	42.0442%	44.9119%	40.7084%	44.2696%	42.9995%	0.1982%
November \$1	,286,322	\$2,208,068	\$1,675,932	\$2,373,821	\$2,237,664	\$2,604,225	\$0
%	7.900%	13.358%	9.331%	12.222%	10.633%	11.351%	0.000%
% To Date 5	1.0210%	55.4024%	54.2431%	52.9301%	54.9027%	54.3501%	0.1982%
December \$	987,194	\$1,064,960	\$1,336,392	\$1,753,590	\$1,651,663	\$1,891,266	\$0
%	6.0628%	6.4427%	7.4407%	9.0284%	7.8485%	8.2432%	0.0000%
% To Date 5	7.0837%	61.8450%	61.6837%	61.9585%	62.7512%	62.5933%	0.1982%
January \$	609,745	\$416,757	\$428,512	\$450,460	\$783,026	\$821,982	\$0
%	3.7447%	2.5212%	2.3858%	2.3192%	3.7209%	3.5826%	0.0000%
% To Date 6	0.8284%	64.3663%	64.0696%	64.2777%	66.4721%	66.1759%	0.1982%
February \$	350,747	\$328,790	\$452,992	\$306,355	\$262,589	\$295,840	\$0
%	2.1541%	1.9891%	2.5221%	1.5773%	1.2478%	1.2894%	0.0000%
% To Date 6	2.9825%	66.3554%	66.5917%	65.8550%	67.7199%	67.4653%	0.1982%
March \$	629,128	\$657,391	\$623,229	\$520,420	\$466,650	\$593,298	\$0
%	3.8637%	3.9770%	3.4700%	2.6794%	2.2175%	2.5859%	0.0000%
% To Date 6	6.8462%	70.3324%	70.0617%	68.5344%	69.9373%	70.0512%	0.1982%
April \$3,	414,235	\$3,987,889	\$4,164,352	\$4,734,267	\$5,079,814	\$5,852,444	\$0
% 2	0.9682%	24.1255%	23.1860%	24.3745%	24.1387%	25.5081%	0.0000%
% To Date 8	7.8145%	94.4579%	93.2476%	92.9089%	94.0761%	95.5593%	0.1982%
May 5	\$813,680	\$695,530	\$837,799	\$840,183	\$919,524	\$837,336	\$0
%	4.9971%	4.2077%	4.6646%	4.3257%	4.3695%	3.6496%	0.0000%
% To Date 9	2.8116%	98.6656%	97.9123%	97.2346%	98.4455%	99.2089%	0.1982%
June \$	187,184	\$220,679	\$201,547	\$325,848	\$366,962	\$205,401	\$0
%	1.1496%	1.3350%	1.1222%	1.6776%	1.7438%	0.8952%	0.0000%
% To Date 9	3.9612%	100.0006%	99.0344%	98.9122%	100.1893%	100.1041%	0.1982%
TOTALS \$15,	299,608	\$16,529,886	\$17,787,237	\$19,211,735	\$21,084,089	\$22,967,372	\$50,936
Delinquency	6.0388%	-0.0006%	0.9656%	1.0878%	-0.1893%	-0.1041%	99.8018%

# CENTRAL YAVAPAI FIRE DISTRICT GENERAL FUND FDAT Collection Data

	FY 17-18	FY 18-19	FY 19-20	FY 20-21	FY 21-22	FY 22-23	FY 23-24
Total Levy	\$333,290	\$333,290	\$366,547	\$400,000	\$400,000	\$400,000	\$400,000
Month	Collected	Collected	Collected	Collected	Collected	Collected	Collected
July	\$1,630	\$1,238	\$1,475	\$2,769	\$1,871	\$2,011	\$1,145
%	0.489%	0.371%	0.403%	0.692%	0.468%	0.503%	0.286%
% To Date	0.4890%	0.3715%	0.4025%	0.6923%	0.4677%	0.5026%	0.2863%
August	\$534	\$707	\$1,109	\$662	\$1,498	\$575	\$0
%	0.160%	0.212%	0.303%	0.166%	0.375%	0.144%	0.000%
% To Date	0.6491%	0.5835%	0.7050%	0.8579%	0.8422%	0.6465%	0.2863%
September	\$12,654	\$3,182	\$7,941	\$879	\$4,669	\$4,994	\$0
%	3.797%	0.955%	2.166%	0.220%	1.167%	1.249%	0.000%
% To Date	4.4456%	1.5383%	2.8713%	1.0777%	2.0095%	1.8950%	0.2863%
October	\$93,081	\$139,813	\$459,768	\$160,480	\$159,909	\$157,752	\$0
%	27.928%	41.949%	125.432%	40.120%	39.977%	39.438%	0.000%
% To Date	32.3735%	43.4876%	128.3035%	41.1979%	41.9866%	41.3329%	0.2863%
November	\$74,651	\$59,861	\$128,454	\$48,339	\$52,249	\$55,107	\$0
%	22.3983%	17.9606%	35.0443%	12.0848%	13.0622%	13.7768%	0.0000%
% To Date	54.7717%	61.4482%	163.3478%	53.2826%	55.0488%	55.1097%	0.2863%
December	\$21,663	\$25,413	(\$344,794)	\$39,219	\$35,029	\$35,365	\$0
%	6.4997%	7.6250%	-94.0656%	9.8048%	8.7572%	8.8413%	0.0000%
% To Date	61.2715%	69.0732%	69.2822%	63.0874%	63.8060%	63.9510%	0.2863%
January	\$11,312	\$11,149	\$11,446	\$12,625	\$15,294	\$14,833	\$0
%	3.3939%	3.3450%	3.1227%	3.1562%	3.8235%	3.7081%	0.0000%
% To Date	64.6654%	72.4183%	72.4049%	66.2436%	67.6294%	67.6591%	0.2863%
February	\$8,056	\$7,409	\$10,419	\$6,657	\$5,785	\$5,943	\$0
%	2.417%	2.223%	2.842%	1.664%	1.446%	1.486%	0.000%
% To Date	67.0825%	74.6413%	75.2473%	67.9079%	69.0756%	69.1450%	0.2863%
March	\$12,174	\$13,713	\$13,361	\$10,897	\$8,259	\$8,963	\$0
%	3.6528%	4.1143%	3.6452%	2.7242%	2.0646%	2.2407%	0.0000%
% To Date	70.7354%	78.7556%	78.8925%	70.6320%	71.1403%	71.3856%	0.2863%
April	\$63,209	\$79,859	\$85,315	\$88,842	\$89,498	\$93,760	\$0
%	18.9651%	23.9607%	23.2754%	22.2104%	22.3745%	23.4400%	0.0000%
% To Date	89.7005%	102.7163%	102.1679%	92.8424%	93.5148%	94.8256%	0.2863%
May	\$23,731	\$18,881	\$21,832	\$19,620	\$19,623	\$17,519	\$0
%	7.1201%	5.6650%	5.9561%	4.9050%	4.9058%	4.3797%	0.0000%
% To Date	96.8206%	108.3813%	108.1240%	97.7475%	98.4206%	99.2052%	0.2863%
June	\$5,094	\$5,726	\$4,474	\$6,987	\$6,978	\$3,648	\$0
%	1.5285%	1.7181%	1.2206%	1.7468%	1.7445%	0.9121%	0.0000%
% To Date	98.3491%	110.0994%	109.3446%	99.4943%	100.1651%	100.1173%	0.2863%
TOTALS	\$327,788	\$366,950	\$400,799	\$397,977	\$400,660	\$400,469	\$1,145
Delinquency	1.6509%	-10.0994%	-9.3446%	0.5057%	-0.1651%	-0.1173%	99.7137%
	100.0000%	100.0000%	100.0000%	100.0000%	100.0000%	100.0000%	100.0000%



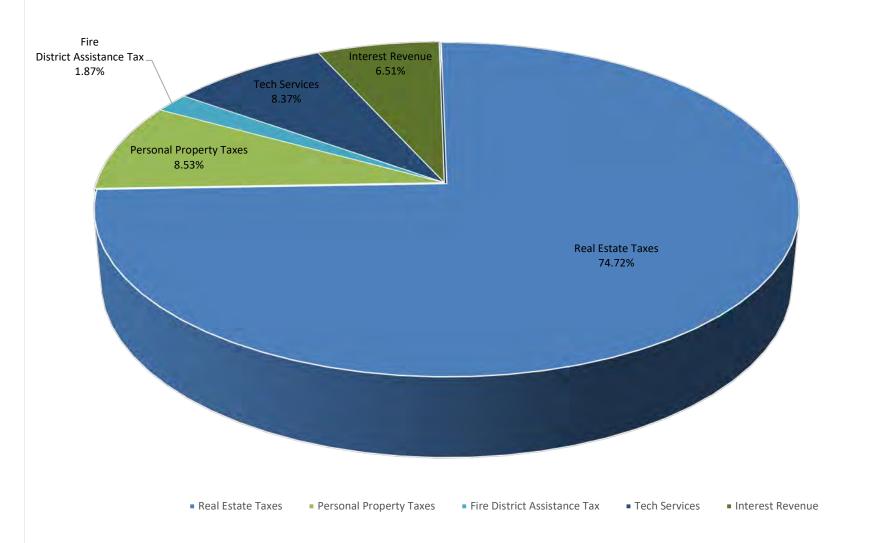
2023 - 2024 Cash Flow by Month: JULY

	Actual						Projected					
	July	Aug.	Sept.	Oct.	Nov.	Dec.	Jan.	Feb.	March	April	May	June
Revenues:												
Property Taxes	50,936	2,142,030	2,142,030	2,142,030	2,142,030	2,142,030	2,142,030	2,142,030	2,142,030	2,142,030	2,142,030	2,142,030
FDAT	1,145	33,333	33,333	33,333	33,333	33,333	33,333	33,333	33,333	33,333	33,333	33,333
Fee for Service	5,124	4,639	4,639	4,639	4,639	4,639	4,639	4,639	4,639	4,639	4,639	4,639
Interest Income	3,986	-	-	-	-	-	-	-	-	-	-	-
Grants	-	-	-	-	-	-	-	-	-	-	-	-
Misc. Non Levy	-	-	-	-	-	-	-	-	-	-	-	-
RevenueTotals:	61,191	2,180,002	2,180,002	2,180,002	2,180,002	2,180,002	2,180,002	2,180,002	2,180,002	2,180,002	2,180,002	2,180,002
Expenditures:												
Audit/Accounting,												
Election, Legal,	838	1,125	1,125	1,125	1,125	1,125	1,125	1,125	1,125	1,125	1,125	1,125
Fire Board Expenses												
Fire Authority Funding	236,452	2,178,877	2,178,877	2,178,877	2,178,877	2,178,877	2,178,877	2,178,877	2,178,877	2,178,877	2,178,877	2,178,877
Miscellaneous	-											
ExpenditureTotals:	237,290	2,180,002	2,180,002	2,180,002	2,180,002	2,180,002	2,180,002	2,180,002	2,180,002	2,180,002	2,180,002	2,180,002
Monthly Net Cash	(176,099)	-	-	-	-	-	-	-	-	-	-	-
Cumulative Net Cash	(156,099)	(156,099)	(156,099)	(156,099)	(156,099)	(156,099)	(156,099)	(156,099)	(156,099)	(156,099)	(156,099)	(156,099)
Cash Balance (Carryover)	20,000	-	-	-	-	-	-	-	-	-	-	-
	-	-	-	-	-	-	-	-	-	-	-	-

# CENTRAL YAVAPAI FIRE DISTRICT GENERAL FUND REVENUE GRAPH DATA

				YTD	
	Revenue			Budget	%
Real Estate Taxes	\$	45,719	\$	25,704,360	74.72
Personal Property Taxes	\$	5,217	\$	-	8.53
Fire District Assistance Tax	\$	1,145	\$	400,000	1.87
Tech Services	\$	5,124	\$	55,668	8.37
Interest Revenue	\$	3,986	\$	-	6.51
Other Revenue	\$	-	\$	-	0.00
TOTALS:	\$	61,191	\$	26,160,028	100.00

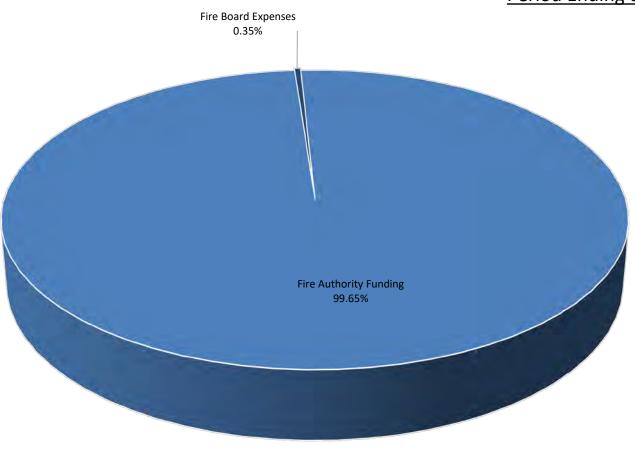
Central Yavapai Fire District FY 2023 - 2024 General Fund Revenue Period Ending 07/31/2023



# CENTRAL YAVAPAI FIRE DISTRICT GENERAL FUND EXPENSE GRAPH DATA

		YTD	
	Expense	Budget	%
Fire Authority Funding	\$ 236,452	\$ 26,146,528	99.65
Audit and Accounting	\$ -	\$ 7,500	0.00
Legal	\$ -	\$ 5,000	0.00
Fire Board Expenses	\$ 838	\$ 1,000	0.35
Miscellaneous Expenses	\$ -	\$ -	0.00
TOTAL:	\$ 237,290	\$ 26,160,028	100.00

Central Yavapai Fire District FY 2023 - 2024 General Fund Expenditures Period Ending 07/31/2023



### CENTRAL YAVAPAI FIRE DISTRICT GENERAL FUND - JULY, 2023

TOTAL:	\$ 61,190.97	
Other:	\$	
Fire District Deposits:	\$ 5,124.13	
Interest Received:	\$ 3,986.12	
FDAT:	\$ 1,145.01	
UPP Taxes:	\$ 5,216.83	
Real Estate Taxes:	\$ 45,718.88	

236,451.61	
	236,451.61



### Monthly Statement

Date Range: 7/1/2023 to 7/31/2023

Central Yavapai Fire Dist - General Fund Fund: 6060040000

8603 E EASTRIDGE RD STE A PRESCOTT VALLEY, AZ 86314



## Monthly Statement

Date Range: 7/1/2023 to 7/31/2023

Account	Period	YTD		
6060040000	Central Yavapai Fire Dist GF			
Begin Balance:	571,513.31	571,513.31		
Income:	61,190.97 √	61,190.97		
LOC Advance:	.00	.00		
Expense:	(237,289.72)	(237,289.72)	LOC:	.00
LOC Payments:	.00	.00	Warrants Outstanding:	.00
Cash Balance:	395,414.56	395,414.56	End:	395,414.56

Monthly Statement Summary						
Source (	Code Description		MTDAmount	YTDAmount		
6060040000 Cen	tral Yavapai Fire Dist GF	Beginning Balance:	571,513.31	571,513.31		
11100.2022	2022 Real Estate Taxes		45,718.88	45,718.88		
12100.2012	2012 Personal Property Taxes		.54	.54		
12100.2013	2013 Personal Property Taxes		1.17	1.17		
12100.2017	2017 Personal Property Taxes		7.76	7.76		
12100.2018	2018 Personal Property Taxes		24.15	24.15		
12100.2019	2019 Personal Property Taxes		14.26	14.26		
12100.2020	2020 Personal Property Taxes		307.67	307.67		
12100.2021	2021 Personal Property Taxes		1,170.04	1,170.04		
12100.2022	2022 Personal Property Taxes		3,691.24	3,691.24		
37122.0	Fire District Deposit		5,124.13	5,124.13		
37150.0	FDAT Distributions		1,145.01	1,145.01		
38109.0	Interest on Investments St Treas		1,982.37	1,982.37		
38113.0	Interest on Investments-Wells Fargo		2,003.75	/ 2,003.75		
91032.0	Warrants Redeemed		(838.11)	(838.11)		
91702.0	Transfer out		(236,451.61)	(236,451.61)		
		<b>Ending Balance:</b>	395,414.56	395,414.56		

Monthly Statement Detail				
Date Notes	Doc #	Amount	C/D	
6060040000 Central Yavapai Fire Dist GF		Beginning Balance: 571,51	13.31	
11100.2022 2022 Real Estate Taxes		Source Code Total: 45,7	18.88	
07/03 Tax Distribution	0	2,233.86	С	
07/03 Tax Distribution	0	9,685.06	С	
07/03 Tax Distribution	0	.09	С	
07/03 Tax Distribution	0	1,454.15	С	
07/05 Tax Distribution	0	737.19	С	
07/05 Tax Distribution	0	1,853.72	С	
07/05 Tax Distribution	0	249.28	С	
07/05 Tax Distribution	0	390.98	С	
07/06 Tax Distribution	0	1,321.42	C	



## Monthly Statement

Date Range: 7/1/2023 to 7/31/2023

07/06 Tax Distribution	0	293.33	С
07/07 Tax Distribution	0	3,426.41	С
07/07 Tax Distribution	0	267.27	С
07/10 Tax Distribution	0	2,791.91	С
07/10 Tax Distribution	0	168.03	С
07/11 Tax Distribution	0	1,542.92	С
07/11 Tax Distribution	0	245.65	С
07/11 Tax Distribution	0	575.13	С
07/11 Tax Distribution	0	477.21	C.
07/12 Tax Distribution	0	.03	С
07/12 Tax Distribution	0	963.19	С
07/13 Tax Distribution	0	921.14	С
07/13 Tax Distribution	0	653.96	С
07/14 Tax Distribution	0	486.15	С
07/14 Tax Distribution	0	226.89	С
07/17 Tax Distribution	0	1,424.20	С
07/17 Tax Distribution	0	643.06	С
07/18 Tax Distribution	0	151.62	С
07/18 Tax Distribution	0	806.53	С
07/18 Tax Distribution	0	65.31	С
07/19 Tax Distribution	0	.37	С
07/19 Tax Distribution	0	81.86	С
07/20 Tax Distribution	0	2.63	С
07/20 Tax Distribution	0	181.11	С
07/21 Tax Distribution	0	896.17	С
07/21 Tax Distribution	0	475.61	С
07/24 Tax Distribution	0	276.06	С
07/24 Tax Distribution	0	859.47	С
07/25 Tax Distribution	0	437.94	С
07/25 Tax Distribution	0	313.58	С
07/25 Tax Distribution	0	91.90	С
07/26 Tax Distribution	0	1,503.10	С
07/26 Tax Distribution	0	1,409.48	С
07/26 Tax Distribution	0	372.90	С
07/27 Tax Distribution	0	950.99	С
07/27 Tax Distribution	0	895.38	C
07/27 Tax Distribution	0	13.34	C
07/28 Tax Distribution	0	670.46	С
07/31 Tax Distribution	0	2.99	С
07/31 Tax Distribution	0	647.11	С
07/31 Tax Distribution	0	1,580.74	С
12100.2012 2012 Personal Property Taxes		Source Code Tota	
07/05 Tax Distribution	0	.54	С



## Monthly Statement

Date Range: 7/1/2023 to 7/31/2023

12100.2013 2013 Personal Property Taxes		Source Code Total	: 1.17
07/05 Tax Distribution	0	1.17	
12100.2017 2017 Personal Property Taxes		Source Code Total	: 7.76
07/10 Tax Distribution	0	7.76	С
12100.2018 2018 Personal Property Taxes		Source Code Total:	24.15
07/05 Tax Distribution	0	16.29	С
07/10 Tax Distribution	0	7.86	С
12100.2019 2019 Personal Property Taxes		Source Code Total:	14.26
07/03 Tax Distribution	0	6.34	С
07/10 Tax Distribution	0	7.92	С
12100.2020 2020 Personal Property Taxes		Source Code Total: 3	07.67
07/10 Tax Distribution	0	7.93	С
07/13 Tax Distribution	0	100.28	C
07/24 Tax Distribution	0	199.46	С
12100.2021 2021 Personal Property Taxes		Source Code Total: 1,1	70.04
07/03 Tax Distribution	0	157.04	С
07/07 Tax Distribution	0	20.28	С
07/10 Tax Distribution	0	32.88	С
07/11 Tax Distribution	0	184.80	С
07/17 Tax Distribution	0	445.63	С
07/18 Tax Distribution	0	244.68	C
07/24 Tax Distribution	0	46.25	С
07/24 Tax Distribution	0	38.48	С
12100.2022 2022 Personal Property Taxes		Source Code Total: 3,6	91.24
07/03 Tax Distribution	0	584.31	С
07/03 Tax Distribution	0	176.59	С
07/05 Tax Distribution	0	18.11	С
07/05 Tax Distribution	0	346,26	С
07/06 Tax Distribution	0	52.13	С
07/06 Tax Distribution	0	120.12	С
07/07 Tax Distribution	0	379.82	С
07/07 Tax Distribution	0	15.94	С
07/10 Tax Distribution	0	21.15	С
07/10 Tax Distribution	0	253.37	С
07/12 Tax Distribution	0	.01	С
07/17 Tax Distribution	0	65.36	С
07/18 Tax Distribution	0	69.92	С
07/18 Tax Distribution	0	243.31	С
07/19 Tax Distribution	0	3.45	С
07/20 Tax Distribution	0	494.34	С
07/21 Tax Distribution	0	79.82	С
07/24 Tax Distribution	0	48.03	С
07/24 Tax Distribution	0	389.24	C



## Monthly Statement

Date Range: 7/1/2023 to 7/31/2023

07/28 Tax Distribution	0	311.79	С
07/31 Tax Distribution	0	18.17	С
37122.0 Fire District Deposit		Source Code Total: 5,12	24.13
07/13 DEPOSIT	0	5,124.13	С
37150.0 FDAT Distributions		Source Code Total: 1,1	45.01
07/03 Fire Dist Assistance Tax 0.139752	0	223.23	С
07/05 Fire Dist Assistance Tax 0.139752	0	86.37	С
07/06 Fire Dist Assistance Tax 0.139752	0	65.97	С
07/07 Fire Dist Assistance Tax 0.139752	0	44.26	С
07/10 Fire Dist Assistance Tax 0.139752	0	90.22	С
07/12 Fire Dist Assistance Tax 0.139752	0	5.82	С
07/13 Fire Dist Assistance Tax 0.139752	0	24.86	С
07/14 Fire Dist Assistance Tax 0.139752	0	15.40	С
07/17 Fire Dist Assistance Tax 0.139752	0	68.55	C
07/18 Fire Dist Assistance Tax 0.139752	0	21.86	С
07/19 Fire Dist Assistance Tax 0.139752	0	27.54	С
07/20 Fire Dist Assistance Tax 0.139752	0	19.95	С
07/21 Fire Dist Assistance Tax 0.139752	0	30.78	C
07/24 Fire Dist Assistance Tax 0.139752	0	96.79	С
07/25 Fire Dist Assistance Tax 0.139752	0	19.50	С
07/26 Fire Dist Assistance Tax 0.139752	0	181.54	C
07/27 Fire Dist Assistance Tax 0.139752	0	33.09	С
07/28 Fire Dist Assistance Tax 0.139752	0	34.53	С
07/31 Fire Dist Assistance Tax 0.139752	0	54.75	C
38109.0 Interest on Investments St Treas		Source Code Total: 1,98	82.37
07/26 Investment Interest	0	1,982.37	С
38113.0 Interest on Investments-Wells Fargo		Source Code Total: 2,00	03.75
07/26 Investment Interest	07/26 Investment Interest 0 2,00		С
91032.0 Warrants Redeemed		Source Code Total: (83	8.11)
07/17 Paid Warrants	0	(838.11)	D
91702.0 Transfer out		Source Code Total: (236,45	1.61)
07/20 Transfer Request email per Karen, 7/19/23	0	(236,451.61)	D

6060040000 Central Yavapai Fire Dist GF Ending Balance: 395,414.56

### **Warrant Detail**

Payee Name	Warrant	Amount	Issue Dt	Status Dt	Voucher
6060040000 Central Yavapai Fire Dist GF					Total: 838.11
Fund: 0600				Fund	Total: 838.11
Status: PAID				Status	Total: 838.11
1	0706001082	838.11	07/10/23	07/17/23	
	Count	Amount			
Total PAID:	1	838.11			

### **CENTRAL YAVAPAI FIRE DISTRICT**

### Bank Reconciliation Summary

For the Bank Statement ending: 7/31/2023

BANK CONTROL ID: CYFD - GENERAL FUND	DESC: GENERAL FUND	ACCOUNT NO: 1100
Beginning Balance:	07/01/23	\$571,513.31
Deposits and Credits:		\$61,190.97
Checks and Charges:		(\$237,289.72)
Adjustments:		\$0.00
Ending Balance Per Reconciliation:		\$395,414.56
Ending Balance Per Bank Statement:	07/31/23	\$395,414.56
* Outstanding Deposits and Credits:	07/31/23	\$0.00
* Outstanding Checks and Charges:	07/31/23	\$0.00
Ending Book Balance:	07/31/23	\$395,414.56

<sup>\*</sup> Outstanding amounts are all outstanding credits and charges dated prior or equal to the Reconciliation date.

### BR Checks and Charges Cleared

For the Bank Statement ending: 7/31/23

CYFD	General Fund	(	General Fund		1100
Date	Document	Description	Module	Company	Amount
07/10/23	706001082	Reinhardt Andrew	AP	CYFD	\$838.11
07/31/23	Cash With Yav Cty	Fire Authority Funding	GL	CYFD	\$236,451.61
			TOTAL CHECKS AN	D CHARGES CLEARED:	\$237,289.72

8/8/23 4:16:54 PM

### **CENTRAL YAVAPAI FIRE DISTRICT**

Page: 1

BR Checks and Charges Outstanding

For the Bank Statement ending:

Date	Document	Description	Module	Company	Amount

TOTAL CHECKS AND CHARGES OUTSTANDING:

### **CENTRAL YAVAPAI FIRE DISTRICT**

### BR Deposits and Credits Cleared

For the Bank Statement ending: 7/31/23

CYFD	General Fund	Gen	General Fund		
Date	Document	Description	Module	Company	Amount
07/13/23	5153	Deposit	AR	CYFD	\$5,124.13
07/31/23	Cash With Yav Cty	Tax and Interest Revenue - Jul	GL	CYFD	\$56,066.84
			TOTAL DEPOSITS AI	ND CREDITS CLEARED:	\$61,190.97

8/8/23 4:17:07 PM

### **CENTRAL YAVAPAI FIRE DISTRICT**

Page: 1

BR Deposits and Credits Outstanding

For the Bank Statement ending:

Date	Document	Description	Module	Company	Amount

TOTAL DEPOSITS AND CREDITS OUTSTANDING:

### Bank Reconciliation Register

Document Number	Date	BR Status	Void?	Description	Date Cleared	Amount
MODULE: CHECKS FROM	ACCOUNTS PA	YABLE				
BANK CONTROL ID: CYFD	- GENERAL FUND	)				
706001082	07/10/23	Marked	No	Reinhardt Andrew	08/08/23	\$838.11
					SUB TOTAL FOR BANK:	\$838.11
					TOTAL FOR MODULE:	\$838.11
MODULE: DEPOSITS FRO	M ACCOUNTS R	ECEIVABLE				
BANK CONTROL ID: CYFD	- GENERAL FUND	)				
5153	07/13/23	Marked	No	Deposit	08/08/23	\$5,124.13
					SUB TOTAL FOR BANK:	\$5,124.13
					TOTAL FOR MODULE:	\$5,124.13
MODULE: JOURNAL ENT	RIES FROM GEN	ERAL LEDGE	₹			
BANK CONTROL ID: CYFD	- GENERAL FUND	)				
Cash With Yav Cty	07/31/23	Marked	No	Fire Authority Funding	08/08/23	\$236,451.61
Cash With Yav Cty	07/31/23	Marked	No	Tax and Interest Revenue - Jul	08/08/23	\$56,066.84
					SUB TOTAL FOR BANK:	\$292,518.45
					TOTAL FOR MODULE:	\$292,518.45

8/8/23 4:16:24 PM

### **CENTRAL YAVAPAI FIRE DISTRICT**

Page: 1

BR Adjustments Report

For the Bank Statement ending:

 Date
 Document
 Description
 GL Account
 Offset Amt
 Adj. Amt

DOCUMENT:

ADJUSTMENT DOCUMENT "TOTAL:

TOTAL FOR ALL ADJUSTMENTS:

### **CENTRAL YAVAPAI FIRE DISTRICT**

### Income Statement

(Original Budget to Actual Comparison) For the period of 7/1/2023 Through 7/31/2023

			Current Peri	od			Year To Da	ate	
	Account	Actual	Budget	Variance	%	Actual	Budget	Variance	%
Revenues									
Real Estate Tax	400000000	\$45,718.88	\$25,704,360.00	\$(25,658,641.12)	(99.8)%	\$22,613,960.86	\$25,704,360.00	\$(3,090,399.14)	(12.0)%
Personal Property Tax	410000000	5,216.83	0.00	5,216.83	0.0	404,347.00	0.00	404,347.00	0.0
Fire District Assistance Tax	420000000	1,145.01	400,000.00	(398,854.99)	(99.7)	401,614.27	400,000.00	1,614.27	0.4
Tax Revenue - Other	425000000	0.00	0.00	0.00	0.0	4,498.86	0.00	4,498.86	0.0
Cell Tower Lease Revenue	477500000	5,124.13	55,668.00	(50,543.87)	(90.8)	71,059.93	55,668.00	15,391.93	27.6
Interest Income-General Fund	490000000	3,986.12	0.00	3,986.12	0.0	68,030.97	0.00	68,030.97	0.0
Net Revenues		\$61,190.97	\$26,160,028.00	\$(26,098,837.03)	(99.8)%	\$23,563,511.89	\$26,160,028.00	\$(2,596,516.11)	(9.9)%
Personnel Expenses									
Fire Authority Funding	670010000	\$236,451.61	\$26,146,528.00	\$25,910,076.39	99.1%	\$23,883,384.17	\$26,146,528.00	\$2,263,143.83	8.7%
Total Personnel Expenses	_	\$236,451.61	\$26,146,528.00	\$25,910,076.39	99.1 %	\$23,883,384.17	\$26,146,528.00	\$2,263,143.83	8.7 %
Service Expenses									
Audit & Accounting	640010000	\$0.00	\$7,500.00	\$7,500.00	100.0%	\$4,000.00	\$7,500.00	\$3,500.00	46.7%
Legal Services - Routine	641010000	0.00	5,000.00	5,000.00	100.0	1,035.00	5,000.00	3,965.00	79.3
Legal Services - Non-Routine	641010600	0.00	0.00	0.00	0.0	540.00	0.00	(540.00)	0.0
Fire Board Expenses	644110000	838.11	1,000.00	161.89	16.2	2,188.30	1,000.00	(1,188.30)	(118.8)
Misc/Admin	661010000	0.00	0.00	0.00	0.0	340.37	0.00	(340.37)	0.0
Total Service Expenses	_	\$838.11	\$13,500.00	\$12,661.89	93.8 %	\$8,103.67	\$13,500.00	\$5,396.33	40.0 %
Total Expenses		\$237,289.72	\$26,160,028.00	\$25,922,738.28	99.1%	\$23,891,487.84	\$26,160,028.00	\$2,268,540.16	8.7%
Income (Loss) from Operations		\$(176,098.75)	\$0.00	\$(176,098.75)	0.0%	\$(327,975.95)	\$0.00	\$(327,975.95)	0.0%
Contingency									
Funded Contingency/Admin	780010000	\$0.00	\$(20,000.00)	\$20,000.00	100.0%	\$0.00	\$(20,000.00)	\$20,000.00	100.0%
Total Contingency		\$0.00	\$(20,000.00)	\$20,000.00	100.0 %	\$0.00	\$(20,000.00)	\$20,000.00	100.0 %
Net Income (Loss)	_	\$(176,098.75)	\$(20,000.00)	\$(156,098.75)	(780.5)%	\$(327,975.95)	\$(20,000.00)	\$(307,975.95)	(1539.9)%

**Total Liabilities and Net Assets** 

### **CENTRAL YAVAPAI FIRE DISTRICT**

Balance Sheet As of 7/31/2023

#### Assets

\$783,698.97

Current Assets		
Cash with Yavapai County	\$395,414.56	
Taxes Receivable	384,065.97	
Misc. Receivables	4,218.44	
Total Current Assets		\$783,698.97
Total Assets	_	\$783,698.97
ı	Liabilities and Net Assets	
Current Liabilities		
Accounts Payable	\$2,048.00	
Deferred Revenue	281,731.05	
Total Current Liabilities		\$283,779.05
Total Liabilities		\$283,779.05
Net Assets		
Fund Balance	\$827,895.87	
Current Year Net Assets	(327,975.95)	
Total Net Assets	_	499,919.92

### **CENTRAL YAVAPAI FIRE DISTRICT**

### GL Account Ledger - Detail By Period

7/1/2023 through 7/31/2023

Batch	Journal	Entry #	Date	Job	Document	Description	Debits	Credits	Balance
1100.0.0.0	000		CASH WIT	TH YAVAPAI C	COUNTY				\$571,513.31
5023	CD	1489631	07/10/23		706001082	Reinhardt Andrew - Cash Disbursement REIAND	_	838.11	570,675.20
5022	CR	1489628	07/13/23		3325111197	AT&T MOBILITY, LLC -	5,124.13	-	575,799.33
5024	Α	1489636	07/31/23		Cash With Yav Cty	Fire Authority Funding	-	236,451.61	339,347.72
5025	Α	1489637	07/31/23		Cash With Yav Cty	Tax and Interest Revenue - July, 2023	56,066.84	-	395,414.56
						CASH WITH YAVAPAI COUNTY TOTALS:	\$61,190.97	\$237,289.72	\$395,414.56
						TOTAL OF LEDGER:	\$61,190.97	\$237,289.72	\$395,414.56

#### **CENTRAL YAVAPAI FIRE DISTRICT**

#### GL Trial Balance Worksheet

For The Period of 7/1/2023 through 7/31/2023

#### Balances

Account	Description	Beginning	Debits	Credits	Ending	Adjustments
1100.0.0.000	Cash with Yavapai County	\$571,513.31	\$61,190.97	\$237,289.72	\$395,414.56	
	TOTALS:	\$571,513.31	\$61,190.97	\$237,289.72	\$395,414.56	

<sup>\*</sup> Inactive accounts are marked and appear in grey.

### **CENTRAL YAVAPAI FIRE DISTRICT BOND DEBT SERVICE BANK RECONCILIATION JULY, 2023**

st Revenue: Paying Agent Fees g Balance:	\$ \$ \$	4,698.64 (350.00) -	Outstanding Deposits:  Ending Balance:	\$	-
	\$ \$	(350.00)	Outstanding Deposits:	\$	-
	\$ \$	•	Outstanding Deposits:	\$	-
st Revenue:	\$	4,698.64	Outstanding Deposits:	\$	-
			<b>~</b>	_	
evenue:	\$	3,065.27	Outstanding Charges:	\$	-
ning Balance:	\$	117,829.32	Balance Per Bank:	\$	125,243.23
· ·	\$ \$	•		\$ \$ \$	

<b>Deposits Per Bank Stateme</b>	nt:	
Real Estate Taxes:	\$	2,746.51
Personal Property Taxes:	\$	318.76
Interest Income:	\$	4,698.64
Ending Balance:	\$	7,763.91

Scott Freitag Digitally signed by Scott Freitag Date: 2023.08.15 06:54:23 -07'00'

**Reconciliation Approved By:** 

Scott Freitag, Fire Chief

**Reconciliation Reviewed By:** 

Cody Rose Digitally signed by Cody Rose Date: 2023.08.14 08:50:00 -07'00'

Cody Rose, Chief of Planning and Logistics

Karen Mauldin Digitally signed by Karen Mauldin Date: 2023.08.09 10:38:09 -07'00'

**Reconciliation Prepared By:** 

Karen Mauldin, Finance Manager

### Central Yavapai Fire Bond Debt Service

### Bank Reconciliation Summary

For the Bank Statement ending: 7/31/2023

BANK CONTROL ID: CYFDA - CASH/BOND BUILDING FUND		DESC: CASH/BOND BUILDING FUND	ACCOUNT NO: 1100
Beginning Balance:	07/01/23		\$117,829.32
Deposits and Credits:			\$7,763.91
Checks and Charges:			(\$350.00)
Adjustments:			\$0.00
Ending Balance Per Reconciliation:		<del>-</del>	\$125,243.23
Ending Balance Per Bank Statement:	07/31/23		\$125,243.23
* Outstanding Deposits and Credits:	07/31/23		\$0.00
* Outstanding Checks and Charges:	07/31/23		\$0.00
Ending Book Balance:	07/31/23		\$125,243.23

<sup>\*</sup> Outstanding amounts are all outstanding credits and charges dated prior or equal to the Reconciliation date.

8/9/23 10:18:57 AM

### Central Yavapai Fire Bond Debt Service

Page: 1

BR Checks and Charges Cleared

For the Bank Statement ending: 7/31/23

CYFDA	Cash/Bond Buildin	Cash/Bond Building Fund Cash/Bond Building Fund		1100		
Date	Document	Description	M	odule	Company	Amount
07/31/23	Cash With Yav Cty	Paying Agent Fees - July 2023	G	L	CYFBDS	\$350.00
			TOTAL CH	ECKS AN	D CHARGES CLEARED:	\$350.00

8/9/23 10:19:03 AM

### Central Yavapai Fire Bond Debt Service

Page: 1

BR Checks and Charges Outstanding

For the Bank Statement ending:

Date	Document	Description	Module	Company	Amount

TOTAL CHECKS AND CHARGES OUTSTANDING:

### Central Yavapai Fire Bond Debt Service

BR Deposits and Credits Cleared

For the Bank Statement ending: 7/31/23

CYFDA	Cash/Bond Buildin	Cash/Bond Building Fund Cash/Bond Building Fund		Building Fund		1100
Date	Document	Description		Module	Company	Amount
07/31/23	Cash With Yav Cty	Tax and Interest Revenue - Jul		GL	CYFBDS	\$7,763.91
			TOTAL I	DEPOSITS AI	ND CREDITS CLEARED:	\$7.763.91

8/9/23 10:19:16 AM

### Central Yavapai Fire Bond Debt Service

Page: 1

BR Deposits and Credits Outstanding

For the Bank Statement ending:

Date	Document	Description	Module	Company	Amount

TOTAL DEPOSITS AND CREDITS OUTSTANDING:

8/9/23 10:16:39 AM

### Central Yavapai Fire Bond Debt Service

Page: 1

### Bank Reconciliation Register

Document Number	Date	BR Status	Void?	Description	Date Cleared	Amount
MODULE: JOURNAL ENT	RIES FROM GEN	ERAL LEDGER	₹			
BANK CONTROL ID: CYFE	DA - CASH/BOND B	UILDING FUND				
Cash With Yav Cty	07/31/23	Marked	No	Tax and Interest Revenue - Jul	08/09/23	\$7,763.91
Cash With Yav Cty	07/31/23	Marked	No	Paying Agent Fees - July 2023	08/09/23	\$350.00
					SUB TOTAL FOR BANK:	\$8,113.91
					TOTAL FOR MODULE:	\$8,113.91

8/9/23 10:18:43 AM

### Central Yavapai Fire Bond Debt Service

Page: 1

Adj. Amt

Offset Amt

BR Adjustments Report For the Bank Statement ending:

**GL** Account

Description

**Q** 

DOCUMENT:

**Document** 

Date

ADJUSTMENT DOCUMENT " TOTAL:

TOTAL FOR ALL ADJUSTMENTS:

### Central Yavapai Fire Bond Debt Service

Income Statement

(Original Budget to Actual Comparison) For the period of 7/1/2023 Through 7/31/2023

			<b>Current Period</b>				Year To Da	ate	
	Account	Actual	Budget	Variance	%	Actual	Budget	Variance	%
Revenues									
Tax Revenue-Other	435000	\$0.00	\$0.00	\$0.00	0.0%	\$52.34	\$0.00	\$52.34	0.0%
Net Revenues	_	\$0.00	\$0.00	\$0.00	0.0 %	\$52.34	\$0.00	\$52.34	0.0 %
General & Administrative Expenses									
Bond Debt Service Principal Payment	600000	\$0.00	\$0.00	\$0.00	0.0%	\$1,255,000.00	\$0.00	\$(1,255,000.00)	0.0%
Bond Debt Service Interest Expense	610000	0.00	0.00	0.00	0.0	123,501.47	0.00	(123,501.47)	0.0
Professional Services	640500	350.00	0.00	(350.00)	0.0	1,050.00	0.00	(1,050.00)	0.0
Total General & Administrative Exp	enses	\$350.00	\$0.00	\$(350.00)	0.0 %	\$1,379,551.47	\$0.00	\$(1,379,551.47)	0.0 %
Total Expenses		\$350.00		\$(350.00)	_	\$1,379,551.47		\$(1,379,551.47)	
Income (Loss) from Operation	ıs	\$(350.00)	\$0.00	\$(350.00)	0.0%	\$(1,379,499.13)	\$0.00	\$(1,379,499.13)	0.0%
Other Income (Expense)									
Bond Debt Service Tax Revenue	420000	\$3,065.27	\$0.00	\$3,065.27	0.0%	\$1,383,445.62	\$0.00	\$1,383,445.62	0.0%
Bond Debt Service Interest Revenue	430000	4,698.64	0.00	4,698.64	0.0	24,769.49	0.00	24,769.49	0.0
Total Other Income (Expense)	_	\$7,763.91	\$0.00	\$7,763.91	0.0 %	\$1,408,215.11	\$0.00	\$1,408,215.11	0.0 %
Net Income (Loss)	_	\$7,413.91	\$0.00	\$7,413.91	0.0%	\$28,715.98	\$0.00	\$28,715.98	0.0%

### Central Yavapai Fire Bond Debt Service

**Balance Sheet** As of 7/31/2023

#### Assets

Current Assets		
Cash / Bond Debt Service	\$125,243.23	
Property Tax Receivable	25,732.74	
Deferred Revenue - Prop Tax	(17,510.05)	
Total Current Assets	\$133,465.92	2
Total Assets	\$133,465.92	2
Net Assets		
Retained Earnings	\$104,749.94	
Current Year Net Assets	28,715.98	
Total Net Assets	133,465.92	2
Total Liabilities and Net Assets	\$133,465.92	2

### Central Yavapai Fire Bond Debt Service

### GL Account Ledger - Detail By Period

7/1/2023 through 7/31/2023

Batch	Journal	Entry #	Date	Job	Document	Description	Debits	Credits	Balance
1100.00			CASH / B	OND DEBT SI	ERVICE				\$117,829.32
303	R	1006	07/31/23		Cash With Yav Cty	Tax and Interest Revenue - July 2023	7,763.91	-	125,593.23
304	Α	1011	07/31/23		Cash With Yav Cty	Paying Agent Fees - July 2023	-	350.00	125,243.23
						CASH / BOND DEBT SERVICE TOTALS:	\$7,763.91	\$350.00	\$125,243.23
						TOTAL OF LEDGER:	\$7,763.91	\$350.00	\$125,243.23

### **Central Yavapai Fire Bond Debt Service**

#### GL Trial Balance Worksheet

For The Period of 7/1/2023 through 7/31/2023

#### Balances

Account	Description	Beginning	Debits	Credits	Ending	Adjustments
1100.00	Cash / Bond Debt Service	\$117,829.32	\$7,763.91	\$350.00	\$125,243.23	
	TOTALS:	\$117,829.32	\$7,763.91	\$350.00	\$125,243.23	

<sup>\*</sup> Inactive accounts are marked and appear in grey.

### **CENTRAL YAVAPAI FIRE DISTRICT GENERAL FUND BANK RECONCILIATION AUGUST, 2023**

\$ 395,414.56
\$ 8,803.55
\$ 21,592.16
\$ 1,856.79
\$ (61,190.97)
\$ (639.28)
\$ (76.16)
\$ 365,760.65
\$ \$ \$

Bank Statement Balance:	
Balance Per Bank:	\$ 365,760.65
Outstanding Checks:	\$ -
Outstanding Deposits:	\$ -

Ending Balance:	\$ 365,760.65	Ending Balance:	\$	365,760.65
Difference Between Balances:	\$ -	G/L Ending Balance:	\$	365,760.65
			•	

Personal Property Taxes:  Fire District Assistance Tax:  Interest Income:  Fire District Deposits:  Outstanding Deposits:  Other:  Standard Taxes:  \$ 19,256.13  \$ 1,795.83  \$ 540.20  \$ 1,856.79  \$ 8,803.55  Outstanding Deposits:  \$ 540.20  \$ 1,856.79  \$ 540.20  \$ 54	Ending Balance:	\$ 32,252.50
Personal Property Taxes: \$ 1,795.83  Fire District Assistance Tax: \$ 540.20  Interest Income: \$ 1,856.79  Fire District Deposits: \$ 8,803.55  Outstanding Deposits: \$ -  Other: \$ -		
Personal Property Taxes: \$ 1,795.83  Fire District Assistance Tax: \$ 540.20  Interest Income: \$ 1,856.79  Fire District Deposits: \$ 8,803.55  Outstanding Deposits: \$ -	Other:	\$ -
Personal Property Taxes: \$ 1,795.83  Fire District Assistance Tax: \$ 540.20  Interest Income: \$ 1,856.79  Fire District Deposits: \$ 8,803.55	Other:	\$ -
Personal Property Taxes: \$ 1,795.83  Fire District Assistance Tax: \$ 540.20  Interest Income: \$ 1,856.79	Outstanding Deposits:	\$ -
Personal Property Taxes: \$ 1,795.83  Fire District Assistance Tax: \$ 540.20	Fire District Deposits:	\$ 8,803.55
Personal Property Taxes: \$ 1,795.83	Interest Income:	\$ 1,856.79
	Fire District Assistance Tax:	\$ 540.20
Real Estate Taxes: \$ 19,256.13	Personal Property Taxes:	\$ 1,795.83
D	Real Estate Taxes:	\$ 19,256.13

Bank Reconciliation Register:		
Checks From Accounts Payable:	\$	639.28
Other: GL JE Fire Authority Funding	\$	61,190.97
Other: Tax Roll Corrections	\$	76.16
Total:	\$	61,906.41
Deposits From Accounts Receivable: Other: GL JE Tax & Interest Revenue:	\$ \$	8,803.55 23,448.95
Ending Balance:	\$	32,252.50

365,760.65

\$

**Reconciliation Approved By:** 

Scott Freitag Digitally signed by Scott Freitag Date: 2023.09.12 19:28:51 -07'00'

Scott Freitag, Fire Chief

Cody Rose Digitally signed by Cody Rose Date: 2023.09.12 15:41:44

Cody Rose, Assistant Chief of Planning and Logistics

Karen Mauldin Digitally signed by Karen Mauldin Date: 2023.09.12 11:51:48 -07'00'

**Reconciliation Prepared By:** 

**Reconciliation Reviewed By:** 

Karen Mauldin, Finance Manager

### CENTRAL YAVAPAI FIRE DISTRICT GENERAL FUND Tax Collection Data

	FY 17-18	FY 18-19	FY 19-20	FY 20-21	FY 21-22	FY 22-23	FY 23-24
Total Levy	\$16,282,904	\$16,529,780	\$17,960,663	\$19,423,017	\$21,044,253	\$22,943,481	\$25,704,360
Month	Collected						
July	\$47,993	\$48,809	\$53,398	\$113,844	\$91,719	\$79,538	\$50,936
%	0.295%	0.295%	0.297%	0.586%	0.436%	0.347%	0.198%
% To Date	0.2947%	0.2953%	0.2973%	0.5861%	0.4358%	0.3467%	0.1982%
August	\$25,442	\$29,028	\$18,645	\$21,440	\$30,145	\$22,797	\$21,052
%	0.156%	0.176%	0.104%	0.110%	0.143%	0.099%	0.082%
% To Date	0.4510%	0.4709%	0.4011%	0.6965%	0.5791%	0.4460%	0.2801%
September	\$768,730	\$136,335	\$151,569	\$38,040	\$272,297	\$235,478	\$0
%	4.721%	0.825%	0.844%	0.196%	1.294%	1.026%	0.000%
% To Date	5.1721%	1.2957%	1.2450%	0.8924%	1.8730%	1.4724%	0.2801%
October	\$6,179,209	\$6,735,649	\$7,842,869	\$7,733,468	\$8,922,036	\$9,527,769	\$0
%	37.949%	40.749%	43.667%	39.816%	42.397%	41.527%	0.000%
% To Date	43.1211%	42.0442%	44.9119%	40.7084%	44.2696%	42.9995%	0.2801%
November	\$1,286,322	\$2,208,068	\$1,675,932	\$2,373,821	\$2,237,664	\$2,604,225	\$0
%	7.900%	13.358%	9.331%	12.222%	10.633%	11.351%	0.000%
% To Date	51.0210%	55.4024%	54.2431%	52.9301%	54.9027%	54.3501%	0.2801%
December	\$987,194	\$1,064,960	\$1,336,392	\$1,753,590	\$1,651,663	\$1,891,266	\$0
%	6.0628%	6.4427%	7.4407%	9.0284%	7.8485%	8.2432%	0.0000%
% To Date	57.0837%	61.8450%	61.6837%	61.9585%	62.7512%	62.5933%	0.2801%
January	\$609,745	\$416,757	\$428,512	\$450,460	\$783,026	\$821,982	\$0
%	3.7447%	2.5212%	2.3858%	2.3192%	3.7209%	3.5826%	0.0000%
% To Date	60.8284%	64.3663%	64.0696%	64.2777%	66.4721%	66.1759%	0.2801%
February	\$350,747	\$328,790	\$452,992	\$306,355	\$262,589	\$295,840	\$0
%	2.1541%	1.9891%	2.5221%	1.5773%	1.2478%	1.2894%	0.0000%
% To Date	62.9825%	66.3554%	66.5917%	65.8550%	67.7199%	67.4653%	0.2801%
March	\$629,128	\$657,391	\$623,229	\$520,420	\$466,650	\$593,298	\$0
%	3.8637%	3.9770%	3.4700%	2.6794%	2.2175%	2.5859%	0.0000%
% To Date	66.8462%	70.3324%	70.0617%	68.5344%	69.9373%	70.0512%	0.2801%
April	\$3,414,235	\$3,987,889	\$4,164,352	\$4,734,267	\$5,079,814	\$5,852,444	\$0
%	20.9682%	24.1255%	23.1860%	24.3745%	24.1387%	25.5081%	0.0000%
% To Date	87.8145%	94.4579%	93.2476%	92.9089%	94.0761%	95.5593%	0.2801%
May	\$813,680	\$695,530	\$837,799	\$840,183	\$919,524	\$837,336	\$0
%	4.9971%	4.2077%	4.6646%	4.3257%	4.3695%	3.6496%	0.0000%
% To Date	92.8116%	98.6656%	97.9123%	97.2346%	98.4455%	99.2089%	0.2801%
June	\$187,184	\$220,679	\$201,547	\$325,848	\$366,962	\$205,401	\$0
%	1.1496%	1.3350%	1.1222%	1.6776%	1.7438%	0.8952%	0.0000%
% To Date	93.9612%	100.0006%	99.0344%	98.9122%	100.1893%	100.1041%	0.2801%
TOTALS	\$15,299,608	\$16,529,886	\$17,787,237	\$19,211,735	\$21,084,089	\$22,967,372	\$71,988
Delinquency	6.0388%	-0.0006%	0.9656%	1.0878%	-0.1893%	-0.1041%	99.7199%

### CENTRAL YAVAPAI FIRE DISTRICT GENERAL FUND FDAT Collection Data

	FY 17-18	FY 18-19	FY 19-20	FY 20-21	FY 21-22	FY 22-23	FY 23-24
Total Levy	\$333,290	\$333,290	\$366,547	\$400,000	\$400,000	\$400,000	\$400,000
Month	Collected	Collected	Collected	Collected	Collected	Collected	Collected
July	\$1,630	\$1,238	\$1,475	\$2,769	\$1,871	\$2,011	\$1,145
%	0.489%	0.371%	0.403%	0.692%	0.468%	0.503%	0.286%
% To Date	0.4890%	0.3715%	0.4025%	0.6923%	0.4677%	0.5026%	0.2863%
August	\$534	\$707	\$1,109	\$662	\$1,498	\$575	\$540
%	0.160%	0.212%	0.303%	0.166%	0.375%	0.144%	0.135%
% To Date	0.6491%	0.5835%	0.7050%	0.8579%	0.8422%	0.6465%	0.4213%
September	\$12,654	\$3,182	\$7,941	\$879	\$4,669	\$4,994	\$0
%	3.797%	0.955%	2.166%	0.220%	1.167%	1.249%	0.000%
% To Date	4.4456%	1.5383%	2.8713%	1.0777%	2.0095%	1.8950%	0.4213%
October	\$93,081	\$139,813	\$459,768	\$160,480	\$159,909	\$157,752	\$0
%	27.928%	41.949%	125.432%	40.120%	39.977%	39.438%	0.000%
% To Date	32.3735%	43.4876%	128.3035%	41.1979%	41.9866%	41.3329%	0.4213%
November	\$74,651	\$59,861	\$128,454	\$48,339	\$52,249	\$55,107	\$0
%	22.3983%	17.9606%	35.0443%	12.0848%	13.0622%	13.7768%	0.0000%
% To Date	54.7717%	61.4482%	163.3478%	53.2826%	55.0488%	55.1097%	0.4213%
December	\$21,663	\$25,413	(\$344,794)	\$39,219	\$35,029	\$35,365	\$0
%	6.4997%	7.6250%	-94.0656%	9.8048%	8.7572%	8.8413%	0.0000%
% To Date	61.2715%	69.0732%	69.2822%	63.0874%	63.8060%	63.9510%	0.4213%
January	\$11,312	\$11,149	\$11,446	\$12,625	\$15,294	\$14,833	\$0
%	3.3939%	3.3450%	3.1227%	3.1562%	3.8235%	3.7081%	0.0000%
% To Date	64.6654%	72.4183%	72.4049%	66.2436%	67.6294%	67.6591%	0.4213%
February	\$8,056	\$7,409	\$10,419	\$6,657	\$5,785	\$5,943	\$0
%	2.417%	2.223%	2.842%	1.664%	1.446%	1.486%	0.000%
% To Date	67.0825%	74.6413%	75.2473%	67.9079%	69.0756%	69.1450%	0.4213%
March	\$12,174	\$13,713	\$13,361	\$10,897	\$8,259	\$8,963	\$0
%	3.6528%	4.1143%	3.6452%	2.7242%	2.0646%	2.2407%	0.0000%
% To Date	70.7354%	78.7556%	78.8925%	70.6320%	71.1403%	71.3856%	0.4213%
April	\$63,209	\$79,859	\$85,315	\$88,842	\$89,498	\$93,760	\$0
%	18.9651%	23.9607%	23.2754%	22.2104%	22.3745%	23.4400%	0.0000%
% To Date	89.7005%	102.7163%	102.1679%	92.8424%	93.5148%	94.8256%	0.4213%
May	\$23,731	\$18,881	\$21,832	\$19,620	\$19,623	\$17,519	\$0
%	7.1201%	5.6650%	5.9561%	4.9050%	4.9058%	4.3797%	0.0000%
% To Date	96.8206%	108.3813%	108.1240%	97.7475%	98.4206%	99.2052%	0.4213%
June	\$5,094	\$5,726	\$4,474	\$6,987	\$6,978	\$3,648	\$0
%	1.5285%	1.7181%	1.2206%	1.7468%	1.7445%	0.9121%	0.0000%
% To Date	98.3491%	110.0994%	109.3446%	99.4943%	100.1651%	100.1173%	0.4213%
TOTALS	\$327,788	\$366,950	\$400,799	\$397,977	\$400,660	\$400,469	\$1,685
Delinquency	1.6509%	-10.0994%	-9.3446%	0.5057%	-0.1651%	-0.1173%	99.5787%
	100.0000%	100.0000%	100.0000%	100.0000%	100.0000%	100.0000%	100.0000%

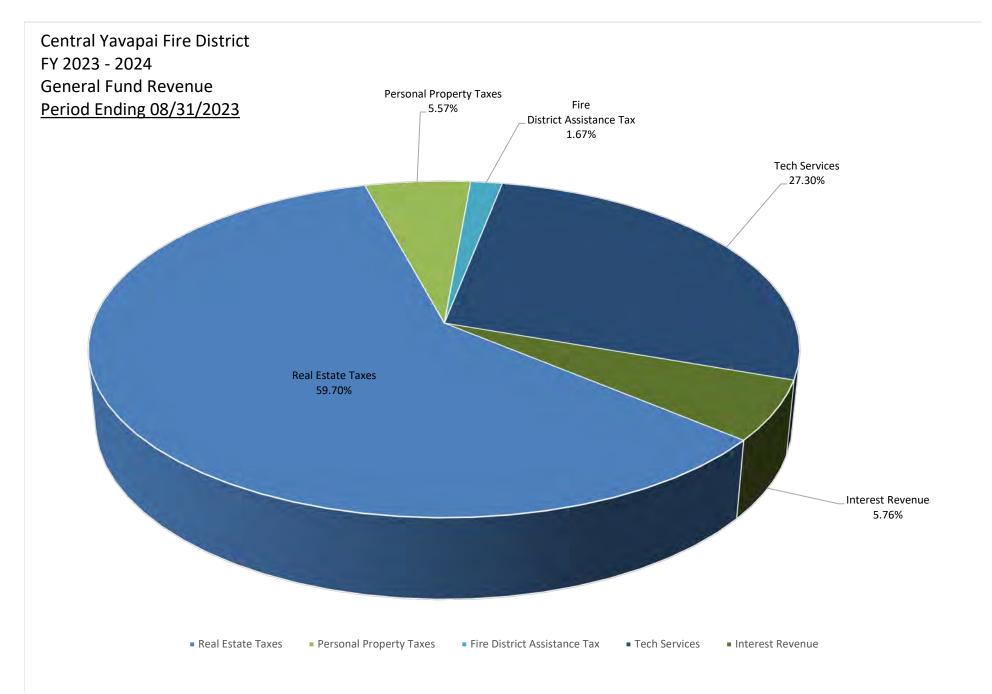


2023 - 2024 Cash Flow by Month: AUGUST

	Actu	Actual Projected										
<u> </u>	July	Aug.	Sept.	Oct.	Nov.	Dec.	Jan.	Feb.	March	April	May	June
Revenues:												
Property Taxes	50,936	21,052	2,142,030	2,142,030	2,142,030	2,142,030	2,142,030	2,142,030	2,142,030	2,142,030	2,142,030	2,142,030
FDAT	1,145	540	33,333	33,333	33,333	33,333	33,333	33,333	33,333	33,333	33,333	33,333
Fee for Service	5,124	8,804	4,639	4,639	4,639	4,639	4,639	4,639	4,639	4,639	4,639	4,639
Interest Income	3,986	1,857	-	-	-	-	-	-	-	-	-	-
Grants	-	-	-	-	-	-	-	-	-	-	-	-
Misc. Non Levy	-	-	-	-	-	-	-	-	-	-	-	-
RevenueTotals:	61,191	32,253	2,180,002	2,180,002	2,180,002	2,180,002	2,180,002	2,180,002	2,180,002	2,180,002	2,180,002	2,180,002
Expenditures:												
Audit/Accounting, Election, Legal, Fire Board Expenses	838	639	1,125	1,125	1,125	1,125	1,125	1,125	1,125	1,125	1,125	1,125
Fire Authority Funding	236,452	61,191	2,178,877	2,178,877	2,178,877	2,178,877	2,178,877	2,178,877	2,178,877	2,178,877	2,178,877	2,178,877
Miscellaneous	-	76										
ExpenditureTotals:	237,290	61,906	2,180,002	2,180,002	2,180,002	2,180,002	2,180,002	2,180,002	2,180,002	2,180,002	2,180,002	2,180,002
Monthly Net Cash	(176,099)	(29,654)	-	-	-	-	-	-	-	-	-	-
Cumulative Net Cash	(156,099)	(185,753)	(185,753)	(185,753)	(185,753)	(185,753)	(185,753)	(185,753)	(185,753)	(185,753)	(185,753)	(185,753)
Cash Balance (Carryover)	20,000	(9,654)	-	-	-	-	-	-	-	-	-	-
	-	-	-	-	-	-	-	-	-	-	-	-

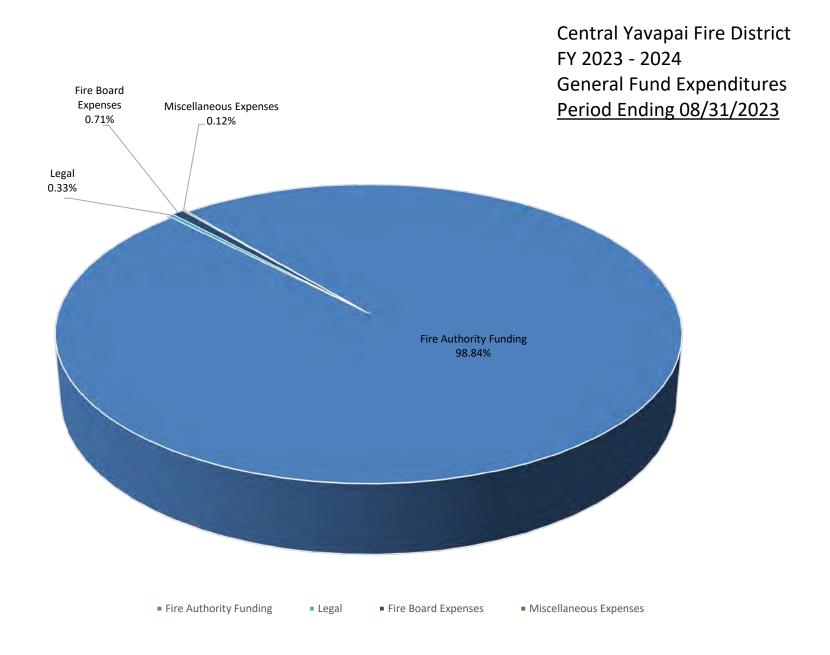
# CENTRAL YAVAPAI FIRE DISTRICT REVENUE GRAPH DATA

		YTD	
	Revenue	Budget	%
Real Estate Taxes	\$ 19,256	\$ 25,704,360	59.70
Personal Property Taxes	\$ 1,796	\$ -	5.57
Fire District Assistance Tax	\$ 540	\$ 400,000	1.67
Tech Services	\$ 8,804	\$ 55,668	27.30
Interest Revenue	\$ 1,857	\$ -	5.76
Other Revenue	\$ -	\$ -	0.00
TOTALS:	\$ 32,253	\$ 26,160,028	100.00



# CENTRAL YAVAPAI FIRE DISTRICT GENERAL FUND EXPENSE GRAPH DATA

		YTD	
	Expense	Budget	%
Fire Authority Funding	\$ 61,191	\$ 26,146,528	98.84
Audit and Accounting	\$ -	\$ 7,500	0.00
Legal	\$ 203	\$ 5,000	0.33
Fire Board Expenses	\$ 437	\$ 1,000	0.71
Miscellaneous Expenses	\$ 76	\$ -	0.12
TOTAL:	\$ 61,906	\$ 26,160,028	100.00



### CENTRAL YAVAPAI FIRE DISTRICT GENERAL FUND - AUGUST, 2023

Transferred to CAFMA:

TOTAL:	\$ 32,252.50	
Other:	\$	
Fire District Deposits:	\$ 8,803.55	
Interest Received:	\$ 1,856.79	
FDAT:	\$ 540.20	
UPP Taxes:	\$ 1,795.83	
Real Estate Taxes:	\$ 19,256.13	

\$

61,190.97



### Monthly Statement

Date Range: 8/1/2023 to 8/31/2023

Central Yavapai Fire Dist - General Fund Fund: 6060040000

8603 E EASTRIDGE RD STE A PRESCOTT VALLEY, AZ 86314



### Monthly Statement

Account	Period	YTD		
6060040000	Central Yavapai Fire Dist GF			
Begin Balance:	395,414.56	571,513.31		
Income:	32,252.50 🗸	93,443.47		
LOC Advance:	.00	.00		
Expense:	(61,906.41)	(299,196.13)	LOC:	.00
LOC Payments:	.00	.00	Warrants Outstanding:	.00
Cash Balance:	Discouling and the second seco	365,760.65	End:	365,760.65

	Monthly St	atement Summary		
Source C	Code Description		MTDAmount	YTDAmount
6060040000 Cen	tral Yavapai Fire Dist GF	Beginning Balance:	395,414.56	571,513.31
11100.2018	2018 Real Estate Taxes		(258.82)	(258.82)
11100.2019	2019 Real Estate Taxes		(273.71)	(273.71)
11100.2020	2020 Real Estate Taxes		(288.11)	
11100.2021	2021 Real Estate Taxes		(608.25)	
11100.2022	2022 Real Estate Taxes		20,685.02	66,403.90
12100.2012	2012 Personal Property Taxes		3.03	
12100.2013	2013 Personal Property Taxes		26.88	28.05
12100.2014	2014 Personal Property Taxes		.67	.67
12100.2015	2015 Personal Property Taxes		9.61	9.61
12100.2016	2016 Personal Property Taxes		9.75	9.75
12100.2017	2017 Personal Property Taxes		9.89	17.65
12100.2018	2018 Personal Property Taxes		10.04	34.19
12100.2019	2019 Personal Property Taxes		160.19	174.45
12100.2020	2020 Personal Property Taxes		60.76	368,43
12100.2021	2021 Personal Property Taxes		65.76	1,235.80
12100.2022	2022 Personal Property Taxes		1,439.25	5,130.49
37122.0	Fire District Deposit		8,803.55	13,927.68
37150.0	FDAT Distributions		540.20	1,685.21
38109.0	Interest on Investments St Trea	S	883.66	2,866.03
38113.0	Interest on Investments-Wells Fargo		973.13	2,976.88
90002.0	Interest Pd on Tax Roll Correction	ons	(76.16	(76.16)
91032.0	Warrants Redeemed		(639.28	(1,477.39)
91702.0	Transfer out		(61,190.97	(297,642.58)
227 0210		Ending Balance:	365,760.65	365,760.65

Monthly	Statement Detail	
Date Notes	Doc #	Amount C/D
6060040000 Central Yavapai Fire Dist GF		Beginning Balance: 395,414.56
11100.2018 2018 Real Estate Taxes		Source Code Total: (258.82)
08/22 Tax Distribution	0	(258.82) C



### Monthly Statement

11100.2019 2019 Real Estate Taxes		Source Code Total: (27	3.71)
08/22 Tax Distribution	0	(273.71)	С
11100.2020 2020 Real Estate Taxes		Source Code Total: (28	8.11)
08/15 Tax Distribution	0	.02	C
08/22 Tax Distribution	0	(288.13)	С
11100,2021 2021 Real Estate Taxes		Source Code Total: (60	8.25)
08/15 Tax Distribution	0	(304.54)	C
08/22 Tax Distribution	0	(303.71)	С
11100.2022 2022 Real Estate Taxes		Source Code Total: 20,68	85.02
08/01 Tax Distribution	0	735.59	С
08/01 Tax Distribution	0	1,172.41	С
08/02 Tax Distribution	0	252.66	С
08/02 Tax Distribution	0	98.73	С
08/03 Tax Distribution	0	764.00	С
08/03 Tax Distribution	0	184.09	С
08/04 Tax Distribution	0	1,728.01	С
08/07 Tax Distribution	0	1,078.67	С
08/07 Tax Distribution	0	14.98	С
08/08 Tax Distribution	0	1,589.72	С
08/08 Tax Distribution	0	109.03	С
08/09 Tax Distribution	0	1,076.10	С
08/09 Tax Distribution	0	385.05	С
08/10 Tax Distribution	0	199.53	С
08/11 Tax Distribution	0	92.92	С
08/11 Tax Distribution	0	266.76	С
08/14 Tax Distribution	0	741.61	С
08/14 Tax Distribution	0	419.87	С
08/15 Tax Distribution	0	204.51	С
08/15 Tax Distribution	0	(324.40)	С
08/16 Tax Distribution	0	498.07	C
08/16 Tax Distribution	0	1,801.38	С
08/16 Tax Distribution	0	247.53	С
08/17 Tax Distribution	0	1,373.62	С
08/17 Tax Distribution	0	90.88	C
08/17 Tax Distribution	0	860.83	С
08/21 Tax Distribution	0	503.82	С
08/22 Tax Distribution	0	175.51	С
08/22 Tax Distribution	0	(323.49)	С
08/22 Tax Distribution	0	239.47	С
08/23 Tax Distribution	0	91.71	С
08/23 Tax Distribution	0	215.32	С
08/23 Tax Distribution	0	1.34	С
08/24 Tax Distribution	0	162.44	С



### Monthly Statement

00/24 Tay Distribution	0	50.98	C
08/24 Tax Distribution	0	1,118.73	С
08/25 Tax Distribution	0	241.37	С
08/28 Tax Distribution 08/28 Tax Distribution	0	923.10	С
	0	300.94	С
08/29 Tax Distribution	0	678.63	С
08/30 Tax Distribution	0	174.70	С
08/30 Tax Distribution	0	200,20	С
08/31 Tax Distribution	0	268.10	С
08/31 Tax Distribution	0	Source Code Total:	_
12100.2012 2012 Personal Property Taxes		3.03	C
08/04 Tax Distribution	0	Source Code Total: 3	
12100.2013 2013 Personal Property Taxes			C
08/04 Tax Distribution	0	25.15 1.73	С
08/07 Tax Distribution	0		
12100.2014 2014 Personal Property Taxes		Source Code Tota	
08/04 Tax Distribution	0	.67	C
12100.2015 2015 Personal Property Taxes		Source Code Total:	
08/04 Tax Distribution	0	9.61	C 75
12100.2016 2016 Personal Property Taxes		Source Code Total	
08/04 Tax Distribution	0	9.75	С
12100.2017 2017 Personal Property Taxes		Source Code Total	
08/04 Tax Distribution	0	9.89	С
12100.2018 2018 Personal Property Taxes		Source Code Total:	
08/04 Tax Distribution	0	10.04	С
12100.2019 2019 Personal Property Taxes		Source Code Total: 1	
08/04 Tax Distribution	0	10,12	С
08/24 Tax Distribution	0	150.07	С
12100.2020 2020 Personal Property Taxes		Source Code Total:	
08/04 Tax Distribution	0	29.16	С
08/10 Tax Distribution	0	31.60	С
12100.2021 2021 Personal Property Taxes		Source Code Total:	65.76
08/04 Tax Distribution	0	10.19	С
08/10 Tax Distribution	0	31.09	С
08/25 Tax Distribution	0	24.48	C
12100.2022 2022 Personal Property Taxes		Source Code Total: 1,4	139.25
08/01 Tax Distribution	0	94.69	C
08/03 Tax Distribution	0	34.59	С
08/04 Tax Distribution	0	10.32	С
08/08 Tax Distribution	0	185.59	С
08/10 Tax Distribution	0	578.67	С
08/15 Tax Distribution	0	238.27	С
08/25 Tax Distribution	0	24.51	С
08/28 Tax Distribution	0	242.21	С



### Monthly Statement

08/29 Tax Distribution	0	30.40	С
37122.0 Fire District Deposit		Source Code Total: 8,80	3.55
08/10 DEPOSIT	0	8,803.55	С
37150.0 FDAT Distributions		Source Code Total: 54	10.20
08/01 Fire Dist Assistance Tax 0.139752	0	20.50	С
08/02 Fire Dist Assistance Tax 0.139752	0	41.86	С
08/03 Fire Dist Assistance Tax 0.139752	0	24.58	С
08/04 Fire Dist Assistance Tax 0.139752	0	43,49	С
08/07 Fire Dist Assistance Tax 0.139752	0	26.21	С
08/08 Fire Dist Assistance Tax 0.139752	0	24.63	С
08/09 Fire Dist Assistance Tax 0.139752	0	17.80	С
08/10 Fire Dist Assistance Tax 0.139752	0	20.97	C
08/11 Fire Dist Assistance Tax 0.139752	0	22.40	С
08/14 Fire Dist Assistance Tax 0.139752	0	61.70	С
08/16 Fire Dist Assistance Tax 0.139752	0	14.46	С
08/17 Fire Dist Assistance Tax 0.139752	0	30.26	С
08/18 Fire Dist Assistance Tax 0.139752	0	13.77	С
08/21 Fire Dist Assistance Tax 0.139752	0	52,65	С
08/22 Fire Dist Assistance Tax 0.139752	0	.54	С
08/23 Fire Dist Assistance Tax 0.139752	0	16.47	С
08/24 Fire Dist Assistance Tax 0.139752	0	15.36	С
08/25 Fire Dist Assistance Tax 0.139752	0	25.75	С
08/28 Fire Dist Assistance Tax 0.139752	0	21.33	С
08/29 Fire Dist Assistance Tax 0.139752	0	2.44	С
08/30 Fire Dist Assistance Tax 0.139752	0	15.93	С
08/31 Fire Dist Assistance Tax 0.139752	0	27.10	С
38109,0 Interest on Investments St Treas		Source Code Total: 88	83,6
08/28 Investment Interest	0	883.66	C
38113.0 Interest on Investments-Wells Fargo		Source Code Total: 9	73.1
08/28 Investment Interest	0	973.13	С
90002.0 Interest Pd on Tax Roll Corrections		Source Code Total: (7	6.16
08/15 85211 401-01-245B2 2021 Adjustment/Corr Refund	85211	(28.39)	D
08/15 85211 401-01-245B2 2021 Adjustment/Corr Refund	85211	(20.52)	D
08/15 85211 401-01-245B2 2022 Adjustment/Corr Refund	85211	(13.83)	D
08/15 85211 401-01-245B2 2022 Adjustment/Corr Refund	85211	(5.36)	D
08/15 85217 402-17-03804 2020 Adjustment/Corr Refund	85217	(8.06)	D
91032.0 Warrants Redeemed		Source Code Total: (63	39.28
08/11 Paid Warrants	0	(202.50)	D
08/14 Paid Warrants	0	(436.78)	D
91702.0 Transfer out		Source Code Total: (61,19	90.97
08/22 Transfer Request per km	0	(61,190.97)	D



### Monthly Statement

Warrant Detail							
Payee Name	Warrant	Amount	Issue Dt	Status Dt	Voucher		
6060040000 Central Yavapai Fire Dist GF				-	t Total: 639.28		
Fund: 0600				Fund	Total: 639.28		
Status: PAID				Status	Total: 639.28		
7	0706001083	269.90	08/07/23	08/14/23	3		
7	0706001084	202.50	08/07/23	08/11/23	3		
1	0706001085	166.88	08/07/23	08/14/23	3		
	Count	Amour	nt				
Total PAID:	3	639.2	8				

### **CENTRAL YAVAPAI FIRE DISTRICT**

### Bank Reconciliation Summary

For the Bank Statement ending: 8/31/2023

BANK CONTROL ID: CYFD - GENERAL FUND	DESC: GENERAL FUND	ACCOUNT NO: 1100
Beginning Balance:	08/01/23	\$395,414.56
Deposits and Credits:		\$32,252.50
Checks and Charges:		(\$61,906.41)
Adjustments:		\$0.00
Ending Balance Per Reconciliation:		\$365,760.65
Ending Balance Per Bank Statement:	08/31/23	\$365,760.65
* Outstanding Deposits and Credits:	08/31/23	\$0.00
* Outstanding Checks and Charges:	08/31/23	\$0.00
Ending Book Balance:	08/31/23	\$365,760.65

### **CENTRAL YAVAPAI FIRE DISTRICT**

### BR Checks and Charges Cleared

For the Bank Statement ending: 8/31/23

CYFD	General Fund	Ger		1100	
Date	Document	Description	Module	Company	Amount
08/07/23	706001083	American Express, Inc	AP	CYFD	\$269.90
08/07/23	706001084	Law Off. of Nicolas Cornelius	AP	CYFD	\$202.50
08/07/23	706001085	Reinhardt Andrew	AP	CYFD	\$166.88
08/31/23	Cash With Yav Cty	Fire Authority Funding	GL	CYFD	\$61,190.97
08/31/23	Cash With Yav Cty	Tax Roll Corrections - August	GL	CYFD	\$76.16
			TOTAL CHECKS AN	D CHARGES CLEARED:	\$61,906.41

9/7/23 8:45:55 AM

### **CENTRAL YAVAPAI FIRE DISTRICT**

Page: 1

BR Checks and Charges Outstanding

For the Bank Statement ending:

Date	Document	Description	Module	Company	Amount
Date	Document	Description	Module	Company	Amount

TOTAL CHECKS AND CHARGES OUTSTANDING:

### **CENTRAL YAVAPAI FIRE DISTRICT**

### BR Deposits and Credits Cleared

For the Bank Statement ending: 8/31/23

CYFD	General Fund	General Fund General Fund				
Date	Document	Description	Module	Company	Amount	
08/10/23	5154	Deposit	AR	CYFD	\$3,679.42	
08/10/23	5155	Deposit	AR	CYFD	\$5,124.13	
08/31/23	Cash With Yav Cty	Tax and Interest Revenue - Aug	GL	CYFD	\$23,448.95	
			TOTAL DEPOSITS A	ND CREDITS CLEARED:	\$32,252,50	

9/7/23 8:46:06 AM

### **CENTRAL YAVAPAI FIRE DISTRICT**

Page: 1

BR Deposits and Credits Outstanding

For the Bank Statement ending:

Date Document Description Module Company Amount

TOTAL DEPOSITS AND CREDITS OUTSTANDING:

### Bank Reconciliation Register

Document Number	Date	BR Status	Void?	Description	Date Cleared	Amount
MODULE: CHECKS FROM	ACCOUNTS PA	YABLE				
BANK CONTROL ID: CYFD	- GENERAL FUND	)				
706001083	08/07/23	Marked	No	American Express, Inc	09/07/23	\$269.90
706001084	08/07/23	Marked	No	Law Off. of Nicolas Cornelius	09/07/23	\$202.50
706001085	08/07/23	Marked	No	Reinhardt Andrew	09/07/23	\$166.88
					SUB TOTAL FOR BANK:	\$639.28
					TOTAL FOR MODULE:	\$639.28
MODULE: DEPOSITS FRO	M ACCOUNTS R	ECEIVABLE				
BANK CONTROL ID: CYFD	- GENERAL FUND	1				
5154	08/10/23	Marked	No	Deposit	09/07/23	\$3,679.42
5155	08/10/23	Marked	No	Deposit	09/07/23	\$5,124.13
					SUB TOTAL FOR BANK:	\$8,803.55
					TOTAL FOR MODULE:	\$8,803.55
MODULE: JOURNAL ENT	RIES FROM GEN	ERAL LEDGEF	2			
BANK CONTROL ID: CYFD	- GENERAL FUND	)				
Cash With Yav Cty	08/31/23	Marked	No	Fire Authority Funding	09/07/23	\$61,190.97
Cash With Yav Cty	08/31/23	Marked	No	Tax and Interest Revenue - Aug	09/07/23	\$23,448.95
Cash With Yav Cty	08/31/23	Marked	No	Tax Roll Corrections - August	09/07/23	\$76.16
					SUB TOTAL FOR BANK:	\$84,716.08
					TOTAL FOR MODULE:	\$84,716.08

9/7/23 8:45:33 AM

#### **CENTRAL YAVAPAI FIRE DISTRICT**

Page: 1

BR Adjustments Report

For the Bank Statement ending:

Date Document Description GL Account Offset Amt Adj. Amt

DOCUMENT:

ADJUSTMENT DOCUMENT "TOTAL:

TOTAL FOR ALL ADJUSTMENTS:

Income Statement

(Original Budget to Actual Comparison) For the period of 8/1/2023 Through 8/31/2023

	Current Period			Year To Date					
	Account	Actual	Budget	Variance	%	Actual	Budget	Variance	%
<u>Revenues</u>									
Real Estate Tax	400000000	\$19,256.13	\$0.00	\$19,256.13	0.0%	\$22,602,869.74	\$25,704,360.00	\$(3,101,490.26)	(12.1)%
Personal Property Tax	410000000	1,795.83	0.00	1,795.83	0.0	406,142.83	0.00	406,142.83	0.0
Fire District Assistance Tax	420000000	540.20	0.00	540.20	0.0	402,154.47	400,000.00	2,154.47	0.5
Tax Revenue - Other	425000000	0.00	0.00	0.00	0.0	4,498.86	0.00	4,498.86	0.0
Interest Revenue - Leases	477000000	0.00	0.00	0.00	0.0	(16,759.00)	0.00	(16,759.00)	0.0
Cell Tower Lease Revenue	477500000	8,803.55	0.00	8,803.55	0.0	79,286.48	55,668.00	23,618.48	42.4
Interest Income-General Fund	490000000	1,856.79	0.00	1,856.79	0.0	69,887.76	0.00	69,887.76	0.0
Net Revenues		\$32,252.50	\$0.00	\$32,252.50	0.0 %	\$23,548,081.14	\$26,160,028.00	\$(2,611,946.86)	(10.0)%
Personnel Expenses									
Fire Authority Funding	670010000	\$61,190.97	\$0.00	\$(61,190.97)	0.0%	\$23,944,575.14	\$26,146,528.00	\$2,201,952.86	8.4%
Total Personnel Expenses		\$61,190.97	\$0.00	\$(61,190.97)	0.0 %	\$23,944,575.14	\$26,146,528.00	\$2,201,952.86	8.4 %
Service Expenses									
Audit & Accounting	640010000	\$0.00	\$0.00	\$0.00	0.0%	\$4,000.00	\$7,500.00	\$3,500.00	46.7%
Legal Services - Routine	641010000	202.50	0.00	(202.50)	0.0	1,237.50	5,000.00	3,762.50	75.3
Legal Services - Non-Routine	641010600	0.00	0.00	0.00	0.0	540.00	0.00	(540.00)	0.0
Fire Board Expenses	644110000	436.78	0.00	(436.78)	0.0	2,625.08	1,000.00	(1,625.08)	(162.5)
Misc/Admin	661010000	76.16	0.00	(76.16)	0.0	416.53	0.00	(416.53)	0.0
Total Service Expenses		\$715.44	\$0.00	\$(715.44)	0.0 %	\$8,819.11	\$13,500.00	\$4,680.89	34.7 %
Total Expenses	_	\$61,906.41	_	\$(61,906.41)	_	\$23,953,394.25	\$26,160,028.00	\$2,206,633.75	8.4%
Income (Loss) from Operations		\$(29,653.91)	\$0.00	\$(29,653.91)	0.0%	\$(405,313.11)	\$0.00	\$(405,313.11)	0.0%
Contingency									
Funded Contingency/Admin	780010000	\$0.00	\$0.00	\$0.00	0.0%	\$0.00	\$(20,000.00)	\$20,000.00	100.0%
Total Contingency		\$0.00	\$0.00	\$0.00	0.0 %	\$0.00	\$(20,000.00)	\$20,000.00	100.0 %
Net Income (Loss)	_	\$(29,653.91)	\$0.00	\$(29,653.91)	0.0%	\$(405,313.11)	\$(20,000.00)	\$(385,313.11)	(1926.6)%

Balance Sheet As of 8/31/2023

#### **Assets**

Current Assets		
Cash with Yavapai County	\$365,760.65	
Taxes Receivable	369,304.48	
Misc. Receivables	4,218.44	
Total Current Assets	\$73	39,283.57
Total Assets	\$73	39,283.57
Liabilities	and Net Assets	
Current Liabilities		
Accounts Payable	\$2,048.00	
Deferred Revenue	297,316.81	
Total Current Liabilities	\$29	99,364.81
Total Liabilities	\$29	99,364.81
Net Assets		
Fund Balance	\$845,231.87	
Current Year Net Assets	(405,313.11)	
Total Net Assets	4;	39,918.76
Total Liabilities and Net Assets	\$73	39,283.57

### GL Account Ledger - Detail By Period

8/1/2023 through 8/31/2023

Batch	Journal	Entry #	Date	Job	Document	Description	Debits	Credits	Balance
1100.0.0.0	000		CASH WIT	TH YAVAPAI COUN	ITY				\$395,414.56
5030	CD	1489653	08/07/23		706001083	American Express, Inc - Cash Disbursement AMEX1	-	269.90	395,144.66
5030	CD	1489655	08/07/23		706001084	Law Off. of Nicolas Cornelius - Cash Disbursement CORNIC	-	202.50	394,942.16
5030	CD	1489657	08/07/23		706001085	Reinhardt Andrew - Cash Disbursement REIAND	-	166.88	394,775.28
5026	CR	1489642	08/10/23		3325146878	AT&T MOBILITY, LLC -	3,679.42	-	398,454.70
5027	CR	1489644	08/10/23		3325146878	AT&T MOBILITY, LLC -	5,124.13	-	403,578.83
5031	Α	1489660	08/31/23		Cash With Yav Cty	Fire Authority Funding	-	61,190.97	342,387.86
5037	Α	1489678	08/31/23		Cash With Yav Cty	Tax and Interest Revenue - August, 2023	23,448.95	-	365,836.81
5038	Α	1489684	08/31/23		Cash With Yav Cty	Tax Roll Corrections - August 2023	-	76.16	365,760.65
						CASH WITH YAVAPAI COUNTY TOTALS:	\$32,252.50	\$61,906.41	\$365,760.65
						TOTAL OF LEDGER:	\$32,252.50	\$61,906.41	\$365,760.65

#### GL Trial Balance Worksheet

For The Period of 8/1/2023 through 8/31/2023

#### Balances

Account	Description		Beginning	Debits	Credits	Ending	Adjustments
1100.0.0.000	Cash with Yavapai County		\$395,414.56	\$32,252.50	\$61,906.41	\$365,760.65	
		TOTALS:	\$395,414.56	\$32,252.50	\$61,906.41	\$365,760.65	

<sup>\*</sup> Inactive accounts are marked and appear in grey.

The Central Yavapai Fire District Board of Directors have reviewed and approved the following financial documents to include Income Statements, Balance Sheets, and Bank Reconciliations with supporting documents, Revenue and Expenditure Graphs, and Cash Flow Projections in compliance with A.R.S. § 48-805, 807.

CYFD General Fund

CYFD Bond Debt Service

Fire Board Chairperson	Date
Fire Board Clerk	Date

Signatures indicating approval on next page

## **CENTRAL YAVAPAI FIRE DISTRICT BOND DEBT SERVICE BANK RECONCILIATION AUGUST, 2023**

Reconciliation:		Bank Statement Balance	it Balance:	
Beginning Balance:	\$ 125,243.23	Balance Per Bank:	\$	127,061.40
Tax Revenue:	\$ 1,258.86	Outstanding Charges:	\$	-
Interest Revenue:	\$ 433.27	Outstanding Deposits:	\$	-
Other: Refund of Interest Overpmt.	\$ 130.76			
Other: Tax Roll Corrections	\$ (4.72)			
Ending Balance:	\$ 127,061.40	Ending Balance:	\$	127,061.40

**Difference Between Balances:** 

Deposits Per Bank Statement:	
Real Estate Taxes:	\$ 1,145.61
Personal Property Taxes:	\$ 113.25
Interest Income:	\$ 433.27
Other: Refund of Interest Overpmt.	\$ 130.76
Ending Balance:	\$ 1,822.89

Scott Freitag Digitally signed by Scott Freitag Date: 2023.09.12 19:28:19 -07'00'

**Reconciliation Approved By:** 

Scott Freitag, Fire Chief

Cody Rose Digitally signed by Cody Rose Date: 2023.09.12 15:44:00 -07'00'

**Reconciliation Reviewed By:** 

Cody Rose, Assistant Chief of Planning and Logistics

Karen Mauldin Date: 2023.09.12 11:49:32 -07'00'

**Reconciliation Prepared By:** 

Karen Mauldin, Finance Manager

## CENTRAL YAVAPAI FIRE DISTRICT BOND DEBT FUND - AUGUST, 2023

TOTAL:	\$ 1,822.89	
Other: Refund BDS Payment 7/1/23	\$ 130.76	
Interest Received:	\$ 433.27	
UPP Taxes:	\$ 113.25	
Real Estate Taxes:	\$ 1,145.61	



## Monthly Statement

Date Range: 8/1/2023 to 8/31/2023

Central Yavapai Fire Dist BDS Fund: 6060240000

8603 E EASTRIDGE RD STE A PRESCOTT VALLEY, AZ 86314



## Monthly Statement

Account	Period	YTD		
6060240000	Central Yavapai Fire D	ist BDS		
Begin Balance:	125,243.23	117,829.32		
Income:	1,822.89	√ 9,586.80		
LOC Advance:	.00	.00		
Expense:	(4.72)	(354.72)	LOC:	.00
LOC Payments:	.00	.00	Warrants Outstanding:	.00
Cash Balance:	127,061.40	127,061.40	End:	127,061.40

	Monthly Stat	ement Summary		
Source Code	Description		MTDAmount	YTDAmount
6060240000 Central	Yavapai Fire Dist BDS	Beginning Balance:	125,243.23	117,829.32
11100.2018	2018 Real Estate Taxes		(20.58)	(20.58)
11100.2019	2019 Real Estate Taxes		(19.49)	(19.49)
11100.2020	2020 Real Estate Taxes		(19.19)	(19.19)
11100.2021	2021 Real Estate Taxes		(37.79)	(37.79)
11100.2022	2022 Real Estate Taxes		1,242.66	3,989.17
12100.2012	2012 Personal Property Taxes		.36	.43
12100.2013	2013 Personal Property Taxes		3.28	3.42
12100.2014	2014 Personal Property Taxes		.07	.07
12100.2015	2015 Personal Property Taxes		.97	.97
12100.2016	2016 Personal Property Taxes		.91	.91
12100.2017	2017 Personal Property Taxes		.85	1.51
12100.2018	2018 Personal Property Taxes		.80	2.71
12100.2019	2019 Personal Property Taxes		11.41	12.42
12100.2020	2020 Personal Property Taxes		4.05	24.54
12100.2021	2021 Personal Property Taxes		4.08	76.78
12100.2022	2022 Personal Property Taxes		86.47	308.25
37122.0	Fire District Deposit		130.76	130.76
38109.0	Interest on Investments St Treas		206.20	2,542.92
38113.0	Interest on Investments-Wells Fargo		227.07	2,588.99
90002.0	Interest Pd on Tax Roll Corrections		(4.72)	(4.72)
92185.0	Paying Agent Fees		.00	(350.00)
		Ending Balance:	127,061.40	127,061.40

Monthly Statement Detail						
Date Notes	Doc #	Amount C/D				
6060240000 Central Yavapai Fire Dist BDS	Beginning Balance: 125,243.23					
11100.2018 2018 Real Estate Taxes	Source Code Total: (20.58)					
08/22 Tax Distribution	0	(20.58) C				
11100.2019 2019 Real Estate Taxes	Source Code Total: (19.49)					
08/22 Tax Distribution	0	(19.49) C				



## Monthly Statement

11100,2020 2020 Real Estate Taxes		Source Code Total: (1	9.19)		
08/22 Tax Distribution	0	(19.19)	С		
11100,2021 2021 Real Estate Taxes		Source Code Total: (3	7.79)		
08/15 Tax Distribution	0	(18.92)	С		
08/22 Tax Distribution	0	0 (18.87)			
11100,2022 2022 Real Estate Taxes		Source Code Total: 1,2	42,66		
08/01 Tax Distribution	0	44.19	С		
08/01 Tax Distribution	0	70.43	C		
08/02 Tax Distribution	0	15.18	С		
08/02 Tax Distribution	0	5.92	С		
08/03 Tax Distribution	0	45.90	С		
08/03 Tax Distribution	0	11.06	С		
08/04 Tax Distribution	0	103.81	С		
08/07 Tax Distribution	0	64.80	С		
08/07 Tax Distribution	0	.90	С		
08/08 Tax Distribution	0	95.51	С		
08/08 Tax Distribution	0	6.55	С		
08/09 Tax Distribution	0	64.65	С		
08/09 Tax Distribution	0	23.13	С		
08/10 Tax Distribution	0	11.99	C		
08/11 Tax Distribution	0	5.58	С		
08/11 Tax Distribution	0	16.03	С		
08/14 Tax Distribution	0	44.56	С		
08/14 Tax Distribution	0	25.23	С		
08/15 Tax Distribution	0	12.29	С		
08/15 Tax Distribution	0	(19.50)	С		
08/16 Tax Distribution	0	29.92	С		
08/16 Tax Distribution	0	108.21	С		
08/16 Tax Distribution	0	14.87	С		
08/17 Tax Distribution	0	82.53	С		
08/17 Tax Distribution	0	5.46	С		
08/17 Tax Distribution	0	51.71	С		
08/21 Tax Distribution	0	30.26	С		
08/22 Tax Distribution	0	10.54	С		
08/22 Tax Distribution	0	(19.43)	С		
08/22 Tax Distribution	0	14.39	С		
08/23 Tax Distribution	0	5.51	С		
08/23 Tax Distribution	0	12.93	С		
08/23 Tax Distribution	0	.08	С		
08/24 Tax Distribution	0	9.76	С		
08/24 Tax Distribution	0	3.06	С		
08/25 Tax Distribution	0	67.21	С		
08/28 Tax Distribution	0	14.50	С		



## Monthly Statement

08/28 Tax Distribution	0	55.46	С
08/29 Tax Distribution	0	18.08	С
08/30 Tax Distribution	0	40.77	С
08/30 Tax Distribution	0	10.50	С
08/31 Tax Distribution	0	12.03	С
08/31 Tax Distribution	0	16.10	С
12100.2012 2012 Personal Property Taxes		Source Code Tota	
08/04 Tax Distribution	0	.36	С
12100.2013 2013 Personal Property Taxes		Source Code Total:	
08/04 Tax Distribution	0	3.07	С
08/07 Tax Distribution	0	.21	С
12100.2014 2014 Personal Property Taxes		Source Code Tota	1: .07
08/04 Tax Distribution	0	.07	С
12100.2015 2015 Personal Property Taxes		Source Code Tota	
08/04 Tax Distribution	0	.97	С
12100.2016 2016 Personal Property Taxes		Source Code Tota	1: .91
08/04 Tax Distribution	0	.91	С
12100.2017 2017 Personal Property Taxes		Source Code Tota	1: .85
08/04 Tax Distribution	0	.85	С
12100.2018 2018 Personal Property Taxes		Source Code Tota	1: .80
08/04 Tax Distribution	0	.80	С
12100.2019 2019 Personal Property Taxes		Source Code Total:	11.41
08/04 Tax Distribution	0	.72	С
08/24 Tax Distribution	0	10.69	С
12100.2020 2020 Personal Property Taxes		Source Code Total:	4.05
08/04 Tax Distribution	0	1.95	С
08/10 Tax Distribution	0	2.10	С
12100.2021 2021 Personal Property Taxes		Source Code Total:	4.08
08/04 Tax Distribution	0	.63	С
08/10 Tax Distribution	0	1.93	C
08/25 Tax Distribution	0	1.52	С
12100.2022 2022 Personal Property Taxes		Source Code Total:	86.47
08/01 Tax Distribution	0	5.69	С
08/03 Tax Distribution	0	2.08	С
08/04 Tax Distribution	0	.62	С
08/08 Tax Distribution	0	11.15	С
08/10 Tax Distribution	0	34.77	С
08/15 Tax Distribution	0	14.31	С
08/25 Tax Distribution	0	1.47	С
08/28 Tax Distribution	0	14.55	С
08/29 Tax Distribution	0	1.83	С
37122.0 Fire District Deposit		Source Code Total: 1	
08/10 US BANK - RETURN OF EXCESS FUNDS	0	130.76	C



## Monthly Statement

38109.0 Ir	nterest on Investments St Treas		Source Code Total: 2	06.20
08/28	Investment Interest	0	206.20	С
38113.0 Ir	nterest on Investments-Wells Fargo		Source Code Total: 2	27.07
08/28	Investment Interest	0	227.07	С
0002.0 Ir	nterest Pd on Tax Roll Corrections		Source Code Total:	(4.72)
08/15	85211 401-01-245B2 2021 Adjustment/Corr Refund	85211	(1.76)	D
08/15	85211 401-01-245B2 2021 Adjustment/Corr Refund	85211	(1.27)	D
08/15	85211 401-01-245B2 2022 Adjustment/Corr Refund	85211	(.83)	D
08/15 85211 401-01-245B2 2022 Adjustment/Corr Refund		85211	(.32)	D
08/15	85217 402-17-03804 2020 Adjustment/Corr Refund	85217	(.54)	D
	6060240000 Central	Yavapai Fire Dist B	DS Ending Balance: 127,0	61.40

### Bank Reconciliation Summary

For the Bank Statement ending: 8/31/2023

SANK CONTROL ID: CYFDA - CASH/BOND BUILDING FUND		DESC: CASH/BOND BUILDING FUND	ACCOUNT NO: 1100
Beginning Balance:	08/01/23		\$125,243.23
Deposits and Credits:			\$1,822.89
Checks and Charges:			(\$4.72)
Adjustments:			\$0.00
Ending Balance Per Reconciliation:			\$127,061.40
Ending Balance Per Bank Statement:	08/31/23		\$127,061.40
* Outstanding Deposits and Credits:	08/31/23		\$0.00
* Outstanding Checks and Charges:	08/31/23		\$0.00
Ending Book Balance:	08/31/23		\$127,061.40

9/7/23 12:14:16 PM

### Central Yavapai Fire Bond Debt Service

Page: 1

BR Checks and Charges Cleared

For the Bank Statement ending: 8/31/23

CYFDA	Cash/Bond Building Fund		Cash/Bond Building Fund	Cash/Bond Building Fund			
Date	Document	Description	Modu	le	Company	Amount	
08/31/23	Cash With Yav Cty	Tax Roll Corrections - August	GL		CYFBDS	\$4.72	
			TOTAL CHECK	(S AND	CHARGES CLEARED:	\$4.72	

9/7/23 12:14:22 PM

### Central Yavapai Fire Bond Debt Service

Page: 1

BR Checks and Charges Outstanding

For the Bank Statement ending:

Date	Document	Description	Module	Company	Amount

TOTAL CHECKS AND CHARGES OUTSTANDING:

Page: 1

BR Deposits and Credits Cleared

For the Bank Statement ending: 8/31/23

CYFDA	CYFDA Cash/Bond Building Fund		n/Bond Building Fund		1100
Date	Document	Description	Module	Company	Amount
08/31/23	Cash With Yav Cty	Tax and Interest Revenue - Aug	GL	CYFBDS	\$1,692.13
08/31/23	Cash With Yav Cty	Refund of BDS Interest Overpay	GL	CYFBDS	\$130.76
			TOTAL DEPOSITS AI	ND CREDITS CLEARED:	\$1,822.89

9/7/23 12:14:32 PM

### Central Yavapai Fire Bond Debt Service

Page: 1

BR Deposits and Credits Outstanding

For the Bank Statement ending:

Date Document Description Module Company Amount

TOTAL DEPOSITS AND CREDITS OUTSTANDING:

9/7/23 12:12:57 PM

#### Central Yavapai Fire Bond Debt Service

Page: 1

### Bank Reconciliation Register

Document Number	Date	BR Status	Void?	Description	Date Cleared	Amount
MODULE: JOURNAL ENT	RIES FROM GEN	ERAL LEDGER				
BANK CONTROL ID: CYF	DA - CASH/BOND B	UILDING FUND				
Cash With Yav Cty	08/31/23	Marked	No	Tax and Interest Revenue - Aug	09/07/23	\$1,692.13
Cash With Yav Cty	08/31/23	Marked	No	Refund of BDS Interest Overpay	09/07/23	\$130.76
Cash With Yav Cty	08/31/23	Marked	No	Tax Roll Corrections - August	09/07/23	\$4.72
					SUB TOTAL FOR BANK:	\$1,827.61
					TOTAL FOR MODULE:	\$1,827.61

9/7/23 12:14:04 PM

#### **Central Yavapai Fire Bond Debt Service**

Page: 1

BR Adjustments Report

For the Bank Statement ending:

Date Document Description GL Account Offset Amt Adj. Amt

DOCUMENT:

ADJUSTMENT DOCUMENT "TOTAL:

TOTAL FOR ALL ADJUSTMENTS:

Income Statement (Original Budget to Actual Comparison) For the period of 8/1/2023 Through 8/31/2023

			Current Period				Year To Da	ate	
	Account	Actual	Budget	Variance	%	Actual	Budget	Variance	%
Revenues									
Tax Revenue-Other	435000	\$0.00	\$0.00	\$0.00	0.0%	\$52.34	\$0.00	\$52.34	0.0%
Net Revenues	_	\$0.00	\$0.00	\$0.00	0.0 %	\$52.34	\$0.00	\$52.34	0.0 %
General & Administrative Expenses									
Bond Debt Service Principal Payment	600000	\$0.00	\$0.00	\$0.00	0.0%	\$1,255,000.00	\$0.00	\$(1,255,000.00)	0.0%
Bond Debt Service Interest Expense	610000	(126.04)	0.00	126.04	0.0	123,375.43	0.00	(123,375.43)	0.0
Professional Services	640500	0.00	0.00	0.00	0.0	1,050.00	0.00	(1,050.00)	0.0
Total General & Administrative Exp	penses	\$(126.04)	\$0.00	\$126.04	0.0 %	\$1,379,425.43	\$0.00	\$(1,379,425.43)	0.0 %
Total Expenses	<u> </u>	\$(126.04)		\$126.04	_	\$1,379,425.43		\$(1,379,425.43)	
Income (Loss) from Operatio	ns	\$126.04	\$0.00	\$126.04	0.0%	\$(1,379,373.09)	\$0.00	\$(1,379,373.09)	0.0%
Other Income (Expense)									
Bond Debt Service Tax Revenue	420000	\$1,258.86	\$0.00	\$1,258.86	0.0%	\$1,380,805.92	\$0.00	\$1,380,805.92	0.0%
Bond Debt Service Interest Revenue	430000	433.27	0.00	433.27	0.0	25,202.76	0.00	25,202.76	0.0
Total Other Income (Expense)		\$1,692.13	\$0.00	\$1,692.13	0.0 %	\$1,406,008.68	\$0.00	\$1,406,008.68	0.0 %
Net Income (Loss)		\$1,818.17	\$0.00	\$1,818.17	0.0%	\$26,635.59	\$0.00	\$26,635.59	0.0%

Balance Sheet As of 8/31/2023

#### **Assets**

Current Assets		
Cash / Bond Debt Service	\$127,061.40	
Property Tax Receivable	24,181.92	
Deferred Revenue - Prop Tax	(19,857.79)	
Total Current Assets		\$131,385.53
Total Assets	<u> </u>	\$131,385.53
Net Assets		
Retained Earnings	\$104,749.94	
Current Year Net Assets	26,635.59	
Total Net Assets		131,385.53
Total Liabilities and Net Assets		\$131,385.53

## GL Account Ledger - Detail By Period

8/1/2023 through 8/31/2023

Batch	Journal	Entry #	Date	Job	Document	Description	Debits	Credits	Balance
1100.00			CASH / B	OND DEBT S	ERVICE				\$125,243.23
307	R	1020	08/31/23		Cash With Yav Cty	Tax and Interest Revenue - August 2023	1,692.13	-	126,935.36
308	R	1024	08/31/23		Cash With Yav Cty	Refund of BDS Interest Overpayment	130.76	-	127,066.12
309	Α	1027	08/31/23		Cash With Yav Cty	Tax Roll Corrections - August 2023	-	4.72	127,061.40
						CASH / BOND DEBT SERVICE TOTALS:	\$1,822.89	\$4.72	\$127,061.40
						TOTAL OF LEDGER:	\$1,822.89	\$4.72	\$127,061.40

#### GL Trial Balance Worksheet

For The Period of 8/1/2023 through 8/31/2023

#### Balances

Account	Description		Beginning	Debits	Credits	Ending	Adjustments
1100.00	Cash / Bond Debt Service		\$125,243.23	\$1,822.89	\$4.72	\$127,061.40	
		TOTALS:	\$125,243.23	\$1,822.89	\$4.72	\$127,061.40	

<sup>\*</sup> Inactive accounts are marked and appear in grey.

Recorded at the request of: CENTRAL YAVAPAI FIRE DISTRICT

When recorded, mail to: Central Yavapai Fire District 8603 E. Eastridge Drive Prescott Valley, AZ 86314

CAPTION OF DOCUMENT:

RESOLUTION NO. 2023-07

ANNEXATION – ROUNDY PARCEL401-01-131X

#### Resolution No. 2023-07

(Annexation of 8400 N. Serenity Ln., Prescott Valley, Yavapai County, Arizona - Parcel 401-01-131X)

A FORMAL RESOLUTION OF THE ELECTED BOARD OF THE CENTRAL YAVAPAI FIRE DISTRICT ORDERING A CHANGE OF THE FIRE DISTRICT BOUNDARIES TO INCLUDE THAT PROPERTY DESCRIBED IN EXHIBIT "A" AS ATTACHED HERETO;

WHEREAS, Central Yavapai Fire District Board of Directors has been presented with a valid request for annexation of the area of the property described in Exhibit "A" as attached hereto, requesting that said property be annexed into the jurisdictional boundaries of the District; and

WHEREAS, the subject property is located within Yavapai County and is contiguous to the boundaries of Central Yavapai Fire District as shown on the map attached hereto as Exhibit "B"; and

WHEREAS, all other pertinent requirements of A.R.S. § 48-262 have been addressed and met according to law; and

WHEREAS, the Central Yavapai Fire District Board has determined that the inclusion of the subject property within the boundaries of the Central Yavapai Fire District will benefit the Central Yavapai Fire District and the property owner.

NOW THEREFORE, BE IT RESOLVED that the Central Yavapai Fire District Board of Directors does hereby find that the proposed annexation satisfies the requirements of A.R.S. § 48-262(I), and does hereby order the change to its boundaries to include the area described above, as more specifically set forth in the attached legal description (Exhibit "A") and map (Exhibit "B").

APPROVED AND ADOPTED this 25th day of September 2023.

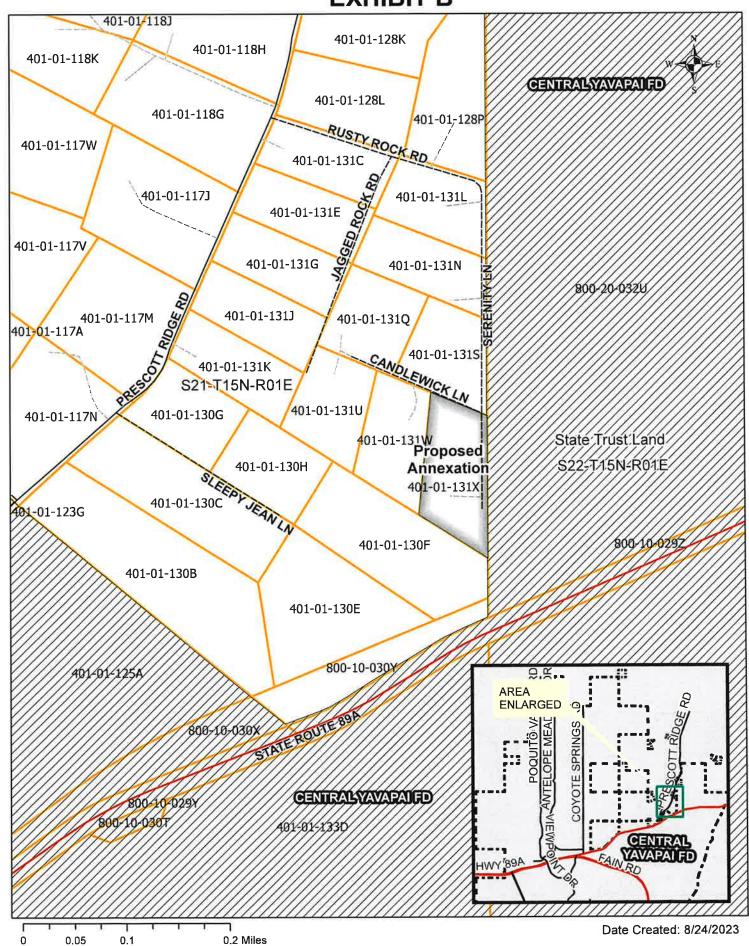
	Board Chairperson	
	Central Yavapai Fire District	
Board Clerk Central Yavapai Fire District		

#### EXHIBIT A

THAT PART OF PARCEL 2 OF COYOTE CREST 4<sup>TH</sup> AMENDED AS RECORDED IN BOOK 74 OF LAND SURVERY, PAGE 72, YAVAPAI COUNTY RECORDERS OFFICE, BEING WITHIN SECTION 21, TOWNSHIP 15 NORTH, RANGE 1 EAST, GILA AND SALT RIVER BASE AND MERIDIAN, YAVAPAI COUNTY, ARIZONA, DESCRIBED AS FOLLOWS:

PARCEL B5-3 OF THAT CERTAIN RECORD OF SURVEY RECORDED IN BOOK 115 OF LAND SURVEY, PAGE 13, YAVAPAI COUNTY RECORDER OFFICE.

**EXHIBIT B** 





## Central Yavapai Fire District Single Parcel Annexation Request Form

Please return completed form along with the legal description to begin the process. A 'clean' legal description is necessary to annex, meaning re-typed and void of a title, headers, footers, page numbers, watermarks, handwriting, or other excess information. Refer to included checklist for further guidance.

Please mail this form and the legal description to

Central Yavapai Fire District Governing Board 8603 E. Eastridge Drive Prescott Valley, Arizona 86314

Dear Board Chairman,

As per A.R.S. § 48-262(H), I would like to request my property be annexed into the boundaries of the Central Yavapai Fire District.

My property is adjacent to your current boundaries and is more specifically described as:

Parcel #: 401-01-	13   X Section/Township/Range: Section 2 / Township 13 North/Range 1295
	400 N. Secenity LN
Owner's Name: Ry	an Roundy Neacole Roundy
Mailing Address: 8	100 N. Serenity Ln
Pos	scott Valley, AZ 86315-9735
Number of people livin	g in this home: 7
appreciate your consid	deration on this matter and look forward to hearing from you.

Signature of Co-Owner:

Recorded at the request of: CENTRAL YAVAPAI FIRE DISTRICT

When recorded, mail to: Central Yavapai Fire District 8603 E. Eastridge Drive Prescott Valley, AZ 86314

CAPTION OF DOCUMENT:

RESOLUTION NO. 2023-08

ANNEXATION – GEISS PARCEL 402-13-045A

#### Resolution No. 2023-08

(Annexation of 15050 E. Lazy River Dr., Yavapai County, Arizona - Parcel 402-13-045A)

A FORMAL RESOLUTION OF THE ELECTED BOARD OF THE CENTRAL YAVAPAI FIRE DISTRICT ORDERING A CHANGE OF THE FIRE DISTRICT BOUNDARIES TO INCLUDE THAT PROPERTY DESCRIBED IN EXHIBIT "A" AS ATTACHED HERETO;

WHEREAS, Central Yavapai Fire District Board of Directors has been presented with a valid request for annexation of the area of the property described in Exhibit "A" as attached hereto, requesting that said property be annexed into the jurisdictional boundaries of the District; and

WHEREAS, the subject property is located within Yavapai County and is contiguous to the boundaries of Central Yavapai Fire District as shown on the map attached hereto as Exhibit "B"; and

WHEREAS, all other pertinent requirements of A.R.S. § 48-262 have been addressed and met according to law; and

WHEREAS, the Central Yavapai Fire District Board has determined that the inclusion of the subject property within the boundaries of the Central Yavapai Fire District will benefit the Central Yavapai Fire District and the property owner.

NOW THEREFORE, BE IT RESOLVED that the Central Yavapai Fire District Board of Directors does hereby find that the proposed annexation satisfies the requirements of A.R.S. § 48-262(I), and does hereby order the change to its boundaries to include the area described above, as more specifically set forth in the attached legal description (Exhibit "A") and map (Exhibit "B").

APPROVED AND ADOPTED this 25th day of September 2023.

	Board Chairperson	
	Central Yavapai Fire District	
Board Clerk		

#### EXHIBIT A

A certain tract or parcel of land being a portion of Lots 1 and 2 of the North Half of Section 23, Township 13 North, Range 1 1/2 East, Gila and Salt River Baseline and Meridian, and also being a portion of the same tract of land conveyed to David L. & Ronda L. Holly by Deed dated March 8, 2002 and recorded in Book 1913 at Page 521, Yavapai County, and more particularly described as follows:

Beginning on a found GLO Brass Cap and Pipe Monument located at the Northwest corner of Section 23, said monument being the True Point of Beginning of this description;

Thence South 89°41'08" East (Basis of Bearings) 446.63 feet along the North section line to a found 1/2" rebar with a yellow plastic cap stamped Famas, RLS 12005;

Thence leaving the section line South 00°13'48" East 439.11 feet to a found 1/2" rebar with a yellow plastic cap stamped Famas, RLS 12005;

Thence South 00°09'03" East 179.16 feet to a point in the center of an existing 50 foot wide access and utility easement;

Thence with 5 new division lines severing the parent tract, and running along the center of said easement North 63°51'33" West 97.31 feet;

Thence North 56°38'12" West 159.33 feet;

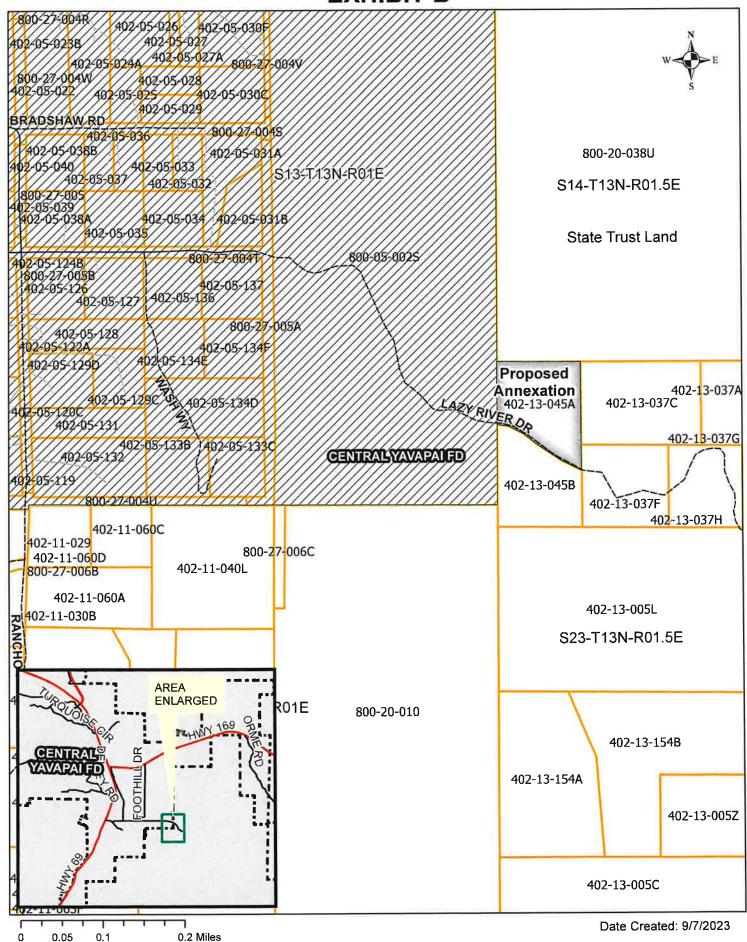
Thence North 51°51'16" West 93.54 feet;

Thence North 62°47'04" West 86.17 feet;

Thence North 81°49'25" West 77.39 feet to a point in the West section line;

Thence leaving said road and along the West section line North 00°14'41" West 382.03 feet back to the True Point of Beginning.

## **EXHIBIT B**





## Central Yavapai Fire District Single Parcel Annexation Request Form

Please return completed form along with the legal description to begin the process. A 'clean' legal description is necessary to annex, meaning <u>re-typed and void of a title</u>, headers, footers, page numbers, watermarks, handwriting, or other excess information. Refer to included checklist for further guidance.

Please mail this form and the legal description to: Central Yavapai Fire District Governing Board 8603 E. Eastridge Drive Prescott Valley, Arizona 86314 Date: SEPT 5, 2023 Dear Board Chairman, As per A.R.S. § 48-262(H), I would like to request my property be annexed into the boundaries of the Central Yavapai Fire District. My property is adjacent to your current boundaries and is more specifically described as: Parcel #: 402.13. 045 A Section/Township/Range: Section 23/Township 13 N/Range 1/25 Physical Address: 15050 E Lazy River Drive Humbold+ Owner's Name: WILLIAM H & SUSAN GOISS AS TRUSTES FOR THE GEISS FAMILY
LIVING TRUST Mailing Address: Po Box 217 HUMBOLDT AZ 86329 Number of people living in this home:

I appreciate your consideration on this matter and look forward to hearing from you.

Signature of Co-Owner:

Recorded at the request of: CENTRAL YAVAPAI FIRE DISTRICT

When recorded, mail to: Central Yavapai Fire District 8603 E. Eastridge Drive Prescott Valley, AZ 86314

CAPTION OF DOCUMENT: RESOLUTION NO. 2023-09

ANNEXATION – GEISS PARCEL 402-13-045B

#### Resolution No. 2023-09

(Annexation of 15015 E. Lazy River Dr., Yavapai County, Arizona - Parcel 402-13-045B)

A FORMAL RESOLUTION OF THE ELECTED BOARD OF THE CENTRAL YAVAPAI FIRE DISTRICT ORDERING A CHANGE OF THE FIRE DISTRICT BOUNDARIES TO INCLUDE THAT PROPERTY DESCRIBED IN EXHIBIT "A" AS ATTACHED HERETO;

WHEREAS, Central Yavapai Fire District Board of Directors has been presented with a valid request for annexation of the area of the property described in Exhibit "A" as attached hereto, requesting that said property be annexed into the jurisdictional boundaries of the District; and

WHEREAS, the subject property is located within Yavapai County and is contiguous to the boundaries of Central Yavapai Fire District as shown on the map attached hereto as Exhibit "B"; and

WHEREAS, all other pertinent requirements of A.R.S. § 48-262 have been addressed and met according to law; and

WHEREAS, the Central Yavapai Fire District Board has determined that the inclusion of the subject property within the boundaries of the Central Yavapai Fire District will benefit the Central Yavapai Fire District and the property owner.

NOW THEREFORE, BE IT RESOLVED that the Central Yavapai Fire District Board of Directors does hereby find that the proposed annexation satisfies the requirements of A.R.S. § 48-262(I), and does hereby order the change to its boundaries to include the area described above, as more specifically set forth in the attached legal description (Exhibit "A") and map (Exhibit "B").

APPROVED AND ADOPTED this 25th day of September 2023.

	Board Chairperson	_
	Central Yavapai Fire District	
Board Clerk		
Central Yayanai Fire District		

#### EXHIBIT A

A certain tract or parcel of land being a portion of Lots 1 and 2 of the North Half of Section 23, Township 13 North, Range 1 1/2 East, Gila and Salt River Baseline and Meridian, and also being

a portion of the same tract of land conveyed to David L. & Ronda L. Holly by Deed dated March 8, 2002 and recorded in Book 1913 at Page 521, Yavapai County, and more particularly described as follows:

Beginning for reference on a found GLO Brass Cap and pipe monument located at the Northwest corner of Section 23;

Thence South 00°14'41" East (Basis of Bearings) 382.03 feet along the West section line to a point in the centerline of an existing 50 foot wide access and utility easement, and the True Point of Beginning of this description;

Thence with 5 new division lines severing the parent tract and running along the centerline of said easement South 81°49'25" East 77.39 feet;

Thence South 62°47'04" East 86.17 feet;

Thence South 51°51'16" East 93.54 feet;

Thence South 56°38'12" East 159.33 feet,

Thence South 63°51'33" East 97.31 feet to a point in the East boundary of the parent tract;

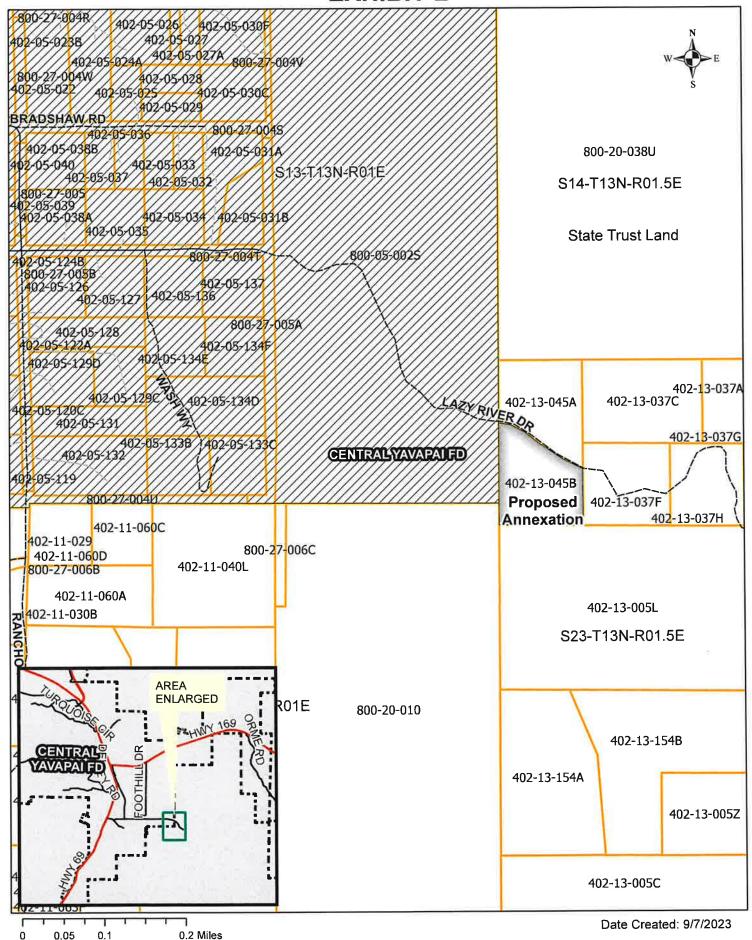
Thence along the East boundary South 00°09'03" East 260.21 feet to a found 1/2" rebar with a yellow plastic cap stamped Famas, RLS 12005 at the Southeast corner of the parent tract;

Thence North 89°38'39" West 446.61 feet to a found 1/2" rebar with a yellow plastic cap stamped Famas, RLS 12005 at the Southwest corner of the parent tract and the West section line;

Thence along the West section line North 00°17'25" East 86.84 feet to a found GLO brass cap and pipe monument at the Northeast corner of Section 24;

Thence North 00°14'41" West 409.29 feet back to the True Point of Beginning.

## **EXHIBIT B**





## Central Yavapai Fire District Single Parcel Annexation Request Form

Please return completed form along with the legal description to begin the process. A 'clean' legal description is necessary to annex, meaning <u>re-typed and void of a title</u>, headers, footers, page numbers, watermarks, handwriting, or other excess information. Refer to included checklist for further guidance.

Please mail this form and the legal description to: Central Yavapai Fire District

Governing Board 8603 E. Eastridge Drive

Prescott Valley, Arizona 86314

Date: 5EPF 5, 2023

Dear Board Chairman,

Signature of Co-Owner:

As per A.R.S. § 48-262(H), I would like to request my property be annexed into the boundaries of the Central Yavapai Fire District.

My property is adjacent to your current boundaries and is more specifically described as:

respective and the second seco
Parcel #: 402.13.045 B Section/Township/Range: SECTION 23 TOWNSHIP I3N RANGE 1/25  Physical Address: 15015 & LAZY RIVER DRIVE HUBBOLDT AZ 86329
Physical Address: 15015 & LAZY RIVER DRIVE HUBBOLIST AZ 86329
Owner's Name: WILLIAM H & SUBAN GOISS AS TRUSTOES FOR THE GOISS FAMILY LIVING TRUST Mailing Address: PO Box 217
HUMBOLIT AZ 86329
Number of people living in this home:
I appreciate your consideration on this matter and look forward to hearing from you.

#### LEGAL SERVICES ADDENDUM

This Addendum to the current written contract between the Central Yavapai Fire District ("CYFD") and Nicolas J. Cornelius, Esq. on behalf of the Law Office of Nicolas J. Cornelius, PLLC, ("Counsel", and together with CYFD "the Parties") is made this \_\_\_\_day of September, 2023.

#### **RECITALS:**

Whereas, the existing written retainer agreement for legal services between the Parties does not include an adjustment for hourly fees for payment to Counsel; and

Whereas, the circumstances in effect at the time of signing the original contract have changed such that an increase in the hourly rate charged by Counsel for services rendered is now necessary; and

Whereas the Fire Board of the Central Yavapai Fire District wishes to continue to retain the services of Counsel, and Counsel wishes to continue to provide legal services and advice to the Fire Board; and

Whereas, the Fire Board is expressly advised that it may seek outside legal counsel regarding the effect of this proposed addendum, and that Counsel will either provide names for the Fire Board to review, or that the Fire Board may pursue its own attorney to so advise it, as it may instruct.

Now, therefore, it is agreed between the parties as follows:

The written retainer agreement for legal services between the Parties is hereby amended to add the following language:

Hourly Fees.

The hourly fee for services provided by Counsel shall be billed at the hourly rate of \$285.00 per hour.

All other terms of the retainer agreement remain in full force and effect.
AGREED AS TO FORM AND CONTENT:
CENTRAL YAVAPAI FIRE DISTRICT:
By its Chairperson
By its Clerk
Law Offices of Nicolas J. Cornelius, PLLC:
By Nicolas J. Cornelius, Esq.

Signature indicating approval on next page.